

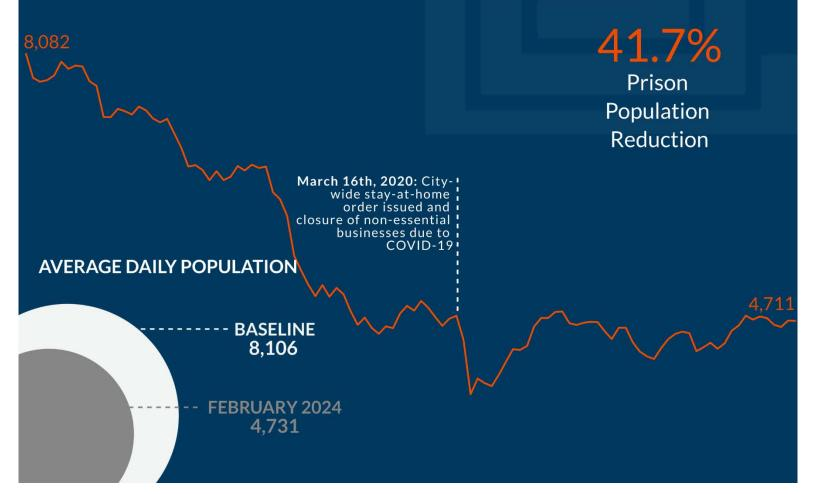


MacArthur Safety and Justice Challenge

First Judicial District of Pennsylvania Department of Research and Development

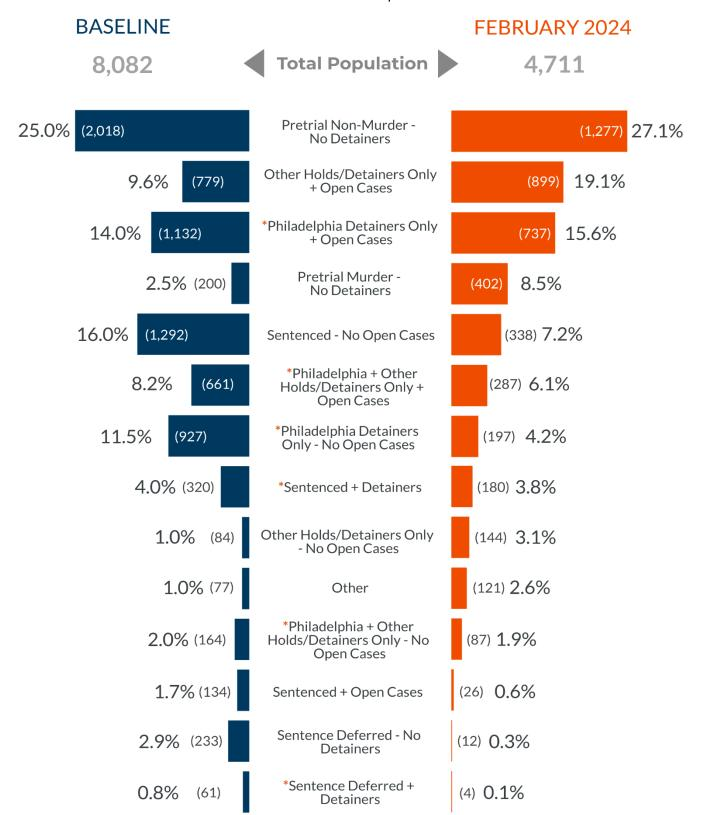


In 2016, Philadelphia received \$3.5 million dollars as part of the MacArthur Foundation's Safety and Justice Challenge - a national initiative to decrease local jail populations and address racial, ethnic, and economic disparities in the criminal justice system. Philadelphia implemented a number of collaborative reform measures with justice and behavioral health partners. Efforts to achieve a 50% reduction in the city's prison population were bolstered by an additional \$4 million dollars awarded in October 2018. To date, Philadelphia's prison population is down 41.7% from 8,082 in July 2015 (Baseline) to 4,711 in February 2024. This summary report provides a high level glance at progress by comparing the current population to baseline data.



## CONFINEMENT CATEGORY\* COMPARISON

Note: Counts are noted in parentheses



\*Detailed description of confinement categories can be found here: <a href="http://bit.ly/2TjoVQS">http://bit.ly/2TjoVQS</a>

Note: All Philadelphia detainer categories also include those issued on special probation cases at the request of Pennsylvania State Parole. A sentencing judge may request, while retaining their decision-making power, the Pennsylvania Parole Board to supervise certain people released from state custody, known as 'special probation' cases.

# POPULATION OVERVIEW

SEX CURRENT RACE/ETHNICITY BASELINE 72.5% 67.5% FEBRUARY 2024 In February 2024, 9 out of n = 4,367every 10 people in custody **MALE FEMALE** were People of Color. **VS BASELINE\*** 18.2% 17.4% 90% 10% 11.8% n = 7,275 8.5% **MALE FEMALE** 1.7% 0.7% 0.8% 0.9% \*23 records at Baseline were **Black** Latinx unknown Asian White

**LENGTH OF STAY\*** 

**CASH BAIL** (Under \$50,000) **SERIOUSLY MENTALLY** ILL (SMI)

Other

# **FEBRUARY 2024**

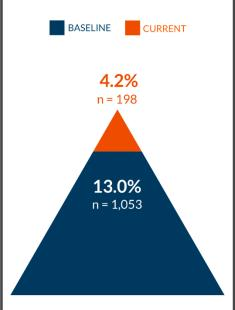


## **BASELINE**



\*Length of stay (LOS) figures are for individuals who were still in custody at the time of the data extraction, as opposed to LOS for people who were released.

#### Pretrial Non-Murder - No **Detainers**



These folks would need to post 10% of their monetary bail to be released from prison.

## **FEBRUARY 2024**



### **BASELINE**





# **Philadelphia Prison Population**

JANUARY 2015 - FEBRUARY 2024



