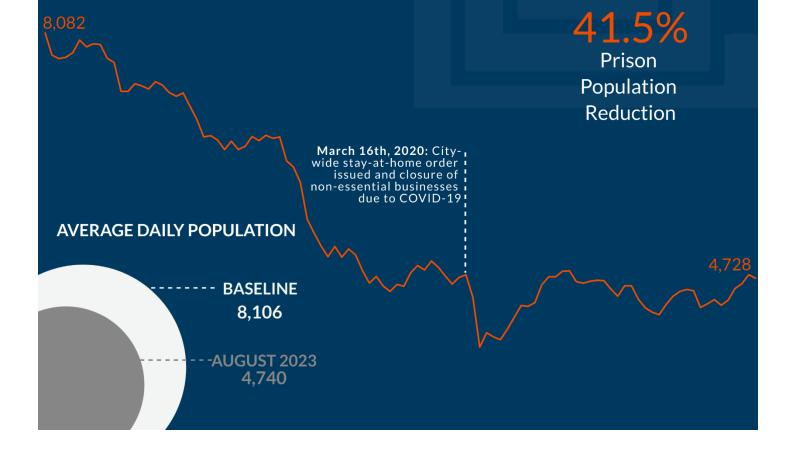




First Judicial District of Pennsylvania Department of Research and Development

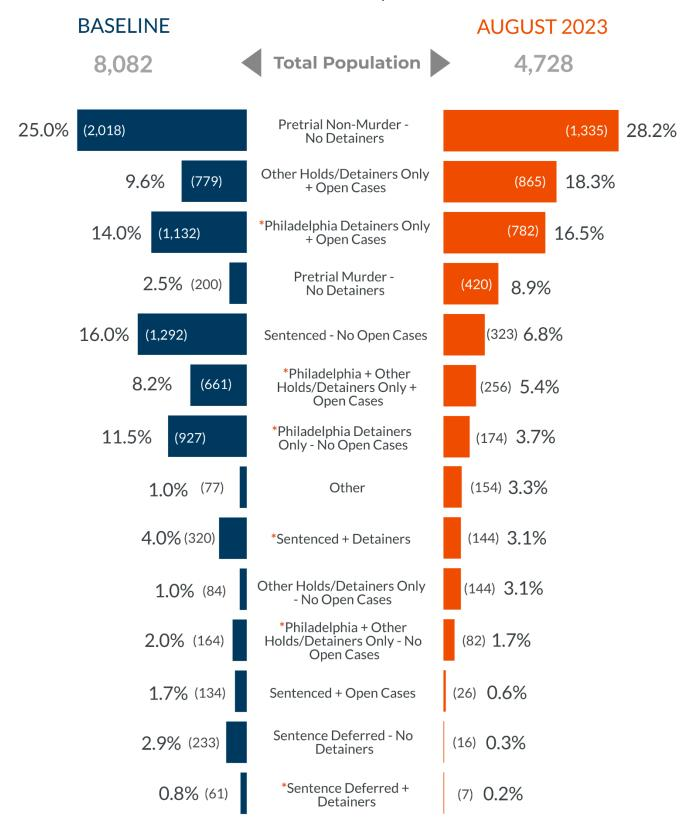


In 2016, Philadelphia received \$3.5 million dollars as part of the MacArthur Foundation's Safety and Justice Challenge - a national initiative to decrease local jail populations and address racial, ethnic, and economic disparities in the criminal justice system. Philadelphia implemented a number of collaborative reform measures with justice and behavioral health partners. Efforts to achieve a 50% reduction in the city's prison population were bolstered by an additional \$4 million dollars awarded in October 2018. To date, Philadelphia's prison population is down 41.5% from 8,082 in July 2015 (Baseline) to 4,728 in August 2023. This summary report provides a high level glance at progress by comparing the current population to baseline data.



CONFINEMENT CATEGORY* COMPARISON

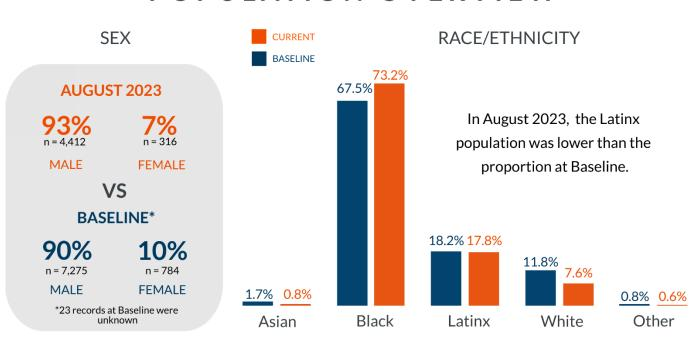
Note: Counts are noted in parentheses



*Detailed description of confinement categories can be found here: http://bit.ly/2TjoVQS

Note: All Philadelphia detainer categories also include those issued on special probation cases at the request of Pennsylvania State Parole. A sentencing judge may request, while retaining their decision-making power, the Pennsylvania Parole Board to supervise certain people released from state custody, known as 'special probation' cases.

POPULATION OVERVIEW



LENGTH OF STAY*

CASH BAIL (Under \$50,000) SERIOUSLY MENTALLY ILL (SMI)



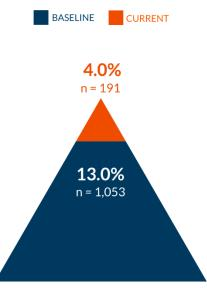


BASELINE



*Length of stay (LOS) figures are for individuals who were still in custody at the time of the data extraction, as opposed to LOS for people who were released.





These folks would need to post 10% of their monetary bail to be released from prison.

AUGUST 2023



BASELINE

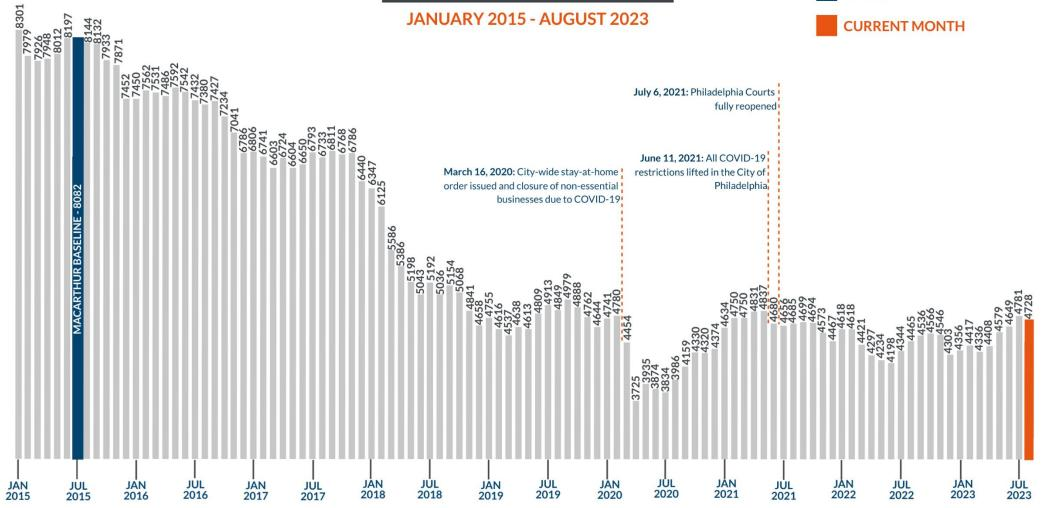






Philadelphia Prison Population

BASELINE



Note: Due to scaling issues in previous reports this graph was redesigned in January 2020, and all archival reports were updated.