PHILADELPHIA'S PRISON POPULATION | APRIL 2022

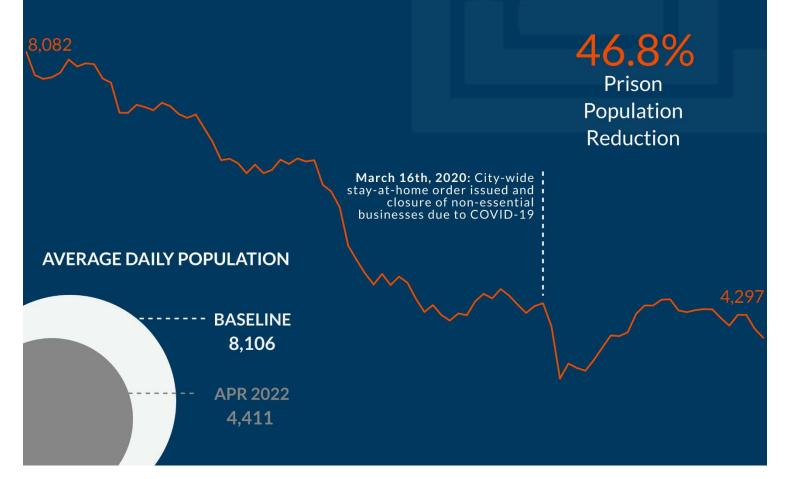


MacArthur Safety and Justice Challenge

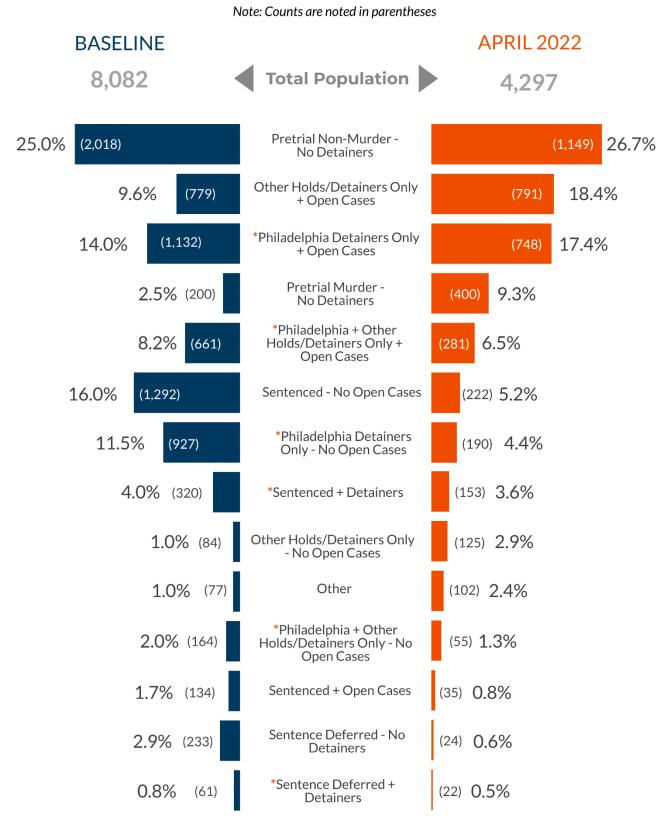
First Judicial District of Pennsylvania Department of Research and Development



In 2016, Philadelphia received \$3.5 million dollars as part of the MacArthur Foundation's Safety and Justice Challenge - a national initiative to decrease local jail populations and address racial, ethnic, and economic disparities in the criminal justice system. Philadelphia implemented a number of collaborative reform measures with justice and behavioral health partners. Efforts to achieve a 50% reduction in the city's prison population were bolstered by an additional \$4 million dollars awarded in October 2018. To date, Philadelphia's prison population is down 46.8% from 8,082 in July 2015 (Baseline) to 4,297 in April 2022. This summary report provides a high level glance at progress by comparing the current population to baseline data.



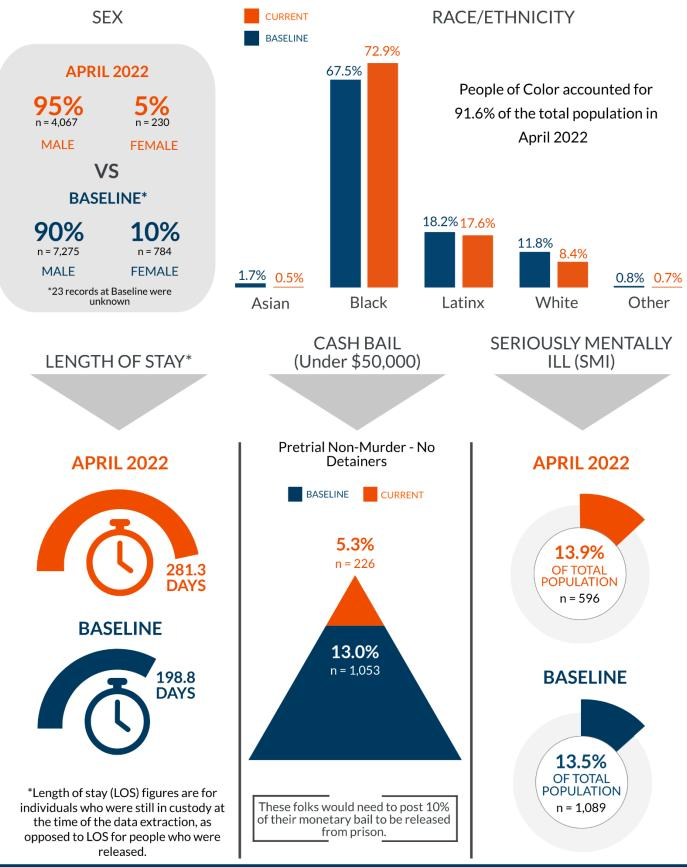
CONFINEMENT CATEGORY* COMPARISON



*Detailed description of confinement categories can be found here: http://bit.ly/2TjoVQS

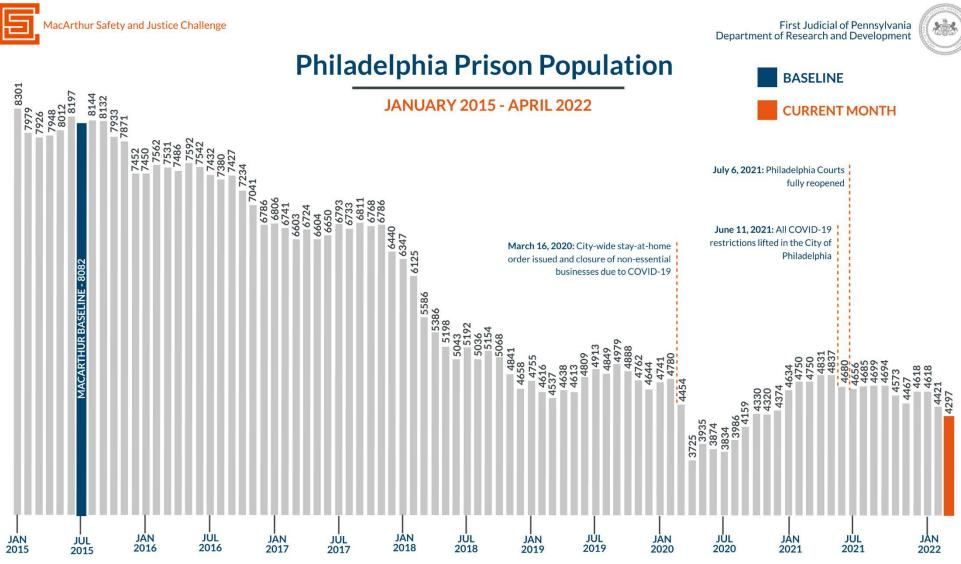
Note: All Philadelphia detainer categories also include those issued on special probation cases at the request of Pennsylvania State Parole. A sentencing judge may request, while retaining their decision-making power, the Pennsylvania Parole Board to supervise certain people released from state custody, known as 'special probation' cases.

POPULATION OVERVIEW





First Judicial District of Pennsylvania | Department of Research and Development



Note: Due to scaling issues in previous reports this graph was redesigned in January, 2020, and all archival reports were updated.