

Annual Action Plan



2021-2022





Table of Contents

Ordinance

| Executive Summary | |
|-------------------------------|---------------------------------------|
| AP-05 Executive Summary . | |
| Summary of Public Comme | nts |
| Process | |
| PR-05 Lead and Responsible | e Agencies |
| Action Plan | |
| AP-10 Consultation | |
| AP-15 Expected Resources . | |
| Schedules | 4 |
| Resource Comparison (| City FY 21 and City FY 22 |
| Budget Detail City FY 2 | 1 and City FY 22 |
| AP-20 Annual Goals and Ob | jectives5 |
| AP-35 Projects | |
| AP-38 Projects Summary | |
| AP-50 Geographic Distributi | ion9 |
| AP-55 Affordable Housing . | |
| AP-60 Public Housing | |
| AP-65 Homeless and Other | Special Needs Activities |
| AP-70 HOPWA Goals | |
| AP-75 Barriers to Affordable | e Housing |
| AP-85 Other Actions | |
| AP-90 Program Specific Req | uirements 14 |
| Appendix | |
| Income Guidelines | Appendix |
| Housing Production | Appendix |
| Targeted Neighborhood Cor | mmercial Areas (TNCAs) |
| Selection Criteria for Rental | and Special-Needs Projects Appendix 1 |
| - | rities Appendix 2 |
| AFH Stakeholders | Appendix 3 |
| Written Standards for Provi | ding ESG AssistanceAppendix 3 |
| Citizen Participation Plan | Appendix 4 |
| Tables | |
| Table 1: Responsible Agenci | es |
| | Organizations Who Participated |
| Table 3: Other Planning Effo | orts |
| Table 4: Anticipated Resour | ces |
| Table 5: Goals Summary Info | ormation |

| | Table 6: Projects |
|-------|--|
| | Table 7: Project Summary Information |
| | Table 8: City FY 2022 Program and Commercial Funding |
| | Table 9: Geographic Distribution |
| | Table 10: One Year Goals for the Number of Households Supported by Requirement 122 |
| | Table 11: One Year Goals for the Number of Households Supported by Type 122 |
| | Table 12: RAD Conversions Completed or Projected to be Completed by |
| | End of PHA FY 2021 |
| | Table 13: RAD Conversions Planned in PHA FY 2022 |
| | Table 14: Program Income Available Included in Projects |
| | Table 15: HOPWA Budget Detail: CDBG Year 47 (FY 2022) |
| | Table 16: 2021 Income Eligibility Guidelines |
| | Table 17: 2021 Poverty GuidelinesAppendix 1 |
| | Table 18: DHCD Affordable Housing Production July 1, 2000 - Present Appendix 2 |
| | Table 19: City FY 2021 Targeted Neighborhood Commercial Areas (TNCAs) Appendix 13 |
| | Table 20: Active Interim Construction Assistance Loans Appendix 13 |
| | Table 21: AFH Participating Stakeholders |
| D. // | |
| Maps | DI II I I I I 2005 DI 11 |
| | Philadelphia 2035 Planning Districts |
| | CDBG Eligible Census Tracts |
| | Black/African-American Population |
| | Hispanic/Latinx Population |
| | Asian Population |
| | Racially and Ethnically Concentrated Areas of Poverty (R/ECAP) 2010 |
| | Affordable Housing Developments: Projects Under Construction |
| | CDC Business Tax Credit Program Recipients |
| | Targeted Corridor Management |
| | Housing Counseling Agencies |
| | Neighborhood Energy Centers |
| | Neighborhood Advisory Committees (NACs): Service Areas |
| | Home Improvements |
| | Pennsylvania Horticultural Society (PHS) Land Management |
| | Homes Saved From Foreclosure Since June 2008 |
| | Activity Maps |
| | North/Northwest |
| | Northeast |
| | North/River Wards |
| | Central/South118 |
| | West |
| | Southwest120 |
| | Place-Based Strategy Areas 121 |

An Ordinance

Authorizing the Director of Planning and Development, on behalf of the City, to file applications with the United States Department of Housing and Urban Development for a Community Development Block Grant; to file applications to participate in the HOME Investment Partnership program and the Emergency Solutions Grant program; and to apply for a Housing Opportunities for Persons with AIDS grant; and to file applications with the Commonwealth to obtain grants under the Act of April 12, 1956, P.L. 1449, Section 4, as amended, to prevent and eliminate blight; authorizing the Director of Planning and Development and the Director of Commerce to file applications to obtain other grants from the Commonwealth; authorizing the Director of Commerce to use the Section 108 Loan Guarantee Program; and authorizing the Director of Planning and Development and the Director of Commerce to enter into all understandings and assurances contained in such applications and take all necessary action to accept the grants; all under certain terms and conditions.

The Council of the City of Philadelphia Hereby Ordains:

SECTION 1.

The Director of Planning and Development, on behalf of the City, is hereby authorized to file an application with the United States Department of Housing and Urban Development ("HUD") for a Community Development Block Grant ("CDBG") in an amount up to \$45,395,206 under Title I of the Housing and Community Development Act of 1974, Pub. L. 93-383, as amended, including all understandings and assurances therein.

SECTION 2.

The Director of Planning and Development is hereby designated as the authorized representative of the City to act in connection with the application and is hereby directed to provide such additional information as may be required by HUD, to take such additional actions as may be required to complete the application, and to accept the grant.

SECTION 3.

In accordance with the application, the Director of Finance is specifically authorized, with the concurrence of HUD to, as of June 30, 2021, transfer all unliquidated encumbrances and other available balances for Community Development Program Year XLV to Program Year XLVI. Further, any questioned cost items from Program Year XLV which are determined by HUD to be ineligible costs shall be transferred to Program Year XLVI, after such costs are removed. Program regulations governing such transferred funds shall be determined by HUD. The Director of Finance shall notify the Clerk of Council periodically concerning Program Year XLVI transfers.

SECTION 4.

The Director of Planning and Development is hereby authorized, on behalf of the City, to file an application, including all understandings and assurances therein, with HUD for up to \$11,590,500 under the HOME Investment Partnership program under Title II of the Cranston–Gonzalez National Affordable Housing Act, Pub. L. 101-625, as amended, to enter into an agreement with HUD to implement the HOME Investment Partnership program, and to take any and all other action necessary to complete the application, participate in the HOME Investment Partnership program, and otherwise carry out the purposes of this ordinance.

SECTION 5.

The Director of Planning and Development is hereby authorized, on behalf of the City, to file an application, including all understandings and assurances therein, with HUD for up to \$8,327,150 under the AIDS Housing Opportunity Act, 42 U.S.C. 12901 et seq., as amended, for a Housing Opportunities for Persons with AIDS ("HOPWA") grant, to enter into an agreement with HUD to implement the HOPWA program, and to take any and all other action necessary to complete the application, participate in the HOPWA program, and otherwise carry out the purposes of this ordinance.

SECTION 6.

The Director of Planning and Development is hereby authorized, on behalf of the City, to file an application, including all understandings and assurances therein, with HUD for up to \$3,806,670 under Title IV of the Stewart B. McKinney Homeless Assistance Act of 1987, 42 U.S.C. § 11371 et seq., as amended, for an Emergency Solutions Grant ("ESG"), to enter into an agreement with HUD to implement the ESG program, and to take any and all other action necessary to complete the application, participate in the ESG program, and otherwise carry out the purposes of this ordinance.

SECTION 7.

The applications for CDBG, HOME, HOPWA and ESG funding which the Director of Planning and Development is authorized to file shall be substantially in the form set forth in Exhibit "A" hereto and known as the Annual Action Plan 2021-2022 ("Plan"); and further, contain a provision stating that: "Seventy-five percent (75%) of the proceeds from the sale of any real property which was acquired under any approved Consolidated Plan shall be used exclusively for programmatic activities authorized by the Consolidated Plan, excluding operating costs, both program delivery and administration. No more than twenty-five percent (25%) of the proceeds from the sale of any real property which was acquired under any approved Consolidated Plan shall be used for operating costs, including program delivery and administration." The Chief Clerk of the Council shall keep copies of Exhibit "A" on file and make them available for inspection and review by the public.

SECTION 8.

The Director of Planning and Development, on behalf of the City, is hereby authorized to file an application or applications and, if an application or applications are accepted, to execute a contract or contracts with the Commonwealth of Pennsylvania, to obtain a grant or grants for a blight prevention program under the Act of April 12, 1956, P.L. 1449, as amended, to prevent and eliminate blight in an activity or activities as

identified, determined and authorized by the Annual Action Plan 2021-2022 for housing and community development purposes in an amount not to exceed \$5,000,000. The Director of Planning and Development is further authorized to provide additional information and to furnish any documents as may be required by the Commonwealth of Pennsylvania and to act as the authorized correspondent of the City. Concurrent with the filing of any application with the Commonwealth, copies shall be provided to the Chief Clerk of Council, who shall keep the application on file and make it available for inspection and review by the public.

SECTION 9.

The City, through the Division of Housing and Community Development (formerly known as the Office of Housing and Community Development), will comply with laws and regulations dealing with the grant request for a State-Local blight prevention grant as stated in the Act of April 12, 1956, P.L. 1449, as amended; further, the City will assume the full local share of project costs; and further, the City will reimburse the Commonwealth for the State's share of any expenditure found by the Commonwealth to be ineligible.

SECTION 10.

The Director of Planning and Development, on behalf of the City, is hereby authorized to file an application or applications and, if an application or applications are accepted, to execute a contract or contracts with the Commonwealth of Pennsylvania to obtain a grant or grants from the Keystone Communities Program including but not limited to the Elm Street Program; Façade and Planning; Public Improvement; and Accessible Housing Program grants administered by the Department of Community and Economic Development in an amount not to exceed \$1,000,000. The Director of Planning and Development is further authorized to provide additional information and to furnish any documents as may be required by the Commonwealth of Pennsylvania and to act as the authorized correspondent of the City. Concurrent with the filing of any application with the Commonwealth, copies shall be provided to the Chief Clerk of Council, who shall keep the application on file and make it available for inspection and review by the public. The City will assume the full local share of project costs; and further, the City will reimburse the Commonwealth for the State's share of any expenditure found by the Commonwealth to be ineligible.

SECTION 11.

The Director of Commerce, on behalf of the City, is hereby authorized to file an application or applications and, if an application or applications are accepted, to execute a contract or contracts with the Commonwealth of Pennsylvania to obtain a grant or grants from the Keystone Communities Program including but not limited to the Main Street Program; Façade and Planning; and Public Improvement grants administered by the Department of Community and Economic Development in an amount not to exceed \$1,000,000. The Director of Commerce is further authorized to provide additional information and to furnish any documents as may be required by the Commonwealth of Pennsylvania and to act as the authorized correspondent of the City. Concurrent with the filing of any application with the Commonwealth, copies shall be provided to the Chief Clerk of Council, who shall keep the application on file and make it available for inspection and review

by the public. The City will assume the full local share of project costs; and further, the City will reimburse the Commonwealth for the State's share of any expenditure found by the Commonwealth to be ineligible.

SECTION 12.

The Director of Commerce is hereby authorized, on behalf of the City, to file an application or applications, including all understandings and assurances therein, with HUD to use the Section 108 Loan Guarantee Program at a level up to \$20,000,000; to enter into an agreement with HUD to implement the loan guarantee program pursuant to such application; to pledge CDBG funds (including program income derived from such funds) which the City of Philadelphia is entitled to receive pursuant to Section 108 of the Act or other adequate security as determined by HUD and the City including but not limited to a promise to repay by the City as security for the repayment of loans guaranteed under the Section 108 Loan Guarantee Program; to execute notes evidencing the City's obligation to repay such loans; to act as the authorized representative of the City in connection with the application(s); and to take any and all other action necessary to complete the application(s), participate in the Section 108 Loan Guarantee Program and otherwise carry out the purposes of this Ordinance.

SECTION 13.

The City Solicitor shall include in the grant applications and agreements referred to herein such other terms and conditions as she deems necessary or desirable to protect the best interest of the City.



AP-05 Executive Summary

Introduction

The 2021-2022 Annual Action Plan is the City's application for federal funds from the U.S. Department of Housing and Urban Development (HUD) for four entitlement programs:

- Community Development Block Grant (CDBG)
- HOME Investment Partnership (HOME)
- Housing Opportunities for Persons With AIDS (HOPWA)
- Emergency Solutions Grant (ESG)

The City also includes in the *Annual Action Plan* other federal, state and local resources – including the Philadelphia Housing Trust Fund (HTF) and the Commonwealth of Pennsylvania's Keystone Communities program – that support housing and community and economic development activities. The *Annual Action Plan* outlines the expenditure of approximately \$125 million in federal, state and local funds for housing, community and economic development. The City's funding of housing programs will, as it has historically done, comprise more than 50 percent of its program funds.

The Annual Action Plan identifies four strategic objectives:

- 1. Prevent homelessness by keeping people in their homes
- 2. Increase affordable housing options
- 3. Strengthen communities, eliminate blight and support neighborhood planning
- 4. Create jobs by attracting and retaining businesses

By pursuing these strategic objectives, the City will provide decent, affordable housing, create suitable living environments, and create economic opportunity.

The *Annual Action Plan* continues the work of the City's *CFY 2018-22 Consolidated Plan*, taking a holistic approach to its goals of improving housing options, increasing access to opportunity, and creating strong neighborhoods. The City's *CFY 2018-2022 Consolidated Plan* is a five-year analysis that includes:

- Housing and Homeless Needs Assessment
- Housing Market Analysis
- Strategic Plan
- Annual Action Plan

The *Consolidated Plan* and subsequent *Annual Action Plans* are informed by the City's *2016 Assessment of Fair Housing*, in which the City, in partnership with the Philadelphia Housing Authority (PHA) and a diverse set of stakeholders, identified 52 strategies and means of achieving them.

The *Action Plan* also reflects the City's 2018 "Housing for Equity" action plan ("Housing for Equity: An Action Plan for Philadelphia"). The "Housing for Equity" plan addresses homelessness and eviction; production and preservation; and affordable, workforce, and market-rate housing. It offers strategies to support Philadelphia's continued growth in both jobs and population through the provision of housing that meets the needs of all its residents.

The City's *Annual Action Plan* is prepared and administered by the Division of Housing and Community Development (DHCD; formerly the Office of Housing and Community Development).

The Annual Action Plan identifies seven core goals.

Create affordable homeowner and rental housing opportunities

Approximately 142,000 Philadelphia renters and 87,000 homeowners are cost burdened. To increase rental and homeownership housing options affordable to low-, moderate- and middle-income residents, the City and its partners will

- Undertake neighborhood-based initiatives to produce affordable rental and special-needs housing
- Assist income-eligible homebuyers with closing costs
- Support a program in which local employers match city grants to enable low-, moderate- and middle-income households to purchase homes near their jobs

Strategies outside the *Annual Action Plan* include increasing homeownership opportunities for Philadelphia Housing Authority (PHA) tenants, promoting private sector development through density bonuses for affordable units, identifying additional incentives for affordable housing developed through the private sector, and streamlining the process for conveying publicly owned land for development of affordable housing.

Preserve affordable homeowner and rental housing

Philadelphia's supply of affordable rental and homeowner housing is threatened by several factors. Philadelphia has very old housing stock and many low-income homeowners. As a result, many homeowners do not have the resources to maintain their homes. This threatens the housing supply with the potential loss of a unit and the homeowner with loss of a place to live.

To prevent the loss of housing due to deferred maintenance, the City will support

- The Basic Systems Repair Program (BSRP) to provide free repairs to the electrical, plumbing and heating systems in owner-occupied homes
- The Heater Hotline to provide emergency heater repairs

■ Neighborhood Energy Centers to help income-eligible households lower their utility bills through education and completion of utility assistance applications

All Low Income Housing Tax Credit (LIHTC)-financed rental developments currently have a 40-year affordability period. However, many of those developments have reached a 15-year mark at which capital improvements are necessary for operations to continue. Others have reached or are nearing their previously assigned 30-year limit. To preserve these rental housing opportunities:

■ DHCD will implement a neighborhood-based initiative to provide funding to keep units in existing tax credit developments affordable

While Philadelphia is not facing the foreclosure crisis of nearly a decade ago, homeowners continue to face mortgage and, more recently, tax and reverse mortgage foreclosures. Residents in homes passed to them by a family member frequently do not have a clean title. This means that they cannot obtain home repair loans needed to maintain the property or qualify for property tax relief programs. Renters may be at a disadvantage in an eviction process in which the landlord frequently has legal representation while the tenant does not.

To address these issues DHCD will

- Continue to fund housing counseling services to homeowners and tenants
- Continue to fund legal assistance to homeowners facing tangled title issues
- Fund legal representation for homeowners facing foreclosure and tenants facing eviction

Preservation strategies beyond the scope of the *Annual Action Plan* include ensuring compliance with HUD regulations for Rental Assistance Demonstration conversions and exploring means to minimize displacement in appreciating markets.

Reduce homelessness and expand special needs housing opportunities

The January 2021 Point-In-Time count identified 3,602 homeless persons in shelters and 700 unsheltered homeless persons. The street homeless population grew from 2015 to 2018 with an 18 percent average increase over the three years. Since then, the population rate has decreased with a 10 percent decline in 2019, a 2 percent decline in 2020, and a 27 percent decline in 2021. The annual increases through 2018, mainly fueled by the opioid epidemic, have waned due to the creation of several emergency shelter projects dedicated to those experiencing opioid-driven homelessness. In 2021, the sharp decrease in the number of unsheltered was largely driven by the City's response to the global COVID-19 pandemic, which included mobilized additional housing resources for people experiencing homelessness throughout the city and extending shelter beds for winter to year-round access.

More than 260,000 Philadelphians aged five or older identify as disabled. Disabled Philadelphians face the dual challenge of finding housing that is both accessible and affordable.

To address the housing needs of the homeless and special needs populations, DHCD will:

- Provide rental assistance to households facing homelessness and special needs households through a rapid re-housing program
- Provide rental assistance to people with HIV/AIDS using Housing Opportunities for Persons With Aids (HOPWA) funding
- Use Emergency Solutions Grant funding matched by City General Funds to provide emergency shelter, homelessness prevention services and rental assistance to households facing homelessness
- Continue to allocate Philadelphia Housing Trust Fund resources to the Adaptive Modifications Program (AMP), which makes accessibility improvements to enable people with disabilities to live more independently

The City will continue its requirement that developments include units for people with disabilities, and that all new construction units be visitable if possible.

In addition to *Annual Action Plan* activities, the City will continue to address the needs of homeless and special-needs persons through expanded efforts such as Rapid Re-housing placements and strengthened transition planning for youth.

Foster open access to all housing and community resources and programs

The City-funded housing programs outlined in the *Annual Action Plan* are effective only if residents are aware of them and access them. Accordingly, the City supports a variety of efforts to ensure that Philadelphians are not only aware of these programs but take advantage of them. These include

- Neighborhood Advisory Committees help connect residents to housing and community development programs
- Housing counseling agencies that offer guidance regarding the specific needs of homeowners, tenants, senior citizens and people with disabilities
- Neighborhood Energy Centers that help residents reduce their utility bills and access utility assistance programs
- Capacity-building assistance (through the Philadelphia Association of CDCs) and technical assistance (through the Community Design Collaborative) to organizations working to improve low- and moderate-income communities

Outside of *Annual Action Plan* activities the City and PHA will work to implement language access strategies to ensure that limited English proficiency is not a barrier to participation in housing programs. This will include providing guidance to City-funded private organizations that provide housing programs and services. In addition, PHA will review best practices and options for admissions and wait list administration to promote diversity consistent with fair housing statutes and regulations.

Fair housing outreach, education and enforcement are critical elements of ensuring access to housing resources and programs. City-funded housing counseling agencies are a critical element of that strategy by providing anti-predatory lending, prepurchase and financial literacy counseling.

Address economic, education and income needs of people and communities

In addition to addressing affordability, quality and access to housing, the City recognizes the impact that economic opportunity, education and financial resources have on Philadelphians' ability to access decent, affordable housing.

To promote increased economic opportunity, the City will

- Use CDBG funds to support a variety of programs aimed at small businesses in neighborhood commercial corridors, including technical assistance to micro businesses, small business loans, business attraction and expansion activities and organizational capacity building
- Support job training and education for youth who have dropped out of high school
- Provide support to organizations that help eligible residents apply for the Earned Income
 Tax Credit
- Support returning citizens seeking to reintegrate into society by funding a Pennsylvania Horticultural Society (PHS) program that employs them to maintain vacant properties

In addition to *Annual Action Plan* activities, both the City and PHA will work to ensure that language barriers do not prevent access to programs that will increase economic opportunities for Philadelphians. PHA will serve residents through its Community Partners and economic self-sufficiency programs.

Strengthen community assets and manage vacant land

There are approximately 40,000 publicly or privately-owned vacant lots in Philadelphia. Vacant lots blight neighborhoods, driving down property values. In contrast, studies show that maintained lots increase property values, improve resident health and reduce crime.

To bring these benefits to low- and moderate-income neighborhoods, the City

■ Will fund PHS to clean, green and maintain approximately 12,500 vacant lots using small contractors, neighborhood nonprofits and the local residents that they each hire

Outside of *Annual Action Plan* activities the City will focus on leveraging public and private investment to build upon existing assets – the people, amenities and services in neighborhoods across the city. This community development implementation strategy will seek to extend the economic activity in and around Center City to outlying neighborhoods.

The City will also implement Community Schools in and around high poverty areas, expand access to Pre-K and support job-training programs for youth. The City proposes to invest in parks, libraries and recreation centers to create amenity-rich neighborhoods that meet resident needs.

Promote fair housing and access to opportunities

Fair housing and access to opportunity remain challenging, particularly for racial and ethnic minorities, those with limited English proficiency, families with children, people with special needs and other populations. To promote fair housing and access to opportunities, the City proposes to

 Assist the Philadelphia Human Relations Commission (PHRC) to secure Substantial Equivalency to be eligible for HUD funding to increase fair housing enforcement efforts

HUD objectives and outcomes identified in the *Plan*

The City's seven core goals identified in the *Annual Action Plan* seek to achieve the following HUD- defined objectives and outcomes:

- Availability/Accessibility of Decent Housing
- Affordability of Decent Housing
- Sustainability of Decent Housing
- Availability/Accessibility of Suitable Living Environments
- Affordability of Suitable Living Environments
- Sustainability of Suitable Living Environments
- Availability/Accessibility of Economic Opportunity
- Sustainability of Economic Opportunity

Evaluation of past performance

In CDBG Year 46, the City substantially met or exceeded many annual goals and objectives. That several programs did not reach their targets did not lead the City to conclude that the goals should be changed, as funding was often the reason that the goal was not achieved.

Summary of citizen participation process and consultation process

The development of the City's *Annual Action Plan* includes citizen participation from the very start. The first step in the process is a public hearing at which the public is invited to offer comment on the prior year's performance and to identify housing and community development needs. Those comments, along with the resources available, inform the City's *Annual Action Plan*.

DHCD prepares a *Proposed Annual Action Plan* and submits that *Plan* to City Council for consideration. Council holds a hearing on the *Proposed Annual Action Plan*, which is followed by a Council committee meeting to consider the *Plan* and make any amendments the committee deems appropriate. DHCD provides a period for public comment of not less than 30 calendar days for the *Annual Action Plan* following the publication of the *Proposed Plan*(s). Comments offered during the comment period and at this hearing are incorporated into the *Final Annual Action Plan*. All of these opportunities for citizen participation are publicized on the DHCD website, through a mailing to DHCD's electronic mailing list, and through social media.

Summary of Public Comments

DHCD receives public comments at two stages during the development of the Annual Action Plan.

Virtual CAPER and Needs Hearing on Thursday, March 11, 2021

Those testifying recognized limited resources, while emphasizing existing and increasing needs. Many speakers thanked DHCD for past support and outlined achievements that had been made possible with DHCD funding.

Those testifying called for DHCD to:

- Increase production and preservation of affordable housing and continue to encourage the development of new affordable rental housing while preserving the existing stock of affordable rental units
- Continue the Shallow Rent Subsidy Program
- Support the preservation of non-subsidized affordable housing, and develop a small landlord repair program to make necessary property improvements
- Explore property tax reduction for landlords who make use of rental subsidies or who agree to provide affordable rents
- Explore using Neighborhood Action Centers and/or Housing Counseling Agencies as modes for supporting small landlords and tenants
- Continue to fund the Basic Systems Repair Program (BSRP)
- Continue to support PHDC's partnership with Children's Hospital of Philadelphia to eradicate childhood asthma through its CAPP+ Program
- Expand funding for recoverable grants, or deferred loans for homeowners who may not be eligible for Restore, Repair, and Renew loans
- Re-open and increase funding for the Philly First Home Grant Program
- Further explore the affordable housing/homeownership recommendations in the Housing Action Plan
- Continue investment in the commercial corridor revitalization efforts that have sustained Philadelphia's neighborhood economies during the Covid-19 pandemic and civil uprisings
- Continue directing resources to CDCs for capacity building, corridor managers, and for neighborhood investments tied to the increasing economic opportunities for residents who live near corridors
- Continue investing in Philly's small businesses, i.e. improving access for limited-English proficiency business owners, investing in training, human resources, and infrastructure including digital access

- Increase capital for Community Development Financial Institutions (CDFIs) to provide flexible financing and working capital to help existing small businesses to recover and new businesses to open
- Continue to support both the mortgage diversion program and the eviction diversion program
- Continue supporting and increase funding for Housing Counseling Agencies (certification for housing counselors has forced agencies to increase compensation for their housing counselors by 10-15%. Additional funding is needed to help housing counselors retain the skills they have acquired.)
- Continue and increase support of the HOPWA Program (The waiting list in Philadelphia is no longer accepting applications due to overwhelming need. Market rents are out of reach for people with HIV living on small disability incomes.)
- Address disproportionate negative impacts on black and brown people due to centuries of systemic racial oppression and economic injustice
- Make shelters safe for black and Latinx trans women (Black and brown trans women are subjected to harassment and violence in the shelter system.)
- House the city's most vulnerable populations, particularly in neighborhoods experiencing gentrification and accelerated development
- Continue supporting the Property Tax Foreclosure Prevention Program
- Provide support for the training of housing counselors working with families facing eviction
- Preserve the Intergenerational Philadelphia Family Home (There has been an increase in the number of residents of family-owned homes who are seeking to obtain record ownership of their homes, and who are facing issues regarding deeds, probate, and estate planning/wills.)
- Change policies to make it easier to probate the estates of loved ones and expand representation to assist families who inherit homes with liens
- Ensure widespread and equitable access to the City's Property Tax Anti-Displacement Initiatives; increase focus on affirmative litigation and predatory equity-stripping schemes
- Increase the development and accessibility of affordable housing in the Eastern North Philadelphia section of the City; preserve all properties available from the Philadelphia Land Bank in Eastern North Philadelphia for community and economic development projects
- Acquire Philadelphia Land Bank properties so that Latino-run CDCs located in the community can develop affordable housing as part of their development of the 240 lots obtained by PHA
- Provide funding and other support to create affordable housing and enable the City to meet its targets, as outlined in its Housing for Equity: An Action Plan
- Encourage the development of quality low-income housing, job training, and educational opportunities for residents in Lower Germantown
- Address the fact that the number of affordable housing units available has decreased over the last years due to the effects of gentrification

- Explore how PHA initiatives such as RAD, MTW, Choice Neighborhoods, and Section 108 dispositions are working to displace longtime residents, restructure neighborhoods, and add fuel to the fire of gentrification and what can be referred to as "campusfication" in university areas
- Preserve housing as a means of protecting black communities
- Commit (City and PHA) to independent inspections of all potential RAD conversions and offer right of first refusal to community groups so that they can receive converted PHA units that would otherwise be sold (PHA and the City need to give the surrounding community a seat at the table when discussing RAD conversions and other dispositions of public housing.)
- Restructure the OHS budget (The cost of one shelter bed is over \$16,000 annually meaning it costs over \$67,000 to shelter a family of four. The City would save money if individuals/families were placed into a permanent home or apartment instead.)
- Use the proposed \$400 million bond issue funded by Construction Impact Tax revenues to substantially expand the production and preservation of affordable rental housing, especially to fill the gap on 4% LIHTC projects, and leverage project-based rental assistance to serve very low-income households who are most in need
- Support the production of new affordable homeownership units and restart the Philly First Home program to enable more low- and moderate-income households to become first time homebuyers and help close the racial wealth gap
- Expand eviction and mortgage prevention assistance to keep people in their homes as moratoriums expire
- Significantly expand support for commercial corridor revitalization programs, including acquisition/development of new commercial/mixed-use real estate projects and other physical improvements to bolster the vitality of corridors that have been hit hardest by COVID-19
- Continue the commitment of \$20 million in General Funds towards the Housing Trust Fund
- Continue funding commercial corridor programs including Targeted Corridor Management, the Economic Development Support Grant Program, and corridor cleaning
- Continue the City's commitment to the CDC Tax Credit Program, which provides critical support to CDC economic development work
- Allocate General Fund resources to cover critical health and safety repairs for corridor businesses that serve low- and moderate-income costumers, including: fixing leaky plumbing, making electrical repairs, shoring up sagging floors, repairing roofs and ceilings; fund the SafeCAM program to address safety concerns on commercial corridors; and fund the Storefront Improvement program to help make façade improvements to strengthen corridors in light of the impact of COVID and civil unrest over the past year
- Continue funding Commerce's Corridor Management Initiative that is enhancing the professionalization of corridor management staff

Virtual CAPER and Needs Hearing Participants, March 11, 2021

- Will Gonzalez, Esq., Executive Director CEIBA
- Mike Jones, Staff Attorney Philadelphia VIP
- John Elliot Churchville, PhD, JD, Interim Executive Director Germantown Housing Justice
- Joyy Varghese, Director, Community & Economic Development Urban Affairs Coalition (UAC)
- Jane Nylund, Supervisor, SaveYourHomePhilly Hotline Philadelphia Legal Assistance (PLA)
- Jose de Marco Black and Latinx Community Control
- Tony Abata, Paralegal, Housing Unit Community Legal Services (CLS)
- Andrew Frishkoff, Executive Director LISC Philadelphia
- Alex Balloon, Manager Tacony Community Development Corporation
- Jennifer Bennetch, Occupy PHA
- Sterling Johnson, Housing and Homeless Advocate
- Rick Sauer, Executive Director Philadelphia Association of Community Development Corporations (PACDC)
- Samantha Petty Reclaim Philadelphia
- Brandon Alcorn Rebuilding Together Philadelphia
- Michelle H. Brix, Paralegal, Homeownership and Consumer Rights Unit Community Legal Services
- Kenneth Bigos, Executive Director Affordable Housing Centers of Pennsylvania
- Phil Lord, Executive Director TURN

Proposed Annual Action Plan City Council Hearing on June 7, 2021

Those testifying called for DHCD to:

- Create and preserve affordability through acquisition of property/land, money for development of affordable housing, and operations to maintain affordability
- Supportive of Council's decision to prevent cuts to General Fund contribution of the HTF in FY 2021 and Council's passing of 1% impact construction tax that will fund the Neighborhood Preservation Initiative (NPI)
- Encourage Council to pass HTF mandatory appropriation
- Prioritize deeply affordable (<20% AMI) housing development
- Provide more funding (\$1 million) to housing counseling program to address capacity/staffing issues once moratoria are lifted and when Philly First Home returns
- Make multi-year investments in affordable homes, small businesses, and commercial corridors and reinvest in nonprofits
- Ensure that nonprofits have sufficient funds for capacity, staffing, and programs
- Restore General Fund funding for the Philadelphia Land Bank
- New General Fund support in addition to CDBG and HOME for housing counseling

- New funding for capacity building for CDCs and community-based nonprofits to hire, retain, and train staff who've been responding to impact of pandemic on homeowners, tenants, and small businesses
- Increase funding for Commerce's Storefront Improvement, Business Security Camera, and Instore programs
- Increase funding for PHL Taking Care of Business for keeping corridors clean
- New funding for commercial corridor managers to supplement CDBG funding so they can assist small businesses and strengthen corridors
- New funding of at least \$1 million to supplement other funds for TA for small businesses to recover from the impact of the pandemic
- Support affordable housing, businesses, and corridors
- NPI funds should not be used to replace General Funds for housing and community development programs
- Urge Council to restore HTF to \$28 million and put on ballot mandatory HTF appropriation
- Restore funding for Commerce programs
- Increase funding for nonprofit capacity building
- No HOME for production consider closing this gap with other funding sources (NPI, HTF)
- Consider production of affordable homeownership in suite of strategies
- Ensure that NPI doesn't replace previous funding committed through General Fund
- Prioritize nonprofit allocation of funding to nonprofits
- Leverage and support Latinx nonprofits and CEIBA's Latinx Equitable Development Collective
- Support Collective's affordable housing work (part of 240 property transfer from PHA) in Eastern North a rapidly gentrifying part of the city
- Strengthen housing counseling agencies by funding more housing counselors
- Continue improving communication between DHCD and OHS to increase homeless services for Latinx population

Proposed Annual Action Plan City Council Hearing Participants, June 7, 2021

- Ken Bigos, Affordable Housing Centers of Pennsylvania
- Andy Frishkoff, LISC
- Will Gonzales, CEIBA
- Nora Lichtash, WCRP
- Carrie Rathmann, Habitat for Humanity
- Rick Sauer, PACDC

Summary of comments or views not accepted and the reasons for not accepting them

Comments fell into several basic categories. A large number expressed appreciation for DHCD support in the past and requested continued support in the future, and the substance of those requests is reflected in the Annual Action Plan. Comment areas that were not ultimately reflected in the Annual Action Plan are listed below, along with the DHCD response.

■ Maintain or increase program support from Federal and State funds

Since 2002 DHCD's CDBG and HOME funding has been cut by approximately \$29 million, a reduction of roughly 34 percent. Program funding allocations reflect that reduced federal support while maintaining established programs and proven strategies to the extent possible. Similarly, State funding levels, which have also been reduced in recent years, are beyond the control of DHCD, and program allocations of State funds reflect DHCD priorities and strategies.

■ Increase in funding from the General Fund

Philadelphia faces many competing needs and many other programs that could be considered underfunded. Accordingly, substantial increases in General Fund allocations are not realistic at this time.

■ Reallocation of funds from one program to another

As noted earlier, DHCD's program funding allocations reflect the matching of available funding to established programs and proven strategies. The process of developing DHCD's funding allocations, which involved significant public input, included consideration of program tradeoffs.

■ Neighborhood- and organization-specific funding requests

The vast majority of DHCD's funding decisions take place through a Request for Proposals process and not in response to specific requests made during the Annual Action Plan development process.

■ Increase funding available from Federal and local funding sources

The decision as to how much revenue should be made available to a specific funding source, such as the Philadelphia Housing Trust Fund or HOPWA, is a legislative one that DHCD cannot make.

Add specific program initiatives

DHCD has historically considered and implemented program changes related to changing conditions. For example, the Mortgage Foreclosure Prevention Program was a reaction to a spike in foreclosures, and since 2008 it has saved more than 15,000 homes from foreclosure. Similarly, in 2016 the City increased its realty transfer tax slightly to support bonds that have largely eliminated backlogs in the Basic Systems Repair, Weatherization Assistance, and Adaptive Modifications programs.

PR-05 Lead and Responsible Agencies

Agency/entity responsible for preparing/administering the Annual Action Plan

Table 1: Responsible Agencies

| Agency Role | Name | Department/Agency |
|---------------------|--------------|---|
| CDBG Administrator | Philadelphia | Division of Housing and Community Development |
| HOPWA Administrator | Philadelphia | Division of Housing and Community Development |
| HOME Administrator | Philadelphia | Division of Housing and Community Development |
| ESG Administrator | Philadelphia | Division of Housing and Community Development |

■ Annual Action Plan Public Contact Information

City of Philadelphia

Division of Housing and Community Development

Communications Department

1234 Market St., 17th Floor, Philadelphia, PA 19107

Phone number: 215-686-9749

AP-10 Consultation

Introduction

DHCD's consultation process is not simply in the context of preparing an Annual Action Plan, but rather is an ongoing, year-round effort. DHCD meets regularly with its government colleagues in the housing, health, mental health, and service areas, and with nonprofit organizations that are active in these areas. In addition to the organizations listed in Table 2, DHCD also meets with organizations that play a role in policy development but are not in HUD's Integrated Disbursement Information Systems (IDIS) and thus are not included in this section.

DHCD expanded its consultation process as it developed its Assessment of Fair Housing (AFH). In addition to obtaining resident input through a survey, multiple community focus groups, public housing resident roundtables, and public hearings, DHCD and the Philadelphia Housing Authority convened a group of stakeholders representing nearly 40 local and regional organizations. These organizations included forprofit and nonprofit developers, fair housing and legal services providers, community-based organizations, foundations, lenders, health care and other service providers, educational institutions, advocacy groups, research organizations, and a range of government agencies.

Working with the data provided by HUD and developed locally, and following up on the resident input, these stakeholders identified a series of goals and strategies for inclusion in the AFH. Those goals and strategies informed projects and other steps outlined in the Action Plan.

Activities to enhance coordination between public and assisted housing providers and private and governmental health, mental health and service agencies

DHCD consults with Continuum of Care and other public and private agencies that provide assisted housing, health services, and social services (including those focusing on services to children, elderly persons, persons with disabilities, persons with HIV/AIDS, and homeless persons) during preparation of the Annual Action Plan. These organizations are asked to provide data on current and projected housing needs, inventory, services, and plans to provide housing and services in the future. The areas in which these organizations work include housing, fair housing, health, homelessness, and social services; as well as lead-based paint, HOPWA and public housing, business and civic associations, and adjacent government, state (non-housing), and metropolitan planning agencies. Because the City of Philadelphia and the County of Philadelphia are coterminous, all City agencies also serve a county-wide function.

Coordination with the Continuum of Care and efforts to address the needs of homeless persons (particularly chronically homeless individuals and families, families with children, veterans, and unaccompanied youth) and persons at risk of homelessness

The City of Philadelphia's Office of Homeless Services (OHS) is the public agency charged with the policy, planning, and coordination guiding the City's efforts to make homelessness rare, brief, and non-recurring. OHS provides support, leadership, funding, coordination, and administration to the impressive network of organizations providing homeless services, legal assistance, housing, and physical and behavioral health services, as well as government entities, that comprise the Continuum of Care (CoC). OHS provides staff support to the CoC governing body, committees, and working groups. OHS is the CoC HMIS lead and serves as the Collaborative Applicant for CoC Program funds. As such, it is responsible for ensuring the CoC fulfills all of the duties set forth in 24 CFR Part 578.

Participation in the Philadelphia CoC is open to all stakeholders interested in its mission of making homelessness rare, brief, and nonrecurring, including nonprofit homeless assistance providers, victim service providers, faith-based organizations, government agencies, businesses, advocates, public housing agencies, the school district, supportive service providers, hospitals, universities, affordable housing developers, law enforcement, and individuals currently or formerly experiencing homelessness. In compliance with the CoC Program interim rule, the CoC Board includes members who are elected by the community through a community election process and appointed by government agencies that service the homeless population. The board includes representatives with lived experiences of homelessness, as well as youths and members of underserved populations.

OHS launched its 5-year strategic plan for Philadelphia's homeless assistance system in 2017. The goal of the plan is to amplify the impact of our collective work by focusing on a shared set of measurable strategies that together reduce the number of people who experience homelessness, make the experience shorter and less traumatic for those who do, and reduce the number who cycle back into homelessness. The plan builds on past success, is guided by the Housing First approach, and is driven by both qualitative and quantitative data, including significant community input. OHS is in the third year of the plan.

Following the creation of the Board, six committees were established in order to accomplish the action steps identified. In 2020, a sixth committee, the Racial Equity Commission, was created. Four of the committees—the Service Provider Commission, the Young Adult Leadership Commission, the Racial Equity Commission, and the Lived Experience Commission—help provide a forum for the community to provide feedback and recommendations for system improvement. The other committees, the HUD Alignment Committee and CEA-BHRS Evaluation Committee, ensure that the homeless assistance system adheres to the performance standards and regulations and determine funding based on the strategic plan, HUD Alignment priorities informed by HUD, and the local community, which are approved by the CoC Board.

We envision a Philadelphia in which we are all invested in and committed to doing everything in our power to ensure that every person at risk of or experiencing homelessness has access to a holistic and coordinated system of housing and services delivered by caring, well-trained, and well-informed professionals striving to make homelessness rare, brief, and non-recurring in our great city.

Consultation with the Continuum of Care to determine how to allocate ESG funds, develop performance standards for and evaluate outcomes of projects and activities assisted by ESG funds, and develop funding, policies and procedures for the operation and administration of HMIS

Through an MOU, DHCD assigns the administration of ESG funds to OHS, which prepares an annual plan to expend ESG funds in accordance with the City's larger strategy. This proposed plan, along with related narratives, is presented to the CoC Advisory Committee and CoC Board to ensure stakeholder agreement with and support for the proposed funding priorities (stakeholders include current ESG recipients). The Board votes on approving the plan. As Collaborative Applicant for CoC Program funding, OHS is responsible for ensuring that the Philadelphia CoC fulfills the duties of a continuum of care as set forth in 24 CFR Part 578, and as HMIS Lead, ensures that the CoC complies with HUD requirements for HMIS. In January 2018, the CoC Board approved the Policies and Procedures to launch implementation of our local Coordinated Entry & Assessment-Based Housing Referral System. In August 2018, the CoC Board approved the HMIS Policies and Procedures that align with HUD's new data standards and approved formal local standards for providing assistance under the CoC and ESG programs. Homeless Services also implemented, in July 2018, new Emergency Housing Standards for City-contracted shelter providers, which includes all ESG-funded shelters. All of these new policies and standards were created in consultation with CoC stakeholders, primarily through ad-hoc committees or working groups. The standing HMIS Subcommittee was also revived to provide further ongoing feedback on HMIS policy decisions. In June 2020, the CoC Board approved a temporary change to the prioritization of housing in CEA-BHRS. This change makes it so Rapid Rehousing and Permanent Supportive Housing openings are prioritized for people who are at higher risk of developing severe COVID-19 symptoms, including those who are 65 and older and anyone with an underlying medical condition specified by the CDC. This temporary change will remain in place until the end of the current health crisis.

ESG and CoC resources and activities had previously been coordinated due to location within Homeless Services, which uses PIT data, HMIS, and unmet need estimates to direct resources and services to homelessness response in the City. These new policies help to formalize that coordination.

OHS monitors performance of ESG subrecipients through defined contract scopes of services, now aligned with the Written Standards, as well as with HUD System Performance Measures. Forthcoming, the NOFA Subcommittee will work with OHS to evaluate and ensure alignment with policies and procedures.

Agencies, groups, organizations and others who participated in the process and the jurisdiction's consultations with housing, social service agencies and other entities

Table 2: Agencies, Groups, Organizations Who Participated

| 1 | Agency/Group/Organization | ACHIEVEability |
|---|---|--|
| | Agency/Group/Organization Type | Housing Services - Housing Services-homeless Community-Based and Regionally-Based Organization That Represents Protected Class Members |
| | What section of the Plan was addressed by Consultation? | Annual Action Plan |
| | Briefly describe how the Agency/Group/Organization was consulted. What are the anticipated outcomes of the consultation or areas for improved coordination? | See Introduction |
| 2 | Agency/Group/Organization | Affordable Housing Centers of Pennsylvania |
| | Agency/Group/Organization Type | Services - Housing Community-Based and Regionally-Based Organization That Represents Protected Class Members |
| | What section of the Plan was addressed by Consultation? | Annual Action Plan |
| | Briefly describe how the Agency/Group/Organization was consulted. What are the anticipated outcomes of the consultation or areas for improved coordination? | See Introduction |
| 3 | Agency/Group/Organization | 1260 Housing Development Corp. |
| | Agency/Group/Organization Type | Housing Services Homeless Community-Based and Regionally-Based Organization That Represents Protected Class Members |
| | What section of the Plan was addressed by Consultation? | Annual Action Plan |
| | Briefly describe how the Agency/Group/Organization was consulted. What are the anticipated outcomes of the consultation or areas for improved coordination? | See Introduction |

| 4 | Agency/Group/Organization | AIDS Activities Coordinating Office |
|---|---|--|
| | Agency/Group/Organization Type | Services - Persons with HIV/AIDS Services - Health Service - Fair Housing Other Government - County Community-Based and Regionally-Based Organization That Represents Protected Class Members |
| | What section of the Plan was addressed by Consultation? | Housing Need Assessment HOPWA Strategy Annual Action Plan |
| | Briefly describe how the Agency/Group/Organization was consulted. What are the anticipated outcomes of the consultation or areas for improved coordination? | See Introduction |
| 5 | Agency/Group/Organization | CEIBA, Inc |
| | Agency/Group/Organization Type | Services - Housing Business Leaders Civic Leaders First-time Homeownership and Foreclosure Prevention: Community- Based and Regionally-Based Organization That Represents Protected Class Members |
| | What section of the Plan was addressed by Consultation? | Annual Action Plan |
| | Briefly describe how the Agency/Group/Organization was consulted. What are the anticipated outcomes of the consultation or areas for improved coordination? | See Introduction. In addition to Community-Based and Regionally-Based Organization That Represents Protected Class Members, CEIBA, Inc. also provides First-Time Homeownership and Foreclosure Prevention as well. |
| 6 | Agency/Group/Organization | Center in the Park |
| | Agency/Group/Organization Type | Services - Housing Services - Elderly Persons Community-Based and Regionally-Based Organization That Represents Protected Class Members |
| | What section of the Plan was addressed by Consultation? | Annual Action Plan |
| | Briefly describe how the Agency/Group/Organization was consulted. What are the anticipated outcomes of the consultation or areas for improved coordination? | See Introduction |

| 7 | Agency/Group/Organization | Community Design Collaborative |
|---|---|---|
| | Agency/Group/Organization Type | Services - Housing Planning Organization Business Leaders Civic Leaders |
| | What section of the Plan was addressed by Consultation? | Annual Action Plan |
| | Briefly describe how the Agency/Group/Organization was consulted. What are the anticipated outcomes of the consultation or areas for improved coordination? | See Introduction |
| 8 | Agency/Group/Organization | Community Legal Services |
| | Agency/Group/Organization Type | Housing Services - Housing Service - Fair Housing Community-Based and Regionally-Based Organization That Represents Protected Class Members |
| | What section of the Plan was addressed by Consultation? | Annual Action Plan |
| | Briefly describe how the Agency/Group/Organization was consulted. What are the anticipated outcomes of the consultation or areas for improved coordination? | See Introduction |
| | | |
| 9 | Agency/Group/Organization | Philadelphia VIP |
| 9 | Agency/Group/Organization Agency/Group/Organization Type | Philadelphia VIP Services - Housing Community-Based and Regionally-Based Organization That Represents Protected Class Members |
| 9 | | Services - Housing Community-Based and Regionally-Based Organization That Represents Protected |
| 9 | Agency/Group/Organization Type What section of the Plan was addressed by | Services - Housing Community-Based and Regionally-Based Organization That Represents Protected Class Members |
| 9 | Agency/Group/Organization Type What section of the Plan was addressed by Consultation? Briefly describe how the Agency/Group/Organization was consulted. What are the anticipated outcomes of | Services - Housing Community-Based and Regionally-Based Organization That Represents Protected Class Members Annual Action Plan See Introduction |
| | Agency/Group/Organization Type What section of the Plan was addressed by Consultation? Briefly describe how the Agency/Group/Organization was consulted. What are the anticipated outcomes of the consultation or areas for improved coordination? | Services - Housing Community-Based and Regionally-Based Organization That Represents Protected Class Members Annual Action Plan |
| | Agency/Group/Organization Type What section of the Plan was addressed by Consultation? Briefly describe how the Agency/Group/Organization was consulted. What are the anticipated outcomes of the consultation or areas for improved coordination? Agency/Group/Organization | Services - Housing Community-Based and Regionally-Based Organization That Represents Protected Class Members Annual Action Plan See Introduction Utility Emergency Services Fund Services - Housing Community-Based and Regionally-Based Organization That Represents Protected |

| 11 | Agency/Group/Organization | SeniorLAW Center |
|----|---|---|
| | Agency/Group/Organization Type | Housing Services - Housing Services - Elderly Persons Community-Based and Regionally-Based Organization That Represents Protected Class Members |
| | What section of the Plan was addressed by Consultation? | Annual Action Plan |
| | Briefly describe how the Agency/Group/Organization was consulted. What are the anticipated outcomes of the consultation or areas for improved coordination? | See Introduction |
| 12 | Agency/Group/Organization | Philadelphia Legal Assistance |
| | Agency/Group/Organization Type | Housing Services - Housing Service - Fair Housing Community-Based and Regionally-Based Organization That Represents Protected Class Members |
| | What section of the Plan was addressed by Consultation? | Annual Action Plan |
| | Briefly describe how the Agency/Group/Organization was consulted. What are the anticipated outcomes of the consultation or areas for improved coordination? | See Introduction |
| 13 | Agency/Group/Organization | Habitat for Humanity |
| | Agency/Group/Organization Type | Housing Services - Housing Community-Based and Regionally-Based Organization That Represents Protected Class Members |
| | What section of the Plan was addressed by Consultation? | Annual Action Plan |
| | Briefly describe how the Agency/Group/Organization was consulted. What are the anticipated outcomes of the consultation or areas for improved coordination? | See Introduction |
| 14 | Agency/Group/Organization | Philadelphia Association of CDCs (PACDC) |
| | Agency/Group/Organization Type | Housing Services - Housing Service - Fair Housing |
| | What section of the Plan was addressed by Consultation? | Annual Action Plan |
| | Briefly describe how the Agency/Group/Organization was consulted. What are the anticipated outcomes of the consultation or areas for improved coordination? | See Introduction |

| 15 | Agency/Group/Organization | Liberty Resources, Inc. |
|----|---|--|
| | Agency/Group/Organization Type | Housing Services - Housing Services - Persons with Disabilities Service - Fair Housing Community-Based and Regionally-Based Organization That Represents Protected Class Members |
| | What section of the Plan was addressed by Consultation? | Annual Action Plan |
| | Briefly describe how the Agency/Group/Organization was consulted. What are the anticipated outcomes of the consultation or areas for improved coordination? | See Introduction |
| 16 | Agency/Group/Organization | People's Emergency Center CDC |
| | Agency/Group/Organization Type | Housing Services - Housing Services - Homeless Community-Based and Regionally-Based Organization That Represents Protected Class Members |
| | What section of the Plan was addressed by Consultation? | Homeless Needs - Chronically Homeless Homeless Needs - Families with Children Annual Action Plan |
| | Briefly describe how the Agency/Group/Organization was consulted. What are the anticipated outcomes of the consultation or areas for improved coordination? | See Introduction |
| 17 | Agency/Group/Organization | New Kensington CDC |
| | Agency/Group/Organization Type | Housing Services - Housing Community-Based and Regionally-Based Organization That Represents Protected Class Members |
| | What section of the Plan was addressed by Consultation? | Annual Action Plan |
| | Briefly describe how the Agency/Group/Organization was consulted. What are the anticipated outcomes of the consultation or areas for improved coordination? | See Introduction |

| 18 | Agency/Group/Organization | Nueva Esperanza, Inc. |
|----|---|--|
| | Agency/Group/Organization Type | Housing Services - Housing Community-Based and Regionally-Based Organization That Represents Protected Class Members |
| | What section of the Plan was addressed by Consultation? | Annual Action Plan |
| | Briefly describe how the Agency/Group/Organization was consulted. What are the anticipated outcomes of the consultation or areas for improved coordination? | See Introduction |
| 19 | Agency/Group/Organization | Hispanic Association Of Contractors and Enterprises (HACE) |
| | Agency/Group/Organization Type | Housing Services - Housing Community-Based and Regionally-Based Organization That Represents Protected Class Members |
| | What section of the Plan was addressed by Consultation? | Annual Action Plan |
| | Briefly describe how the Agency/Group/Organization was consulted. What are the anticipated outcomes of the consultation or areas for improved coordination? | See Introduction |
| 20 | Agency/Group/Organization | Uptown Entertainment Development Corporation |
| | Agency/Group/Organization Type | Housing Services - Housing Neighborhood Revitalization |
| | What section of the Plan was addressed by Consultation? | Economic Development Annual Action Plan |
| | Briefly describe how the Agency/Group/Organization was consulted. What are the anticipated outcomes of the consultation or areas for improved coordination? | See Introduction |

| 21 | Agency/Group/Organization | Dignity Housing |
|----|---|---|
| | Agency/Group/Organization Type | Housing Services - Housing Services - Children Services - Persons with Disabilities Services - Victims of Domestic Violence Services - Homeless Services - Health Community-Based and Regionally-Based Organization That Represents Protected Class Members |
| | What section of the Plan was addressed by Consultation? | Annual Action Plan |
| | Briefly describe how the Agency/Group/Organization was consulted. What are the anticipated outcomes of the consultation or areas for improved coordination? | See Introduction |
| 22 | Agency/Group/Organization | Diversified Community Services |
| | Agency/Group/Organization Type | Housing Services - Housing Community-Based and Regionally-Based Organization That Represents Protected Class Members |
| | What section of the Plan was addressed by Consultation? | Annual Action Plan |
| | Briefly describe how the Agency/Group/Organization was consulted. What are the anticipated outcomes of the consultation or areas for improved coordination? | See Introduction. Agency also is a Housing Counseling Provider. |
| 23 | Agency/Group/Organization | Energy Coordinating Agency |
| | Agency/Group/Organization Type | Services - Housing Community-Based and Regionally-Based Organization That Represents Protected Class Members |
| | What section of the Plan was addressed by Consultation? | Annual Action Plan - Continuum of Care |
| | Briefly describe how the Agency/Group/Organization was consulted. What are the anticipated outcomes of the consultation or areas for improved coordination? | See Introduction. Agency also provides Utility and Energy Assistance. |

| 24 | Agency/Group/Organization | Friends Rehabilitation Program, Inc. |
|----|---|--|
| | Agency/Group/Organization Type | Housing Services - Housing Services - Children Services - Persons with Disabilities Services - Persons with HIV/AIDS Services - homeless Community-Based and Regionally-Based Organization That Represents Protected Class Members |
| | What section of the Plan was addressed by Consultation? | Annual Action Plan |
| | Briefly describe how the Agency/Group/Organization was consulted. What are the anticipated outcomes of the consultation or areas for improved coordination? | See Introduction |
| 25 | Agency/Group/Organization | Impact Services Corporation |
| | Agency/Group/Organization Type | Housing Services - Housing Services - Employment Planning Organization Community-Based and Regionally-Based Organization That Represents Protected Class Members |
| | What section of the Plan was addressed by Consultation? | Annual Action Plan |
| | Briefly describe how the Agency/Group/Organization was consulted. What are the anticipated outcomes of the consultation or areas for improved coordination? | See Introduction |
| 26 | Agency/Group/Organization | Northwest Counseling Services |
| | Agency/Group/Organization Type | Planning organization Community-Based and Regionally-Based Organization That Represents Protected Class Members |
| | What section of the Plan was addressed by Consultation? | Annual Action Plan |
| | Briefly describe how the Agency/Group/Organization was consulted. What are the anticipated outcomes of the consultation or areas for improved coordination? | See Introduction |

| 27 | Agency/Group/Organization | Pathways to Housing PA |
|----|---|--|
| | Agency/Group/Organization Type | Housing Services - Housing Services - Persons with HIV/AIDS Services - homeless Community-Based and Regionally-Based Organization That Represents Protected Class Members |
| | What section of the Plan was addressed by Consultation? | Annual Action Plan |
| | Briefly describe how the Agency/Group/Organization was consulted. What are the anticipated outcomes of the consultation or areas for improved coordination? | See Introduction |
| 28 | Agency/Group/Organization | Philadelphia Corporation for Aging |
| | Agency/Group/Organization Type | Housing Services - Housing Services - Elderly Persons Services - Persons with Disabilities Community-Based and Regionally-Based Organization That Represents Protected Class Members |
| | What section of the Plan was addressed by Consultation? | Annual Action Plan |
| | Briefly describe how the Agency/Group/Organization was consulted. What are the anticipated outcomes of the consultation or areas for improved coordination? | See Introduction |
| 29 | Agency/Group/Organization | Philadelphia Council for Community Advancement (PCCA) |
| | Agency/Group/Organization Type | Housing Services - Housing Community-Based and Regionally-Based Organization That Represents Protected Class Members |
| | What section of the Plan was addressed by Consultation? | Annual Action Plan |
| | Briefly describe how the Agency/Group/Organization was consulted. What are the anticipated outcomes of the consultation or areas for improved coordination? | See Introduction. Agency also provides Housing Counseling and Foreclosure Prevention. |
| 30 | Agency/Group/Organization | Philadelphia Department of Licenses and Inspections |
| | Agency/Group/Organization Type | Housing PHA Services - Housing Other Government - State Other government - County |
| | What section of the Plan was addressed by Consultation? | Annual Action Plan |
| | Briefly describe how the Agency/Group/Organization was consulted. What are the anticipated outcomes of the consultation or areas for improved coordination? | See Introduction |

| 31 | Agency/Group/Organization | Philadelphia Housing Authority | | |
|----|---|--|--|--|
| | Agency/Group/Organization Type | Housing PHA Services - Housing Other Government - State Community-Based and Regionally-Based Organization That Represents Protected Class Members | | |
| | What section of the Plan was addressed by Consultation? | Annual Action Plan | | |
| | Briefly describe how the Agency/Group/Organization was consulted. What are the anticipated outcomes of the consultation or areas for improved coordination? | See Introduction. PHA also operates in the Jurisdiction on Strategies for Affirmatively Furthering Fair Housing, and on Proposed Action to Affirmatively Further Fair Housing in the Consolidated and Annual Action Plans. | | |
| 32 | Agency/Group/Organization | Philadelphia Housing Development Corporation | | |
| | Agency/Group/Organization Type | Housing Services - Housing Other Government - County Community-Based and Regionally-Based Organization That Represents Protected Class Members | | |
| | What section of the Plan was addressed by Consultation? | Annual Action Plan | | |
| | Briefly describe how the Agency/Group/Organization was consulted. What are the anticipated outcomes of the consultation or areas for improved coordination? | See Introduction | | |
| 33 | Agency/Group/Organization | Philadelphia Redevelopment Authority (dba PRA) | | |
| | Agency/Group/Organization Type | Housing Services - Housing Other Government - State Community-Based and Regionally-Based Organization That Represents Protected Class Members | | |
| | What section of the Plan was addressed by Consultation? | Annual Action Plan | | |
| | Briefly describe how the Agency/Group/Organization was consulted. What are the anticipated outcomes of the consultation or areas for improved coordination? | See Introduction | | |

| 34 | Agency/Group/Organization | Unemployment Information Center | | | |
|----|---|--|--|--|--|
| | Agency/Group/Organization Type | Housing Services - Housing Services - Employment Community-Based and Regionally-Based Organization That Represents Protected Class Members | | | |
| | What section of the Plan was addressed by Consultation? | Annual Action Plan | | | |
| | Briefly describe how the Agency/Group/Organization was consulted. What are the anticipated outcomes of the consultation or areas for improved coordination? | See Introduction . Agency also provides Housing Counseling and Foreclosure Prevention. | | | |
| 35 | Agency/Group/Organization | Urban Affairs Coalition | | | |
| | Agency/Group/Organization Type | Housing Services - Housing Services - Employment Business and Civic Leaders Community-Based and Regionally-Based Organization That Represents Protected Class Members | | | |
| | What section of the Plan was addressed by Consultation? | Annual Action Plan | | | |
| | Briefly describe how the Agency/Group/Organization was consulted. What are the anticipated outcomes of the consultation or areas for improved coordination? | See Introduction. Agency also provides Tax Preparation and Anti-Predatory Loans | | | |
| 36 | Agency/Group/Organization | Urban League of Philadelphia | | | |
| | Agency/Group/Organization Type | Housing Services - Housing Services - Education Services - Employment Business and Civic Leaders Community-Based and Regionally-Based Organization That Represents Protected Class Members | | | |
| | What section of the Plan was addressed by Consultation? | Annual Action Plan | | | |
| | Briefly describe how the Agency/Group/Organization was consulted. What are the anticipated outcomes of the consultation or areas for improved coordination? | See Introduction | | | |

| 37 | Agency/Group/Organization | Women's Community Revitalization Project | | |
|----|---|---|--|--|
| | Agency/Group/Organization Type | Housing Services - Housing Services - Victims of Domestic Violence Community-Based and Regionally-Based Organization That Represents Protected Class Members | | |
| | What section of the Plan was addressed by Consultation? | Homeless Needs - Families with Children Annual Action Plan | | |
| | Briefly describe how the Agency/Group/Organization was consulted. What are the anticipated outcomes of the consultation or areas for improved coordination? | See Introduction . Agency also provides Affordable Housing Development and Supportive Services. | | |
| 38 | Agency/Group/Organization | Asociación Puertorriqueños en Marcha (APM) | | |
| | Agency/Group/Organization Type | Housing Services - Housing Services - Persons with HIV/AIDS Community-Based and Regionally-Based Organization That Represents Protected Class Members | | |
| | What section of the Plan was addressed by Consultation? | Annual Action Plan | | |
| | Briefly describe how the Agency/Group/Organization was consulted. What are the anticipated outcomes of the consultation or areas for improved coordination? | See Introduction . Agency also provides Housing Counseling and Foreclosure Prevention. | | |
| 39 | Agency/Group/Organization | ActionAIDS /d/b/a/ Action Wellness | | |
| | Agency/Group/Organization Type | Housing Services - Housing Services - Persons with HIV/AIDS Services - homeless Community-Based and Regionally-Based Organization That Represents Protected Class Members | | |
| | What section of the Plan was addressed by Consultation? | Annual Action Plan | | |
| | Briefly describe how the Agency/Group/Organization was consulted. What are the anticipated outcomes of the consultation or areas for improved coordination? | See Introduction | | |

| 40 | Agency/Group/Organization | Calcutta House, Inc. | | | |
|----|---|--|--|--|--|
| | Agency/Group/Organization Type | Housing Services - Persons with HIV/AIDS Services - Health Community-Based and Regionally-Based Organization That Represents Protected Class Members | | | |
| | What section of the Plan was addressed by Consultation? | Annual Action Plan | | | |
| | Briefly describe how the Agency/Group/Organization was consulted. What are the anticipated outcomes of the consultation or areas for improved coordination? | See Introduction | | | |
| 41 | Agency/Group/Organization | CATCH, Inc. | | | |
| | Agency/Group/Organization Type | Services - Persons with Disabilities Services - Health Community Mental Health Community-Based and Regionally-Based Organization That Represents Protected Class Members | | | |
| | What section of the Plan was addressed by Consultation? | Annual Action Plan | | | |
| | Briefly describe how the Agency/Group/Organization was consulted. What are the anticipated outcomes of the consultation or areas for improved coordination? | See Introduction | | | |
| 42 | Agency/Group/Organization | Catholic Social Services | | | |
| | Agency/Group/Organization Type | Housing Services - Housing Services - Persons with Disabilities Services - Persons with HIV/AIDS Services - homeless Community-Based and Regionally-Based Organization That Represents Protected Class Members | | | |
| | What section of the Plan was addressed by Consultation? | Annual Action Plan | | | |
| | Briefly describe how the Agency/Group/Organization was consulted. What are the anticipated outcomes of the consultation or areas for improved coordination? | See Introduction | | | |

| 43 | Agency/Group/Organization | Depaul USA, Philadelphia | | |
|----|---|--|--|--|
| | Agency/Group/Organization Type | Housing Services - Housing Services - homeless Services - Education Services - Employment Community-Based and Regionally-Based Organization That Represents Protected Class Members | | |
| | What section of the Plan was addressed by Consultation? | Annual Action Plan | | |
| | Briefly describe how the Agency/Group/Organization was consulted. What are the anticipated outcomes of the consultation or areas for improved coordination? | See Introduction | | |
| 44 | Agency/Group/Organization | Office of Homeless Services | | |
| | Agency/Group/Organization Type | Housing Services - Housing Services-Children Services-Persons with Disabilities Services-Persons with HIV/AIDS Services-Victims of Domestic Violence Services-homeless Publicly Funded Institution/System of Care Other government - County Other government - Local Planning organization Community-Based and Regionally-Based Organization That Represents Protected Class Members | | |
| | What section of the Plan was addressed by Consultation? | Homeless Needs - Chronically Homeless Homeless Needs - Families with Children Homelessness Needs - Veterans Homelessness Needs - Unaccompanied Youth Homelessness Strategy Annual Action Plan and Continuum of Care | | |
| | Briefly describe how the Agency/Group/Organization was consulted. What are the anticipated outcomes of the consultation or areas for improved coordination? | See Introduction | | |

| 45 | Agency/Group/Organization | Homeless Assistance Fund, Inc. | | | |
|----|---|--|--|--|--|
| | Agency/Group/Organization Type | Services - homeless Community-Based and Regionally-Based Organization That Represents Protected Class Members | | | |
| | What section of the Plan was addressed by Consultation? | Annual Action Plan | | | |
| | Briefly describe how the Agency/Group/Organization was consulted. What are the anticipated outcomes of the consultation or areas for improved coordination? | See Introduction . Agency also operates a Grant Program for Providers of Homeless Services. | | | |
| 46 | Agency/Group/Organization | Gaudenzia, Inc. | | | |
| | Agency/Group/Organization Type | Housing Services - Housing Services - Persons with Disabilities Services - Persons with HIV/AIDS Community-Based and Regionally-Based Organization That Represents Protected Class Members | | | |
| | What section of the Plan was addressed by Consultation? | Annual Action Plan | | | |
| | Briefly describe how the Agency/Group/Organization was consulted. What are the anticipated outcomes of the consultation or areas for improved coordination? | See Introduction . Agency also provides Substance Abuse Treatment, Transitional and Permanent Housing. | | | |
| 47 | Agency/Group/Organization | HELP Philadelphia | | | |
| | Agency/Group/Organization Type | Housing Services - Housing Services - Children Services - homeless Services - Health Community-Based and Regionally-Based Organization That Represents Protected Class Members Community Development Financial Institution | | | |
| | What section of the Plan was addressed by Consultation? | Homeless Needs - Families with Children Annual Action Plan | | | |
| | Briefly describe how the Agency/Group/Organization was consulted. What are the anticipated outcomes of the consultation or areas for improved coordination? | See Introduction . Agency also provides Daycare and Intensive Case Management. | | | |

| 48 | Agency/Group/Organization | Lutheran Settlement House | | |
|----|---|--|--|--|
| | Agency/Group/Organization Type | Housing Services - Housing Services - Children Services - homeless Services - Health Services - Education Community-Based and Regionally-Based Organization That Represents Protected Class Members | | |
| | What section of the Plan was addressed by Consultation? | Homeless Needs - Families with Children Annual Action Plan | | |
| | Briefly describe how the Agency/Group/Organization was consulted. What are the anticipated outcomes of the consultation or areas for improved coordination? | See Introduction | | |
| 49 | Agency/Group/Organization | Philadelphia Interfaith Hospitality Network | | |
| | Agency/Group/Organization Type | Housing Services - Housing Services - homeless Community-Based and Regionally-Based Organization That Represents Protected Class Members | | |
| | What section of the Plan was addressed by Consultation? | Homeless Needs - Families with Children Annual Action Plan | | |
| | Briefly describe how the Agency/Group/Organization was consulted. What are the anticipated outcomes of the consultation or areas for improved coordination? | See Introduction | | |
| 50 | Agency/Group/Organization | Project HOME | | |
| | Agency/Group/Organization Type | Housing Services - Housing Services - Children Services - Persons with Disabilities Services - Persons with HIV/AIDS Services - homeless Community-Based and Regionally-Based Organization That Represents Protected Class Members | | |
| | What section of the Plan was addressed by Consultation? | Homeless Needs - Chronically Homeless Homeless Needs - Families with Children Annual Action Plan | | |
| | Briefly describe how the Agency/Group/Organization was consulted. What are the anticipated outcomes of the consultation or areas for improved coordination? | See Introduction | | |

| 51 | Agency/Group/Organization | Public Health Management Corp. | | |
|----|---|---|--|--|
| | Agency/Group/Organization Type | Services - Housing Services - Persons with Disabilities Services - Persons with HIV/AIDS Community-Based and Regionally-Based Organization That Represents Protected Class Members | | |
| | What section of the Plan was addressed by Consultation? | Annual Action Plan | | |
| | Briefly describe how the Agency/Group/Organization was consulted. What are the anticipated outcomes of the consultation or areas for improved coordination? | See Introduction | | |
| 52 | Agency/Group/Organization | Sunday Breakfast Mission | | |
| | Agency/Group/Organization Type | Housing Services - Housing Services - homeless Services - Education Community-Based and Regionally-Based Organization That Represents Protected Class Members | | |
| | What section of the Plan was addressed by Consultation? | Annual Action Plan | | |
| | Briefly describe how the Agency/Group/Organization was consulted. What are the anticipated outcomes of the consultation or areas for improved coordination? | See Introduction . Agency also provides Supportive Services and a Meal Program. | | |
| 53 | Agency/Group/Organization | Whosoever Gospel | | |
| | Agency/Group/Organization Type | Housing Services - Housing Services - homeless Services - Education Services - Employment Community-Based and Regionally-Based Organization That Represents Protected Class Members | | |
| | What section of the Plan was addressed by Consultation? | Annual Action Plan | | |
| | Briefly describe how the Agency/Group/Organization was consulted. What are the anticipated outcomes of the consultation or areas for improved coordination? | See Introduction . Agency also provides Counseling and Rehabilitation Services. | | |

| 54 | Agency/Group/Organization | Department of Health | | |
|----|---|---|--|--|
| | Agency/Group/Organization Type | Services-Children Services-Elderly Persons Services-Persons with Disabilities Services-Persons with HIV/AIDS Services-Victims of Domestic Violence Services-Health Health Agency Other government - County Other government - Local Community-Based and Regionally-Based Organization That Represents Protected Class Members | | |
| | What section of the Plan was addressed by Consultation? | Lead-based Paint Strategy Annual Action Plan | | |
| | Briefly describe how the Agency/Group/Organization was consulted. What are the anticipated outcomes of the consultation or areas for improved coordination? | See Introduction | | |
| 55 | Agency/Group/Organization | Department of Human Services | | |
| | Agency/Group/Organization Type | Services-Children Services-Education Child Welfare Agency Other government - County Other government - Local Community-Based and Regionally-Based Organization That Represents Protected Class Members | | |
| | What section of the Plan was addressed by Consultation? | Annual Action Plan | | |
| | Briefly describe how the Agency/Group/Organization was consulted. What are the anticipated outcomes of the consultation or areas for improved coordination? | See Introduction | | |

| 56 | Agency/Group/Organization | Commission on Human Relations |
|----|---|--|
| | Agency/Group/Organization Type | Housing Services - Housing Services-Children Services-Elderly Persons Services-Persons with Disabilities Services-Persons with HIV/AIDS Services-Victims of Domestic Violence Services-homeless Services-Health Services-Education Services-Employment Services-Fair Housing Services - Victims Other government - County Other government - Local Community-Based and Regionally-Based Organization That Represents Protected Class Members |
| | What section of the Plan was addressed by Consultation? | Annual Action Plan |
| | Briefly describe how the Agency/Group/Organization was consulted. What are the anticipated outcomes of the consultation or areas for improved coordination? | See Introduction . Agency also works with Organizations That Enforce Fair Housing Laws, Such as Fair Housing Enforcement Agencies. |

Agency types not consulted and rationale for not consulting

DHCD did not purposefully omit any agency type from the consultation process.

Other local/regional/state/federal planning efforts considered when preparing the *Plan*

Table 3: Other Planning Efforts

| Name of Plan | Lead Organization | How do the goals of your Strategic Plan overlap with the goals of each plan? | | | | |
|-----------------|-----------------------|--|--|--|--|--|
| Continuum of | City of Philadelphia, | Philadelphia CoC works to coordinate and implement | | | | |
| Care | Office of Homeless | a system that prevents and eradicates homelessness | | | | |
| | Services | throughout Philadelphia, Pennsylvania. It is a broad-based | | | | |
| | | coalition of mostly nonprofit homeless housing and service | | | | |
| | | providers, consumers, advocates, city, state and federal | | | | |
| | | governmental representatives, and community stakeholders, | | | | |
| | | who all work collaboratively to shape citywide planning and | | | | |
| | | decision-making. With the support of the Office of Homeless | | | | |
| | | Services, efforts to provide leadership, coordination, planning | | | | |
| | | and mobilization of resources to make homelessness rare, | | | | |
| | | brief and non-recurring for the City of Philadelphia, the CoC | | | | |
| | | is working to align with HUD priorities of having a systemic | | | | |
| | | response to homelessness that uses a Housing First approach. | | | | |
| | | This approach, based on the assessment of individual housing | | | | |
| | | needs and the lightest touch intervention, overlaps with | | | | |
| | | the Annual Action Plan goal of preventing homelessness by | | | | |
| | | keeping people housed. | | | | |
| Assessment of | City of Philadelphia, | Many of the AFH goals and strategies informed the Annual | | | | |
| Fair Housing | DHCD and | Action Plan | | | | |
| | Philadelphia | | | | | |
| | Housing Authority | | | | | |
| HIV Housing | City of Philadelphia, | DHCD conducts bi-monthly HIV/AIDS Housing Advisory | | | | |
| Advisory | DHCD | Committee Meetings to report on current housing issues, | | | | |
| Committee | | housing needs and unmet needs, and othes issues related to | | | | |
| | | Housing Opportunities for Persons With AIDS (HOPWA). | | | | |
| Housing for | City of Philadelphia, | The Action Plan addresses homelessness and eviction, | | | | |
| Equity: An | Department of | production and preservation, affordable, workforce and | | | | |
| Action Plan for | Planning and | market-rate housing. | | | | |
| Philadelphia | Development | | | | | |

AP-15 Expected Resources

Introduction

DHCD anticipates receiving federal, state and program income budgetary resources during 2021-22, including potential Section 108 loans for economic development. DHCD will also receive funds from the Philadelphia Housing Trust Fund and the Commonwealth of Pennsylvania's Keystone Communities Program.

Table 4: Anticipated Resources

| | Table 4. Anticipated Resources | | | | | | | |
|-----------------------------------|--------------------------------|---|-------------------------------------|-------------------------|-------------------------------|---------------------------------|--------------------------------|---|
| Program | Source of Funds | Uses of Funds | Expected Amount Available Year Five | | | Expected Amount Available | Narrative Description | |
| Pro | Source | | Annual Allocation \$ | Program Income \$ | Prior Year Resources \$ | Total \$ | Remainder of Con Plan \$ | , |
| CDBG | public - federal | Acquisition Administration and Planning Economic Development Housing Public Improvements Public Services | 45,395,206 | 5,750,000 | 2,104,794 | 53,250,000 | 0 | CDBG funds support affordable rental/ special-needs housing production and preservation projects/programs CDBG also supports neighborhood economic development, education, and community improvement projects and programs |
| НОМЕ | public - federal | Acquisition Homebuyer assistance Homeowner rehab Multifamily rental new construction Multifamily rental rehab New construction for ownership Tenant-Based Rental Assistance | 11,591,280 | 0 | 0 | 11,591,280 | 0 | HOME funds support affordable rental/ special needs housing production; and tenant-based rental assistance to prevent homelessness |
| HOPWA | public - federal | Permanent housing in facilities Permanent housing placement Short term or transitional housing facilities Short-Term Rent, Mortgage and Utility Supportive services Tenant-Based Rental Assistance | 8,327,150 | 0 | 4,725 | 8,331,785 | 0 | The HOPWA program will fund programs and services specifically for persons with HIV/AIDS, including Tenant-Based Rental Assistance, housing counseling and supportive services |
| ESG | public - federal | Conversion and rehab for transitional housing Financial Assistance Overnight shelter Rapid Re-housing (rental assistance) Rental Assistance Services Transitional housing | 3,806,670 | 0 | 0 | 3,806,670 | 0 | ESG funding will support Rapid Re-Housing, Emergency Shelters Data/ HMIS Systems, and a range of other Homeless Prevention programs |
| Housing Trust Fund | public - local | Homeowner rehab Multifamily rental new construction Multifamily rental rehab Homeless Prevention | 14,500,000 | 0 | 0 | 14,500,000 | 0 | Housing Trust Fund earnings will be used to support affordable rental production and preservation projects; homeowner preservation and homeless prevention activities |
| Housing Trust Fund - New | public - local | Multifamily rental new construction Multifamily rental rehab Other | 6,860,000 | 0 | 0 | 6,860,000 | 0 | Housing Trust Fund-New earnings will be used to support affordable rental production and preservation projects; Housing counseling activities and tangled title assistance. |
| Other | public - local | Other Foreclosure Prevention Vacant land management ESG Match | 7,517,000 | 0 | 0 | 7,517,000 | 0 | Local funds are used to support foreclosure prevention, vacant land management through PHS and ESG match funding |

Leveraging additional resources (private, state and local funds) and satisfying matching requirements

DHCD anticipates using federal funds to leverage additional resources for housing activities from a variety of sources including:

- Pennsylvania Housing Finance Agency's (PHFA) Low Income Housing Tax Credits program;
- private mortgage lending.

The City's use of HOME funds for homeless rental assistance allows the City-funded homeless rental assistance program administered by DHCD to be used as the required HOME match. Private foundation, state and other contributions to HOME-funded developments provide additional match. Matching funds for ESG are provided by City General Fund dollars.

Using publicly owned land or property to address the needs identified in the Plan

The City will continue work with the Philadelphia Land Bank to make vacant property available for affordable housing, economic development and open space uses.

The City of Philadelphia frequently makes publicly owned land available to nonprofit and for-profit developers at nominal or reduced cost when the proposed development includes housing affordable to low-, moderate-and middle-income households.

The amount of available funding through the *Annual Action Plan* and all the additional leveraged resources are not adequate to meet the overwhelming housing and community developments needs in Philadelphia. The City and its partners will continue to leverage all other available resources and will work to identify new resources to meet these needs.

Anticipated Budgetary Resources

DHCD anticipates receiving federal, state and program income budgetary resources during 2021-22, including potential Section 108 loans for economic development. In addition, DHCD anticipates using these federal funds to leverage additional resources for housing activities from a variety of sources including: the Pennsylvania Housing Finance Agency's (PHFA) Low Income Housing Tax Credits program, private foundations and private mortgage lending. DHCD will also receive funds from the Philadelphia Housing Trust Fund and the Commonwealth of Pennsylvania's Keystone Communities program.

Community Development Block Grant

The largest source of funding for the City's housing and community development program is derived from the federal Community Development Block Grant (CDBG), an entitlement program. Each year, the City receives notification of its funding allocation and produces the *Annual Action Plan* to receive funding.

CDBG funds are used to support a wide range of activities, including vacant structure rehabilitation, occupied housing preservation, planning and neighborhood economic development activities. CDBG funds must be used for activities that benefit low- and moderate-income persons. In order to be supported with CDBG funds, an activity must meet the eligibility and fundability requirements of HUD. In addition, other requirements must be met, including environmental review and clearance, Minority/Women/Disabled Business Enterprise (MBE/WBE/DSBE) and Section 3 requirements.

Federal HOME Funds

The HOME Investment Partnership Program (HOME), implemented by the federal government in federal fiscal year (FFY) 1992, makes funds available to the City for the development of affordable housing and the provision of rental assistance. The HOME Program is also an entitlement program. The proposed HOME activities do not include other forms of investment as described by 92.205(b) and the City does not intend to use HOME funds to refinance debt secured by multifamily housing that is rehabilitated with HOME funds.

■ HOME Matching Requirements

HUD regulations require that matching funds be provided in order to access the federal HOME funds. While Philadelphia's match requirement has been reduced because the City is considered to be fiscally distressed, since FFY '93 the City has had to provide a 12.5 percent match for the HOME funding. The City's use of HOME funds for homeless rental assistance allows the City-funded homeless rental assistance program administered by DHCD to be used as the required HOME match. Private foundation, state and other contributions to HOME-funded developments provide additional match.

Federal HOPWA Funds

The Housing Opportunities for Persons with AIDS (HOPWA) program is an important housing assistance and supportive services program for people with HIV/AIDS. The City of Philadelphia is the grantee for Philadelphia and Delaware counties, and under a separate agreement with HUD, is now grantee for the Bensalem Township for HOPWA which includes Bucks, Chester and Montgomery counties. In these regions, HOPWA funds are used to assist people or families experiencing homelessness or instability in their housing. In Philadelphia the referral of new clients into the rental assistance program is managed by the City's Coordinated Entry for the homeless, and in Delaware County, Bucks, Chester and Montgomery counties, this process is managed through other local entities. The priority for housing assistance is to serve homeless clients disabled with HIV/AIDS in Philadelphia, and in the other counties, to serve people with HIV/AIDS with housing insecurity.

HOPWA funding shall primarily be used to support tenant-based rental assistance, but shall also be used to support two programs that provide leased units to people disabled with HIV/AIDS. Finally, supportive services associated with housing, and Short Term Rental, Utility and Mortgage Assistance (STRMU) shall also be funded in 2021-22. AP-70 indicates the HOPWA Goals for the year.

Federal Emergency Solutions Grant Funds

Emergency Solutions Grant funds have long supported the City's ability to provide contracted emergency shelter and services to more than 15,000 individuals annually; supported the City's Rapid Re-housing activities; and provide resources to support the Homeless Management Information System (HMIS) as well as data collection and analysis.

In 2021-22, funding will continue to support Rapid Re-Housing, Emergency Shelters, Data/HMIS Systems, and a range of other Homelessness Prevention programs.

| Rapid Re-Housing | \$1,301,836 |
|-------------------|-------------|
| Prevention | \$290,450 |
| Emergency Housing | \$1,781,341 |
| HMIS | \$259,566 |
| Administration | \$173,467 |
| Total | \$3,806,670 |

HUD requires that the City apply for ESG funds through the Annual Action Plan. In 2021-22, DHCD will continue to assign the administration of these funds under a Memorandum of Understanding with the City's Office of Homeless Services.

In addition to the federal allocation of ESG funding that is awarded to Philadelphia County, the City is also afforded an annual opportunity to compete for ESG funding that is awarded to the Commonwealth and administered by the Department of Community and Economic Development. Homeless Services serves as the local applicant for those funds.

■ ESG Matching Requirements

Matching funds are provided by City General Fund dollars.

Federal McKinney Continuum of Care Grant

Beginning in 1998, federal McKinney Continuum of Care (CoC) Funds have been awarded annually to Philadelphia through a national competition. The City of Philadelphia serves as the Collaborative Applicant for the Philadelphia Continuum of Care and submits a Consolidated Application on behalf of local nonprofit homeless service organizations. In 2021-22, Philadelphia will receive approximately \$33.7 million in CoC Program renewal funds to support projects supporting safe haven services, rapid re-housing, transitional and permanent supportive housing, the Homeless Management Information System (HMIS), and CoC Planning. These funds are utilized for activities related to capital costs, leasing, rental assistance, supportive services, operating costs, HMIS, and administrative expenses.

The Continuum of Care renewal process includes a local competitive ranking process that ensures thorough, non-biased review of all projects requesting renewal funding to guarantee that they continue to meet a need and to measure performance against national & local standards for: utilization rates, housing stability/ exiting participants to permanent housing, residence prior to entry/participant eligibility, increased participant income, participants connected to mainstream benefits, grant expenditures, and unresolved HUD monitoring issues. Renewal projects must describe their plans to improve performance if not meeting standards. Project ranking for the CoC Consolidated Application is based largely on performance criteria.

Both the City and nonprofit organizations are awarded funding and execute grant agreements directly with HUD for CoC Program-funded projects in renewal status. The City is the direct recipient of CoC Program grant funds for the operating costs and supportive services of Permanent Supportive Housing, HMIS, and CoC Planning. Using those funds, Homeless Services oversees rental assistance projects through contracts with nonprofit sponsors; conducts HQS inspections through an Inspections Unit housed at Homeless Services; and monitors programs.

City Bond Financing

City Bond Financing supports business loan programs and other activities.

Philadelphia Housing Trust Fund

In order to provide more resources for affordable housing programs, in 2005 the City established the Philadelphia Housing Trust Fund (HTF). The HTF provides a sustainable funding stream by dedicating a portion of document recording fees for affordable housing. The creation of the HTF required state enabling legislation, a City Council ordinance, and a Mayor's Executive Order.

The ordinance that created the HTF included specific requirements for the expenditure of funds. Half of the funds are targeted to very low-income families and individuals earning at or below 30 percent of Area Median Income (AMI) and half are targeted to low- and moderate-income households earning between 30 percent and 115 percent of AMI. The HTF also addresses a variety of housing needs with at least half of its funds producing new or substantially rehabilitated homes and the rest supporting housing preservation, home repair and homelessness prevention. An Oversight Board appointed by the Mayor and comprised of public officials and community representatives recommends policies, proposes how funds should be allocated and monitors implementation of the HTF. DHCD reviews the HTF Oversight Board's recommendations and the specific allocations from the HTF are included in the *Annual Action Plan*.

Philadelphia Housing Trust Fund-New

In FY 2022 the City is committing a total of \$6,860,000 in tax revenue raised by properties with expiring 10-year tax abatements in a new Housing Trust Fund (HTF-New). By directing these funds to affordable housing the benefits of Philadelphia's development boom are extended to benefit all residents. These dollars are to be used toward programs and projects that support equitable neighborhood development for the benefit of households whose annual income, adjusted for size, is less than 120 percent of the Area Median Income (AMI). Projects and programs supported with these funds are designed to increase the production and preservation of affordable housing.

Commonwealth of Pennsylvania Funds

Philadelphia will apply for funding in 2021-22 through the DCED Keystone Communities program. Keystone Communities funding includes support for adaptive modifications, façade improvements, commercial corridor support and other programs.

The City also anticipates funding from the Commonwealth for the Weatherization Assistance Program.

PHFA Financing, Low Income Housing Tax Credits

The Pennsylvania Housing Finance Agency (PHFA) finances the creation of affordable rental housing. PHFA allocates federal Low Income Housing Tax Credits (LIHTC) to generate private investment equity for rental ventures. Applications for LIHTC are competitive.

PHFA provides mortgages for homebuyers. In addition, PHFA can exercise its authority to provide volume-cap allocations for bond financing to the Philadelphia Redevelopment Authority.

Section 108 Loan Program

Under the Section 108 Loan Program, the City is allowed to borrow funds against future CDBG entitlements. Although this activity is expected to be self-sustaining for economic development ventures (as private-developer debt-service payments repay the City for Section 108 Loan obligations), future CDBG entitlements and additional security as required by HUD are used to guarantee all Section 108 loans. Any use of future CDBG funds for economic development projects will reduce CDBG funds allocated to economic development activities in an amount equal to the amount for the years affected.

In 2021-22 no Section 108 loans will be sought for housing development activities. The 2021-22 Section 108 loan for economic development may support a loan pool to make loans available for commercial and industrial lending throughout the city. The loans would be used to support an array of development needs including but not limited to site acquisition, site preparation, construction, rehabilitation, machinery and equipment acquisition, infrastructure improvements and related project costs.

The Section 108 financing made available in the past produced substantial benefits for Philadelphia neighborhoods. In the past, the City used the Section 108 Loan Program to provide debt financing for economic development ventures and to support specific affordable housing ventures. Economic development funding was encumbered to DHCD and administered by DHCD, the Commerce Department, or PIDC. The economic development loans were used to support an array of development needs, including acquisition, site preparation, construction, reconstruction, machinery and equipment acquisition, infrastructure improvements and related project costs.

PHA Housing Choice Voucher Program

One of the largest sources of federal funds available for housing and community development in the City of Philadelphia is the Housing Choice Voucher Program (HCV) operated by the Philadelphia Housing Authority (PHA). The HCV budget frequently totals more than \$150 million. Because PHA is one of the Moving to Work (MTW) public housing authorities, PHA is able to use some funds from the HCV for other purposes, such as building new affordable housing, and providing training for low-income clients to help them up and

out of subsidized housing, as well as for the traditional Housing Choice Voucher rental assistance program. PHA's MTW status has been extended until 2028.

City of Philadelphia General Funds

Historically, DHCD has received very limited resources from the City's General Fund, which consists of local tax dollars that support city services. In 2021-22 DHCD expects to use General Funds in support of vacant land management, foreclosure prevention, and the Storefront Improvement Program. Homeless Services expects to receive approximately \$55.3 million in General Funds to support its homeless programs and activities in 2021-22.

Annual Operating Costs

The 2021-22 Annual Action Plan shows budget amounts for Annual Operating Costs of approximately \$26.1 million. Annual Operating Costs include both Program Delivery costs and General Administration costs. Program Delivery costs are personnel and other costs directly related to the carrying out of program activities. These costs are CDBG-eligible as part of the activity being carried out. General Administration costs include program planning, management, coordination, monitoring and evaluation, and public information.

Schedule A: Year 47 Economic Development Activities (In Thousands)

| | CDBG | State | Other | Total |
|---|--------|-------|--------|--------|
| Business Assistance | | | | |
| Business Loan Programs | 2,000 | | 15,650 | 17,650 |
| Section 108 Loan Program (PIDC) | | | 20,000 | 20,000 |
| Technical Assistance to Small Businesses | 1,000 | | | 1,000 |
| Storefront Improvement Program & Targeted Block Façades | | | 350 | 350 |
| Business Attraction & Expansion | 500 | | | 500 |
| Subtotal: Business Assistance | 3,500 | | 36,000 | 39,500 |
| Community-Based Organization Assistance | | | | |
| PIDC Neighborhood Development Fund | 2,000 | | | 2,000 |
| Neighborhood Development Grants | 1,000 | | | 1,000 |
| Targeted Corridor Revitalization Management Program | 1445 | | | 1445 |
| Keystone Communities Program/Main Street | | 175 | | 175 |
| Capacity-Building Assistance | 100 | | | 100 |
| CDC Tax Credit Program | | | 3,550 | 3,550 |
| Subtotal: Community-Based Organization Assistance | 4,545 | 175 | 3,550 | 8,270 |
| Employment Services & Training | | | | |
| YouthBuild Philadelphia | 300 | | | 300 |
| Subtotal: Employment Services & Training | 300 | | | 300 |
| Annual Operating Costs | | | | |
| Commerce/Program Delivery | 747 | | | 747 |
| PIDC/Program Delivery | 339 | | | 339 |
| Commerce/General Administration | 1,984 | | | 1,984 |
| Subtotal: Annual Operating Costs | 3,070 | | | 3,070 |
| Grand Total: Economic Development | 11,415 | 175 | 39,550 | 51,140 |

Schedule B: Year 47 State Resources

(In Thousands)

| | State-DCED |
|---|------------|
| Homeless & Special-Needs Housing | |
| Adaptive Modifications Program | 300 |
| Community Economic Development | |
| Community-Based Organization Assistance | |
| Keystone Communities Program/Main Street | 175 |
| Community Planning & Capacity Building | |
| Keystone Communities Program (Neighborhood Development) | 300 |
| Grand Total: State Resources | 775 |

Schedule C: Year 47 Other Resources

(In Thousands)

| | General Fund | Other Private | Section 108 | Total |
|---|-----------------|------------------|----------------|--------|
| | Fullu | Filvate | 108 | Total |
| Housing Preservation | | | | |
| Housing Counseling | | | | |
| Housing Counseling and Foreclosure/Eviction Prevention | 470 | | | 470 |
| Homeless & Special-Needs Housing | | | | |
| Emergency Solutions Grant | 3,807 | | | 3,807 |
| Vacant Land Management & Community Impro | vement | | | |
| Vacant Land Management | 2,890 | | | 2,890 |
| Community Economic Development | | | | |
| A. Business Assistance | | | | |
| 1. Business Loan Programs | | 15,650 | | 15,650 |
| 2. Section 108 Loan Program (PIDC) | | | 20,000 | 20,000 |
| Storefront Improvement Program Targeted Block Façades | 350 | | | 350 |
| B. Community-Economic Development by CDCs | | | | |
| 2. CDC Tax Credit Program | | 3,550 | | 3,550 |
| Grand Total: Other Resources | 7,517 | 19,200 | 20,000 | 46,717 |

Schedule D: Year 47 Housing Trust Fund Resources (In Thousands)

| | HTF | HTF-New |
|---|--------|---------|
| | Total | Total |
| Affordable Housing Production and Preservation | | |
| A. Affordable Rental Housing | | |
| 1. Neighborhood-Based Rental Production | 3,000 | 1,000 |
| 2. Neighborhood-Based Rental Preservation | 3,000 | 4,000 |
| B. Home Repair and Weatherization Programs | | |
| 1. Heater Hotline - PCA/ECA | 1,000 | |
| 2. Basic Systems Repair Program | 551 | |
| 3. Targeted Preservation | 500 | |
| Tenant and Homeowner Assistance | | |
| A. Housing Counseling | | |
| Housing Counseling and Foreclosure Prevention | | 500 |
| 2. Vacancy Prevention and Tangled Title Program | 100 | 500 |
| 3. Urban Affairs Coalition | 60 | |
| B. Rent Assistance Program | 2,659 | |
| Homeless & Special-Needs Housing | | |
| A. Adaptive Modifications Program | 1,355 | |
| B. Homelessness Prevention Program | 750 | |
| Community Planning and Capacity Building | | |
| A. Capacity Building Assistance | | |
| 1. Philadelphia Association of CDCs | 25 | |
| Annual Operating Costs | • | |
| A. Program Delivery | | |
| 1. PHDC | 1,125 | |
| B. General Administration | • | |
| 1. DHCD | 375 | 860 |
| Grand Total: HTF Resources | 14,500 | 6,860 |

Schedule E: CDBG Year 47 Administrative Cost Limitation (In Thousands)

| | CDBG | |
|-------------------------------------|--------|--------|
| A. Resource Base | | |
| CDBG Entitlement | 45,395 | |
| Projected Program Income | 5,750 | |
| Total: Resource Base | 51,145 | |
| B. Administrative Limitation (20%) | | 10,229 |
| C. Administrative Budget | | |
| Housing Agencies | | |
| DHCD | 4,969 | |
| PHDC | 2,272 | |
| Support Services & Project Planning | 85 | |
| Economic Development | | |
| Commerce | 1,984 | |
| Nonprofit Subrecipients | 100 | |
| General Service Departments | | |
| Law | 342 | |
| City Planning | 251 | |
| Total: Administrative Budget | | 10,003 |
| D. Administrative Allowance (B-C) | | 226 |

Schedule F: CDBG Year 47 Community Economic Development by CDCs (Pursuant to Council Bill #000716) (In Thousands)

| | CDBG | |
|---|--------|-------|
| A. Resource Base | | |
| CDBG Entitlement | 45,395 | |
| Projected Program Income | 5,750 | |
| Total: Resource Base | 51,145 | |
| B. CDC Economic Development Requirement (5%) | | 2,557 |
| C. CDC Economic Development Budget | | |
| Community-Based Organization Assistance | | |
| PIDC Neighborhood Development Fund | 2,000 | |
| Neighborhood Development Grants | 1,000 | |
| Targeted Corridor Revitalization Management Program | 1445 | |
| Capacity-Building Assistance for CDCs | 100 | |
| Subtotal: Community-Based Organization Assistance | 4,545 | |
| Total: CDC Community Economic Development | | 4,545 |
| D. Amount In Excess of Requirement (C-B) | | 1,988 |

Schedule G: CDBG Year 47 Public Service Cap

(In Thousands)

| | CDBG | |
|--|--------|-------|
| A. Resource Base | | |
| CDBG Entitlement | 45,395 | |
| Projected Year 46 Program Income | 7,095 | |
| Total: Resource Base | 52,490 | |
| B. Public Service Cap (15%) | | 7,874 |
| C. Public Service | | |
| Housing Counseling and Foreclosure/Eviction Prevention | 5,244 | |
| Vacancy Prevention Activities | 100 | |
| Earned Income Tax Credit | 48 | |
| Energy Coordinating Agency (ECA) | 522 | |
| YouthBuild Philadelphia | 300 | |
| Subtotal: Public Service | 6,214 | |
| Total: Public Service | | 6,214 |
| D. Public Service Allowance (B-C) | | 1,660 |

Schedule H: ESG Year 47 Street Outreach & Emergency Shelter Cap (In Thousands)

ESG Year 47 Fiscal Year 2022

| | ESG | |
|--|-------|-------|
| A. Resource Base | | |
| ESG Entitlement | 3,807 | |
| Total: Resource Base | 3,807 | |
| B. Street Outreach & Emergency Shelter Cap (60%) | | 2,284 |
| C. Street Outreach & Emergency Shelter | | |
| Street Outreach | 0 | |
| Emergency Shelter | 1,700 | |
| Subtotal: Street Outreach and Emergency Shelter | 1,700 | |
| Total: Street Outreach & Emergency Shelter | | 1,700 |
| D. Street Outreach & Emergency Shelter Allowance (B-C) | | 584 |

Resource Comparison (In Thousands)*

| | CDBG \ | | CDBG \ | | Incre (Decr | |
|--|--------|---------|--------|---------|----------------|---------|
| | City F | 7 2021 | City F | 2022 | (Decr | easej |
| Resources Part I | ı | | | | | |
| A. CDBG | | | | | | |
| 1. Entitlement | 44,629 | | 45,395 | | 766 | |
| 2. Prior Years' Reprogrammed Funds | 905 | | 905 | | 0 | |
| 3. Reprogrammed - Economic Development | 1,200 | | 1,200 | | 0 | |
| 4. Program Income | | | | | | |
| DHCD | 250 | | 250 | | 0 | |
| PHDC | 5,845 | | 4,500 | | (1,345) | |
| PIDC | 1,000 | | 1,000 | | 0 | |
| Subtotal: CDBG | | 53,829 | | 53,250 | | (579) |
| B. HOME | | | | | | |
| 1. Federal - Direct Allocation | 12,056 | | 11,591 | | (465) | |
| Subtotal: HOME | | 12,056 | | 11,591 | | (465) |
| C. Other Federal | | | | | | |
| 1. Emergency Solutions Grant | 3,763 | | 3,807 | | 44 | |
| 2. Housing Opportunities for Persons With AIDS (HOPWA) | 7,278 | | 8,327 | | 1,049 | |
| 3. HOPWA Bensalem Township | 806 | | | | (806) | |
| 4. HOPWA Prior Year's Reprogrammed Funds | 268 | | 5 | | (263) | |
| Subtotal: Other Federal | | 12,115 | | 12,139 | | 24 |
| D. Commonwealth of Pennsylvania | • | | | | | |
| 1. Keystone Communities Program | | | | | | |
| (a) Neighborhood Development | 300 | | 300 | | 0 | |
| (b) Economic Development | 175 | | 175 | | 0 | |
| (c) Accessible Housing Program | 300 | | 300 | | 0 | |
| Subtotal: Commonwealth of PA | | 775 | | 775 | | 0 |
| Subtotal: Resources Part I | | 78,775 | | 77,755 | | (1,020) |
| Resources Part II a | | | | | | |
| E. Other Resources | | | | | | |
| 1. City General Funds | 6,573 | | 7,517 | | 944 | |
| 2. Small Business Loan Guarantee Pool (PIDC) | 15,650 | | 15,650 | | 0 | |
| 3. Economic Development (Section 108 Loan) | 20,000 | | 20,000 | | 0 | |
| 4. CDC Tax Credits | 3,550 | | 3,550 | | 0 | |
| 5. Housing Trust Fund (HTF) | 1 | | | | | |
| (a) HTF | 8,000 | | 14,000 | | 6,000 | |
| (b) HTF-Reprogrammed | 2,000 | | 500 | | (1,500) | |
| (c) HTF-NEW | 20,000 | | 6,860 | | (13,140) | |
| Subtotal: Resources Part II | | 75,773 | | 68,077 | , , , | (7,696) |
| Grand Total Resources | | 154,548 | | 145,832 | | (8,716) |
| | 1 | , | | -, | | (-// |

a Resources contained in PART I of the schedule are able to be accessed by the Division of Housing and Community Development by presenting an acceptable application to HUD, DPW and DCED. Resources in PART II are dependent upon the actions of other governmental units and may not be available in CDBG Year 46.

Budget Detail CDBG Year 46 City FY 21 and CDBG Year 47 City FY 22

| | | Ō | CDBG Yea | ar 46 (| Sity Fis | Year 46 City Fiscal Year 2021 | r 202 | 1 | | | CE | CDBG Year 47 City Fiscal Year 2022 | ar 47 C | ity Fiso | al Yea | r 202 | ~ | |
|--|--------|-------|----------|---------|----------|-------------------------------|-------|-------|--------|--------|-------|------------------------------------|---------|----------|-------------|-------|-------|--------|
| (in Thousands) | CDBG | HOME | HOPWA | State | ŦŦ | HTF- New | ESG | Other | Total | CDBG | HOME | HOPWA | State | HTH | HTF- New | ESG | Other | Total |
| Affordable Housing Production A. Affordable Rental Housing | | | | | | | | | | | | | | | | | | |
| 1. Neighborhood-Based Rental Production | 2,553 | 3,843 | | | 1,000 | 4,000 | | | 11,396 | 2,459 | 5,378 | | | 3,000 | 1,000 | | | 11,837 |
| 2. Development Financing for Homeless & Special-Needs Housing | | 1,500 | | | | | | | 1,500 | | 1,500 | | | | | | | 1,500 |
| 3. Neighborhood-Based Rental Preservation | 2,525 | 1,526 | | | 1,000 | 9,000 | | | 11,051 | 1,734 | 1,526 | | | 3,000 | 4,000 | | | 10,260 |
| Subtotal: Affordable Rental Housing | 5,078 | 698'9 | 0 | 0 | 2,000 | 10,000 | 0 | 0 | 23,947 | 4,193 | 8,404 | 0 | 0 | 000'9 | 2,000 | 0 | 0 | 23,597 |
| B. Home Repair & Weatherization Programs | | | | | | - | - | | | | | | | | | | | |
| 1. Heater Hotline - PHDC/ECA | | | | | 1,000 | | | | 1,000 | | | | | 1,000 | | | | 1,000 |
| 2. Weatherization & Basic Systems Repair Programs - BSRP | 10,122 | | | | | | | | 10,673 | 10,122 | | | | 551 | | | | 10,673 |
| - Targeted Preservation | | | | | 551 | | | | 0 | | | | | 200 | | | | 200 |
| 3. Energy Coordinating Agency | 522 | | | | | | | | 522 | 522 | | | | | | | | 522 |
| Subtotal: Home Repairs & Weatherization | 10,644 | 0 | 0 | 0 | 1,551 | 0 | 0 | 0 | 12,195 | 10,644 | 0 | 0 | 0 | 2,051 | 0 | 0 | 0 | 12,695 |
| Total: Affordable Housing Production & Preservation | 15,722 | 6,869 | 0 | 0 | 3,551 | 10,000 | 0 | 0 | 36,142 | 14,837 | 8,404 | 0 | 0 | 8,051 | 2,000 | 0 | 0 | 36,292 |
| Tenant & Homeowner Assistance A. Housing Counseling | | | | | | | | | | | | | | | | | | |
| 1 Downpayment (Closing Cost Assistance | | | | | | 3 000 | | | 3 000 | | | | | | | | | |
| The construction of Foundation of | | | | | | 200 | | | 200, | | | | | | | | | |
| 2. nousing Courseling & rotedosure/ Eviction Prevention | 5,244 | | | | | 200 | | 470 | 6,214 | 5,244 | | | | | 200 | | 470 | 6,214 |
| 3. Vacancy Prevention & Tangled Title | 100 | | | | 100 | 200 | | | 700 | 100 | | | | 100 | 200 | | | 700 |
| 4. UAC-Employer Assisted Housing | | | | | 09 | | | | 09 | | | | | 09 | | | | 09 |
| 5. Earned Income Tax Credit (EITC) | 48 | | | | | | | | 48 | 48 | | | | | | | | 48 |
| Subtotal: Housing Counseling | 5,392 | 0 | 0 | 0 | 160 | 4,000 | 0 | 470 | 10,022 | 5,392 | 0 | 0 | 0 | 160 | 1,000 | 0 | 470 | 7,022 |
| B. Direct Assistance | | | | | | | | | | | | | | | | | | |
| 2. Rent | | 2,000 | | | 2,659 | 3,000 | | | 7,659 | | 0 | | | 2,659 | | | | 2,659 |
| 3. Utility Emergency Services Fund | | | | | | | | | 0 | | | | | | | | | 0 |
| Total Total Office of the second of the seco | | | • | • | | | | | | | , | | | | | | | |

Budget Detail CDBG Year 46 City FY 21 and CDBG Year 47 City FY 22

| ; | | 5 | CDBG Yea | ar 46 (| City Fis | Year 46 City Fiscal Year 2021 | ar 202 | Ε. | | | J | CDBG Year 47 | | City Fiscal Year 2022 | cal Yea | ar 202 | 2 | |
|---|-------|-------|----------|---------|----------|-------------------------------|--------|--------|--------|-------|-------|--------------|-------|-----------------------|-------------|--------|--------|--------|
| (in Thousands) | CDBG | HOME | HOPWA | State | ŧ | HTF- New | ESG | Other | Total | CDBG | HOME | HOPWA | State | Ë | HTF- New | ESG | Other | Total |
| Homeless & Special Needs Housing | | | | | | | | | | | | | | | | | | |
| A. Emergency Solutions Grant | | | | | | | 3,763 | 3,763 | 7,526 | | | | | | | 3,807 | 3,807 | 7,614 |
| B. Tenant-Based Rental Assist/Rapid Re-Housing | 108 | 2,033 | | | | | | | 2,141 | 108 | 2,033 | | | | | | | 2,141 |
| C. HOPWA (including Rental Assistance) | | | 8,139 | | | | | | 8,139 | | | 8,098 | | | | | | 8,008 |
| D. Adaptive Modifications Program | | | | 300 | 1,355 | 1,000 | | | 2,655 | | | | 300 | 1,355 | | | | 1,655 |
| E. Homelessness Prevention Program | | | | | 750 | | | | 750 | | | | | 750 | | | | 750 |
| Total: Homeless & Special-Needs Housing | 108 | 2,033 | 8,139 | 300 | 2,105 | 1,000 | 3,763 | 3,763 | 21,211 | 108 | 2,033 | 8,098 | 300 | 2,105 | 0 | 3,807 | 3,807 | 20,258 |
| Vacant Land Management | | | | | | | | | | | | | | | | | | |
| A. Vacant Land Management | 727 | 0 | 0 | 0 | 0 | 0 | 0 | 1,990 | 2,717 | 727 | 0 | 0 | 0 | 0 | 0 | 0 | 2,890 | 3,617 |
| Total: Vacant Land Management | 727 | 0 | 0 | 0 | 0 | 0 | 0 | 1,990 | 2,717 | 727 | 0 | 0 | 0 | 0 | 0 | 0 | 2,890 | 3,617 |
| Community Economic Development A. Business Assistance | ıt | | | | | | | | | | | | | | | | | |
| 1. Business Loan Programs | 2,000 | | | | | | | 15,650 | 17,650 | 2,000 | | | | | | | 15,650 | 17,650 |
| 2. Section 108 Loan Program (PIDC) | | | | | | | | 20,000 | 20,000 | | | | | | | | 20,000 | 20,000 |
| 3. Technical Assistance to Micro Businesses | 1,000 | | | | | | | | 1,000 | 1,000 | | | | | | | | 1,000 |
| 4. Storefront Improvement Program & Targeted Block Façades | | | | | | | | 350 | 350 | | | | | | | | 350 | 350 |
| 5. Business Attraction and Expansion | 200 | | | | | | | | 200 | 200 | | | | | | | | 200 |
| Subtotal: Business Assistance | 3,500 | 0 | 0 | 0 | 0 | 0 | 0 | 36,000 | 39,500 | 3,500 | 0 | 0 | 0 | 0 | 0 | 0 | 36,000 | 39,500 |
| B. Community-Based Organization Assistance | | | | | | | | | | | | | | | | | | |
| 1. PIDC Neighborhood Development Fund | 2,000 | | | | | | | | 2,000 | 2,000 | | | | | | | | 2,000 |
| 2. Neighborhood Development Grants | 1,000 | | | | | | | | 1,000 | 1,000 | | | | | | | | 1,000 |
| 3. Targeted Corridor Revitalization Mgt. Program | 1,445 | | | | | | | | 1,445 | 1,445 | | | | | | | | 1,445 |
| 4. Keystone Communities Program/Main Street | | | | 175 | | | | | 175 | | | | 175 | | | | | 175 |
| 6. Capacity-Building Assistance | 100 | | | | | | | | 100 | 100 | | | | | | | | 100 |
| 7. CDC Tax Credits | | | | | | | | 3,550 | 3,550 | | | | | | | | 3,550 | 3,550 |
| Subtotal: Community-Based Organization Assistance | 4,545 | 0 | 0 | 175 | 0 | 0 | 0 | 3,550 | 8,270 | 4,545 | 0 | 0 | 175 | 0 | 0 | 0 | 3,550 | 8,270 |
| C. Employment Services & Training | | | | | | | | | | | | | | | | | | |
| 1. YouthBuild Philadelphia | 300 | | | | | | | | 300 | 300 | | | | | | | | 300 |
| Subtotal: Employment Services & Training | 300 | 0 | 0 | 0 | 0 | 0 | 0 | 0 | 300 | 300 | | | | | | | | 300 |
| Total: Community Economic Development | 8,345 | 0 | 0 | 175 | 0 | 0 | 0 | 39,550 | 48,070 | 8,345 | 0 | 0 | 175 | 0 | 0 | 0 | 39,550 | 48,070 |
| | | | | | | | | | | | | | | | | | и - | |

Budget Detail CDBG Year 46 City FY 21 and CDBG Year 47 City FY 22

| · | | I) | CDBG Year 46 | | City Fis | City Fiscal Year 2021 | ır 202 | | | | CDBC | CDBG Year | 47 | City Fiscal Year 2022 | l Year | 2022 | | |
|--|---------|--------|--------------|-------|----------|-----------------------|--------|--------|---------|--------|------------|-----------|-------|-----------------------|-------------|-------|--------|---------|
| (in Thousands) | CDBG | HOME | норма | State | Ħ | HTF- New | ESG | Other | Total | CDBG | номе норма | | State | # # | HTF- New | ESG | Other | Total |
| Community Planning & Capacity Building | uilding | | | | | | | | | | | | | | | | | |
| A. Neighborhood Advisory Committees | 1,440 | | | | | | | | 1,440 | 1,440 | | | | | | | | 1,440 |
| B. Capacity-Building Assistance | | | | | | | | | | | | | | | | | | |
| 1. Community Design Collaborative | 20 | | | | | | | | 20 | 20 | | | | | | | | 50 |
| 2. PACDC | | | | | 52 | | | | 25 | | | | | 25 | | | | 25 |
| D. Keystone Communities Program (Neighborhood Development) | | | | 300 | | | | | 300 | | | | 300 | | | | | 300 |
| Total: Community Planning & Capacity Building | 1,490 | 0 | 0 | 300 | 25 | 0 | 0 | 0 | 1,815 | 1,490 | 0 | 0 | 300 | 25 | 0 | 0 | 0 | 1,815 |
| Annual Operating Costs | | | | | | | | | | | | | | | | | | |
| A. Program Delivery | | | | | | | | | | | | | | | | | | |
| 1. DHCD | 246 | | | | | | | | 246 | 254 | | | | | | | | 254 |
| 2. PHDC | 9,928 | | | | 1,125 | | | | 11,053 | 9,928 | | | | 1,125 | | | | 11,053 |
| 3. Commerce | 726 | | | | | | | | 726 | 747 | | | | | | | | 747 |
| 4. PIDC | 339 | | | | | | | | 339 | 339 | | | | | | | | 339 |
| 5. L&I | 834 | | | | | | | | 834 | 829 | | | | | | | | 859 |
| 6. City Planning | 393 | | | | | | | | 393 | 406 | | | | | | | | 406 |
| Subtotal: Program Delivery | 12,466 | 0 | 0 | 0 | 1,125 | 0 | 0 | 0 | 13,591 | 12,533 | 0 | 0 | 0 | 1,125 | 0 | 0 | 0 | 13,658 |
| B. General Administration | | | | | | | | | | | | | | | | | | |
| 1. DHCD | 4,805 | 244 | 213 | | 375 | | | | 5,637 | 4,969 | 244 | 234 | | 375 | | | | 5,822 |
| 2. PHDC | 2,272 | 910 | | | | | | | 3,182 | 2,272 | 910 | | | | | | | 3,182 |
| 3. Commerce | 1,927 | | | | | | | | 1,927 | 1,984 | | | | | | | | 1,984 |
| 4. Law | 332 | | | | | | | | 332 | 342 | | | | | | | | 342 |
| 5. City Planning | 243 | | | | | | | | 243 | 251 | | | | | | | | 251 |
| 6. Unallocated | | | | | | 2,000 | | | 2,000 | | | | | | 860 | | | 860 |
| Subtotal: General Administration | 9,579 | 1,154 | 213 | 0 | 375 | 2,000 | 0 | 0 | 13,321 | 9,818 | 1,154 | 234 | 0 | 375 | 098 | 0 | 0 | 12,441 |
| Annual Operating Costs | 22,045 | 1,154 | 213 | 0 | 1,500 | 2,000 | 0 | 0 | 26,912 | 22,351 | 1,154 | 234 | 0 | 1,500 | 860 | 0 | 0 | 26,099 |
| | | | | | | | | | | | | | | | | | | |
| Grand Total Program Activities | 53,829 | 12,056 | 8,352 | 775 | 10,000 | 20,000 | 3,763 | 45,773 | 154,548 | 53,250 | 11,591 | 8,332 | 1775 | 14,500 | 6,860 3 | 3,807 | 46,717 | 145,832 |
| Resource Allocation | 53,829 | 12,056 | 8,352 | 775 | 10,000 | 20,000 | 3,763 | 45,773 | 154,548 | 53,250 | 11,591 | 8,332 | 775 | 14,500 | 6,860 3 | 3,807 | 46,717 | 145,832 |
| | | | | | | | | | | | | | | | | | | |

AP-20 Annual Goals and Objectives

Table 5: Goal Summary Information

| Goal Name | Start Year | End Year | Category | Geographic Area | Needs Addressed | Funding | Goal Outcome Indicator |
|---|--|--|---|---|--|---|--|
| I AFH: Develop | 2021 | 2022 | Affordable Housing Homeless Non-Homeless Special Needs | Philadelphia | AFH Factor: Lack of Affordable Housing Options Shortage of Homeless and Special Needs Housing AFH Factor: Location/Type of Affordable Housing AFH Factor: Displacement Due to Economic Pressures | CDBG: \$6,922,952 HOME: \$7,414,333 Local Housing Trust Fund: \$4,457,679 | Rental units constructed: 420 Household Housing Unit Housing for Homeless added: 110 Household Housing Unit |
| Affordable Rental Housing (13, 14) | The City opporture projects These a (13) En The City (14) Producom • Renta | inity and that fal activities acourage y will giv omote al es: al Project | ovide gap financing rapidly appreciating I within these target support AFH Goals I mixed-income/mixed e priority points in | g areas (using stareas, as well 3 and 14: -use developme City/PHA RFPs velopment in h | rental and special-needs projects with tax credit tools such as market value and displacement risk as racially/ethnically-concentrated areas of poverents in low opportunity & R/ECAP areas for 4% and 9% and mixed-use tax-credit projecigh opportunity or rapidly appreciating market a | analysis) and give p ty. | |
| 2 AFH: Preserve | 2021 | 2022 | Affordable Housing Non-Homeless Special Needs | Philadelphia | AFH Factor: Age/Condition Housing Stock AFH Factor: Lack Access to Housing & Services AFH Factor: Location/Type of Affordable Housing AFH Factor: Displacement Due to Economic Pressures AFH Factor: Lack of Income AFH Factor: Public and/or Private Discrimination AFH Factor: Lending Disparities | CDBG: \$20,259,952 Local Housing Trust Fund: \$2,608,679 Other Local Funds: \$470,000 | Public service activities for Low/ Moderate Income Housing Benefit: 10,125 Households Assisted Homeowner Housing Rehabilitated: 2,400 Household Housing Unit |
| Affordable Homeowner Housing (15-17, 33) | The City in their (15) Cr homes (16) Pr (17) Pr (33) Su Outcom • Housi | homes. eate new healthy ovide For ovide Pro pport ou es: ing Coun: ed Title | ovide funding to ma These activities supp funding opportuniti reclosure Prevention 2-purchase counseling | ort AFH Goals ies to expand a Counseling and g and tangled-t counseling to h 000 households | itle services nelp residents avoid predatory loans and to coun: | include to cover imp | rovements to make |

| Goal Name | Start Year | End Year | Category | Geographic Area | Needs Addressed | Funding | Goal Outcome Indicator |
|--|--|--|------------------------|---|---|--|--|
| | | 2022 | | Philadelphia | AFH Factor: Lack of Affordable Housing Options Shortage of Homeless and Special Needs Housing | CDBG: \$505,286 HOPWA: \$8,331,875 HOME: \$2,114,614 ESG: \$3,806,670 Local Housing Trust Fund: \$926,429 Other Local Funds: \$3,806,670 | Tenant-based rental assistance/Rapid Re-housing: 1,383 Households Assisted Overnight/Emergency Shelter/Transitional Housing Beds added: 1,100 Beds Homelessness Prevention: 986 Persons Assisted HIV/AIDS Housing Operations: 18 Household Housing Units Other: 60 Other |
| 3 Homeless & Special Needs Housing and Services (23) | affected (23 Outcom TBRA Home Overr HIV/A | by HIV/ b) Promo es: /Rapid R Rer Acti Cor Gau PCF Fai Fai Fai Fai Fai Fai Emelessness Em Hor PHI hight/Emu Em LIDS Hous Cat | AIDS. These activities | support AFH (move homeless households ess — 250 20 20 tion of Bucks (ster County — 15 tegomery County — 65 ant (ESG) — 46 puseholds ant (ESG) — 86 n Program — 1 ditional Housing rant (ESG) - 1, | into stable permanent housing for survivors of decounty -40 and -40 and -40 and -40 are -40 are -40 and -40 are -40 are -40 and -40 are | | |

| Goal Name | Start Year | End Year | Category | Geographic Area | Needs Addressed | Funding | Goal Outcome Indicator |
|---|---|--|---|--|--|--|---|
| | 2021 | 2022 | Affordable Housing Homeless Non-Homeless Community Development | Philadelphia | AFH Factor: Lack of Access to Opportunity AFH Factor: Lack of Income | CDBG: \$11,860,286 City General Funds: \$36,000,000 | Public service activities for Low/ Moderate Income Housing Benefit: 75 Households Assisted Jobs created/retained: 330 Businesses assisted: 100 Other: 1,201,020 |
| 4 AFH: Expand Education, Economic, & Self- Sufficiency (43, 44) | The City range of local | of strategeasing coring that moting to dinating to dinating to dinating you ctivities Encourage Promote es: - 1,000 ness Loa ion 108 io Micro eted Neigefront In C. Neighborhood corectity Buil | pport employment tries and programs in proprehensive connect a point of entry trechnical assistance a /aligning with other the 16-24 years old support AFH Goals / ge comprehensive co technical assistance ial corridor activities in Program - 30 job Loan Program - 30 job Business - 100 bughborhood Business provement Program orhood Development d Development Gran | ncluding: tions between of one program, and training to investments, sultimeters, s | persons businesses ock Facades - 200,000 persons 10 persons | y low-income househo ervices for which he/s to promote increased | ds, e.g. EITC, by he is eligible; access to opportunity; seholds, such as EITC |
| 5 AFH: Expand Affordable | 2021 | 2022 | Affordable Housing | Philadelphia | AFH Factor: Location/Type of Affordable Housing AFH Factor: Displacement Due to Economic Pressures AFH Factor: Lack of Income AFH Factor: Lending Disparities | CDBG: \$397,286 Local Housing Trust Fund: \$236,429 | Direct Financial Assistance to Homebuyers: 25 Households Assisted |
| Homeowner Housing (17) | The City (17) Pr Outcom | ovide Do es: | pport homeownershi | cost assistance | assistance to first-time homebuyers. This activity and housing counseling to increase the number couseholds | | <i>'</i> : |
| | 2021 | 2022 | Affordable Housing | Philadelphia | AFH Factor: Age/Condition Housing Stock AFH Factor: Location/Type of Affordable Housing AFH Factor: Displacement Due to Economic Pressures | CDBG: \$6,197,952 HOME: \$2,062,333 Local Housing Trust Fund: \$10,116,679 | Rental units rehabilitated: 100 Household Housing Unit Other: 1,800 Households Assisted |
| 6 AFH: Preserve Affordable Rental Units (4) | The City a prese (4) inv The City instabili Outcom • Rehal | rvation I Support estment y will als ty due t e: bilitated | licit and select prese RFP and select proje the preservation of to preserve affordab so provide rental ass | ects to preserve f existing subsicional ole units distance to help economic hard | s to preserve subsidized/affordable rental units. T 100 units per year. This activity supports AFH G lized rental projects nearing 15-30 year complian persons or households remain in their homes, in ship due to COVID 19. | ioal 4 ice period and project | ts requiring capital |

| Goal Name | Start Year | End Year | Category | Geographic Area | Needs Addressed | Funding | Goal Outcome Indicator |
|---|---|--|--|---|--|--|---|
| 7 AFH: Expand | 2021 | 2022 | Affordable Housing | Philadelphia | AFH Factor: Displacement Due to Economic Pressures AFH Factor: Public and/or Private Discrimination | CDBG: \$397,286 | Public service activities for Low/ Moderate Income Housing Benefit: 1,200 Households Assisted |
| Fair Housing Outreach/ Enforcement (31, 32) | The City housing eviction (31 (32 | counseli s. These) Suppor !) Suppor | oport tenant rights a ng agencies (includii activities support AF t Tenant Rights Wor | ng LEP counselo H Goals 31 and kshops to educ | ion to prevent evictions. The City will fund works ors) and leverage resources to support tenant rep d 32: ate low-income renters about Fair Housing rights income tenants in landlord-tenant court (current | oresentation and othe | r strategies to prevent |
| 8 Foster Open Access to All | 2021 | 2022 | Affordable Housing Non-Housing Community Development | Philadelphia | AFH Factor: Lack Access to Housing & Services | CDBG: \$2,739,286 Local Housing Trust Fund: \$1,201,429 | Public service activities for Low/ Moderate Income Housing Benefit: 8,000 Households Assisted Other: 550,020 Other |
| Housing & Community Resources | The City Outcom • PACD • NAC | es: C and Co Program | | | tivities and technical assistance to connect neighl groups (10 each) | oorhood residents to p | orograms and resources. |
| 9 Strengthen Community | 2021 | 2022 | Non-Housing Community Development | Philadelphia | Lack of Amenities & Neighborhood Instability | CDBG: \$1,983,286 Other Local Funds: \$2,890,000 | Public Facility or Infrastructure Activities for Low/ Moderate Income Housing Benefit:: 170,000 Households Assisted |
| Assets & Manage Vacant Land | Funding Outcom • PHS • PHS | es: LandCare Improved | | Ids :paces - 50,000 | nd creation of new pubic facilities and to clean/ | green and maintain v | acant lots. |
| IO AFH: Expand | 2021 | 2022 | Affordable Housing Non-Homeless Special Needs | Philadelphia | AFH Factor: Lack of Accessible Housing | CDBG: \$397,286 Local Housing Trust Fund: \$1,812,679 Other: \$300,000 | Homeowner housing rehabilitated: 400 Households Assisted |
| Housing for Persons with Disabilities (20, 21) | The City will inco homeow (20 (21 Outcom | rease the rners. The) Create) DHCD es: | ntinue the 10% requ number of accessib ese activities support new funding to exp | le units and se AFH Goals 20 and Adaptive Mequirement for | cessible units and 4% requirement for visitable of cure new funding to expand the Adaptive Modificand 21: lodifications Program (AMP) for renters and home accessible units and visitable units for City-supply | cations Program (AMP | for renters and |

| homes he omote he me: I pilo 2022 criptior ty will imtunity are g, i.e. incloal 12: cromote n | ork with landlords to althy, e.g. lead safe althy living condition t complete Affordable Housing Inplement policy changes. The City will reviusion. Affordable Housing with the complete Housing. Affordable Housing Affordable Housing | and mold free. Is for tenants Philadelphia ges that incent ew the zoning using policy in | AFH Factor: Age/Condition Housing Stock AFH Factor: Location/Type of Affordable Housing quality, health, and safety of housing. Partners wil This activity supports AFH Goal 9: AFH Factor: Location/Type of Affordable Housing AFH Factor: Displacement Due to Economic Pressures ivize private sector investment in mixed-income a code and best practices for further incentives to Housing Code, Title 7, 7-100; impact fees, reverse areas through private sector investment AFH Factor: Lack of Affordable Housing Options AFH Factor: Public and/or Private Discrimination | CDBG: \$397,286 and affordable rental promote mixed-incon | Other: I housing in high ne and affordable |
|---|---|---|---|--|---|
| ty will we homes he omote he ne: I pilo 2022 cription ty will imputunity are gg, i.e. inclosed 12: Promote ne: I cha | ork with landlords to althy, e.g. lead safe althy living condition t complete Affordable Housing Inplement policy changes. The City will reviusion. Affordable Housing with the complete Housing. Affordable Housing Affordable Housing | and mold free. Is for tenants Philadelphia ges that incent ew the zoning using policy in igh opportunity | This activity supports AFH Goal 9: AFH Factor: Location/Type of Affordable Housing AFH Factor: Displacement Due to Economic Pressures ivize private sector investment in mixed-income a code and best practices for further incentives to Housing Code, Title 7, 7-100; impact fees, reverse areas through private sector investment AFH Factor: Lack of Affordable Housing Options AFH Factor: Public and/or Private | CDBG: \$397,286 and affordable rental promote mixed-incon TIFs, etc. These activ | Other: I housing in high ne and affordable vities support |
| criptior ty will im tunity are g, i.e. incl oal 12: 'romote n ne: I cha | Housing plement policy changes. The City will reviusion. Affordable Housew rental units in hinge implemented Affordable Housing | ges that incent ew the zoning using policy in igh opportunity | AFH Factor: Displacement Due to Economic Pressures ivize private sector investment in mixed-income a code and best practices for further incentives to Housing Code, Title 7, 7-100; impact fees, reverse areas through private sector investment AFH Factor: Lack of Affordable Housing Options AFH Factor: Public and/or Private | and affordable rental promote mixed-incon TIFs, etc. These activ | housing in high ne and affordable rities support |
| ty will im tunity are g, i.e. incl loal 12: Promote n me: I cha | plement policy changas. The City will reviusion. Affordable Housew rental units in hinge implemented Affordable Housing | ew the zoning using policy in igh opportunity | ivize private sector investment in mixed-income a code and best practices for further incentives to Housing Code, Title 7, 7-100; impact fees, reverse areas through private sector investment AFH Factor: Lack of Affordable Housing Options AFH Factor: Public and/or Private | promote mixed-incon TIFs, etc. These activ | ne and affordable vities support |
| 2022 | Housing | Philadelphia | AFH Factor: Public and/or Private | CDBG:\$397,286 | Other: I |
| | 1 | | Distrimitation | | <u> </u> |
| ng-term a nentation ctivity sup explore be ne: | ffordability options, s in Philadelphia. ports AFH Goal 38: | such as tenant's | r best practices in support of fair housing efforts. right of first refusal and extended compliance p e long-term affordability options | | |
| | pport public-private e.g. North Central Cl id submit a Choice I | hoice housing u Implementation | unit, 4-5 neighborhood improvement projects, Shar Grant application to HUD. This activity supports | rswood housing units, | |
| ty | · v will su vrojects (arket) ar | Community Development Fair Housing ription will support public-private projects (e.g. North Central C arket) and submit a Choice I ntinue to support existing P | Community Promise Development Zone and Fair Housing 22nd Police District ription will support public-private investment in lorojects (e.g. North Central Choice housing warket) and submit a Choice Implementation | Community Development Fair Housing Development Fair Housing District Community Development Community Development Community District Community Co | Community Promise Zone and Fair Housing 22nd Police District Propiets (e.g. North Central Choice housing unit, 4-5 neighborhood improvements in areas of needs. The City/PHA richest) and submit a Choice housing unit, 4-5 neighborhood improvement projects, Sharswood housing units, arket) and submit a Choice Implementation Grant application to HUD. This activity supports AFH Goal 40: ntinue to support existing Placed-based strategies |

Estimated number of extremely low-income, low-income, and moderate-income families to whom the jurisdiction will provide affordable housing as defined by HOME 91.215(b)

AP-35 Projects

Introduction

The City of Philadelphia uses its Community Development Block Grant (CDGB) and other available federal, state, and local funds to develop and preserve affordable rental and homeownership housing, expand housing opportunities for those facing homelessness or with special needs, ensure the availability of housing services and programs, and address the educational, economic, and income needs of its residents.

Initiatives working to achieve these goals are targeted in majority (>51%) low- and moderate-income areas per CDBG eligibility guidelines (see Eligible Block Groups map in AP-50). Neighborhood Advisory Committees, for instance, provide Neighborhood Services—information and referral services, citizen participation, and neighborhood planning—to majority low- and moderate-income communities.

Other activities benefit income-eligible individuals rather than entire areas. For example, neighborhood-based rental units and PHDC's home improvement programs are available to any household within the program's income guidelines. As shown in the Home Improvements map in AP-50, these programs benefit income-eligible households in every area of the city.

The City's housing and community development programs are designed to complement one another. Foreclosure prevention, vacant land management, and commercial corridor improvements all serve to combat blight, while Neighborhood Advisory Committees alert residents to their potential eligibility for home repair and other programs.

Taken together, the City's projects, though listed here individually, are in fact a holistic response to the needs of residents and their neighborhoods.

Table 6: Projects

| # | Project Name |
|----|--|
| 1 | Neighborhood-Based Rental Production |
| 2 | Homeless and Special Needs Housing Production |
| 3 | Homeowner Settlement Assistance |
| 4 | Housing Counseling and Foreclosure/Eviction Prevention |
| 5 | Tenant Landlord Counseling and Eviction Prevention |
| 6 | Vacancy Prevention Activities |
| 7 | Basic Systems Repair Program /Targeted (BSRP) |
| 8 | Neighborhood-Based Rental Housing Preservation |
| 9 | Emergency Solutions Grant (ESG) |
| 10 | Rental Assistance/Homeless |
| 11 | Homeless Prevention Program |
| 12 | Adaptive Modifications Program (AMP) |
| 13 | Energy Coordinating Agency |
| 14 | Neighborhood Services |
| 15 | Community Design Collaborative |
| 16 | Philadelphia Association of CDCs (PACDC) |
| 17 | Earned Income Tax Credit |
| 18 | Business Loan Program |
| 19 | Section 108 Loan Program (PIDC) |
| 20 | Technical Assistance to Micro Businesses |
| 21 | Storefront Improvement Program and Target Block Façades |
| 22 | Targeted Neighborhood Business Attraction |
| 23 | PIDC Neighborhood Development Fund |
| 24 | Neighborhood Development Grants |
| 25 | Targeted Corridor Revitalization Management Program (TCMP) |
| 26 | Capacity Building for CDCs |
| 27 | YouthBuild Philadelphia |
| 28 | Pennsylvania Horticultural Society (PHS) |
| 29 | Pennsylvania Horticultural Society (PHS) |
| 30 | Rental Assistance |
| 31 | ActionAIDS |
| 32 | ActionAIDS/Pathways |
| 33 | Catholic Social Services |

| 34 | Congreso de Latinos Unidos |
|----|---|
| 35 | Delaware County Department of Human Services |
| 36 | Gaudenzia, Inc. |
| 37 | Mazzoni Center |
| 38 | PCRC/TURN |
| 39 | PHMC DEFA |
| 40 | Family Services Association of Bucks County |
| 41 | Family Services of Chester County |
| 42 | Family Services of Montgomery County |
| 43 | 8eneral Administration for Commerce |
| 44 | Program Delivery for Commerce and PIDC |
| 45 | General Administration for DHCD |
| 46 | Program Delivery for DHCD and Planning |
| 47 | General Administration for PHDC |
| 48 | Program Delivery for PHDC |
| 49 | 2021-2024 DHCD Grantee HOPWA Administration |
| 50 | Program Delivery for the Department of Licenses and Inspections |

Describe the reasons for allocation priorities and any obstacles to addressing underserved needs

The City made CFY 2022 allocations based on priorities set forth in the 2016 Assessment of Fair Housing (AFH), the Five Year Consolidated Plan (FY 2017-21), the Continuum of Care, and ongoing resident and stakeholder engagement.

As noted throughout the Consolidated Plan's Needs Assessment, Market Analysis, and Strategic Plan, the growing gap between household income and housing cost has created an overwhelming need for affordable housing units. As a result, tens of thousands of low-income residents have been waiting for subsidized housing for more than a decade. Creating new and preserving existing affordable housing for low-income, homeless, and special needs residents is therefore high priority for the City. Additional allocations were made to advance the 2016 AFH and Consolidated Plan priority goals.

A lack of resources remains one of the most significant obstacles to addressing priority needs. The City, however, is committed to working with its partners to leverage all available resources and to identify new resources for housing and community development projects and programs. Over the next five years, the City will continue to engage residents and stakeholders to ensure that future allocations are aligned to meet priority needs.

AP-38 Projects Summary

Table 7: Project Summary Information

| 1 | Project Name | Neighborhood-Based Rental Production |
|---|---|---|
| | Target Area | Philadelphia |
| | Goals Supported | AFH: Develop Affordable Rental Housing (13, 14) |
| | Needs Addressed | AFH Factor: Lack of Affordable Housing Options AFH Factor: Age/Condition of Housing Stock |
| | Funding | CDBG: \$2,459,000 HOME: \$5,378,000 Local Housing Trust Fund: \$4,000,000 |
| | Description | The City will fund affordable rental developments that will also use Low Income Housing Tax Credits. |
| | Target Date | 6/30/2022 |
| | Estimate the number and type of families that will benefit from the proposed activities | 420 very low-, low- to moderate-income households. |
| | Location Description | Citywide |
| | Planned Activities | The City will fund affordable rental developments that will also use Low Income Housing Tax Credits. |
| 2 | Project Name | Homeless and Special-Needs Housing |
| | | Production |
| | Target Area | Philadelphia |
| | Goals Supported | AFH: Develop Affordable Rental Housing (13, 14) |
| | Needs Addressed | AFH Factor: Lack of Affordable Housing Options Shortage of Homeless and Special-Needs Housing |
| | Funding | HOME: \$1,500,000 |
| | Description | The City will fund the development of permanent housing for the homeless, persons with substance abuse issues, persons with an intellectual disability, persons with HIV or AIDS and disabled persons. These projects will be selected through the Affordable Rental projects seeking Low Income Housing Tax Credits RFP. |
| | Target Date | 6/30/2022 |
| | Estimate the number and type of families that will benefit from the proposed activities | 110 Low/Moderate Income Families |
| | Location Description | Citywide |
| | Planned Activities | The City will fund the development of permanent housing for the homeless, persons with substance abuse issues, persons with an intellectual disability, persons with HIV or AIDS and disabled persons. These projects will be selected through the Affordable Rental projects seeking Low Income Housing Tax Credits RFP. |

| 3 | Project Name | Homeowner Settlement Assistance |
|---|---|---|
| | Target Area | Philadelphia |
| | Goals Supported | AFH: Expand Affordable Homeowner Housing (17) |
| | Needs Addressed | AFH Factor: Lack of Affordable Housing Options |
| | Funding | Local Housing Trust Fund: \$60,000 |
| | Description | UAC will manage Employer Assisted Housing Program to enable 25 households to purchase homes. |
| | Target Date | 6/30/2022 |
| | Estimate the number and type of families that will benefit from the proposed activities | 25 Households |
| | Location Description | Citywide |
| | Planned Activities | UAC will manage Employer Assisted Housing Program to enable 25 households to purchase homes. |
| 4 | Project Name | Housing Counseling and Foreclosure/Eviction |
| | | Prevention |
| | Target Area | Philadelphia |
| | Goals Supported | AFH: Preserve Affordable Homeowner Housing (15-17, 33) |
| | Needs Addressed | AFH Factor: Lack of Access to Housing and Services |
| | Funding | CDBG: \$4,866,000 City General Funds: \$470,000 Local Housing Trust Fund: \$500,000 |
| | Description | The City will fund housing counseling and legal services agencies that will carry out tenant counseling, prepurchase counseling, mortgage default and delinquency counseling, foreclosure prevention counseling, vacancy prevention, and other specialized housing counseling and services. This public service activity was a new service or quantifiable increase in the level of an existing service prior to its initial year of CDBG funding in accordance with 24 CFR 570.201(e). |
| | Target Date | 6/30/2022 |
| | Estimate the number and type of families that will benefit from the proposed activities | 10,000 very low-, low- to moderate-income households. |
| | Location Description | Citywide |
| | Planned Activities | The City will fund housing counseling and legal services agencies that will carry out tenant counseling, prepurchase counseling,mortgage default and delinquency counseling, foreclosure prevention counseling, vacancy prevention, and other specialized housing counseling and services. This public service activity was a new service or quantifiable increase in the level of an existing service prior to its initial year of CDBG funding in accordance with 24 CFR 570.201(e). |

| 5 | Project Name | Tenant Landlord Counseling and Eviction Prevention |
|---|---|---|
| | Target Area | Philadelphia |
| | Goals Supported | AFH: Expand Fair Housing Outreach/Enforcement (31, 32) |
| | Needs Addressed | AFH Factor: Displacement Due to Economic Pressures AFH Factor: Public and/or Private Discrimination |
| | Funding | CDBG: \$378,000 |
| | Description | The City will fund PCRC/TURN for \$278,000 and Community Legal Services (CLS) for \$100,000 to support tenant landlord counseling, Tenant's Rights Education and Eviction Prevention. This public service activity was a new service or quantifiable increase in the level of an existing service prior to its initial year of CDBG funding in accordance with 24 CFR 570.201(e) |
| | Target Date | 6/30/2022 |
| | Estimate the number and type of families that will benefit from the proposed activities | 1,200 Families/Households. |
| | Location Description | Citywide |
| | Planned Activities | The City will fund PCRC/TURN for \$278,000 and Community Legal Services (CLS) for \$100,000 to support tenant landlord counseling, Tenant's Rights Education and Eviction Prevention. This public service activity was a new service or quantifiable increase in the level of an existing service prior to its initial year of CDBG funding in accordance with 24 CFR 570.201(e). |
| 6 | Project Name | Vacancy Prevention Activities |
| | Target Area | Philadelphia |
| | Goals Supported | AFH: Preserve Affordable Homeowner Housing (15-17, 33) |
| | Needs Addressed | AFH Factor: Lack Access to Housing and Services |
| | Funding | CDBG: \$100,000 Local Housing Trust Fund: \$600,000 |
| | Description | Philadelphia VIP will provide housing counseling to homeowners in order to resolve title problems in a vacancy prevention program. This public service activity was a new service or quantifiable increase in the level of an existing service prior to its initial year of CDBG funding in accordance with 24 CFR 570.201(e). |
| | Target Date | 6/30/2022 |
| | Estimate the number and type of families that will benefit from the proposed activities | 125 very low-, low- to moderate-income households. |
| | Location Description | Citywide |
| | Planned Activities | Philadelphia VIP will provide housing counseling to homeowners in order to resolve title problems in a vacancy prevention program. This public service activity was a new service or quantifiable increase in the level of an existing service prior to its initial year of CDBG funding in accordance with 24 CFR 570.201(e). |

| 7 | Project Name | Basic Systems Repair Program/Targeted (BSRP) |
|---|---|---|
| | Target Area | Philadelphia |
| | Goals Supported | AFH: Preserve Affordable Homeowner Housing (15-17, 33) |
| | Needs Addressed | AFH Factor: Age/Condition Housing Stock |
| | Funding | CDBG: \$10,122,000 Local Housing Trust Fund: \$1,051,000 |
| | Description | The City will provide funding to correct systems emergencies and make code-related repairs to income-eligible homeowners who may receive up to \$18,000 worth of rehabilitation assistance to their homes. The average cost of repairs is \$10,000. |
| | Target Date | 6/30/2022 |
| | Estimate the number and type of families that will benefit from the proposed activities | 2,400 Housing Units occupied by very low-, and low-income households. |
| | Location Description | Citywide |
| | Planned Activities | The City will provide funding to correct systems emergencies and make code-related repairs to income-eligible homeowners who may receive up to \$18,000 worth of rehabilitation assistance to their homes. The average cost of repairs is \$10,000. |
| 8 | Project Name | Neighborhood-Based Rental Housing Preservation |
| | Target Area | Philadelphia |
| | Goals Supported | AFH: Preserve Affordable Rental Units (4) |
| | Needs Addressed | AFH Factor: Age/Condition Housing Stock |
| | Funding | CDBG: \$1,734,000 HOME: \$1,526,000 Local Housing Trust Fund: \$7,000,000 |
| | Description | Many rental tax projects approaching their 15-year compliance period require funding to complete capital improvements required to remain in operation and preserve much-needed affordable units. |
| | Target Date | 6/30/2022 |
| | Estimate the number and type of families that will benefit from the proposed activities | 100 very low-, low- to moderate-income households will benefit. |
| | Location Description | Citywide |
| | Planned Activities | The City and PHA will Issue a rental preservation RFP and will select developers to reserve funding to make capital improvements to existing affordable rental projects |

| 9 | Project Name | Emergency Soultions Grant (ESG) |
|----|---|---|
| | Target Area | Philadelphia |
| | Goals Supported | Homeless and Special-Needs Housing and Services (23) |
| | Needs Addressed | Shortage of Homeless and Special-Needs Housing |
| | Funding | ESG: \$3,806,670 City General Funds: \$3,806,670 |
| | Description | ESG will be used to support emergency shelter operations, housing relocation and stabilization services for homelessness prevention and rapid rehousing purposes, and HMIS data collection. The other funding is the required match, to be provided with Local Funds. |
| | Target Date | 6/30/2022 |
| | Estimate the number and type of families that will benefit from the proposed activities | 1,260 very low-to moderate-income households will benefit. |
| | Location Description | Citywide |
| | Planned Activities | ESG will be used to support emergency shelter operations, housing relocation and stabilization services for homelessness prevention and rapid rehousing purposes, and HMIS data collection. The other funding is the required match, to be provided with Local Funds. |
| 10 | Project Name | Rental Assistance/Homeless |
| | Target Area | Philadelphia |
| | Goals Supported | Homeless and Special-Needs Housing and Services (23) |
| | Needs Addressed | Shortage of Homeless and Special-Needs Housing |
| | Funding | CDBG: \$108,000 HOME: \$2,033,281 |
| | Description | The City will provide rental assistance and security deposit assistance to homeless persons in order to rapidly re-house households experiencing homelessness. |
| | Target Date | 6/30/2022 |
| | Estimate the number and type of families that will benefit from the proposed activities | At least 250 very low-income households will benefit. |
| | Location Description | Citywide |
| | Planned Activities | The City will provide rental assistance and security deposit assistance to homeless persons in order to rapidly re-house households experiencing homelessness. |

| 11 | Project Name | Homeless Prevention Program |
|----|---|---|
| | Target Area | Philadelphia |
| | Goals Supported | Homeless and Special-Needs Housing and Services (23) |
| | Needs Addressed | Shortage of Homeless and Special-Needs Housing |
| | Funding | Local Housing Trust Fund: \$750,000 |
| | Description | Homeless Services will provide Housing Retention (homelessness prevention) services to individuals and families to help them maintain or move into stable, permanent housing. |
| | Target Date | 6/30/2022 |
| | Estimate the number and type of families that will benefit from the proposed activities | At least 100 very low-, low- to moderate-income households will benefit. |
| | Location Description | Citywide |
| | Planned Activities | Homeless Services will provide Housing Retention (homelessness prevention) services to individuals and families to help them maintain or move into stable, permanent housing. These services will include rental assistance and utility assistance. |
| 12 | Project Name | Adaptive Modifications Program (AMP) |
| | Target Area | Philadelphia |
| | Goals Supported | AFH: Expand Housing for Person with Disabilities (20, 21) |
| | Needs Addressed | AFH Factor: Lack of Accessible Housing |
| | Funding | Local Housing Trust Fund: \$1,355,000 State Funds: \$300,000 |
| | Description | Owner-occupied and renter-occupied houses are made accessible for persons with disabilities. The average cost of repairs is \$14,000. |
| | Target Date | 6/30/2022 |
| | Estimate the number and type of families that will benefit from the proposed activities | 400 very low-, low- to moderate-income households will benefit. |
| | Location Description | Citywide |
| | Planned Activities | Owner-occupied and renter-occupied houses are made accessible for persons with disabilities. The average cost of repairs is \$14,000. |

| 13 | Project Name | Energy Coordinating Agency |
|----|---|--|
| | Target Area | Philadelphia |
| | Goals Supported | Foster Open Access to All Housing and Community Resources |
| | Needs Addressed | AFH Factor: Lack Access to Housing and Services |
| | Funding | CDBG: \$522,000 Local Housing Trust Fund: \$1,000,000 |
| | Description | The City will fund ECA to support community-based Neighborhood Energy Centers that provide utility, weatherization and heater hotline services, and information and referrals for low-income families. This public service activity was a new service or quantifiable increase in the level of an existing service prior to its initial year of CDBG funding in accordance with 24 CFR 570.201(e). |
| | Target Date | 6/30/2022 |
| | Estimate the number and type of families that will benefit from the proposed activities | 8,000 very low-, low- to moderate-income households will benefit. |
| | Location Description | Citywide |
| | Planned Activities | The City will fund ECA to support community-based Neighborhood Energy Centers that provide utility, weatherization and heater hotline services, and information and referrals for low-income families. This public service activity was a new service or quantifiable increase in the level of an existing service prior to its initial year of CDBG funding in accordance with 24 CFR 570.201(e). |
| 14 | Project Name | Neighborhood Services |
| | Target Area | Philadelphia |
| | Goals Supported | Foster Open Access to All Housing and Community Resources |
| | Needs Addressed | AFH Factor: Lack Access to Housing and Services |
| | Funding | CDBG: \$1,440,000 |
| | Description | The City will fund the Neighborhood Advisory Committees (NAC) identified in the <i>Plan</i> to provide information and referral services, citizen participation and neighborhood planning. |
| | Target Date | 6/30/2022 |
| | Estimate the number and type of families that will benefit from the proposed activities | 550,000 persons living in very low-, low- to moderate-income neighborhoods will benefit. |
| | Location Description | Citywide |
| | Planned Activities | The City will fund the Neighborhood Advisory Committees (NACs) identified in the <i>Plan</i> to provide information and referral services, citizen participation and neighborhood planning. |

| 15 | Project Name | Community Design Collaborative |
|----|---|--|
| | Target Area | Philadelphia |
| | Goals Supported | Foster Open Access to All Housing and Community Resources |
| | Needs Addressed | AFH Factor: Lack Access to Housing and Services |
| | Funding | CDBG: \$50,000 |
| | Description | The City will fund the Community Design Collaborative to assist neighborhood-based organizations with CDBG-funded architectural planning and design issues. |
| | Target Date | 6/30/2022 |
| | Estimate the number and type of families that will benefit from the proposed activities | 10 neighborhood-based organizations serving low- to moderate-income neighborhoods will benefit. |
| | Location Description | Citywide |
| | Planned Activities | The City will fund the Community Design Collaborative to assist neighborhood-based organizations with CDBG-funded architectural planning and design issues. |
| 16 | Project Name | Philadelphia Association of CDCs (PACDC) |
| | Target Area | Philadelphia |
| | Goals Supported | Foster Open Access to All Housing and Community Resources |
| | Needs Addressed | AFH Factor: Lack Access to Housing and Services |
| | Funding | Local Housing Trust Fund: \$25,000 |
| | Description | The City will fund PACDC to provide technical assistance to at least 10 CDBG-supported neighborhood-based organizations. These capacity-building activities will support CDCs ability to advance their programs that will improve their communities. |
| | Target Date | 6/30/2022 |
| | Estimate the number and type of families that will benefit from the proposed activities | 10 community development corporations serving low- to moderate-income areas will benefit. |
| | Location Description | Citywide |
| | Planned Activities | The City will fund PACDC to provide technical assistance to at least 10 CDBG-supported neighborhood-based organizations. These capacity-building activities will support CDCs ability to advance their programs that will improve their communities. |

| 17 | Project Name | Earned Income Tax Credit Program |
|----|---|--|
| | Target Area | Philadelphia |
| | Goals Supported | AFH: Expand Education, Economic and Self-Sufficiency (43, 44) |
| | Needs Addressed | AFH Factor: Lack Access to Housing and Services AFH Factor: Lack of Income |
| | Funding | CDBG: \$48,000 |
| | Description | The City will support financial literacy counseling to ensure that low-income families apply for and receive the federal Earned Income Tax Credit. This public service activity was a new service or quantifiable increase in the level of an existing service prior to its initial year of CDBG funding in accordance with 24 CFR 570.201(e). |
| | Target Date | 6/30/2022 |
| | Estimate the number and type of families that will benefit from the proposed activities | 1,000 very low-, low- to moderate-income households will benefit. |
| | Location Description | Citywide |
| | Planned Activities | The City will support financial-literacy counseling to ensure that low-income families apply for and receive the federal Earned Income Tax Credit. This public service activity was a new service or quantifiable increase in the level of an existing service prior to its initial year of CDBG funding in accordance with 24 CFR 570.201(e). |

| 18 | Project Name | Business Loan Program |
|----|---|--|
| | Target Area | Philadelphia |
| | Goals Supported | AFH: Expand Education, Economic and Self-Sufficiency (43, 44) |
| | Needs Addressed | AFH Factor: Lack of Access to Opportunity |
| | Funding | CDBG: \$2,000,000 Other Private Funds: \$15,650,000 |
| | Description | PIDC and other Philadelphia CDFIs will provide several business lending products, including Growth Loans, a low-interest, second-mortgage financing for business expansion in the City. At least 51 percent of the created and/or retained employment opportunities realized through these loans will be held by low-and moderate-income people. In addition, assisted business projects will retain and expand the retail base to provide goods and services to low- and moderate-income neighborhoods or assist in the prevention or elimination of slums or blight. |
| | Target Date | 6/30/2022 |
| | Estimate the number and type of families that will benefit from the proposed activities | At least 30 jobs will be created and 100,000 persons living in very low-, low- and moderate-income areas will benefit |
| | Location Description | Citywide |
| | Planned Activities | PIDC and other Philadelphia CDFIs will provide several business lending products, including Growth Loans, a low-interest, second-mortgage financing for business expansion in the City. At least 51 percent of the created and/or retained employment opportunities realized through these loans will be held by low-and moderate-income people. In addition, assisted business projects will retain and expand the retail base to provide goods and services to low- and moderate-income neighborhoods or assist in the prevention or elimination of slums or blight. |

| 19 | Project Name | Section 108 Loan Program (PIDC) |
|----|---|--|
| | Target Area | Philadelphia |
| | Goals Supported | AFH: Expand Education, Economic and Self-Sufficiency (43, 44) |
| | Needs Addressed | AFH Factor: Lack of Access to Opportunity |
| | Funding | Section 108 Funds: \$20,000,000 |
| | Description | PIDC will implement the City's Section 108 Loan Program, funded in prior years, to expand the capacity for commercial and industrial lending and to assist potential downtown development. Loans will be used to support an array of development needs, including but not limited to acquisition, site preparation, construction, reconstruction, rehabilitation, machinery and equipment acquisition, infrastructure improvements and related project costs. The goals of these loans will be to create or retain permanent jobs and to expand retail goods and other services in the neighborhoods. |
| | Target Date | 6/30/2022 |
| | Estimate the number and type of families that will benefit from the proposed activities | 300 jobs will be created and 200,000 persons living in very low-, low- and moderate-income areas will benefit. |
| | Location Description | Citywide |
| | Planned Activities | PIDC will implement the City's Section 108 Loan Program, funded in prior years, to expand the capacity for commercial and industrial lending and to assist potential downtown development. Loans will be used to support an array of development needs, including but not limited to acquisition, site preparation, construction, reconstruction, rehabilitation, machinery and equipment acquisition, infrastructure improvements and related project costs. The goals of these loans will be to create or retain permanent jobs and to expand retail goods and other services in the neighborhoods. In addition, the City may use CDBG funds to cover debt-service payments for the Section 108 program. |
| 20 | Project Name | Technical Assistance to Micro Businesses |
| | Target Area | Philadelphia |
| | Goals Supported | AFH: Expand Education, Economic and Self-Sufficiency (43, 44) |
| | Needs Addressed | AFH Factor: Lack of Access to Opportunity |
| | Funding | CDBG: \$1,000,000 |
| | Description | The City will provide managerial and technical assistance to retail or commercial firms that will provide goods and/or services to the City's low- and moderate-income neighborhoods, or owners who are low- to moderate-income or to businesses that create employment opportunities for low- and moderate-income people. |
| | Target Date | 6/30/2022 |
| | Estimate the number and type of families that will benefit from the proposed activities | 100 businesses that provide goods and/or services in low- to moderate-income neighborhoods will benefit. |
| | Location Description | Citywide |
| | Planned Activities | The City will procure services from several nonprofit organizations to provide technical assistance to new and existing micro businesses. There will be increased coordination between these activities and neighborhood commercial area assistance. |

| 21 | Project Name | Storefront Improvement Program and Target Block Façades |
|----|---|--|
| | Target Area | Philadelphia |
| | Goals Supported | AFH: Expand Education, Economic and Self-Sufficiency (43, 44) |
| | Needs Addressed | AFH Factor: Lack of Access to Opportunity |
| | Funding | City General Funds: \$350,000 |
| | Description | The City will use City General Funds to make grants to businesses located in Targeted Neighborhood Commercial Areas (TNCAs). The Storefront Improvement Program (SIP) provides rebates for façade and security improvements on commercial buildings in or around TNCAs, or as deemed appropriate to the City's economic development strategy. The City may designate specific commercial corridors for targeted block façade grants, through which the City will pay for uniform façade improvements on all or most of the commercial buildings on a block. This program will be coordinated by the Commerce Department with Neighborhood-Based Organizations (NBOs) providing outreach to business owners and assisting with the application process. |
| | Target Date | 6/30/2022 |
| | Estimate the number and type of families that will benefit from the proposed activities | 200,000 persons living in very low-, low- to moderate-income areas |
| | Location Description | Citywide |
| | Planned Activities | The City will use City General Funds to make grants to businesses located in Targeted Neighborhood Commercial Areas (TNCAs). The Storefront Improvement Program (SIP) provides rebates for façade and security improvements on commercial buildings in or around TNCAs, or as deemed appropriate to the City's economic development strategy. The City may designate specific commercial corridors for targeted block façade grants, through which the City will pay for uniform façade improvements on all or most of the commercial buildings on a block. This program will be coordinated by the Commerce Department with Neighborhood-Based Organizations (NBOs) providing outreach to business owners and assisting with the application process. |

| 22 | Project Name | Targeted Neighborhood Business Attraction and Expansion |
|----|---|--|
| | Target Area | Philadelphia |
| | Goals Supported | AFH: Expand Education, Economic & Self-Sufficiency (43, 44) |
| | Needs Addressed | AFH Factor: Lack of Access to Opportunity |
| | Funding | CDBG: \$500,000 |
| | Description | The City will assist business attraction and expansion activities in TNCAs through subsidies for capital improvements and rental rebates. These investments will reduce costs for new and expanding businesses that increase availability of goods and services for low- and moderate-income people or that create new employment opportunities for low- and moderate-income people. |
| | Target Date | 6/30/2022 |
| | Estimate the number and type of families that will benefit from the proposed activities | 15 businesses that provide goods and services for low- and moderate-income people or that create new employment opportunities for low- and moderate-income people will benefit. |
| | Location Description | Citywide |
| | Planned Activities | The City will assist business attraction and expansion activities in TNCAs through subsidies for capital improvements and rental rebates. These investments will reduce costs for new and expanding businesses that increase availability of goods and services for low- and moderate-income people or that create new employment opportunities for low- and moderate-income people. |
| 23 | Project Name | PIDC Neighborhood Development Fund |
| | Target Area | Philadelphia |
| | Goals Supported | AFH: Expand Education, Economic & Self-Sufficiency (43, 44) |
| | Needs Addressed | AFH Factor: Lack of Access to Opportunity |
| | Funding | CDBG: \$1,000,000 |
| | Description | The City, through PIDC and other CDFI's, will provide financial assistance to nonprofit businesses, CDCs or joint ventures of these entities. This program may fund activities to provide financial assistance to economic development projects and public facilities that help stabilize and foster economic growth, provide services in distressed areas of the City. |
| | Target Date | 6/30/2022 |
| | Estimate the number and type of families that will benefit from the proposed activities | 100,000 people living in very low-, low- to moderate-income areas will benefit. |
| | Location Description | Citywide |
| | Planned Activities | The City, through PIDC, will provide financial assistance to nonprofit businesses, CDCs or joint ventures of these entities. This program may fund activities to provide financial assistance to economic development projects that help stabilize and foster economic growth in distressed areas of the City. |

| 24 | Project Name | Neighborhood Development Grants |
|----|---|---|
| | Target Area | Philadelphia |
| | Goals Supported | AFH: Expand Education, Economic and Self-Sufficiency (43, 44) |
| | Needs Addressed | AFH Factor: Lack of Access to Opportunity |
| | Funding | CDBG: \$2,000,000 |
| | Description | The City will support community-based economic development activities. Commerce will target appropriate investments to selected commercial centers based on their level of organization, existence of plans, feasibility, capacity of local CDCs or other neighborhood-based organizations and proximity to other public and private investments. Planning and predevelopment grants of up to \$50,000 each to support predevelopment activities associated with community-sponsored economic development ventures. Every award must be matched on a one-for-one basis with non-City funds. Neighborhood development grants of \$300,000-\$500,000 each to neighborhood-based economic development projects as gap financing. The grant program may be used in conjunction with PIDCs Neighborhood Development Fund |
| | Target Date | 6/30/2022 |
| | Estimate the number and type of families that will benefit from the proposed activities | 50,000 people living in very low-, low- to moderate-income neighborhoods will benefit. |
| | Location Description | Citywide |
| | Planned Activities | The City will support community-based economic development activities. Commerce will target appropriate investments to selected commercial centers based on their level of organization, existence of plans, feasibility, capacity of local CDCs or other neighborhood-based organizations and proximity to other public and private investments. Planning and predevelopment grants of up to \$50,000 each to support predevelopment activities associated with community-sponsored economic development ventures. Every award must be matched on a one-for-one basis with non-City funds. Neighborhood development grants of \$300,000-\$500,000 each to neighborhood-based economic development projects as gap financing. The grant program may be used in conjunction with PIDC's Neighborhood Development Fund. |

| 25 | Project Name | Targeted Corridor Revitalization |
|----|---|---|
| | | Management Program (TCMP) |
| | Target Area | Philadelphia |
| | Goals Supported | AFH: Expand Education, Economic and Self-Sufficiency (43, 44) |
| | Needs Addressed | AFH Factor: Lack of Access to Opportunity |
| | Funding | CDBG: \$1,445,000 |
| | Description | The City will undertake TCMP activities. The range of activities under TCMP will include, but not be limited to: making commercial corridors more welcoming and viable through revitalization and elimination of blight; increasing availability of jobs and retail goods and services through business development and retention; and strengthening businesses through marketing, technical assistance and financing. These activities will be carried out primarily by Community-Based Development Organizations (CBDOs). |
| | Target Date | 6/30/2022 |
| | Estimate the number and type of families that will benefit from the proposed activities | 550,000 persons living in very low-, low- to moderate-income neighborhoods will benefit. |
| | Location Description | Citywide |
| | Planned Activities | The City will support CBDOs that are engaged in outcomes-based community economic development, business assistance and business association support activities. |
| 26 | Project Name | Capacity Building for CDCs |
| | Target Area | Philadelphia |
| | Goals Supported | AFH: Expand Education, Economic and Self-Sufficiency (43, 44) |
| | Needs Addressed | AFH Factor: Lack of Access to Opportunity |
| | Funding | CDBG: \$100,000 |
| | Description | The City will fund capacity-building activities for CDCs working on neighborhood commercial corridors. Such activities may include, but will not be limited to, technical assistance with planning, organizational development, real estate development, financial resource enhancement, financial management and board and organizational development. |
| | Target Date | 6/30/2022 |
| | Estimate the number and type of families that will benefit from the proposed activities | 5 organizations working in neighborhoods serving very low-, low- to moderate-income persons will benefit. |
| | Location Description | Citywide |
| | Planned Activities | The City will fund capacity-building activities for CDCs working on neighborhood commercial corridors. Such activities may include, but will not be limited to, training to enhance the corridor managers capacity, and board and organizational development. |

| 27 | Project Name | YouthBuild Philadelphia |
|----|---|---|
| | Target Area | Philadelphia |
| | Goals Supported | AFH: Expand Education, Economic and Self-Sufficiency (43, 44) |
| | Needs Addressed | AFH Factor: Lack of Access to Opportunity |
| | Funding | CDBG: \$300,000 |
| | Description | The City will provide operating support for YouthBuild, which provides education and job-readiness training for high school dropouts. This public service activity was a new service or quantifiable increase in the level of an existing service prior to its initial year of CDBG funding in accordance with 24 CFR 570.201(e). |
| | Target Date | 6/30/2022 |
| | Estimate the number and type of families that will benefit from the proposed activities | 75 persons on very low-, low- to moderate-incomes will benefit. |
| | Location Description | Citywide |
| | Planned Activities | The City will provide operating support for YouthBuild, which provides education and job-readiness training for high school dropouts. This public service activity was a new service or quantifiable increase in the level of an existing service prior to its initial year of CDBG funding in accordance with 24 CFR 570.201(e). |
| 28 | Project Name | Pennsylvania Horticultural Society (PHS) |
| | Target Area | Philadelphia |
| | Goals Supported | Strengthen Community Assets and Manage Vacant Land |
| | Needs Addressed | Lack of Amenities and Neighborhood Instability |
| | Funding | CDBG: \$580,275 City General Funds: \$2,890,000 |
| | Description | The City will fund PHS to plant trees, to improve and stabilize vacant and blighted land, and to make key physical improvements to Neighborhood Garden Trust land. This will result in the creation of new, or greatly improved green space for community benefit for low- to moderate-income residents. |
| | Target Date | 6/30/2022 |
| | Estimate the number and type of families that will benefit from the proposed activities | 120,000 very low-, low- to moderate-income households will benefit. |
| | Location Description | Citywide |
| | Planned Activities | The City will fund PHS to plant trees, to improve and stabilize vacant and blighted land, and to make key physical improvements to Neighborhood Garden Trust land. This will result in the creation of new, or greatly improved green space for community benefit for low -to moderate-income residents. |

| 29 | Project Name | Pennsylvania Horticultural Society (PHS) |
|----|---|--|
| | Target Area | Philadelphia |
| | Goals Supported | Strengthen Community Assets and Manage Vacant Land |
| | Needs Addressed | Lack of Amenities and Neighborhood instability |
| | Funding | CDBG: \$146,725 |
| | Description | PHS shall provide nonprofit capacity building services to selected nonprofits to support community-led projects that create sustainable public spaces in lowand moderate-income areas. |
| | Target Date | 6/30/2022 |
| | Estimate the number and type of families that will benefit from the proposed activities | 50,000 very low-, low- to moderate-income households will benefit. |
| | Location Description | Citywide |
| | Planned Activities | PHS shall provide nonprofit capacity building services to selected nonprofits to support community-led projects that create sustainable public spaces in lowand moderate-income areas. |
| 30 | Project Name | Rental Assistance |
| | Target Area | Philadelphia |
| | Goals Supported | AFH: Preserve Affordable Rental Units (4) |
| | Needs Addressed | AFH Factor: Displacement Due to Economic Pressures |
| | Funding | Local Housing Trust Fund: \$2,659,000 |
| | Description | Rental assistance will be provided to help persons or households remain in their homes, including those who have experienced housing instability due to loss of income or economic hardship due to COVID-19. COVID-19 HOME waiver(s) regarding income documentation, Housing Quality Standards, and other applicable waivers shall be included in program guidelines for these funds where applicable. Also, COVID-19 protections against evictions will cover participants who receive assistance with these funds. |
| | Target Date | 6/30/2022 |
| | Estimate the number and type of families that will benefit from the proposed activities | At least 1,800 very low- and low-income households will benefit. |
| | Location Description | Citywide |
| | Planned Activities | Rental assistance will be provided to help persons or households remain in their homes. |

| 31 | Project Name | ActionAIDS |
|----|---|---|
| | Target Area | Philadelphia |
| | Goals Supported | Homeless & Special Needs Housing & Services (23) |
| | Needs Addressed | Shortage of Homeless and Special Needs Housing |
| | Funding | HOPWA: \$301,200 |
| | Description | This HOPWA funded Project will provide for tenant-based rental assistance, permanent housing placement services, and administration to very low- to moderate-income persons and families living with AIDS. |
| | Target Date | 6/30/2022 |
| | Estimate the number and type of families that will benefit from the proposed activities | At least 27 persons and/or families who are very-low to moderate income and living with AIDS will receive TBRA, supportive services case management, permanent housing placement services and administration. |
| | Location Description | Citywide |
| | Planned Activities | This HOPWA funded Project will be provide for tenant based rental assistance, supportive services case management, permanent housing placement services and administration to very low- to moderate-income persons and families living with AIDS. |
| 32 | Project Name | ActionAIDS/Pathways |
| | Target Area | Philadelphia |
| | Goals Supported | Homeless & Special Needs Housing & Services (23) |
| | Needs Addressed | Shortage of Homeless and Special Needs Housing |
| | Funding | HOPWA: \$264,465 |
| | Description | This HOPWA funded Project will provide rental assistance and supportive services and administration to very low- to moderate-income persons who were homeless and living with substance and mental health issues. |
| | Target Date | 6/30/2022 |
| | Estimate the number and type of families that will benefit from the proposed activities | 20 very low- to moderate-income individuals living with AIDS will receive permanent housing facilities . |
| | Location Description | Citywide |
| | Planned Activities | This HOPWA funded Project will provide rental assistance and supportive services and administration to very low- to moderate-income persons who were homeless and living with substance and mental health issues. |

| 33 | Project Name | Catholic Social Services |
|----|---|---|
| | Target Area | Philadelphia |
| | Goals Supported | Homeless & Special Needs Housing & Services (23) |
| | Needs Addressed | Shortage of Homeless and Special Needs Housing |
| | Funding | HOPWA: \$288,000 |
| | Description | This project will provide supportive services to two shelter programs providing housing to 18 homeless individuals living with AIDS. |
| | Target Date | 6/30/2022 |
| | Estimate the number and type of families that will benefit from the proposed activities | 18 homeless low- to moderate-income persons living with AIDS will benefit from this project. |
| | Location Description | Citywide |
| | Planned Activities | This project will provide supportive services to two shelter programs providing housing to 18 homeless individuals living with AIDS. |
| 34 | Project Name | Congreso de Latinos Unidos |
| | Target Area | Philadelphia |
| | Goals Supported | Homeless & Special Needs Housing & Services (23) |
| | Needs Addressed | Shortage of Homeless and Special Needs Housing |
| | Funding | HOPWA: \$833,500 |
| | Description | This project will provide tenant-based rental assistance, supportive services case management, permanent housing placement and administration to 85 very low-to moderate-income persons or families with a member living with AIDS. |
| | Target Date | 6/30/2022 |
| | Estimate the number and type of families that will benefit from the proposed activities | 85 very low- to moderate-income persons or families with a member living with AIDS will benefit from this project. |
| | Location Description | Citywide |
| | Planned Activities | This project will provide tenant-based rental assistance, supportive services case management, permanent housing placement and administration to 85 very low-to moderate-income persons or families with a member living with AIDS. |

| 35 | Project Name | Delaware County Department of Human Services |
|----|---|--|
| | Target Area | Philadelphia |
| | Goals Supported | Homeless & Special Needs Housing & Services (23) |
| | Needs Addressed | Shortage of Homeless and Special Needs Housing |
| | Funding | HOPWA: \$651,250 |
| | Description | This project will provide TBRA, Housing Information, Permanent Housing Placement, and administration costs for individuals and families with a member living with AIDS. |
| | Target Date | 6/30/2022 |
| | Estimate the number and type of families that will benefit from the proposed activities | 65 very low- to moderate-income families with a member living with TBRA will benefit from this project and at least 60 households will receive supportive services housing information and referral. |
| | Location Description | Citywide |
| | Planned Activities | This project will provide TBRA, Housing Information, Permanent Housing Placement, and administration costs for and individuals and families with a member living with AIDS. |
| 36 | Project Name | Gaudenzia, Inc. |
| | Target Area | Philadelphia |
| | Goals Supported | Homeless & Special Needs Housing & Services (23) |
| | Needs Addressed | Shortage of Homeless and Special Needs Housing |
| | Funding | HOPWA: \$107,000 |
| | Description | This project will provide permanent housing facilities funding and administration to 13 individuals living with AIDS and substance use issues. |
| | Target Date | 6/30/2022 |
| | Estimate the number and type of families that will benefit from the proposed activities | 13 very low- to moderate-income individuals living with AIDS |
| | Location Description | Citywide. |
| | Planned Activities | This project will provide permanent housing facilities funding and administration to 13 individuals living with AIDS and substance use issues. |

| 37 | Project Name | Mazzoni Center |
|----|---|--|
| | Target Area | Philadelphia |
| | Goals Supported | Homeless & Special Needs Housing & Services (23) |
| | Needs Addressed | Shortage of Homeless and Special Needs Housing |
| | Funding | HOPWA: \$1,585,120 |
| | Description | This project will provide tenant-based rental assistance, housing information, permanent housing placement and administration for 170 individuals and/or families with a member living with AIDS. |
| | Target Date | 06/30/2022 |
| | Estimate the number and type of families that will benefit from the proposed activities | 170 very low- to moderate-income individuals or families with a member living with AIDS will benefit from this project. |
| | Location Description | Citywide |
| | Planned Activities | This project will provide tenant-based rental assistance, housing information, permanent housing placement and administration for 170 individuals and/or families with a member living with AIDS |
| 38 | Project Name | PCRC/TURN |
| | Target Area | Philadelphia |
| | Goals Supported | Homeless & Special Needs Housing & Services (23) |
| | Needs Addressed | Shortage of Homeless and Special Needs Housing |
| | Funding | HOPWA: \$3,214,135 |
| | Description | This project will provide tenant-based rental assistance, supportive services case management, permanent housing placement and administration to persons and/or families with a member living with AIDS. |
| | Target Date | 06/30/2022 |
| | Estimate the number and type of families that will benefit from the proposed activities | 270 very low- to moderate-income individuals and/or families with a member living with AIDS will benefit. |
| | Location Description | Citywide. |
| | Planned Activities | This project will provide tenant-based rental assistance, housing information, permanent housing placement and administration to persons and/or families with a member living with AIDS. |
| 39 | Project Name | PHMC DEFA |
| | Target Area | Philadelphia |
| | Goals Supported | Homeless & Special Needs Housing & Services (23) |
| | Needs Addressed | Shortage of Homeless and Special Needs Housing |
| | Funding | HOPWA: \$69,000 |
| | Description | This project will fund STRMU Payments and Permanent Housing Placement for individuals or families with a member living with AIDS. |
| | Target Date | 06/30/2022 |
| | Estimate the number and type of families that will benefit from the proposed activities | 26 very low- to moderate-income individuals and/or families with a member living with AIDS will benefit. |
| | Location Description | Citywide. |
| | Planned Activities | This project will fund STRMU Payments and Permanent Housing Placement for individuals or families with a member living with AIDS. |

| 40 | Project Name | Family Services Association of Bucks County |
|----|---|---|
| | Target Area | Bucks County |
| | Goals Supported | Homeless & Special Needs Housing & Services (23) |
| | Needs Addressed | Shortage of Homeless and Special Needs Housing |
| | Funding | HOPWA: \$367,140 |
| | Description | This project will provide tenant based rental assistance, supportive services case management and the administration of the HOPWA Program for Bucks County. |
| | Target Date | 6/30/2022 |
| | Estimate the number and type of families that will benefit from the proposed activities | This project will provide tenant based rental assistance and supportive services to 40 households of very low-to moderate-income housing to persons or families with a member living with AIDS. |
| | Location Description | These services will be provided in Bucks County. |
| | Planned Activities | This project will provide tenant based rental assistance, supportive services case management and the administration of the HOPWA Program for Bucks County. |
| 41 | Project Name | Family Services of Chester County |
| | Target Area | Chester County |
| | Goals Supported | Homeless & Special Needs Housing & Services (23) |
| | Needs Addressed | Shortage of Homeless and Special Needs Housing |
| | Funding | HOPWA: \$270,575 |
| | Description | This project will provide tenant based rental assistance, supportive services case management and the administration of the HOPWA Program for Chester County, PA. |
| | Target Date | 6/30/2022 |
| | Estimate the number and type of families that will benefit from the proposed activities | 31 very low to moderate-income individuals and/or families with a member living with AIDS will benefit from this project. |
| | Location Description | Households in Suburban Philadelphia in Chester County, PA will benefit from this HOPWA program. |
| | Planned Activities | This project will provide tenant based rental assistance, supportive services case management and the administration of the HOPWA Program for Chester County, PA. |

| 42 | Project Name | Family Services of Montgomery County | | | | | |
|----|---|--|--|--|--|--|--|
| | Target Area | Montgomery County | | | | | |
| | Goals Supported | Homeless & Special Needs Housing & Services (23) | | | | | |
| | Needs Addressed | Shortage of Homeless and Special Needs Housing | | | | | |
| | Funding | HOPWA: \$146,490 | | | | | |
| | Description | This project will provide tenant based rental assistance, supportive services case management and the administration of the HOPWA Program for Montgomery County. | | | | | |
| | Target Date | 6/30/2022 | | | | | |
| | Estimate the number and type of families that will benefit from the proposed activities | 12 very low to moderate-income individuals or families with a member living with AIDS will benefit from this project. | | | | | |
| | Location Description | Services will be provided in Suburban Philadelphia in Montgomery County, PA. | | | | | |
| | Planned Activities | This project will provide tenant based rental assistance, supportive services case management and the administration of the HOPWA Program for Montgomery County. | | | | | |
| 43 | Project Name | General Administration for Commerce | | | | | |
| | Target Area | Philadelphia | | | | | |
| | Goals Supported | AFH: Expand Edu, Econ, & Self-Sufficiency (43, 44) AFH Factor: Lack of Access to Opportunity for Needs Addressed | | | | | |
| | Needs Addressed | AFH Factor: Lack of Access to Opportunity | | | | | |
| | Funding | CDBG: \$1,984,000 | | | | | |
| | Description | This project will provide the general administration cost for the Commerce Department of the City of Philadelphia | | | | | |
| | Target Date | 6/30/2022 | | | | | |
| | Estimate the number and type of families that will benefit from the proposed activities | 1,501,000 persons living in very low-, low- and modera income will benefit and 251 businesses will be assisted | | | | | |
| | Location Description | Citywide | | | | | |
| | Planned Activities | This project will provide the general administration costs for the Commerce Department of the City of Philadelphia. | | | | | |
| 44 | Project Name | Program Delivery for Commerce and PIDC | | | | | |
| | Target Area | Philadelphia | | | | | |
| | Goals Supported | AFH: Expand Edu, Econ, & Self-Sufficiency (43, 44) | | | | | |
| | Needs Addressed | AFH Factor: Lack of Access to Opportunity | | | | | |
| | Funding | CDBG: \$1,086,000 | | | | | |
| | Description | This project will support the program delivery for the Commerce Department of the City of Philadelphia and PIDC. | | | | | |
| | Target Date | 6/30/2022 | | | | | |
| | Estimate the number and type of families that will benefit from the proposed activities | 1,501,000 persons living in very low-, low- and moderate-income areas will benefit; 300 jobs will be created and 251 businesses will be assisted. | | | | | |
| | Location Description | Citywide | | | | | |
| | Planned Activities | This project will support the program delivery for the Commerce Department of the City of Philadelphia and PIDC. | | | | | |

| 45 | Project Name | General Administration for DHCD | | | | |
|----|---|---|--|--|--|--|
| | Target Area | Philadelphia | | | | |
| | Goals Supported | AFH: Develop Affordable Rental Hsg (13, 14) AFH: Preserve Affordable Rental Units (4) AFH: Expand Affordable Homeowner Hsg (17) AFH: Preserve Affordable Homeowner Hsg (15-17, 33) Homeless & Special Needs Hsg & Services (23) AFH: Expand Hsg Persons with Disabilities (20, 21) AFH: Expand Fair Hsg Outreach/Enforce. (34-35, 37) AFH: Expand Fair Hsg Outreach/Enforcement (31, 32) AFH: Expand Edu, Econ, & Self-Sufficiency (43, 44) Foster Open Access to All Hsg & Com Resources Strengthen Comm Assets & Manage Vacant Land AFH: Develop Affordable Rental Hsg (12) AFH: Preserve Affordable Rental Hsg (9) AFH: Expand Fair Hsg Outreach/Enforcement (38) AFH: Promote Investment in Areas of Need (40) | | | | |
| | Needs Addressed | AFH Factor: Lack of Affordable Housing Options AFH Factor: Age/Condition Housing Stock Shortage of Homeless and Special Needs Housing AFH Factor: Lack Access to Housing & Services AFH Factor: Lack of Access to Opportunity Lack of Amenities & Neighborhood Instability Fair Housing and Access to Opportunity AFH Factor: Location/Type of Affordable Housing AFH Factor: Displacement Due to Economic Pressures AFH Factor: Vacant Land AFH Factor: Lack of Income AFH Factor: Lack of Accessible Housing AFH Factor: Disproportionate Housing Needs AFH Factor: Public and/or Private Discrimination AFH Factor: Lack of Resources AFH Factor: Lending Disparities AFH Factor: Lack Comm b/w Govt & Residents AFH Factor: Impediments to Mobility | | | | |
| | Funding | CDBG: \$5,562,000 HOME: \$244,000 Local Housing Trust Fund: \$1,235,000 | | | | |
| | Description | This project supports the general administration of housing activities for the Division of Housing and Community Development. Of the total amount of CDBG funding (\$5,562,000) \$4,969,000 will fund DHCD Administrative Costs; \$342,000 will fund Law Department costs related to the Administration of DHCD's CDBG Program and \$251,000 will fund City Planning costs related to the Administration of DHCD's CDBG Program for the City of Philadelphia. | | | | |
| | Target Date | 06/30/2022 | | | | |
| | Estimate the number and type of families that will benefit from the proposed activities | Over 550,000 very low-, low- to moderate-income persons will benefit from an array of housing services and programs. | | | | |
| | Location Description | Citywide. | | | | |
| | Planned Activities | This project supports the general administration of housing activities for the Division of Housing and Community Development. Of the total amount of CDBG funding (\$5,562,000) \$4,969,000 will fund DHCD Administrative Costs; \$342,000 will fund Law Department costs related to the Administration of DHCD's CDBG Program and \$251,000 will fund City Planning costs related to the Administration of DHCD's CDBG Program for the City of Philadelphia. | | | | |

| 46 | Project Name | Program Delivery for DHCD and Planning | | | | |
|----|---|---|--|--|--|--|
| | Target Area | Philadelphia | | | | |
| | Goals Supported | AFH: Expand Affordable Homeowner Hsg (17) | | | | |
| | Needs Addressed | AFH: Preserve Affordable Homeowner Hsg (15-17, 33) | | | | |
| | Funding | AFH Factor: Lack of Affordable Housing Options | | | | |
| | Description | AFH Factor: Lack Access to Housing & Services | | | | |
| | Target Date | CDBG: \$660,000 | | | | |
| | Estimate the number and type of families that will benefit from the proposed activities | Over 550,000 very low-, low- to moderate-income persons will benefit from an array of housing services and programs. | | | | |
| | Location Description | 6/30/2022 | | | | |
| | Planned Activities | This project will support the program delivery costs for DHCD. A total of \$660,000 of CDBG funding will fund \$254,000 for DHCD Program Delivery and \$406,000 will fund City Planning Program Delivery. | | | | |
| 47 | Project Name | General Administration for PHDC | | | | |
| | Target Area | Philadelphia | | | | |
| | Goals Supported | AFH: Develop Affordable Rental Hsg (13, 14) AFH: Preserve Affordable Rental Units (4) AFH: Expand Affordable Homeowner Hsg (17) AFH: Preserve Affordable Homeowner Hsg (15-17, 33) | | | | |
| | Needs Addressed | AFH Factor: Lack of Affordable Housing Options AFH Factor: Age/Condition Housing Stock Shortage of Homeless and Special Needs Housing | | | | |
| | Funding | CDBG: \$2,272,000 HOME: \$910,000 | | | | |
| | Description | This project supports the administration of housing activities for PHDC. Activities include neighborhood based rental production, homeless and special needs housing production and neighborhood based rental housing preservation. | | | | |
| | Target Date | 6/30/2022 | | | | |
| | Estimate the number and type of families that will benefit from the proposed activities | 630 very low-, low- to moderate-income households will benefit. | | | | |
| | Location Description | Citywide | | | | |
| | Planned Activities | This project supports the administration of housing activities for PHDC. Activities include neighborhood based rental production, homeless and special needs housing production and neighborhood based rental housing preservation. | | | | |

| 48 | Project Name | Program Delivery for PHDC | | | | | |
|----|---|---|--|--|--|--|--|
| | Target Area | Philadelphia | | | | | |
| | Goals Supported | AFH: Develop Affordable Rental Hsg (13, 14) AFH: Preserve Affordable Rental Units (4) AFH: Expand Affordable Homeowner Hsg (17) AFH: Preserve Affordable Homeowner Hsg (15-17, 33) | | | | | |
| | Needs Addressed | AFH Factor: Lack of Affordable Housing Options AFH Factor: Age/Condition Housing Stock Shortage of Homeless and Special Needs Housing | | | | | |
| | Funding | CDBG: \$9,928,000 Housing Trust Fund: \$1,125,000 | | | | | |
| | Description | This project supports program delivery for PHDC. Activities include neighborhood based rental production, homeless and special needs housing production and neighborhood based rental housing preservation. | | | | | |
| | Target Date | 6/30/2022 | | | | | |
| | Estimate the number and type of families that will benefit from the proposed activities | 630 very low-, low- to moderate-income households will benefit. | | | | | |
| | Location Description | Citywide | | | | | |
| | Planned Activities | This project supports program delivery for PHDC. Activities include neighborhood based rental production, homeless and special needs housing production and neighborhood based rental housing preservation. | | | | | |
| 49 | Project Name | 2021-2024 DHCD Grantee HOPWA | | | | | |
| | | Administration | | | | | |
| | Target Area | Philadelphia | | | | | |
| | Goals Supported | Homeless & Special Needs Hsg & Services (23) | | | | | |
| | Needs Addressed | Shortage of Homeless and Special Needs Housing | | | | | |
| | Funding | HOPWA: \$234,000 | | | | | |
| | Description | This activity will provide the grantee's administration of the City of Philadelphia's HOPWA Program. | | | | | |
| | Target Date | 6/30/2022 | | | | | |
| | Estimate the number and type of families that will benefit from the proposed activities | 673 very low-, low- to moderate income households with a member living with HIV will benefit. | | | | | |
| | Location Description | Citywide. | | | | | |
| | Planned Activities | This activity will provide the grantee's administration of the City of Philadelphia's HOPWA Program. | | | | | |

| 50 | Project Name | Program Delivery for the Department of Licenses and Inspections | | | | | |
|----|---|--|--|--|--|--|--|
| | Target Area | Philadelphia | | | | | |
| | Goals Supported | Strengthen Comm Assets & Manage Vacant Land | | | | | |
| | Needs Addressed | Lack of Amenities & Neighborhood Instability AFH Factor: Vacant Land | | | | | |
| | Funding | CDBG: \$859,000 | | | | | |
| | Description | This project will support the program delivery costs for the Department of Licenses and Inspection (L&I) for the City of Philadelphia. | | | | | |
| | Target Date | 6/30/2022 | | | | | |
| | Estimate the number and type of families that will benefit from the proposed activities | 376,070 very low-, low- to moderate-income persons will benefit. | | | | | |
| | Location Description | Citywide | | | | | |
| | Planned Activities | This project will support the program delivery costs for the Department of Licenses and Inspection (L&I) for the City of Philadelphia. | | | | | |

Table 8: City FY 2022 Program and Commercial Funding

| Progran | n/Proj | ect Alloc | cations f | or 202 | 1-22 (\$s) | | | | |
|---|-----------------------------------|--|-----------------------------------|-----------------------|--|------------------------------------|---|---|-------------------------|
| Agency | Housing Counseling Agencies | Neighborhood Advisory Committees | Neighborhood Energy Centers | Community LandCare | Public Services in Community Corridor Leverage | Targeted Corridor Management | Business Technical Assistance Program | Commercial Real Estate Acquisition Loan Program | Total Agency Funding |
| ACHIEVEability | | \$115,000 | \$17,000 | \$49,000 | \$163,000 | \$75,000 | | | \$419,000 |
| Affordable Housing Center of PA | \$312,650 | | | | | | | | \$312,650 |
| African Cultural Alliance of NA (ACANA) | | | | | \$275,000 | \$120,000 | | | \$395,000 |
| Allegheny West Foundation | | | | | \$100,000 | | | | \$100,000 |
| APM | \$145,000 | \$105,000 | | | | | | | \$250,000 |
| Beech Interplex | | | | | \$71,250 | | | | \$71,250 |
| Brewerytown- Sharswood Civic Association | | \$75,000 | | | | | | | \$75,000 |
| Business Association West | | | | | \$95,000 | | | | \$95,000 |
| Business Center for Social Enterprise and Entrepreneurship | | | | | | | \$55,000 | | \$55,000 |
| Called to Serve | | | | | \$180,000 | | | | \$180,000 |
| Centennial Parkside | | | | | \$54,000 | | | | \$54,000 |
| Center in the Park | \$129,720 | | \$14,000 | | | | | | \$143,720 |
| Clarifi | \$190,570 | | | | | | | | \$190,570 |
| Congreso de Latinos Unidos | \$155,100 | | \$35,000 | | | | | | \$190,100 |
| Diversified Community Services | | \$80,000 | \$18,000 | | \$135,000 | | | | \$233,000 |
| East Falls CDC | | | | | \$25,000 | | | | \$25,000 |
| Enon Coulter CDC | | | | | \$715,150 | | | | \$715,150 |
| Enterprise Center | | \$70,000 | | | \$240,000 | \$75,000 | \$105,000 | | \$490,000 |
| Fairmount | | | | | \$62,000 | | | | \$62,000 |
| FINANTA | | | | | | | \$105,000 | | \$105,000 |
| Fishtown Kensington Area BID | | | | | \$75,000 | | | | \$75,000 |
| Francisville NDC | | | | | \$50,000 | | | | \$50,000 |
| Frankford CDC | | \$110,000 | | | \$190,000 | \$100,000 | | | \$400,000 |
| Germantown Crisis Ministry | | | \$25,500 | | | | | | \$25,500 |
| Germantown United CDC | | \$65,000 | | | \$153,000 | \$100,000 | | | \$318,000 |
| GPASS | \$78,000 | \$105,000 | \$30,000 | \$20,000 | | | | | \$233,000 |

| | Housing | Neighborhood | Neighborhood | Community | Public Services | Targeted | Business Technical | Commercial Real | Taval |
|--|------------------------|------------------------|-------------------|-----------------------|-----------------------------------|------------------------|-----------------------|------------------------------------|-------------------------|
| Agency | Counseling Agencies | Advisory Committees | Energy Centers | Community LandCare | in Community Corridor Leverage | Corridor Management | Assistance Program | Estate Acquisition Loan Program | Total Agency Funding |
| HACE | \$364,000 | \$100,000 | \$25,500 | | \$105,000 | \$100,000 | | | \$694,500 |
| Hunting Park Community Revitalization Corp. | | \$122,500 | \$20,000 | | | | | | \$142,500 |
| Impact CDC | | | | | \$400,000 | \$75,000 | | | \$475,000 |
| Institute for Development of African American Youth | | | | \$49,000 | | | | | \$49,000 |
| Intercommunity Action, Inc. | \$100,000 | | | | | | | | \$100,000 |
| Intercultural Family Services | \$242,160 | | | | | | | | \$242,160 |
| KMM Accounting | | | | | | | \$73,000 | | \$73,000 |
| LA21 | | | | | \$165,000 | | \$115,000 | | \$280,000 |
| Liberty Resources | \$237,170 | | | | | | | | \$237,170 |
| Little Giant Creative | | | | | | | \$105,000 | | \$105,000 |
| Lower North Phila CDC | | | | \$35,000 | \$43,000 | | | | \$78,000 |
| Men & Women for Health Excellence | | | | \$49,000 | | | | | \$49,000 |
| Men of Mill Creek | | | | \$35,000 | | | | | \$35,000 |
| Mt. Airy Business Improvement District | | | | \$30,000 | | | | | \$30,000 |
| Mt. Airy USA | \$175,920 | | | | | | | | \$175,920 |
| Mt. Vernon Manor, Inc. | | \$115,000 | \$15,000 | \$35,000 | | | | | \$165,000 |
| New Kensington CDC | \$354,220 | \$130,000 | \$20,000 | \$49,000 | \$240,500 | \$100,000 | | | \$893,720 |
| Nicetown | | \$130,000 | \$17,000 | \$49,000 | \$54,000 | | | | \$250,000 |
| Norris Square | \$148,000 | | | | | | | | \$148,000 |
| North 5th Street Revitalization Project | | | | | \$115,000 | \$100,000 | | | \$215,000 |
| North Broad Street | | | | | \$285,000 | | | | \$285,000 |
| North Central Susquehanna CDC | | | | \$30,000 | | | | | \$30,000 |
| Northwest Counseling Services | \$336,170 | | | | | | | | \$336,170 |
| Nueva Esperanza | \$235,000 | | | | \$120,000 | \$80,000 | | | \$435,000 |
| One Day At A Time | | | | \$49,000 | | | | | \$49,000 |
| Oxford Circle CCDA | | | | | \$285,000 | | | | \$285,000 |

| Progran | n/Proj | ect Allo | cations f | or 202 | 1-22 (\$s) | | | | |
|---|-----------------------------------|--|-----------------------------------|-----------------------|--|------------------------------------|---|---|-------------------------|
| Agency | Housing Counseling Agencies | Neighborhood Advisory Committees | Neighborhood Energy Centers | Community LandCare | Public Services in Community Corridor Leverage | Targeted Corridor Management | Business Technical Assistance Program | Commercial Real Estate Acquisition Loan Program | Total Agency Funding |
| Passyunk Avenue Revitalization | | | | | \$251,600 | | | | \$251,600 |
| PCCA | \$363,170 | | | | | | | | \$363,170 |
| People's Emergency Center CDC | | \$75,000 | | | | | | | \$75,000 |
| Philadelphia Chinatown Development Corp. | \$125,000 | \$100,000 | | | \$110,000 | | | | \$335,000 |
| Philadelphia Senior Citizens | \$75,000 | | | | | | | | \$75,000 |
| PRIDE | | | | | \$23,000 | | | | \$23,000 |
| Ready, Willing & Able (RWA) | | | | | \$50,000 | | | | \$50,000 |
| SCORE | | | | | | | \$48,500 | | \$48,500 |
| SEAMMAC | | | | | \$80,000 | | | | \$80,000 |
| South Kensington Community Partners | | \$65,000 | | \$49,000 | \$70,000 | | | | \$184,000 |
| Southwest CDC | \$185,320 | \$110,000 | \$32,500 | | | | | | \$327,820 |
| Spring Garden CDC | | | | | \$60,000 | | | | \$60,000 |
| Strawberry Mansion | | \$122,500 | \$37,000 | \$49,000 | | | | | \$208,500 |
| Tacony CDC | | | | | \$107,000 | \$75,000 | | | \$182,000 |
| Tioga United | | \$105,000 | | \$49,000 | | | | | \$154,000 |
| TURN | \$653,000 | | | | | | | | \$653,000 |
| Urban Affairs Coalition/ Entrepreneur Works | | | | | | | \$105,000 | | \$105,000 |
| Urban Affairs Coalition/Parkside Association of Philadelphia | | \$120,000 | | | | | | | \$120,000 |
| Urban League | | | | | | | \$48,500 | | \$48,500 |
| Unemployment Information Center | \$412,860 | | | | | | | | \$412,860 |
| United Communities | \$278,820 | | \$15,000 | | | | | | \$293,820 |
| United Merchants of South 9th | | | | | \$85,000 | | | | \$85,000 |
| Urban League | \$325,250 | | | | | | \$48,500 | | \$373,750 |
| Urban Tree Connection | | | | \$18,000 | | | | | \$18,000 |
| Village of Arts and Humanities | | | | \$49,000 | \$135,000 | | | | \$184,000 |

| Progran | Program/Project Allocations for 2021-22 (\$s) | | | | | | | | | |
|---|---|--|-----------------------------------|-----------------------|--|------------------------------------|---|---|-------------------------|--|
| Agency | Housing Counseling Agencies | Neighborhood Advisory Committees | Neighborhood Energy Centers | Community LandCare | Public Services in Community Corridor Leverage | Targeted Corridor Management | Business Technical Assistance Program | Commercial Real Estate Acquisition Loan Program | Total Agency Funding | |
| Watts Facility Solutions | | | | | \$95,000 | | | | \$95,000 | |
| Welcoming Center for New Pennsylvanians (WCNP) | | | | | | | \$105,000 | | \$105,000 | |
| West Oak Lane CDC | \$219,760 | | | | | | | | \$219,760 | |
| Whitman Council | | \$105,000 | | | | | | | \$105,000 | |
| Welcoming Center for New Pennsylvanians (WCNP) | | | \$40,000 | | | | \$105,000 | | \$145,000 | |
| Women's Opportunity Resource Center (WORC) | | | | | | | \$135,000 | \$872,000 | \$1,007,000 | |
| Wynnefield Overbrook | | | | | \$123,000 | | | | \$123,000 | |
| Total Program/ Project Funding | \$5,841,860 | \$2,125,000 | \$361,500 | \$693,000 | \$5,585,500 | \$1,000,000 | \$1,153,500 | \$872,000 | \$17,632,360 | |

AP-50 Geographic Distribution

Geographic areas of the entitlement (including areas of low-income and minority concentration) where assistance will be directed

Philadelphia takes a balanced approach to implementing housing and community development activities. The City invests in struggling communities, provides support to middle neighborhoods, seeks to preserve affordability in appreciating neighborhoods, and looks to leverage assets in high-opportunity areas to benefit low- and moderate-income households.

Bringing investment and new housing stock to low-income communities is a strategy the City has employed successfully in the Cecil B. Moore Homeownership Zone, Eastern North Philadelphia, and other locations. Of the 16 affordable housing developments currently under construction, nine are located in the North/River Wards, one is in the North/Northwest, two are located in West Philadelphia, three are in the Central/South, and one is in the Southwest. Twelve of the developments are located in or adjacent to racially/ethnically concentrated areas of poverty (R/ECAPs), which will bring additional investment to these areas.

The City supports low-income and middle neighborhoods with community development corporation assistance through tax credits and investments in commercial corridors. Forty CDCs are taking advantage of the City's tax credit program in neighborhoods throughout the city. Similarly, the City invests in commercial corridor management and public services in neighborhoods of varying income levels.

Housing counseling agencies and neighborhood energy centers, while available to all residents, are located in low-income communities, middle neighborhoods, and Center City. Neighborhood Advisory Committees provide services in low- and moderate-income census tracts, some of which are also racially/ethnically concentrated areas of poverty.

Home improvements and vacant land management are largely clustered in lower-income areas in North, West, and South Philadelphia. Of all the City's programs, the benefits of foreclosure prevention are most broadly distributed across the city.

Whether through an area benefit or a service provided directly to a low- or moderate-income person or household, the vast majority of the City's programing goes to CDBG-eligible households and census tracts. In high-opportunity areas, the City uses strategies such as density bonuses and land assemblage to leverage private sector investment to create affordable housing.

Place-Based Strategy Areas

■ Choice Neighborhoods

North Central (North Philadelphia) – Choice Implementation Grant

The City and the Philadelphia Housing Authority (PHA) are leveraging Choice funds to create 297 new affordable, market rate, and homeownership units and to implement a variety of critical community improvements including a new workforce training center, recreation center expansion, underpass treatments, and retail.

> Bartram/Kingsessing (Southwest Philadelphia) – Choice Planning Grant

In 2018, PHA began engaging residents of the Bartram Village public housing development and the wider Kingsessing community in a planning process to inform the development of a neighborhood revitalization plan. In addition to planning activities, Choice funds will support a number of physical community and economic development activities designed to accelerate the transformation of the neighborhood.

Sharswood-Blumberg (North Philadelphia) – Choice Implementation Grant

PHA, in collaboration with Blumberg public housing residents and community stakeholders, developed a comprehensive neighborhood revitalization plan for Sharswood in 2015. The plan details resident priorities and strategies for improving housing, neighborhood conditions, health and safety, education, and career outcomes of local residents. Sharswood was subsequently awarded an Implementation Grant in Spring 2020. PHA, in partnership with the City, has begun carrying out neighborhood plan. In addition to developing rental and homeownership housing, implementation activities include the construction of a new grocery store, workforce development and resident programming, identifying opportunities for creative placemaking, the creation of green space, and engaging residents and local businesses, particularly along Ridge Avenue commercial corridor.

➤ Mantua (West Philadelphia) – Choice Planning Grant

In 2011-2013, Mt. Vernon Manor CDC led the Mantua community in creating a neighborhood transformation plan. The plan identified quality education, economic self-sufficiency, health and safety, housing and neighborhood amenities, and civic engagement as among residents' top priorities. The planning process laid the foundation for the establishment of new community engagement and leadership initiatives, as well as other activities.

West Philadelphia/Mantua Promise Zone

The West Philadelphia Promise Zone in Mantua – designated in 2014 – helps local community organizations work together to increase opportunities of residents living, working, and going to school within its boundaries. The 10-year Promise Zone designation makes West Philadelphia more competitive across a variety of grant opportunities from federal agencies.

■ 22nd Police District Justice Assistance Grant

North Philadelphia's 22nd Police District utilizes a Byrne Justice Assistance Grant to support an array of projects designed to reduce crime and improve quality of life for neighborhood residents

See the Placed-Based Strategy Areas map for the boundaries of these areas.

Table 9: Geographic Distribution

| Target Areas | Percentage of Funds |
|---|---------------------|
| Philadelphia | 100 |
| Place-Based Strategies: Choice, Promise Zone and 22nd Police District | |

Rationale for the priorities for allocating investments geographically

As DHCD and the Philadelphia Housing Authority garnered public input for the *Assessment of Fair Housing,* one view became clear – people want to remain in their neighborhoods. Nearly 70 percent of respondents to the AFH survey answered 'yes' to the question of whether they would choose to continue to live in their neighborhood, with little difference in responses between residents of low-opportunity and high-opportunity areas.

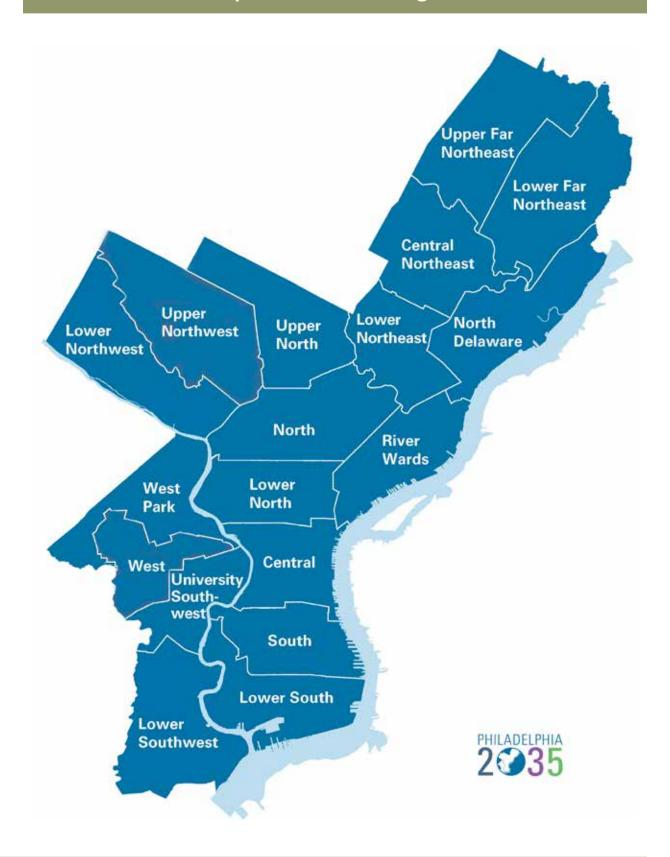
At the same time, survey results, AFH community focus groups, and stakeholder meetings all made clear the desire for improving Philadelphia's struggling communities. Accordingly, the City's housing and community development strategies seek to bring investment to low-opportunity areas while also increasing access to high-opportunity areas.

In once-poor communities—such as North Philadelphia west of Broad Street, Eastern North Philadelphia, New Kensington, and West Poplar—city investments have led to safer, more economically healthy neighborhoods. Philadelphia will continue to invest strategically in low-income communities. In addition to bringing new housing stock to a community that needs it, development in these neighborhoods frequently involves rehabilitation rather than new construction, not only providing new housing but also removing blighting influences.

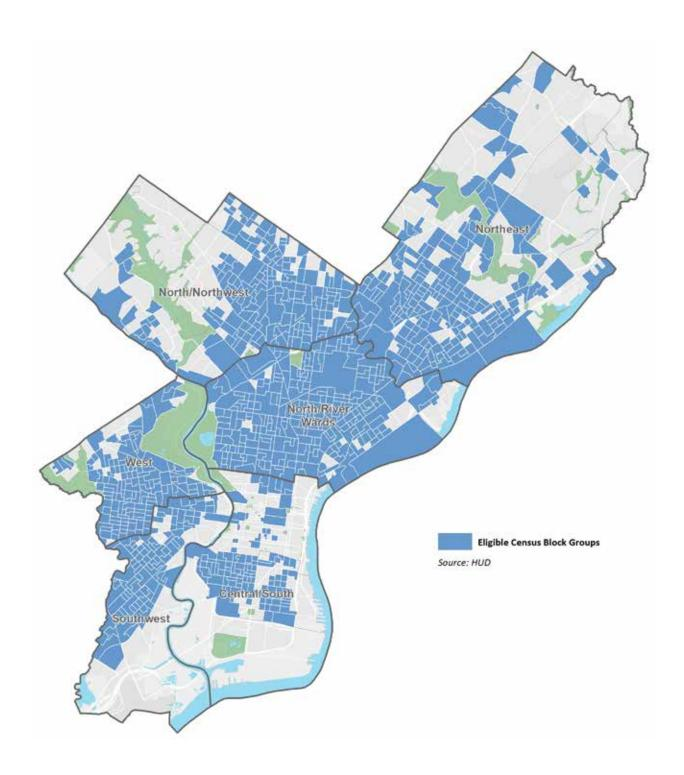
Site-specific interventions, such as home repair and vacant land management, are necessarily tied to the conditions that warrant the activity. The Home Improvements map shows that home improvements are linked to the age of the housing stock. Similarly, the LandCare map demonstrates that vacant land management is tied to the amount of vacant land in a neighborhood.

The availability of land is much more limited in high-opportunity neighborhoods, and therefore the City seeks to take advantage of private investment to support affordable housing in those locations. Density bonuses have led to the development of affordable housing units in Kingsessing (median census tract income of \$33,393) and West Kensington (median census tract income of \$46,667), and has generated approximately \$1.4 million for the Housing Trust Fund.

Philadelphia2035 Planning Districts

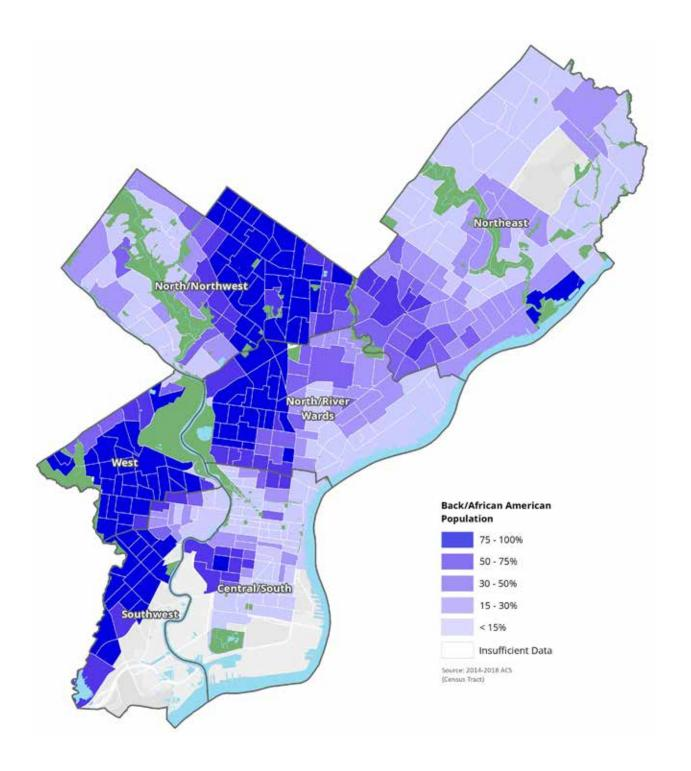


CDBG Eligible Census Tracts¹

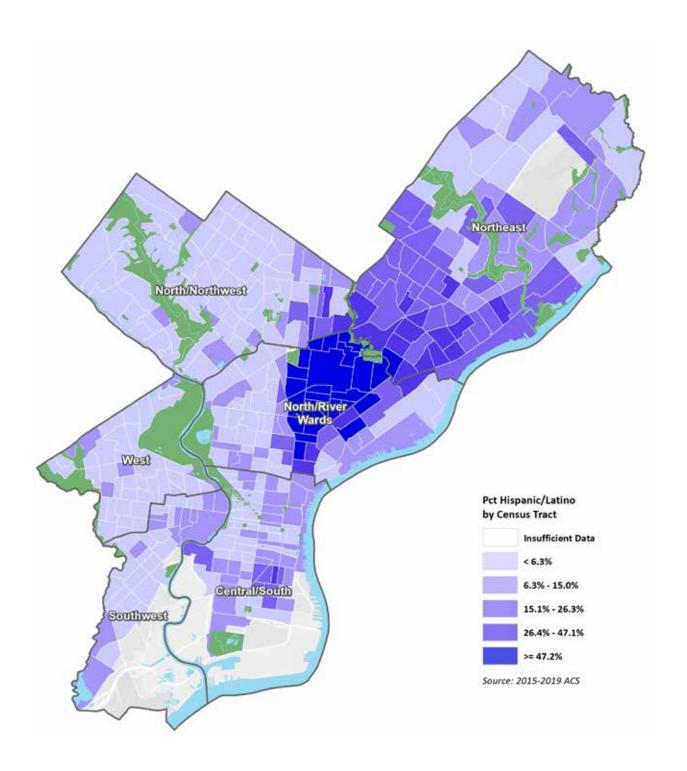


 $^{^{1}\,\,}$ The census tract map is based on data and census tract boundaries from the 2010 Census.

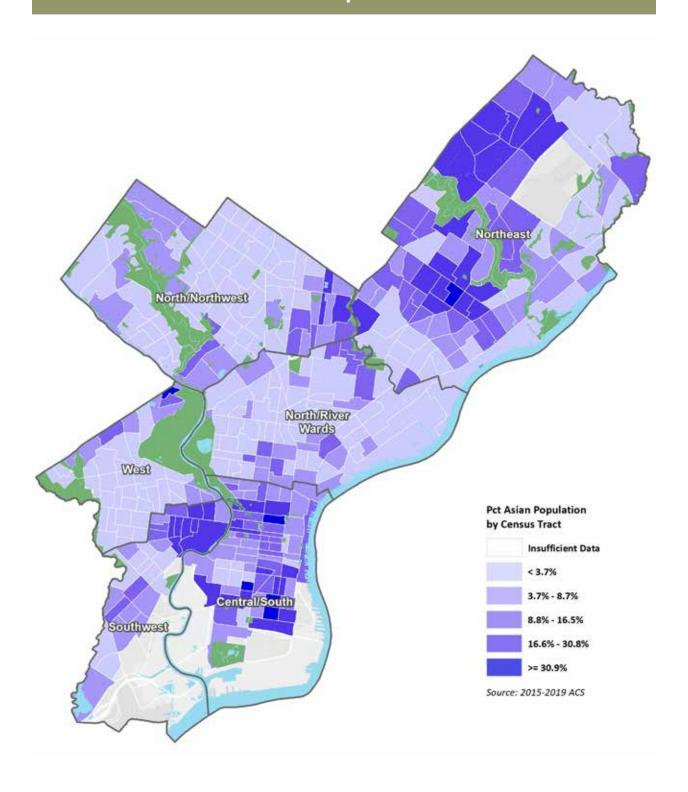
Black/African-American Population



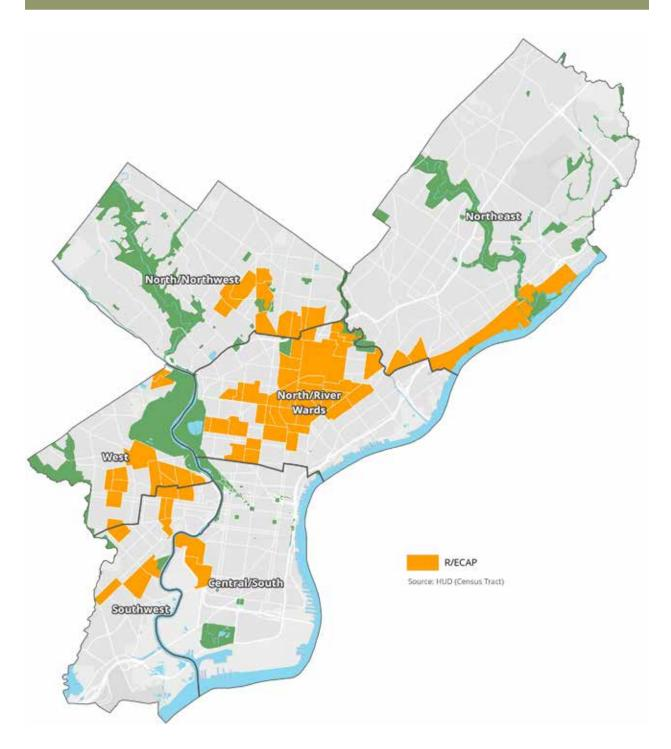
Hispanic/Latinx Population



Asian Population

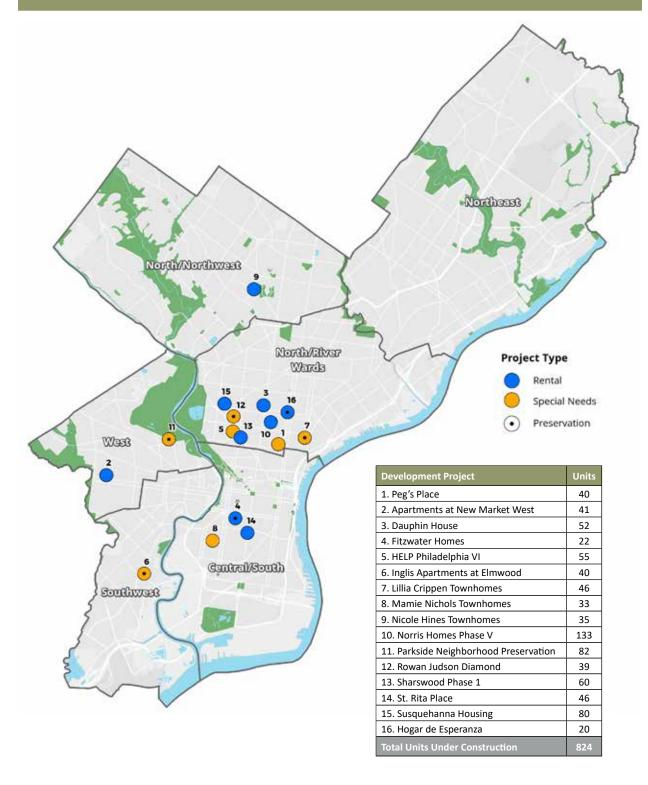


Racially and Ethnically Concentrated Areas of Poverty (R/ECAP)

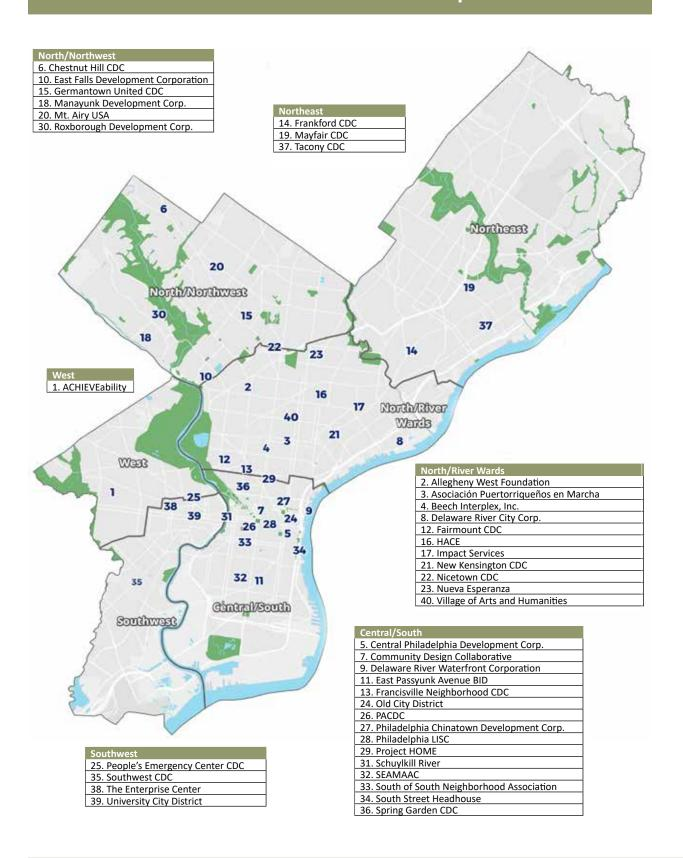


Affordable Housing Developments:

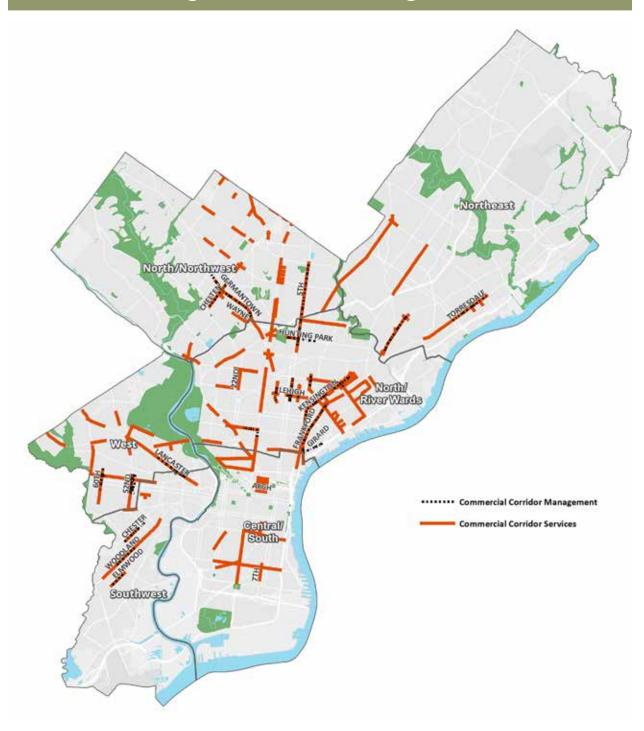
Projects Under Construction



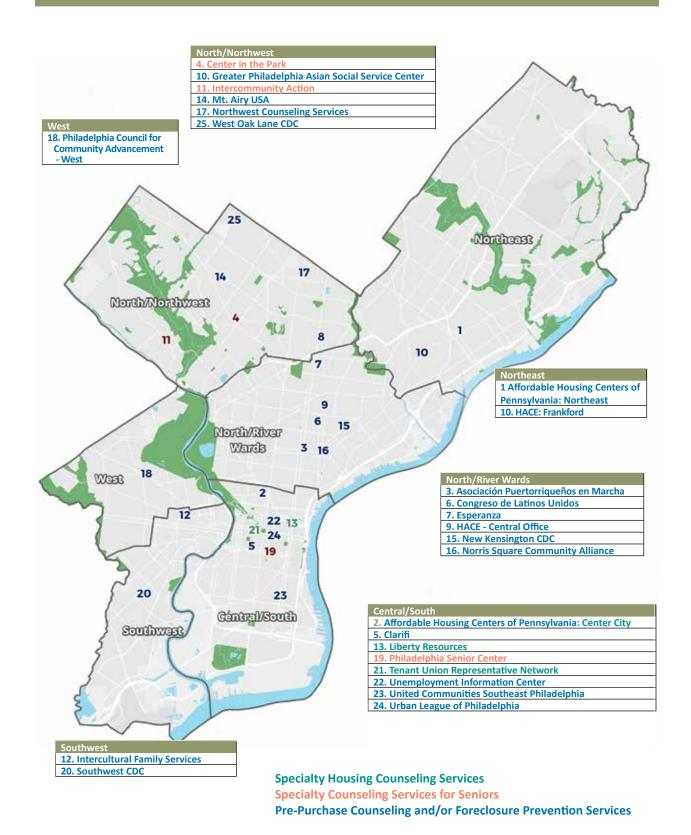
CDC Business Tax Credit Recipients



Targeted Corridor Management

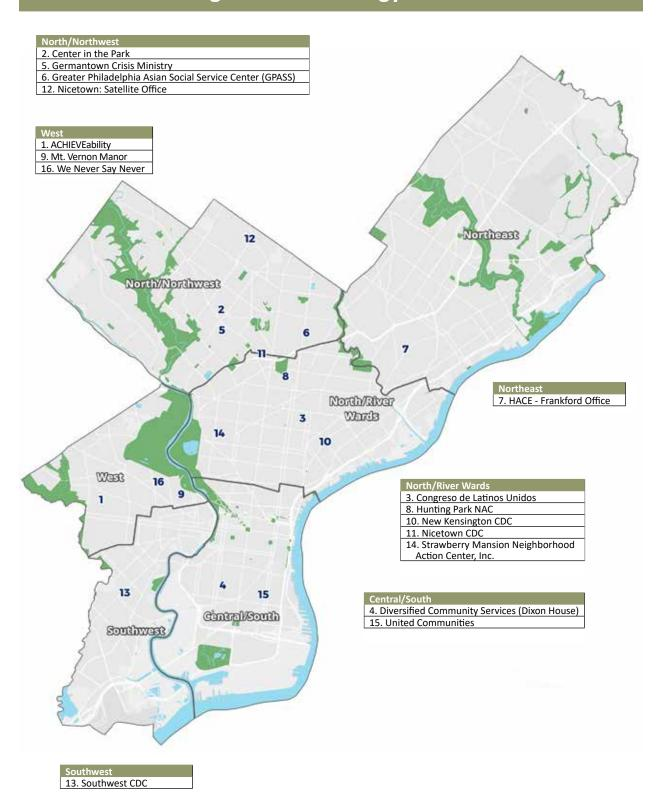


Housing Counseling Agencies

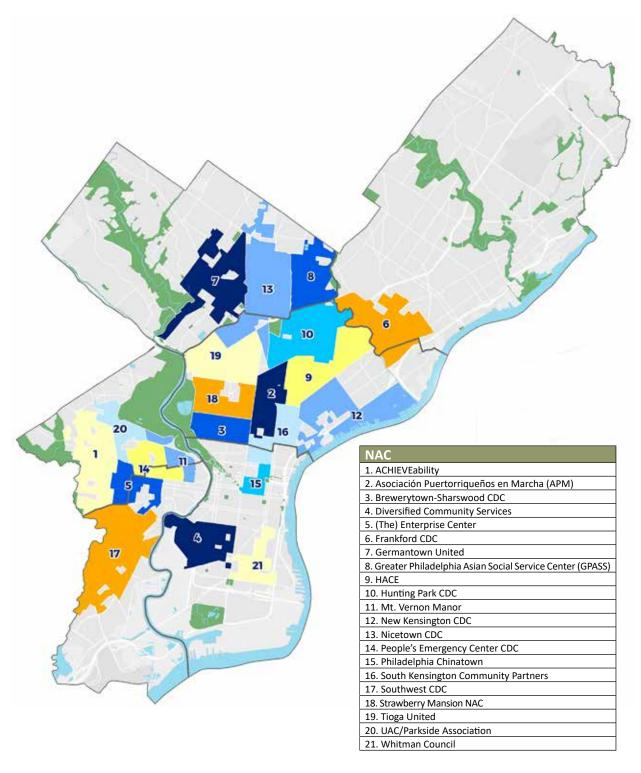


109

Neighborhood Energy Centers

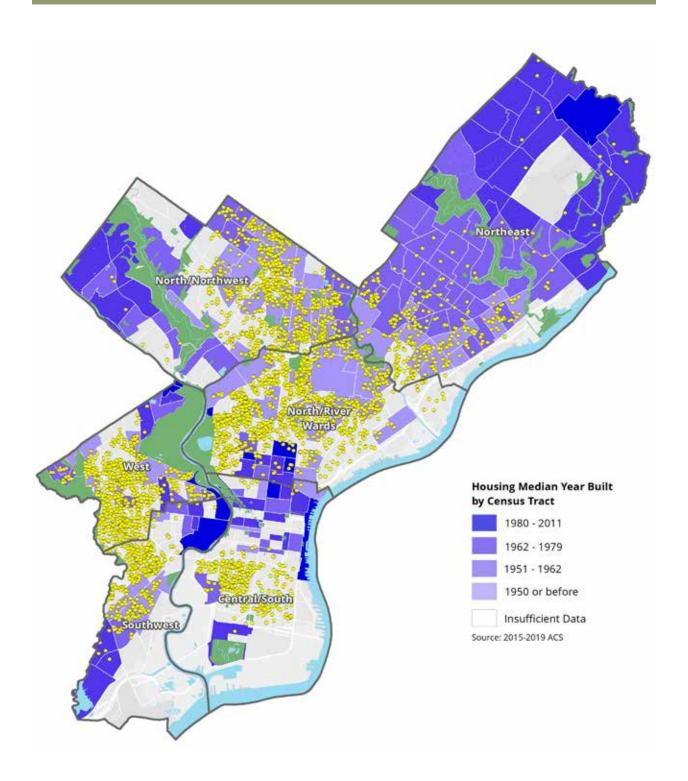


Neighborhood Advisory Committees (NACs): Service Areas¹

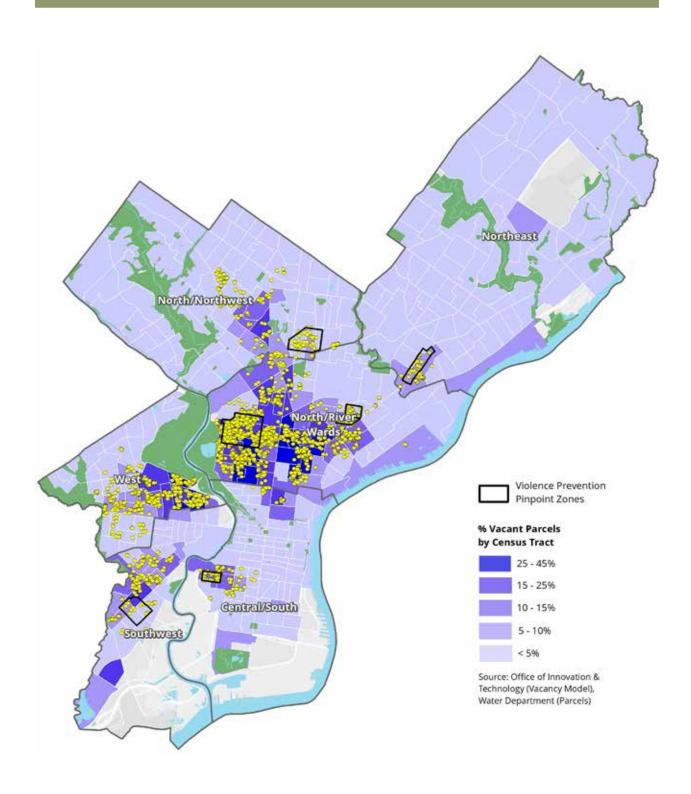


¹ Eligible service areas must contain at least 51 percent low- or moderate-income residents, based on census data provided to the City by HUD.

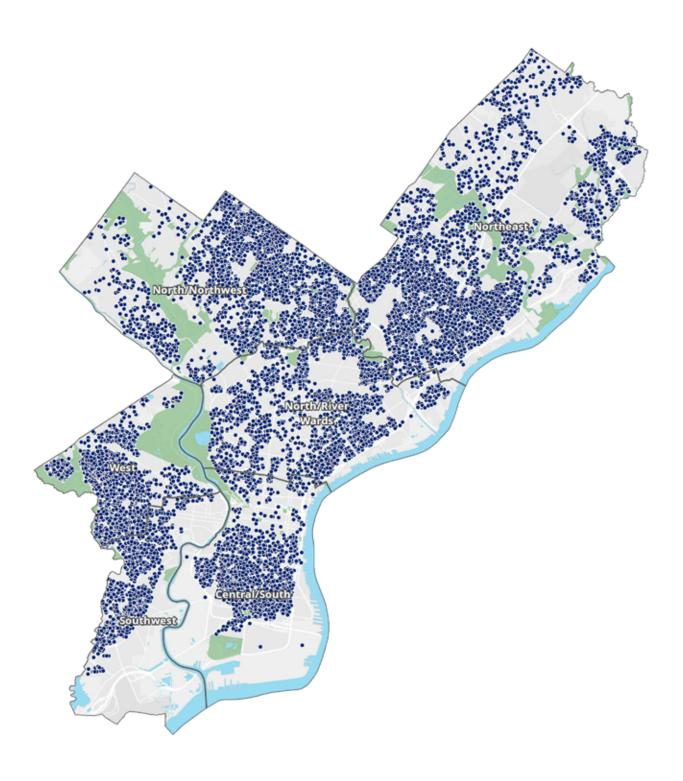
Home Improvements



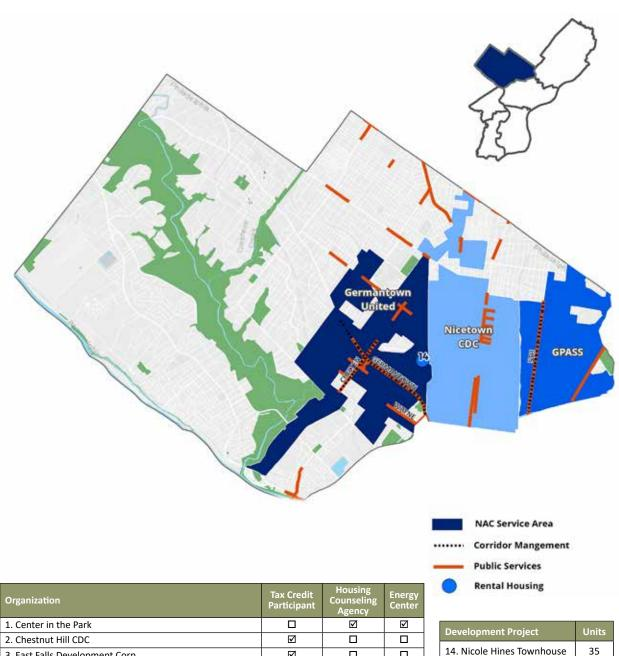
Pennsylvania Horticultural Society (PHS) Land Management



Homes Saved From Foreclosure Since June 2008



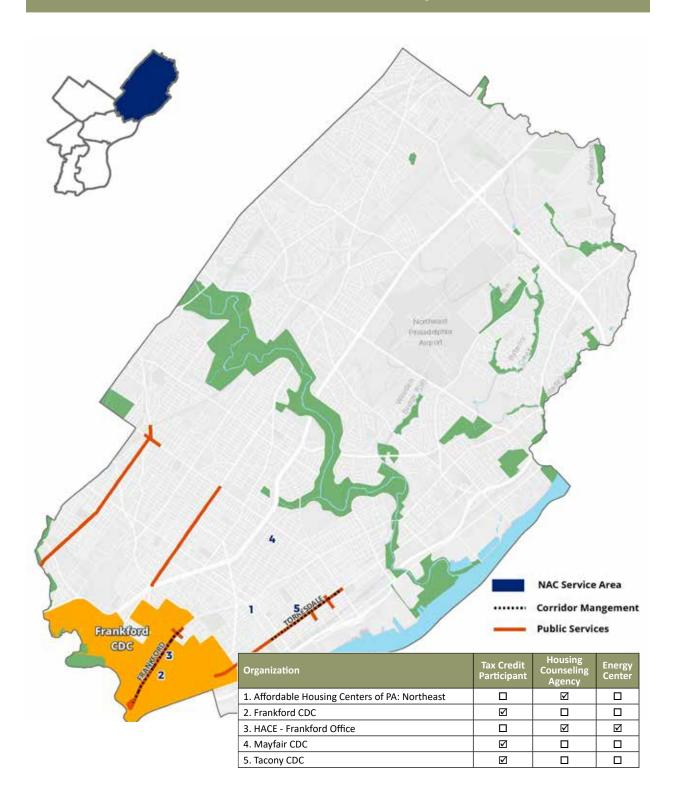
North/Northwest Activity



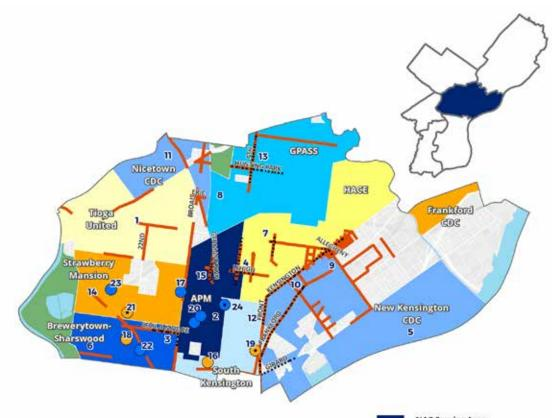
| Organization | Tax Credit Participant | Housing Counseling Agency | Energy Center |
|---|---------------------------|---------------------------------|------------------|
| 1. Center in the Park | | Ø | Ø |
| 2. Chestnut Hill CDC | \square | | |
| 3. East Falls Development Corp. | Ø | | |
| 4. Germantown Crisis Ministry | Ø | | |
| 5. Germantown United CDC | | | Ø |
| 6. Greater Philadelphia Asian Social Service Center (GPASS) | | Ø | Ø |
| 7. Intercommunity Action | | | |
| 8. Manayunk Development Corp. | Ø | | |
| 9. Mt. Airy USA | Ø | Ø | |
| 10. Nicetown CDC | | | Ø |
| 11. Northwest Counseling Services | | Ø | |
| 12. Roxborough Development Corp | Ø | | |
| 13. West Oak Lane CDC | | Ø | |

| Development Project | Units |
|----------------------------|-------|
| 14. Nicole Hines Townhouse | 35 |

Northeast Activity



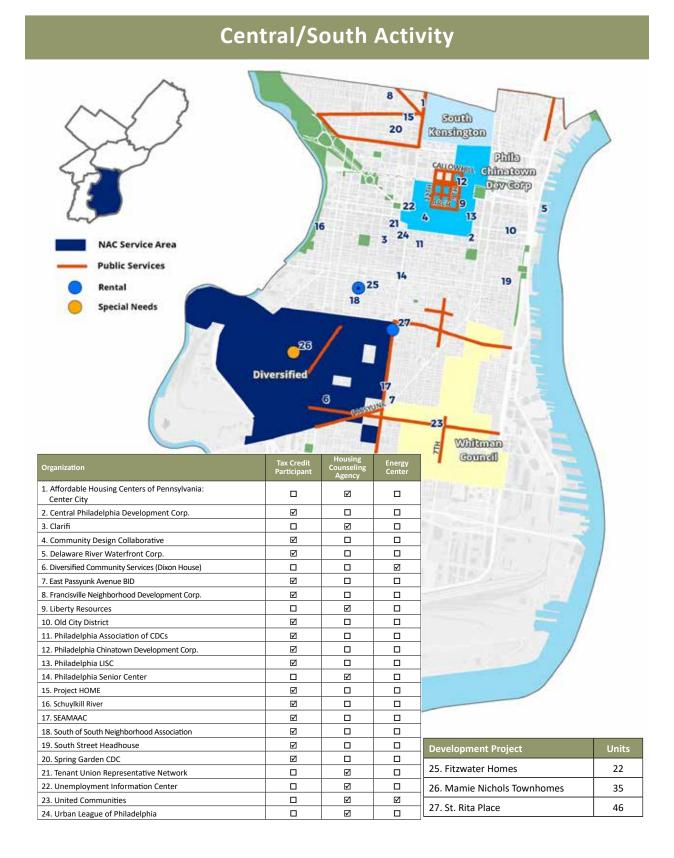
North/River Wards Activity



| Organization | Tax Credit Participant | Housing Counseling Agency | Energy Center |
|---|---------------------------|---------------------------------|------------------|
| 1. Allegheny West Foundation | Ø | | |
| 2. Asociación Puertorriqueños en Marcha (APM) | Ø | Ø | |
| 3. Beech Interplex, Inc. | Ø | | |
| 4. Congreso de Latinos Unidos | | Ø | ☑ |
| 5. Delaware River City Corp. | Ø | | |
| 6. Fairmount CDC | Ø | | |
| 7. HACE | Ø | ☑ | |
| 8. Hunting Park NAC | | | Ø |
| 9. Impact Services | Ø | | |
| 10. New Kensington CDC | Ø | Ø | Ø |
| 11. Nicetown CDC Community Center | Ø | | Ø |
| 12. Norris Square Community Alliance | | Ø | |
| 13. Nueva Esperanza | Ø | Ø | |
| 14. Strawberry Mansion Neighborhood Action Center, Inc. | | | Ø |
| 15. Village of Arts and Humanities | Ø | | |



| Development | Units |
|---|-------|
| 16. Peg's Place | 40 |
| 17. Dauphin House | 52 |
| 18. HELP Philadelphia VI | 55 |
| 19. Lillia Crippen Townhomes Preservation | 46 |
| 20. Norris Homes Phase V | 133 |
| 21. Rowan Judson Diamond | 39 |
| 22. Sharswood Phase 1 | 60 |
| 23. Susquehanna Housing | 80 |
| 24. Hogar de Esperanza | 20 |



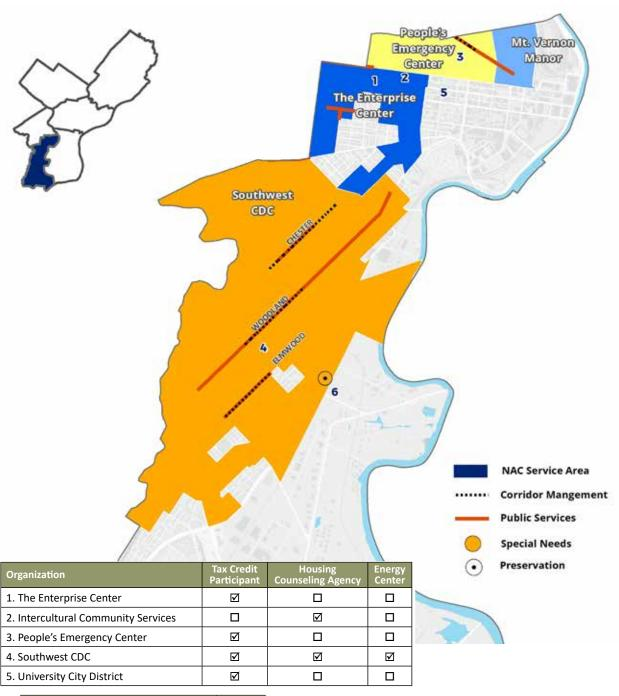
West Activity



| Development Project | Units |
|---------------------------------------|-------|
| 5. Apartments at New Market West | 41 |
| 6. Parkside Neighborhood Preservation | 82 |

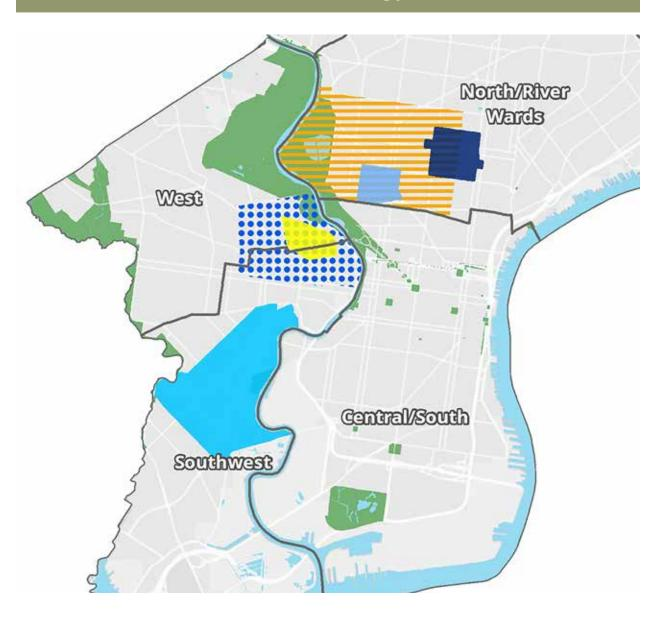
| Organization | Tax Credit Participant | Housing Counseling Agency | Energy Center |
|--|---------------------------|---------------------------------|------------------|
| 1. ACHIEVEability | Ø | | ☑ |
| 2. Mt. Vernon Manor CDC/NAC | Ø | | \square |
| 3. Philadelphia Council for Community Advancement - West | | \square | |
| 4. We Never Say Never | | | Ø |

Southwest Activity



| Development Project | Units |
|---------------------------------|-------|
| 6. Inglis Apartments at Elmwood | 40 |

Place-Based Strategy Areas





AP-55 Affordable Housing

Introduction

The following one-year goals are part of the City of Philadelphia's Division of Housing and Community Development's 2021-2022 *Annual Action Plan*.

Table 10: One Year Goals for the Number of Households
Supported by Requirement

| One Year Goals for the Number of Households To Be Supported: | One Year Goal Number of Households |
|--|--|
| Homeless | 405 |
| Non-Homeless | 2,945 |
| Special-Needs | 1,181 |
| Total | 4,531 |

Table 11: One Year Goals for the Number of Households
Supported by Type

| One Year Goals for the Number of Households Supported Through: | One Year Goal Number of Households |
|--|--|
| Rental Assistance | 1,076 |
| Production of New Units | 530 |
| Rehab of Existing Units | 2,900 |
| Acquisition of Existing Units | 25 |
| Total | 4,531 |

AP-60 Public Housing

Introduction

The Philadelphia Housing Authority, also known as PHA, is a state-chartered agency that develops, acquires, subsidizes, leases and operates affordable housing for city residents with limited incomes. Established in 1937, PHA is the nation's fourth-largest housing authority and the biggest landlord in Pennsylvania. PHA houses nearly 80,000 people in Philadelphia and employs approximately 1,100 people to deliver services to its clients. PHA is a participant in the Moving to Work ("MTW") Demonstration Program pursuant to the terms of an MTW Agreement with the US Department of Housing and Urban Development ("HUD").

PHA's approximately \$468 million budget comes primarily from the federal government. It also works in partnership with the city and state governments as well as private investors.

PHA is governed by a nine-member Board of Commissioners, all of whom are appointed by the Mayor and confirmed by City Council.

It is PHA policy to serve customers without regard to race, color, religion, national origin, ancestry, age, sex, sexual orientation, having AIDS, physical handicap, or disability.

Additional detail on PHA planned activities is available in the MTW Annual Plans prepared by PHA each year, approved by HUD and posted on PHA's website at www.pha.phila.gov.

Actions planned during the next year to address the needs of public housing

In response to the COVID-19 pandemic, PHA will continue to closely monitor and make any and all adjustments necessary to management, maintenance, and supportive services programs and policies to safeguard the health and safety of PHA residents and staff.

Working collaboratively with public housing and other neighborhood residents, the City, and local nonprofits, PHA will continue to preserve and/or transform distressed public housing developments and their surrounding neighborhoods into viable communities, and collaborate extensively with and/or provide financial support to community organizations and development partners for new housing developments designed to serve veterans, homeless families, seniors, and families with disabilities.

The conversion of public housing units to project-based assistance under the Rental Assistance Demonstration (RAD) program is an important component of PHA's housing preservation and expansion strategy. Through RAD conversion, PHA is able to access critically needed private equity (primarily through Low-Income Housing Tax Credits) and other funds to invest in existing PHA developments as well as to leverage new funding to replace obsolete scattered site units. Table 12 provides summary information on RAD conversions for which PHA has completed closings or expects to complete closings by the end of PHA Fiscal Year 2021 (i.e. the period ending March 31, 2021). It is a cumulative listing that reflects all closings since inception of the RAD program.

Table 13 provides summary information on PHA's current plans to convert additional public housing units through the RAD program in PHA's Fiscal Year 2022 (i.e. from April 1, 2021 through March 31, 2022). Both tables identify RAD conversions involving the transfer of existing public housing assistance from long-term vacant and uninhabitable scattered site units to new housing developments subsidized through long-term project-based assistance contracts. The timetable for RAD conversions extends beyond FY 2022 and continues to be refined in consultation with HUD, PHA residents, and the PHA Board of Commissioners. As such, the implementation timetables and the tables below are preliminary and subject to change. The listed projects may be modified or removed from consideration in the future and are subject to approval by HUD and the PHA Board of Commissioners. PHA may also elect to apply for further RAD conversions at additional sites in the future.

Table 12: RAD Conversions Completed or Projected to be Completed by End of PHA FY 2021

| completed by End of Final Local | | | |
|--|-----------|---|--|
| Development Name | RAD Units | Description | |
| 2415 N. Broad | 88 | Transfer of Assistance | |
| St John Neumann Place II | 52 | Transfer of Assistance | |
| H.E.L.P Philadelphia V | 37 | Transfer of Assistance | |
| New Courtland at St. Bartholomew | 42 | Transfer of Assistance | |
| Lehigh Park I | 49 | Transfer of Assistance | |
| Strawberry Mansion | 55 | Transfer of Assistance | |
| Haddington III | 48 | Transfer of Assistance | |
| Roberto Clemente House | 38 | Transfer of Assistance | |
| Southwark Plaza (PA2-121) | 470 | Conversion of existing public housing development | |
| Cantrell Place | 40 | Transfer of Assistance | |
| Witherspoon Senior Apartments | 40 | Transfer of Assistance | |
| 1315 N. 8th Street | 25 | Transfer of Assistance | |
| Norris Square Community Alliance Scattered Sites | 29 | Transfer of Assistance | |
| Norris Apartments II (CNI) | 74 | Choice Neighborhoods RAD Conversion | |
| Plymouth Hall (PA2-079) | 53 | Conversion of existing public housing development | |
| Blumberg Phase I | 51 | Transfer of Assistance | |
| Blumberg Phase II-Senior Building | 94 | Conversion of existing public housing development | |
| Norris Apartments Phase III | 28 | Choice Neighborhoods RAD Conversion | |
| Blumberg 83 | 83 | Transfer of Assistance | |
| Susquehanna Square | 37 | Transfer of Assistance | |
| Reynolds School | 49 | Transfer of Assistance | |
| Norris Apartments Phase V | 45 | Choice Neighborhoods RAD Conversion | |
| Sharswood I (Hunt) | 30 | Transfer of Assistance | |
| Queen Row | 43 | Conversion of existing public housing development | |
| Queen Lane LP | 55 | Conversion of existing public housing development | |
| 27th and Susquehanna | 78 | Transfer of Assistance | |
| Norris LP | 51 | Conversion of existing public housing development | |
| Harrison Plaza Tower | 116 | Conversion of Tower building at existing public housing development | |
| Total Units | 1,900 | | |

Table 13: RAD Conversions Planned in PHA FY 2022

| Development Name | RAD Units | Description |
|-------------------------|-----------|--|
| West Park Apartments | 110 | Partial conversion of existing public housing development |
| Fairhill Apartments | 110 | Partial conversion of existing public housing development |
| Bartram Village | 75 | Partial conversion of existing public housing development |
| Suffolk Manor | 137 | Conversion of existing public housing development |
| Cambridge I | 44 | Conversion of existing public housing development |
| Cambridge II | 40 | Conversion of existing public housing development |
| Cambridge III | 40 | Conversion of existing public housing development |
| Casa Indiana | 50 | Conversion of existing public housing development sponsored by HACE |
| Scattered Sites AMPS | 22 | Transfer of assistance from vacant, uninhabitable scattered sites to Harlan Street for new development |
| Scattered Sites AMPS | 30 | Transfer of assistance from vacant, uninhabitable scattered sites to Hunt Phase II for new development |
| Scattered Sites AMPS | 40 | Transfer of assistance from vacant, uninhabitable scattered sites to New Courtland at Henry Avenue for rehab/new development |
| Scattered Sites AMPS | 95 | Transfer of assistance from vacant, uninhabitable scattered sites to Hunt Phase III for rehab/new development |
| Scattered Sites AMPS | 4 | Transfer of assistance from vacant, uninhabitable scattered sites to Harrison Plaza for rehab |
| Scattered Sites AMPS | 34 | Transfer of assistance from vacant, uninhabitable scattered sites to a development to be determined |
| Scattered Sites AMPS | 5 | Transfer of assistance from vacant, uninhabitable scattered sites to Strawberry Mansion SS for rehab/new development |
| Scattered Sites AMPS | 58 | Transfer of assistance from vacant, uninhabitable scattered sites to Sharswood Phase IV-A sponsored by PHA |
| Total Units | 894 | |

PHA will continue to implement the Blumberg/Sharswood Choice Neighborhoods Transformation Plan in FY 2022, spurred on by a \$30 million Choice Neighborhoods Implementation grant awarded by HUD in FY 2021. The overall Plan involves construction or rehabilitation of 1200 affordable and market-rate units at on and off-site locations, including 420 homeownership units and replacement housing for the distressed Blumberg Apartments public housing development; revitalization of commercial corridors including construction of a new neighborhood supermarket; a newly constructed PHA headquarters building; creation of new recreational facilities and green space; and the establishment of a multipurpose neighborhood health and service center and high performing high school. Construction and occupancy of 3 phases is complete. Construction and occupancy of the new PHA Headquarters Building is complete. Rehab of the Vaux Community Building is complete, and is now the site of PHA's new Workforce Center, a Section 3 Resource Center, a neighborhood high school operated by Big Picture Schools, a new nurse-managed health clinic operated by Temple University School of Public Health, and other community services. Substantial housing construction activity is planned in FY 2022 by PHA and its development partner (Hunt-Pennrose) including the projected completion of 59 rental units and construction starts on 300 additional rental units; the start of construction of 50-60 homeownership units at on and off-site locations; and completion of construction at the mixed housing and commercial use development undertaken by Mosaic Development. Construction

and occupancy are also projected to be completed at two other partner developments (Harlan Street and Reynolds School).

PHA will continue to partner with the City of Philadelphia, public housing residents, and other partners in FY 2022 to implement a Choice Neighborhood Transformation Plan in the North Central Philadelphia neighborhood that will result in extensive community improvements and construction of 267 rental and 30 homeownership units, of which 147 will be replacement housing. The first two rental phases consisting of a total of 139 units are complete and the units occupied. Construction of a community center was also completed as part of the second phase. Construction of the third rental phase consisting of 133 mixed income rental units is projected to be completed in FY 2022. The last phase (homeownership) is projected to commence construction in FY 2022.

Also in FY 2022, PHA will continue to work with the City, residents, the designated developer/manager (Pennrose), and an array of community partners to secure funds to implement the Transformation Plan for the distressed Bartram Village public housing development and the adjacent Kingsessing neighborhood.

Actions to encourage public housing residents to become more involved in management and participate in homeownership

PHA actively supports resident engagement in all facets of PHA operations. The elected resident leaders who represent PHA residents meet regularly with PHA staff to review and discuss planned initiatives, identify and resolve issues, and explore new opportunities for collaboration. In addition to the presence of two resident leaders who sit on PHA's Board of Commissioners, resident leaders meet in advance of every PHA Board meeting to review and discuss proposed Board actions. Resident leaders also generally meet on a monthly timetable with PHA staff for "Resident Roundtable" discussions and presentations. In response to COVID-19, PHA has implemented virtual meetings to ensure that all of these opportunities for resident input continue even without in-person meetings. PHA's Strategic Plan supports meaningful engagement with PHA residents by expanding opportunities to solicit feedback, listen to resident input, and have constructive dialogues at the early stages of planned initiatives in order to improve the flow of information, share ideas, and provide greater opportunity for input before plans are solidified.

Some examples of initiatives in which residents held a significant role within the planning process include:

■ PHA worked with the citywide Resident Advisory Board to develop strategies to respond to the pandemic including expanding access to testing and vaccines; developing new policies and procedures for contactless transaction processing (recertifications, occupancy changes, etc.); modifications and enhancements to building maintenance and community area protocols; and initiatives to expand internet access and virtual programming to facilitate at home learning for youth and other supportive services.

- PHA continues to work with the citywide Resident Advisory Board to open a new small business incubator at the Vaux Community Building. In tandem with PHA's new Workforce Center and Section 3 Resource Center, the program will provide training, technical assistance, and coaching to unleash the entrepreneurial talents of residents who want to start new businesses.
- The Smoke Free Initiative prohibits smoking at all conventional, Low-Income Housing Tax Credit, and scattered site residential units for all existing and new developments. Procedures for implementation were developed with input from resident leadership and the Board. PHA coordinates the provision of smoking cessation information and/or assistance to all interested residents in conjunction with the Philadelphia Department of Public Health and other partners. In early 2017, Drexel University published its initial findings regarding air quality in PHA developments. The study found a 50 percent reduction in airborne nicotine and second-hand smoke exposure as a result of the implementation of this policy.
- The joint PHA-City Assessment of Fair Housing actively engaged PHA residents in reviewing fair housing data, identifying priorities, and determining long-term goals. PHA residents participated throughout the process, both in citywide stakeholder meetings and in discussions specifically geared to PHA resident concerns. Resident leaders actively supported implementation of a citywide AFH survey, and were directly instrumental in ensuring that over 1,100 PHA residents completed the survey.
- Choice Neighborhoods Initiative Planning Grant (CNI) Sharswood/Blumberg –The CNI planning process included extensive community engagement for the development of the transformation plan. The Sharswood/Blumberg CNI team organized over 52 community meetings, surveys, focus groups, workshops, and other forums during the planning period.
- Choice Neighborhoods Implementation Grant North Central Residents have been involved in shaping the goals and strategies of the neighborhood Transformation Plan. For example, residents have provided input into plans to improve walkability, increase safety, and decrease litter along the three SEPTA viaducts that cross through the Choice Neighborhood. Based in part on resident feedback, SEPTA has also improved the Temple Station by increasing lighting, repairing the platforms, and building additional transit shelters.
- PHA involved residents extensively in the development of the Bartram Village/Kingsessing Choice Neighborhoods Transformation Plan. Residents will continue to be involved throughout implementation.

Initiatives that provide residents with homeownership opportunities are:

■ Housing Choice Voucher (HCV) Mobility Program — PHA continues to operate this program, which assists voucher participants to secure housing in higher opportunity areas. The program was initially funded through a HUD grant; however, PHA elected to continue to expand it. The overall goal is to encourage voucher holders to find housing and jobs in areas that provide higher economic, educational, and social mobility opportunities both within and outside of the City of Philadelphia. Vouchers may be utilized for rental or homeownership housing, based on participant eligibility.

- Participants are provided with a broad range of supportive services, housing counseling, and other efforts to promote the successful transition to higher opportunity areas.
- Homeownership PHA assists residents who are interested in owning a home of their own. PHA's Homeownership Division sponsors first- time homebuyer workshops where residents can learn more about financial planning, credit review and repair, affordability, mortgage pre-qualification, and real estate agent and home inspection company identification. PHA also has established working partnerships with financial institutions, housing counseling agencies, and realtors to support affordable homeownership.

If the PHA is designated as troubled, describe the manner in which financial assistance will be provided or other assistance

N/A

AP-65 Homeless and Other Special Needs Activities

Introduction

The activities described in this section respond to the Year 46 objective of preventing homelessness by keeping people housed.

Specific sub-populations targeted include individuals and families who are chronically homeless, individuals and families at risk of homelessness, veterans and their families, individuals and families who are experiencing domestic violence, individuals living with HIV/AIDS, and unaccompanied youth ages 18-24.

The Office Homeless Services (OHS) collaborates with nonprofit housing and service providers and municipal, state, and federal government entities to create the City's homelessness response system. Currently, based on the 2020 Housing Inventory Chart, the Philadelphia Continuum of Care includes an inventory of 100 emergency housing facilities for singles and families with a total capacity of 3,878 beds; 30 transitional housing programs with 1,090 beds; and 119 Permanent Supportive Housing programs with 3,461 units containing 5,131 beds.

OHS provides the leadership, coordination, planning, and mobilization of resources to make homelessness rare, brief and non-recurring in the city. In Year 47, OHS will continue to provide homelessness prevention and diversion, emergency housing, transitional and rapid rehousing, permanent supportive housing, case management, supportive services, emergency response, service days, food and commodity distribution to contracted emergency housing facilities and soup kitchens, and to operate the Riverview Home.

OHS will continue to utilize a 24-hour per day, 365 days per year centralized housing crisis triage and assessment approach to provide diversion, prevention, and intake to short-term (emergency and transitional) housing to resolve immediate housing crises. In 2018, OHS launched a Coordinated Entry system, known as CEA-BHRS. This system increases efficiency, and ease of access to resources, while standardizing processes and prioritizing resources for those who are in most need of assistance.

Youth-focused access point Valley Youth House has been operating since 2018. In addition, in 2019 a Mobile Assessment Team was added to provide participant access to the CEA-BHRS process. It was created with the purpose of expanding capacity of street outreach teams to provide participant access to permanent housing options. In 2021-2022 OHS plans to add two (2) additional FTE Mobile Assessors.

OHS outreach teams will continue to locate and engage individuals living on the streets and encourage them to accept services, treatment, and housing. Operating our Supportive Housing Clearinghouse, we will continue to facilitate access to permanent support housing, which is an evidence-based housing intervention that combines non-time-limited affordable housing for people with disabilities with wrap-around supportive

services. The Riverview Home, a 100-bed facility licensed by the Pennsylvania Department of Human Services, will continue to provide individualized personal care services to adults who require assistance with activities of daily living.

OHS will continue its rapid rehousing focus, providing housing stabilization counseling, rental assistance, security and utility deposits, and/or payments for rent or utility arrearages to enable moves from homelessness into stable housing. With the goal of preventing experiences of homelessness, we will further expand the similar services and resources provided to those at risk.

Homeless Services is supported by the City's housing entities, primarily DHCD and the Philadelphia Housing Authority, and the other members of the Mayor's Health and Human Services Cabinet, which includes the Department of Behavioral Health and Intellectual Disability Services (DBHIDS), the Department of Human Services (DHS), the Department of Public Health (DPH), and the Mayor's Office of Community Empowerment and Opportunity (CEO).

In addition, DBH and OHS are currently in the process of partnering to develop an Application Programming Interface, or API, to share outreach data and to ensure access to the Coordinated Entry system for those who are unsheltered and have come in contact with homeless services by way of the outreach team.

In January 2021, OHS conducted the Point In Time (PIT) Count. Due to COVID-19 a hybrid model was used which was approved by HUD, that limited physical interaction to ensure the health and safety of all participants based on CDC, HUD, and local guidelines. The methodology included an observational count, "Come and Be Counted" sites (where a modified survey was conducted), street canvasing, and a tele-count which covered the entire city. The results of the 2021 PIT Count will be submitted to HUD on May 14, 2021.

The City also maintains goals and undertakes activities to serve the housing and supportive service needs of non-homeless populations who require supportive housing. One of the seven core goals identified in the Executive Summary (AP-05) is to reduce homelessness and expand special needs housing opportunities. Strategies for doing so are found in this section and more specific goals are found in Projects (AP-35) portion of the Plan.

One-year goals and actions for reducing and ending homelessness including reaching out to homeless persons (especially unsheltered persons) and assessing their individual needs:

Year 47 Goal:

■ Continue to coordinate outreach efforts to target key areas and identify new areas where homeless individuals are located, especially in the Kensington/Fairhill area and encampments throughout the city..

Philadelphia coordinates street outreach to individuals experiencing homelessness through the Outreach Coordination Center, through provider Project HOME, and in collaboration with other local nonprofit organizations. DBHIDS funds and oversees Philadelphia's street outreach activities. Quarterly, a collaborative outreach committee brings together all outreach teams, including those for youth, with key stakeholders such as the Center City District and the Philadelphia Police Department to coordinate efforts.

In addition to quarterly street counts, citywide street outreach efforts include 24-hour, 365-day hotline and dispatch to ensure outreach presence on the streets and walk-in services. Street outreach teams locate and engage individuals, encouraging them to accept services, treatment, and housing.

Outreach teams regularly coordinate with and link individuals to shelter, mental health crisis systems, the courts, medical care, and the U.S. Department of Veterans Affairs (VA), as needed. In collaboration with DBHIDS, the Department of Public Health, and law enforcement, the Office of Homeless Services reinvented its approach to increasing uniformity in response and engagement effectiveness, and focus on housing placements and visibility in "hot spots", areas with large populations of people experiencing homelessness. OHS also increased outreach in the geographic area hardest hit by the opioid crisis.

Outreach has access to a van that accommodates wheelchairs and the City's "language line" translation system.

Addressing the emergency shelter and transitional housing needs of homeless persons.

Year 47 Goals:

- Continue to provide emergency housing assistance to meet the needs of people experiencing homelessness, including individuals and families, households fleeing domestic violence, and unaccompanied youth.
- Reduce the length of stay in emergency and transitional housing to 130 days.
- Increase the percentage of exits from emergency and transitional housing to permanent housing to 40 percent.

In 2021-22, the City of Philadelphia will provide short-term housing (emergency and transitional) for vulnerable people to resolve an immediate housing crisis. Case management assistance will assist the household with obtaining appropriate permanent housing. The City will utilize funds from the Emergency Solutions Grant, City General Funds, and the state Homeless Assistance Program to support emergency shelter activities.

The State Homeless Assistance Program and Continuum of Care (CoC) Program funds will support transitional housing activities.

The Philadelphia CoC's emergency and transitional housing system is structured to accept all subpopulations of people that are experiencing homelessness, and there are facilities specifically designated for survivors of

domestic violence, individuals and families in recovery from substance use disorder, youth ages 18-24, and veteran households. Emergency housing provides short-term accommodation for individuals and families to resolve an immediate housing crisis, assess level of need, and provide case management assistance in obtaining appropriate housing.

Transitional housing helps households move toward self-sufficiency by providing supported semiindependent living for a period of up to 24 months.

Philadelphia has emergency and transitional housing programs specifically designated for survivors of domestic violence, and emergency and transitional housing programs dedicated to youth experiencing homelessness.

Veterans also have the option to stay in targeted emergency and transitional housing funded through the VA Grant and Per Diem program

Helping homeless persons (especially chronically homeless individuals and families, families with children, veterans and their families, and unaccompanied youth) make the transition to permanent housing and independent living, including shortening the period of time that individuals and families experience homelessness, facilitating access for homeless individuals and families to affordable housing units, and preventing individuals and families who were recently homeless from becoming homeless again.

Year 47 Goals:

- Move 1,200 households experiencing homelessness into permanent housing.
- Move 750 families to permanent housing with rapid re-housing assistance.

In 2021-22, funding sources including CoC Program, ESG, Supportive Services for Veteran Families (SSVF), and Veterans Affairs Supportive Housing (HUD-VASH), RHY, PATH, and others will assist individuals and families experiencing homelessness in transitioning to permanent housing and independent living.

Philadelphia is committed to identifying and prioritizing the most vulnerable and chronically homeless individuals for housing placement. Based on the 2020 Housing Inventory Count, Philadelphia had 6,367 permanent housing beds, with 1,715 dedicated to chronically homeless individuals. This includes both permanent supportive and rapid re-housing beds.

All households receiving rapid re-housing assistance are encouraged to pay up to 30 percent of their income towards their rent and utilities.

Helping low-income individuals and families avoid becoming homeless, especially extremely low-income individuals and families and those who are: being discharged from publicly funded institutions and systems of care (such as health care facilities, mental health facilities, foster care and other youth facilities, and corrections programs and institutions); or, receiving assistance from public or private agencies that address housing, health, social services, employment, education, or youth needs.

Year 47 Goal:

■ Prevent 1,000 very low-income households from experiencing homelessness.

The Office of Homeless Services helps low-income income individuals and families avoid becoming homeless, especially extremely low-income individuals and families, in a variety of ways, including: 1) ensuring CoC Board representation from publicly-funded institutions and systems of care (such as DBHIDS, the Philadelphia Department of Corrections' Office of Reentry, DHS, and the Department of Public Health) to improve coordination between systems and assist in the identification of need and creation of housing models for target populations; 2) administering employment programs (such as day wage and temporary employment programs) in partnership with the City's Office of Children & Families and the Office of Workforce Development; and 3) partnering with non-profits specializing in youth, education, and employment needs to help participants achieve housing stability.

In 2021-22, Philadelphia will continue to work with extremely low-income individuals and families to help them avoid homelessness, including those exiting public institutions, corrections, and systems of care, as well as those receiving assistance from public or private agencies. Homeless Services' Emergency Assistance and Response Unit (EARU) prevents eviction through rental or security deposit assistance, funded through the Community Services Block Grant. Homeless Services has also expanded funding and programming to provide diversion and prevention services to Philadelphia households and will use General Funds, ESG, HOME, and Housing Trust Fund dollars to remove financial barriers to sustaining housing and prevent shelter entry.

In 2021-22, the City of Philadelphia, in conjunction with DBHIDS, will continue its implementation of policies affecting those exiting mental health facilities. Currently, all discharges from the Targeted Case Management Unit (TCM) must seek approval contingent upon documentation of a stable housing plan. For discharges from DBHIDS residential programs, the City requires a written request explaining why supports are no longer necessary and that the person secured alternative living arrangements.

The federal Fostering Connections to Success Act requires that young people exiting the foster care system have a transition plan at least 90 days before they discharge from care—whether that is when

they are 18 or older. In Pennsylvania, youth can remain in foster care up until 21 if they meet certain eligibility requirements. In addition, Pennsylvania law allows youth to petition to re-enter care up to age 21 if they exited foster care after their 18th birthday.

The Philadelphia Department of Human Services (DHS) starts transition planning for youth as early as 14 years old, at a minimum of six months prior to discharge. Multiple state and local government agencies and nonprofit organizations collaborate to ensure that people exiting a system of care are not routinely exiting into homelessness.

While many youth make private arrangements to obtain safe and sustainable housing, the City offers several resources for youth to assist them as they transition to adulthood to ensure stability. DHS's Achieving Independence Center is a one-stop shop for youth ages 14-21 currently or formerly in care. The center provides independent living skills programming and services. This includes connection to housing resources including several programs designated for youth who have exited DHS care and are facing housing instability as well as referrals to aftercare case management resources for youth who have exited DHS care.

AP-70 HOPWA Goals

One Year Goals for the Number of Households to be Provided Housing Through the Use of HOPWA for:

Short-term rent, mortgage, and utility assistance payments

30

Tenant-based rental assistance

600

Units provided in permanent housing facilities developed, leased, or operated with HOPWA funds

Units provided in transitional short-term housing facilities developed, leased, or operated with HOPWA funds

70

Total

662

AP-75 Barriers to Affordable Housing

Introduction

Sections MA-40 and SP-55 in the *Five-Year Consolidated Plan (2017-21)* include a detailed overview of barriers to affordable housing. Those barriers include:

- Displacement of residents due to economic pressures
- Lack of public investment in specific neighborhoods, including services and amenities
- Deteriorated vacant structures and land
- Location and type of affordable housing
- Inability to access existing housing and other resources
- Location and access to proficient schools
- Lack of income
- Availability of affordable units in a range of sizes
- Lack of communication between government and residents
- Residential foreclosures
- Residential evictions
- Age and condition of housing
- Lack of local private fair housing outreach and enforcement

Actions planned to remove or ameliorate the negative effects of public policies that serve as barriers to affordable housing such as land use controls, tax policies affecting land, zoning ordinances, building codes, fees and charges, growth limitations, and policies affecting the return on residential investment

Working with a diverse team of stakeholders, the City and PHA identified 52 goals to address barriers to affordable housing and access to opportunity. The *Annual Action Plan (2021-2022)* Goals and Strategies are designed to advance many of the 2016 AFH goals and are outlined in detail in Section AP-20.

AP-85 Other Actions

Introduction

Philadelphia's housing and community economic development needs do not exist in a vacuum. In a city with a 24.3 percent poverty rate, underserved communities, and an aging housing stock (much of it still containing lead paint), and with an array of public, nonprofit, and private actors seeking to improve these conditions – strategic, coordinated actions are a must.

When the City, as part of its Assessment of Fair Housing, identified its goals and priorities, it also identified program partners. Those program partners include other city agencies, regional and state agencies, fair housing advocates, housing developers, service providers, lenders, funders, and investors. Working with these partners, the City will implement strategies to meet underserved needs, foster and maintain affordable housing, and reduce lead-based paint hazards.

Actions planned to address obstacles to meeting underserved needs

The challenges facing Philadelphia's underserved residents are in large part educational and economic. To address these needs the City will:

- Support small business creation and growth on neighborhood commercial corridors
- Fund job training and educational support for young high school dropouts
- Increase resident participation in programs such as the Earned Income Tax Credit
- Implement Community Schools and expand access to Pre-K
- Invest in neighborhood amenities such as parks, libraries and recreation centers
- Ensure that language barriers do not prevent residents from accessing programs that increase economic opportunity

Actions planned to foster and maintain affordable housing

The City implements a series of programs and strategies to foster and maintain affordable housing To maintain the existing stock of housing that is affordable to low-income Philadelphians, the City funds a series of home improvement programs:

- Basic Systems Repair Program
- Weatherization Assistance Program (pending state funding)
- Heater Hotline

DHCD supports other programs to help low-income households maintain their homes, including programs to resolve tangled title issues, to support low-interest home improvement loans, and to take full advantage of the Earned Income Tax Credit. The City also supports Neighborhood Energy Centers to increase the affordability of housing by reducing energy costs. Finally, DHCD has long supported housing counseling to prevent foreclosure, to prepare potential low- and moderate-income homeowners for homeownership, and to address the specialized affordable housing needs of tenants, people with disabilities, and senior citizens.

DHCD may issue a Rental Housing Preservation Request for Proposals to address existing Low Income Housing Tax Credit units in need of capital improvements.

The City takes actions to foster new affordable rental and homeownership housing opportunities. DHCD issues an RFP annually for new rental and special needs housing. It supports housing counseling, a necessary step to receive closing cost assistance provided through private foundational funding to help residents purchase a home. The City leverages private sector investment through density bonuses to create affordable housing in high-opportunity neighborhoods.

To foster affordable housing opportunities for people with disabilities the City supports the Adaptive Modifications Program, which makes existing homes more accessible for its occupants. DHCD's project selection criteria also includes requirements for accessible and visitable units.

Actions planned to develop institutional structure:

In 2017, the City of Philadelphia reorganized its planning, zoning, and housing institutional structure. This was initiated by a change in Philadelphia's City Charter approved by voters in November 2015. The charter change, effective July 1, 2017, created the Department of Planning and Development (DPD). DPD includes the Division of Housing and Community Development, the Art Commission, the City Planning Commission, the Division of Development Services, and the Historical Commission. It also closely coordinated work with partner agencies the Philadelphia Land Bank, Philadelphia Housing Development Corp., and the Philadelphia Redevelopment Authority. The Mayor also created the Health and Human Services Cabinet to better coordinate anti-poverty, health, and social services efforts. Lastly, city departments addressing housing issues meet on a monthly basis to ensure the City's housing strategies are well coordinated. These changes have been successful in City-wide efforts to increase access to housing and community resources.

To that end, in 2019 the City completed an intensive strategic planning process to create a comprehensive 10-year housing action plan, *Housing for Equity: An Action Plan for Philadelphia*. This process brought together several plans that had been developed in the City such as the *Assessment of Fair Housing;* the *Philadelphia 2035 Comprehensive Plan* and the *District Plans* created by the City Planning Commission; and the Homelessness Housing Plan. Integrating these plans into one living, actionable, and accountable strategy enables the City to better prioritize activities, allocate resources, and deliver and facilitate enough housing to house all Philadelphians.

In 2019 the Philadelphia Housing Development Corporation (PHDC) and the Philadelphia Redevelopment Authority (PRA) took additional steps to streamline housing-related programs and processes by combining under the PHDC umbrella. Employees of PRA became PHDC employees and the operations of the two agencies began to take place under PHDC. PRA will continue to exist to perform specific statutory functions, as will the Philadelphia Land Bank, whose employees were moved to PHDC in 2018.

Actions planned to enhance coordination between public and private housing and social service agencies:

The Philadelphia agencies – both public and private – that develop, fund, and implement the City's *Annual Action Plan* and the housing and community development programs within it have a long history of collaboration.

Within the City, the Division of Housing and Community Development, Office of Homeless Services, and the Commerce Department lead the City's efforts, in consultation with and with support from the Mayor's Office of Community Empowerment and Opportunity, the Philadelphia City Planning Commission, the Philadelphia Historical Commission, and the Philadelphia Land Bank. Many of the procedural steps necessary to complete a development require coordination between City agencies related to planning and development, so having these agencies located under one institutional structure will improve that coordination.

The lead agencies coordinate with state-level agencies – the Department of Community and Economic Development, the Pennsylvania Housing Finance Agency, the Philadelphia Housing Authority, and the Philadelphia Redevelopment Authority. Working with lead City agencies in the local nonprofit sector are the Philadelphia Housing Development Corporation, community development corporations, neighborhood advisory committees, housing counseling agencies, social services agencies, the Local Initiatives Support Corporation, and the Community Design Collaborative. Private developers, banks, architects, engineers, contractors, landlords, and others support the provision of affordable housing in Philadelphia.

The success of the coordination between these entities is evidenced by community development corporations leveraging DHCD funding to attract private capital through PHFA tax credits; housing counselors partnering with the legal community to save homes from foreclosure; the City's Point-In-Time count conducted by volunteers from the public, nonprofit, and private sectors; linkages between vacant land management and reintegrating citizens returning from prison into the community and the work force; and private nonprofits coordinating home repairs with the Philadelphia Housing Development Corporation.

The City leads the processes that result in these collaborative efforts through ongoing structured processes such as the development of the Annual Action Plan, the Continuum of Care, the HIV Housing Planning Committee and other standing committees, and through the willingness to explore and pilot new collaborations such as in the home repair and vacant land/returning citizen initiatives.

Actions planned to reduce lead-based paint hazards

Lead poisoning is the number one environmental health problem among young children. Lead poisoning can impair the way a child develops, pays attention, and learns; and can cause severe brain damage, seizures and, in rare cases, even death. The successful prevention of this disease depends upon: the elimination of the sources of lead, the education of the population on how to protect children, the screening of children up to age 6 for lead, the inspection of homes for lead hazards, and the elimination of the lead hazards in homes. The Lead and Healthy Homes Program combines all of these strategies to work towards the elimination of childhood lead poisoning in Philadelphia.

Our program goal is to decrease, and eventually eliminate, the number of children who are poisoned by lead in the City of Philadelphia and to transition to a "Green and Healthy Homes" Program. In order to educate Philadelphia residents, our staff will conduct approximately 200 educational outreach presentations in homes. We will provide lead prevention education and resource information at OB/GYN clinics and other venues to parents of young children.

We will encourage parents to have their children screened for lead poisoning through continued community education and outreach. We will remind health care providers to screen children because of the regulations concerning Universal Screening in the city of Philadelphia. The LHHP will work with managed care organizations to identify and respond to gaps in lead screening.

Our Environmental Health Inspectors conduct environmental inspections in a timely manner for all homes of children with confirmed elevated blood lead levels. We provide case management services to all families with children with elevated blood lead levels, ensuring that the family receives: lead poisoning prevention education, home lead risk assessment, superclean referral, assistance with lead hazard control (if needed), and assurance that the child receives the appropriate medical follow-up

In 2019, City Council passed an amendment to the Lead Disclosure and Certification Law, stating that landlords now have to certify their properties as either lead free or lead safe regardless of the presence of children prior to obtaining their rental license. This is a big move in the primary prevention of lead hazard exposures for Philadelphia families. Further, the LHHP has developed a comprehensive Lead and Healthy Homes database to identify which landlords have submitted a lead safe/lead free certification. This database allows L & I to automatically check whether landlords who apply for or renew a rental license online have submitted the required certifications.

Philadelphia schools and child care facilities now are required to conduct lead in water testing and post the results of these tests online. Further, schools and family day cares must ensure that they are either lead free or lead safe, submitting lead dust wipe results to PDPH.

The Lead and Healthy Homes Program is working hard to eliminate lead hazard exposures within the city of Philadelphia.

Actions planned to reduce the number of poverty-level families

According to U.S. Census data, in 2019, more than 373,000 Philadelphians had incomes below the federal poverty line, which in 2019 was \$25,750 for a family of four. Close to one third of those living below poverty in Philadelphia are children under the age of 18. At 24.3 percent, Philadelphia's poverty rate remains the highest among the nation's ten largest cities. To address the problem of high and persistent poverty, the City of Philadelphia is implementing a multi-pronged approach that will assist families in getting their basic needs met, connecting working age adults to emerging opportunities in the local economy, and preparing children and youth with the knowledge and skills required for a stable financial future. Under the leadership of Mayor Kenney, Philadelphia is undertaking a comprehensive strategy to reduce the number of poverty-level families and individuals. Philadelphia's cross-departmental approach to address poverty will include participation by the Mayor's Office of Education, the Division of Housing and Community Development; the Commerce Department; the Office of Community Empowerment and Opportunity; the Office of Transportation, Infrastructure and Sustainability; the Mayor's Policy Office; and other City agencies. A summary of the key actions planned to reduce poverty are provided below.

Education

Philadelphia's top priority to ensure future prosperity for all Philadelphians is to build a well-funded, quality public school system. In 2018, the City made a commitment to support the School District of Philadelphia (SDP) by covering more than half of its annual budget. More recently the City worked closely with the SDP to respond to the challenges presented by the COVID-19 pandemic, including providing the technical resources needed to ensure that students were able to participate in remote learning activities. Private philanthropies worked in partnership with the SDP to purchase more than 50,000 Chromebooks for public school students, while the City's Office of Innovation and Technology worked with Comcast and community partners to provide free internet and technical support to SDP students through a new initiative called PHLConnectED, launched in September 2020. Additional education-centered initiatives to address poverty include Community Schools and PHL PreK.

Community Schools initiative is designed to transform public school facilities into community service hubs that can address the needs of the whole family. Seventeen public schools have been designated as Community Schools since the program launch in 2017. In each Community School, a Community School Coordinator supports strategic partnerships and programs that promote wellness, stability, and learning opportunities for students, families, and neighbors. In the past year, more than 570 students have received assistance to improve attendance; 307 participated in out-of-school time programs; and more than 7,300 students and families received food, school supplies and other basic necessities through Coordinator-supported events.

■ The goal of PHLpreK is to increase the number of high-quality pre-kindergarten seats in all parts of the city. In the last fiscal year, 3,300 City-funded pre-K seats were supported across 138 PHLpreK sites, with more than 6,000 children served since 2017. Ninety percent of all participating pre-K providers rated as high quality under the state's STARS system.

Inclusive Growth

In May 2019, the Mayor's Policy Office released Growing with Equity: Philadelphia's Vision for Inclusive Growth, a plan to ensure that all residents are better able to participate in and benefit from the local economy, including communities that have been left behind in the past. The inclusive growth strategy is based on three key goals: (1) grow the economy to create family-sustaining jobs for all Philadelphians; (2) prepare Philadelphians for jobs that pay family-sustaining wages; and (3) encourage equitable growth in neighborhoods without displacement.

Affordable Housing

Philadelphia's investment in affordable housing development and in initiatives to improve housing stability provide the foundation for building the kind of safe and healthy living environment needed for families and individuals to successfully begin their journey out of poverty. To help low-income families avoid displacement in the early weeks of the pandemic, the City's Housing Agencies launched PHL RentAssist, which provided up to three months of back rent for households earning below 50 percent of area median income. Approximately 4,000 households received assistance under Phase I of the program.

Philadelphia is also continuing to address the needs of housing insecure renters by supporting the recommendations of the Mayor's Task Force on Eviction Prevention and Response, issued in June 2018. In September 2019 CEO, with support from AARP and the Managing Director's Office, launched a pilot Pre-Filing Mediation Program, which provided opportunities for landlords and tenants to resolve disputes prior to an eviction filing. The pilot went virtual after shut-down orders were issued in March 2020. By June 2020, Philadelphia City Council responded to the looming eviction crisis brought on by the pandemic by passing the Emergency Housing Protection Act – a suite of bills that placed a moratorium on all evictions and required landlords to: (1) participate in a new Eviction Diversion program, (2) waive late fees, and (3) agree to accept long term (9 month) repayment agreements to collect unpaid rent. DHCD is leading the implementation of the Eviction Diversion Program, which launched in early FY2021, and has now become a national model for similar programs.

Through the Philadelphia Eviction Prevention Program (PEPP), the City also invests in legal counsel and other supports to keep tenants in their homes. In FY 2020, 880 tenants facing eviction received same-day legal services from the Lawyer of the Day (LOTD) program; 378 tenants were served by the Landlord Tenant Help Center (located at Municipal Court); 912 tenants received either legal advice or full legal representation from PEPP partner agencies; and 2,460 tenants received advice and information through the Tenant Hotline.

Benefits Access and Financial Counseling

Philadelphia's BenePhilly program, operated by Benefits Data Trust with funding support from the Office of Community Empowerment and Opportunity (CEO), helps families to bolster and stabilize their household resources by providing streamlined eligibility screening and application assistance for more than 19 public benefits programs, including Temporary Assistance for Needy Families (TANF), Supplemental Nutrition Assistance Program (SNAP), and the Low Income Home Energy Assistance Program (LIHEAP). In FY 2020, the BenePhilly Centers completed 1,689 public benefits enrollments. CEO also partners with Clarifi to operate the Financial Empowerment Centers, which offer free one-on-one financial counseling. Since launching in 2013, the FECs have completed 30,328 sessions for 14,445 unique individuals, and helped participants reduce their debt by \$16.9 million and increase their savings by \$3 million. The FECs have also helped nearly 2,000 clients increase their credit score by at least 35 points and have helped 584 open safe and affordable bank accounts.

Adult Education and Workforce Development:

Philadelphia's approach to workforce development recognizes that young people and adults need access to not just a job, but rather a family-sustaining career. Connecting career seekers to job opportunities will be carried out across several programs that address the specific needs of different segments of the labor force, including:

- Apprenticeships and other industry driven work-based learning opportunities, for youth and young adult career-seekers.
- City as Model Employer program, which builds pathways to stable, well-paying jobs in City government for unemployed youth and adults. Participating City departments include the Office of Fleet Management, Philadelphia Parks and Recreation, the Streets Department, the Philadelphia Water Department, and the Philadelphia Airport.
- Low barrier employment, including the First Step Staffing model, which is a temporary employment placement agency that specializes in hard to place populations, including veterans and people experiencing homelessness.
- Supported work programs, such as the Center for Employment Opportunities which serves returning citizens, and Power Corps PHL, which assists opportunity youth.

By making poverty alleviation a top priority across City departments, the City of Philadelphia will continue to seek opportunities to coordinate the work of these and other programs that share an underlying goal of extending resources and opportunity to help struggling households gain economic stability and ultimately achieve their longer term financial and career goals.

City Council's Poverty Action Plan

On March 3, 2020, Philadelphia City Council, in cooperation with the Kenney Administration and non-profit partners, released a Philadelphia Poverty Action Plan. The Administration's anti-poverty agenda aligns with City Council's goal to raise 100,000 residents out of poverty through a series of people-focused innovations across the domains of housing, employment, education, and the social safety-net. The Poverty Action Plan also lays out an advocacy agenda for the Pennsylvania State Assembly that complements local efforts and is supported by the city's State House delegation. City Council has recently taken steps to partner with the United Way of Greater Philadelphia and Southern New Jersey to create a non-profit Philadelphia Poverty Action Fund, which will support programs and new initiatives that help advance the goals outlined in the Action Plan.

By making poverty alleviation a top priority across City departments, the City of Philadelphia will continue to seek opportunities to coordinate the work of these and other programs that share an underlying goal of extending resources and opportunity to help struggling households gain economic stability and ultimately achieve their longer term financial and career goals.

AP-90 Program Specific Requirements

■ Community Development Block Grant Program (CDBG)

Projects planned with all CDBG funds expected to be available during the year are identified in the Projects Table (AP-35) and Projects Summary Table (AP-38).

Community Development Block Grant Program (CDBG) Reference 24 CFR 91.220(I)(1)

Projects planned with all CDBG funds expected to be available during the year are identified in the Projects Table (AP-35). The following identifies program income that is available for use that is included in projects to be carried out as of the release of this Plan. Note that CFY 2021 program income will not be known until after the fiscal year ends (June 30th, 2021).

Table 14: Program Income Available Included in Projects

| Source | Amount |
|---|-------------|
| Program income that will have been received before the start of the next program year and that has not yet been reprogrammed | \$5,750,000 |
| Proceeds from Section 108 Loan Guarantees that will be used during the year to address the priority needs and specific objectives identified in the grantee's strategic plan | \$0 |
| Surplus funds from urban renewal settlements | \$0 |
| Grant funds returned to the line of credit for which the planned use has not been included in a prior statement or plan | \$0 |
| Income from float-funded activities | \$0 |
| Total Program Income | \$5,750,000 |
| Other CDBG Requirements | |
| Amount of urgent need activities | \$0 |
| Estimated percentage of CDBG funds that will be used for activities that benefit persons of low- and moderate-income. Overall Benefit: A consecutive period of one, two or three years may be used to determine that a minimum overall benefit of 70% of CDBG funds is used to benefit persons of low- and moderate-income. | 95% |

HOME Investment Partnership Program (HOME) Reference 24 CFR 91.220(I)(2)

■ HOME Investment Partnership Program (HOME)

> CHDO set aside

Typically, DHCD's Policy and Programs Unit tracks the expenditure of HOME funds to ensure that a minimum of 15 percent is set aside for qualified Community Housing Development Organizations (CHDO). The reservation of funds is made within 24 months after HUD notifies the City of the execution of the HOME Investment Partnership Agreement, as required by regulation. The City commits funds to specific projects as projects are ready to go to financial closing. The law requires that CHDOs need to have paid employees on staff (part-time is acceptable).

Other forms of investment being used beyond those identified in Section 92.205

The proposed HOME activities do not include other forms of investment as described by 92.205(b).

Guidelines that will be used for resale or recapture of HOME funds when used for homebuyer activities as required in 92.254, is as follows:

If the property is offered for resale during the period of affordability, DHCD will impose one of several options to assure compliance with the HOME requirements.

■ Option 1

The Resale Option will apply when the HOME assistance is used to provide a subsidy to a developer to cover the difference between the cost to develop the housing and the market price of the housing ("Development Subsidy"). This Option ensures that the house remains affordable throughout the affordability period. The requirements of the Resale Options are as follows:

- a) The purchaser must be a low-income buyer and must occupy the property as his/her principal residence for the remainder of the affordability period. A low-income buyer is one whose annual household income ranges from 50 to 80 percent of the median income for the Philadelphia area as determined by the Department of Housing and Urban Development or as otherwise approved.
- b) The purchase price of the property by the buyer cannot exceed an "affordable price." An affordable price is the lower of:
 - 1) The purchase price paid by the buyer to acquire the property, which price may be increased annually by an amount equal to 10 percent (10%) of the buyer's original purchase price; or
 - 2) The amount of \$180,000 increased annually at a rate of two percent (2%).

c) The seller of the property will be entitled to receive a "fair return" on his/her investment, which will consist of the seller's equity (down payment paid by seller at the time of his/her purchase, principal payments made on any loan used to acquire the property, the cost of any capital improvements) and a share of the net proceeds from the sale (sale price less seller's equity) to be determined by the City on a project-by-project basis. The above conditions and restrictions will be incorporated in a mortgage securing repayment of the Development Subsidy. The mortgage will remain in full force and effect for the period of affordability from the date of its execution.

■ Option 2.

Under the Resale Option, based upon a market analysis of the neighborhood, the City may elect to presume that certain housing projects meet the resale restrictions during the period of affordability without the imposition of any enforcement mechanism against the subsidized housing. In accordance with HOME program regulations, the City will document the affordability of the neighborhood to satisfy the HOME resale requirements.

■ Option 3

The Recapture Option will apply when the HOME assistance is used to provide a subsidy to a low-income homebuyer ("Direct Subsidy") to reduce the purchase price of the property from fair-market value to an affordable price. This option allows the City to recapture all or part of the Direct Subsidy if the HOME recipient sells the property to any buyer within the affordability period. The amount of Direct Subsidy that is recaptured will be reduced on a pro-rata basis for the time the homeowner has owned and occupied the house measured against the required affordability period. The recapture amount will not exceed the net proceeds available to the homebuyer from the sale.

Guidelines for resale or recapture that ensures the affordability of units acquired with HOME funds. See 24 CFR 92.254(a)(4) are as follows:

Properties must remain affordable for five to 15 years, depending on the amount of HOME assistance provided per unit. Rehabilitated properties receiving less than \$15,000 per unit must remain affordable for a minimum of five years. Rehabilitated properties receiving \$15,000 to \$40,000 per unit must remain affordable for a minimum of 10 years. Rehabilitated properties receiving more than \$40,000 in HOME assistance must remain affordable for at least 15 years.

Plans for using HOME funds to refinance existing debt secured by multifamily housing that is rehabilitated with HOME funds along with a description of the refinancing guidelines required that will be used under 24 CFR 92.206(b), are as follows:

The City does not intend to use HOME funds to refinance debt secured by multifamily housing that is rehabilitated with HOME funds.

Emergency Solutions Grant (ESG)

Written standards for providing ESG

■ Emergency Shelter

Homeless Services has Emergency Housing Standards that all contracted providers must meet. The guiding principles ensure that all people living in emergency housing receive:

- a safe environment;
- treatment with dignity and respect; and
- provision of housing and related services without regard to race, ethnicity, age, gender, disability, or sexual orientation.

Emergency housing programs provide:

- Safe, temporary emergency shelter;
- Housing-focused, person-centered, strengths-based case management services;
- Assistance with obtaining housing;
- Referrals to supportive services for special populations; and
- A savings program to enable clients to save income toward housing.

HUD's definition of homelessness determines eligibility for shelter. When possible, centralized intake staff divert households to resources for securing housing options other than shelter placement. The Vulnerability Index - Service Prioritization Decision Assistance Tool (VI-SPDAT) assessment is used to make appropriate referrals through the City's coordinated entry system.

Intake interviews at facility entry must include reviewing of client rights, assessment information in HMIS, and program expectations. Within five to ten days, case managers must begin collaborative and interactive service planning that includes client input about goals, accounts for client strengths and capabilities, and address challenges to obtaining and sustaining housing, including income sources. Clients must have biweekly case management meetings and regularly scheduled progress reviews by teams including case management, behavioral health, and emergency housing staff. In turn, case managers must prepare clients for planned termination from the program and complete exit interviews and HUD exit assessments in HMIS. When behavior threatens safety, the provider may restrict or end program participation. Clients have a right to appeal these decisions. Both electronic (HMIS) and hard copy records are required for all households in emergency housing.

Rapid Re-housing and Prevention

Sharing the goal of providing resources and services to secure stable, permanent housing and prevent a return to housing crisis, rapid rehousing services focus on people currently in emergency housing

programs. This population meets the HUD definition of "literally homeless." Conversely, prevention services focus on people "at risk" of homelessness. HUD's definition of "at risk" includes annual household income below 30 percent of area median and a lack of sufficient resources or support networks to prevent literal homelessness.

Staff may provide prevention services to families with children and unaccompanied children and youth who are defined as homeless under federal statutes but not under the ESG definition.

After a household contributes 30 percent of its monthly income to rent, rapid rehousing may provide rental assistance for up to 12 months for the remaining balance. Providers may also cover back rent to six months or offer financial assistance with security deposits, utilities, or moving costs, making all payments to third parties. Households receive assistance with locating, securing, and stabilizing in affordable housing. Staff must track intake and service information in HMIS. Each household may receive rapid rehousing assistance for up to 24 months over any three-year period. Homeless prevention assistance will only be provided once within a 12-month period.

Continuum of Care Coordinated Assessment System

Philadelphia's Coordinated Entry Process, locally called Coordinated Entry and Assessment-Based Housing Referral System (CEA-BHRS), is a process designed to coordinate program participant access, assessment, and referrals to homeless assistance services and housing. The CoC Board approved the CEA-BHRS Policies and Procedures Manual on January 11, 2018, and CEA-BHRS is being implemented to meet all requirements outlined in 24 CFR 576.400(d), 24 CFR 578.7(a)(8), and Notice CPD-17-11. The Office of Homeless Services is responsible for the day-to-day operations and oversight of CEA-BHRS.

There are multiple physical locations where households who are at risk of or are currently experiencing homelessness can present for assistance. In addition, Mobile Assessors connect those living in an unsheltered location who typically don't, or won't, access the system to ensure access to CEA-BHRS using the same standardized process as those who access CEA-BHRS through site-based access points. CEA-BHRS utilizes standardized assessment tools and applies a consistent assessment process. Philadelphia uses a phased assessment approach and each phase only includes questions needed to refer a household at that point. This allows for stabilization in emergency housing or safe haven before a more intensive assessment of housing needs and eligibility is conducted. The Phase I Screening and Triage assessment occurs at Access Points and collects basic demographic information to create an HMIS record, a safety screening, a prevention/diversion screening, and if a household cannot be prevented/diverted, a crisis services intake assessment collects the information necessary to place a household in an emergency shelter. The Phase II assessment occurs once a household is stabilized in a safe haven or emergency shelter and includes the Vulnerability Index – Service Prioritization Decision Assistance Tool (VI-SPDAT), a project eligibility screening, and information on housing needs and preferences.

Prioritization factors for transitional housing, rapid re-housing, and permanent supportive housing include the following: severity of service needs (VI-SPDAT score), verified chronic homeless status, length of time homeless, and if the household is currently living in an unsheltered situation. The prioritization order is managed using a Prioritized By-Name-List, which is generated by HMIS during the prioritization process and serves as the basis of the CEA-BHRS referral process. The Office of Homeless Services' Supportive Housing Clearinghouse serves as the CEA-BHRS Centralized Referral Entity and manages the process of referring households to available transitional Housing, rapid re-housing, and permanent supportive housing programs. All projects receiving funding from the CoC Program, ESG Program, or the City of Philadelphia Office of Homeless Services are required to participate in CEA-BHRS and use the CEA-BHRS referral process as the only source from which to fill vacancies.

Eligible households are not limited in the number of referrals they can refuse; but receiving programs may only deny a referral made by the Clearinghouse for limited reasons. Those reasons consist of the following: being unable to contact the household; household being ineligible for the program; the household being a no-show for two interview appointments; or if the household cannot be safely accommodated or cannot met participant requirements with the supports provided. In the rare instances of referral denial, the Receiving Program must document the reason for the decision and communicate to the household the reason for the denial, along with instructions for appealing the decision. All projects participating in CEA-BHRS are required to have project-level appeal procedures in place.

HMIS manages all data related to CEA-BHRS and electronic referrals are made through HMIS. This ensures privacy protections of all participant information. Quality and effectiveness of CEA-BHRS is monitored by the Performance Management and Housing Units via reports, data analysis, case conferences, feedback from providers and CoC board committees. Additionally, it is evaluated through feedback from participating projects and households. This is done through an annual assessment by a third-party contractor. This feedback is used to make necessary updates to policies and procedures.

Process for Making Sub-Awards and ESG Allocation Available to Private Nonprofit Organizations (Including Community and Faith-Based Organizations)

In 2021-22, DHCD will continue to assign the administration of ESG funds to the City's Office of Homeless Services under a Memorandum of Understanding. Homeless Services in turn awards all of these funds to private nonprofit subrecipient organizations through contracts for the provision of services. To identify ESG funding sub-recipients, Homeless Services issues competitive requests for proposals (RFPs) to nonprofit housing assistance providers.

Although funding allocations are not made on a geographic basis, Homeless Services ensures that residents citywide can access all services. In the case of emergency shelter, Homeless Services manages the centralized access points, where staff assess individuals seeking shelter, assessing, diverting or preventing them from becoming homeless if possible, and, as a last resort, referring them to an emergency shelter bed, space permitting. With regard to rapid rehousing and prevention activities, subrecipients must serve individuals throughout the city.

Outreach to and Consultation with Homeless or Formerly Homeless Individuals in Considering Policies and Funding Decisions Regarding Facilities and Services Funded under ESG

The Office of Homeless Services meets the homeless participation requirement for this reporting period.

Performance Standards for Evaluating ESG

Homeless Services will continue to use the six HUD System Performance Measures to evaluate the progress of the Philadelphia Continuum of Care in its efforts to make homelessness rare, brief, and non-recurring.

Homeless Services will continue to solicit feedback from community stakeholders within the Philadelphia Continuum of Care regarding local performance targets. In addition, they will continue to assess needs and gaps based on benchmarks and goals approved by the CoC board.

■ Emergency Shelter

To evaluate Emergency Housing activities funded by ESG, Homeless Services tracks the following performance standards:

- Average length of stay;
- Percentage of persons who exit to permanent housing
- Timeliness of HMIS submissions and quality of HMIS data.

■ Rapid Re-housing

To evaluate Rapid Re-housing activities funded by ESG, Homeless Services tracks the following performance standards:

- Percent of persons who exit to permanent housing
- Timeliness of HMIS data entry and quality of HMIS data

Homelessness Prevention

To evaluate homelessness prevention activities funded by ESG, Homeless Services tracks the following performance standard:

- Number of new persons entering homelessness
- Extent to which Persons who Exit Homelessness to Permanent Housing Destinations Return to Homelessness.

HOPWA

HOPWA funding is used to support rental assistance in the form of rent subsidies to those who can live independently, as well as emergency grants to prevent homelessness, and for supportive services associated with housing and housing operating costs. DHCD housing sponsors remain the same as in the previous year. DHCD considers that as long as housing sponsors are performing satisfactorily, it would be detrimental to participants receiving rental assistance and other housing/supportive services to have service disrupted. If new HOPWA funds are made available to the region, the City would ensure that a fair sponsor selection process would be put into place. In the Bensalem Township area, the following Family Service organizations provide HOPWA rental assistance, supportive services, and permanent housing placement to residents with HIV/AIDS as funding allows: Family Services of Chester County; Family Service Association of Bucks County; Family Services (of Montgomery County). The following details HOPWA spending for HUD Year 2021:

Table 15: HOPWA Budget Detail: CDBG Year 47 (FY2022)

| HOPWA Eligibility Category | TBRA/Perm Housing Placement | Perm. Housing Facilities/ Leasing | STRMU Costs | Supportive Services | Sub-Total Program Costs | Admin Costs | FY 21 Contract |
|---|-----------------------------------|---|----------------|------------------------|-------------------------------|----------------|-------------------|
| Action Wellness* | \$245,650 | | | \$35,350 | \$281,000 | \$20,200 | \$301,200 |
| Action Wellness, The Pathways Program | | \$195,000 | | \$50,250 | \$245,250 | \$19,215 | \$264,465 |
| Catholic Social Services | | | | \$270,000 | \$270,000 | \$18,000 | \$288,000 |
| Congreso de Latinos Unidos | \$750,000 | | | \$26,500 | \$776,500 | \$57,000 | \$833,500 |
| Delaware County | \$557,750 | | | \$57,980 | \$615,730 | \$35,520 | \$651,250 |
| Gaudenzia, Inc. | | \$100,000 | | | \$100,000 | \$7,000 | \$107,000 |
| Mazzoni Center | \$1,430,000 | | | \$80,000 | \$1,510,000 | \$75,120 | \$1,585,120 |
| Tenants Union Representative Network | \$2,900,000 | | | \$160,000 | \$3,060,000 | \$154,135 | \$3,214,135 |
| Public Health Management Corp. | | | \$65,000 | | \$65,000 | \$4,000 | \$69,000 |
| Family Services, Montgomery County | \$118,500 | | | \$17,775 | \$136,275 | \$10,215 | \$146,490 |
| Family Service Association of Bucks County. | \$298,120 | | | \$44,710 | \$342,830 | \$24,310 | \$367,140 |
| Family Services of Chester County | \$218,820 | | | \$32,820 | \$251,640 | \$18,935 | \$270,575 |
| Grantee Administration (Philadelphia + Bensalem) | | | | | | \$234,000 | \$234,000 |
| Total | \$6,518,840 | \$295,000 | \$65,000 | \$775,385 | \$7,654,225 | \$677,650 | \$8,331,875 |

TBRA = Tenant-Based Rental Assistance

STRMU = Short Term Rent, Mortgage and Utility Assistance

HOPWA Allocation for HUD Program Year 2021 \$8,327,150

Prior Year to Be used for Year 2021 \$4,725

Additional Narrative HOME Program

In FY 2021 the City will continue to utilize a preference for its HOME TBRA program in serving homeless and special needs populations.



Table 16: 2021 Income Eligibility Guidelines

| Household Size | Very Low 25% | 30% | Low 50% | 60% | Moderate 80% | 115% | Middle 120% |
|-------------------|-----------------|----------|------------|----------|-----------------|-----------|----------------|
| 1 | \$16,950 | \$19,850 | \$33,100 | \$40,600 | \$52,950 | \$77,800 | \$81,150 |
| 2 | \$19,350 | \$22,700 | \$37,800 | \$46,400 | \$60,500 | \$88,900 | \$92,750 |
| 3 | \$21,750 | \$22,550 | \$42,550 | \$52,200 | \$ 68,050 | \$100,000 | \$104,350 |
| 4 | \$24,150 | \$28,350 | \$47,250 | \$58,000 | \$75,600 | \$111,100 | \$115,950 |
| 5 | \$26,100 | \$31,040 | \$51,050 | \$62,600 | \$ 81,650 | \$120,000 | \$125,200 |
| 6 | \$28,050 | \$35,580 | \$54,850 | \$67,250 | \$ 87,700 | \$128,900 | \$134,500 |
| 7 | \$29,950 | \$40,120 | \$58,600 | \$71,900 | \$ 93,750 | \$137,800 | \$143,750 |
| 8 | \$31,900 | \$44,660 | \$62,400 | \$76,550 | \$ 99,800 | \$146,650 | \$153,050 |

These figures are based on the Section 8 annual income limits for low- and moderate-income households set by the U.S. Department of Housing and Urban Development (HUD), effective April 1, 2021. HUD defines 50 percent of area median income as "very-low income" and 80 percent as "low income." The definition of very low-, low- and moderate-income in this table are based on City Ordinance 1029AA which defines 50 percent of Area Median Income as "low income" and 80 percent as "moderate income."

\$4,650

\$6,200

\$8,850

\$9,250

\$3,850

| Table 17: Poverty Guidelines |
|----------------------------------|
| 5 U. J. W. J. S. B. J. W. (4500) |

\$4,480

\$1,950

Emergency Heater Hotline and Emergency Repair Hotline (150%) and Weatherization (200%)

| Household Size | 150% of Poverty | 200% of Poverty | | | |
|---|-----------------|-----------------|--|--|--|
| 1 | \$19,320 | \$25,760 | | | |
| 2 | \$26,130 | \$34,840 | | | |
| 3 | \$32,940 | \$43,920 | | | |
| 4 | \$39,750 | \$53,000 | | | |
| 5 | \$46,560 | \$62,080 | | | |
| 6 | \$53,370 | \$71,160 | | | |
| 7 | \$60,180 | \$80,240 | | | |
| 8 | \$66,990 | \$89,320 | | | |
| For families/households with more than 8 persons, add for each additional person: | | | | | |
| | \$6,270 | \$8,960 | | | |

These figures are based on the annual Poverty Guidelines set by the U.S. Department of Health and Human Services, effective January 13, 2021

Table 18: DHCD Affordable Housing Production, July 1, 2000-Present

| Project Name | Developer(s) | Туре | Units | Location |
|--|-------------------------------------|----------|-------|----------------------|
| Projects Completed FY ending 6/30/2001 | | | | |
| YouthBuild | Eighteenth St. Dev. Corp. | Н | 2 | 1523 S. Hicks St. |
| Partnership Homes II | PEC CDC | Н | 9 | 5018 Walnut St. |
| APM Townhouses | APM | Н | 8 | 2147 N. 7th St. |
| Poplar Nehemiah II-B | Poplar Enterprise Development Corp. | Н | 57 | 1222 Ogden St. |
| Francisville VI | Community Ventures/Francisville CDC | Н | 8 | 808 Uber St. |
| Villa III | Nueva Esperanza | Н | 7 | 1322 N. Hancock St. |
| YouthBuild | GGHDC | Н | 4 | 5378 Chew St. |
| Cecil B. Moore Beechwood | PHDC/Beech | Н | 14 | 1625 N. 19th St. |
| Belmont Homes | Friends Rehab Corp. | Н | 10 | 4018 Parrish St. |
| Homestart Mantua | PHDC | Н | 1 | 3816 Fairmount Ave. |
| Homestart SW Phila. | PHDC | Н | 4 | 6064 Allman St. |
| Homestart Stawberry Mansion | PHDC | Н | 1 | 1968 N. Napa St. |
| Homestart Southwest Center City | PHDC | Н | 1 | 1010 S. 18th St. |
| Wilmot Meadows | Frankford CDC | Н | 15 | 1821 Wilmot St. |
| Homeownership Rehabilitation Program | Various | Н | 40 | Various |
| Village Homes | Village of Arts of and Humanities | Н | 6 | 2549 N. 11th St. |
| New Kensington Rehab | NKCDC | Н | 10 | 2081 E. Haggert St. |
| Kings Highway II | KAN/KARP | R | 31 | 2927 Frankford Ave. |
| Sharswood Apts. | Michaels Development | R | 71 | 2122 Sharswood St. |
| Courts at Riverview | NEF | R | 470 | 1019 S. 5th St. |
| Mt Sinai | Michaels Development | R | 37 | 431 Reed St. |
| Norris Square Senior | Norris Square Civic Association | R | 35 | 2121 N. Howard St. |
| St. Anthony's | Ingerman/SOSNA | R | 54 | 2317 Carpenter St. |
| Chatham | Ingerman | R | 40 | 242 S. 49th St. |
| Rose Gardens | North Phila. Community Help/TCB | R | 43 | 2701 N. 11th St. |
| Druding Apartments | Drueding Rainbow | SN | 10 | 1348 N. 4th St. |
| Ralph Moses House | Fam. & Com. Ser. Of Delaware Co. | SN | 12 | |
| Center West | 1260 Housing Development Corp. | SN | 17 | 4101 Chestnut St. |
| Rowan Homes II | Project HOME | SN | 32 | 1900 Judson St. |
| | | Subtotal | 1,049 | |
| Projects Completed FY ending 6/30/2002 | | | | |
| Homestart WP EZ | PHDC | Н | 2 | 4527 Parrish St. |
| Homestart WP EZ | PHDC | Н | 3 | 5214 W. Thompson St. |
| Homestart West Phila. (duplex) | PHDC | Н | 2 | 5623 Wyalusing St. |
| Homeownership Rehabilitation Program | Various | Н | 44 | Various |
| Ludlow IV | PHDC | Н | 25 | 1601 N. Franklin St. |

Type: H=Homeownership, R=Rental, SN=Special Needs, MU=Mixed Use

Table 18: DHCD Affordable Housing Production, July 1, 2000-Present

| Project Name | Developer(s) | Туре | Units | Location |
|---|-------------------------------------|----------|-------|-----------------------|
| Homestart Lower Tioga | PHDC | Н | 4 | 3636 N. Percy St. |
| Homestart Susquehanna | PHDC | Н | 7 | 2225 Carlisle St. |
| Cecil B. Moore HoZo Phase 1A | PHDC | Н | 30 | 1514 N. 18th St. |
| Francisville IV-B | Community Ventures | Н | 11 | 813 Cameron St. |
| Devon Manor | Regis Group | Н | 14 | 1415 Clearview St. |
| Vineyard Place | Regis Group | Н | 14 | 1717 Ridge Ave. |
| Doctor's Row II | Gary Reuben | Н | 10 | 1613 Christian St. |
| 210 Clapier St. | RHD | Н | 1 | 210 Clapier St. |
| Lillia Crippen II | WCRP | R | 20 | 1800 N. 6th St. |
| Francisville Elderly | Community Ventures/Francisville CDC | R | 42 | 1731 Edwin St. |
| Holmes School | Neighborhood Restorations, Inc. | R | 42 | 5429 Chestnut St. |
| Belmont Gardens (Sarah Allen V) | Friends Rehab | R | 27 | 750 N. 41st St. |
| Commons at Point Breeze | UCH | R | 53 | 1620 Federal St. |
| 16th and Reed Elderly | Presbyterian Homes | R | 85 | 1401 S. 16th St. |
| Ralston/Mercy Douglass House 202 | Ralston-Mercy Douglas | R | 55 | 3817 Market St. |
| 4200 Mitchell St. 202 | Friends Rehab | R | 65 | 4200 Mitchell St. |
| Dignity Enhanced Service Project | Dignity Housing | SN | 2 | 1941 S. Ithan St. |
| Dignity Enhanced Service Project | Dignity Housing | SN | 7 | 1646 W. Nedro St. |
| Potter's House | Potter's House Mission | SN | 14 | 524 S. 52nd St. |
| Families First | PEC CDC | SN | 0 | 3939 Warren St. |
| Horizon House II | Horizon House | SN | 18 | 6015 Limekiln Pike |
| Rowan Homes I | Project HOME | SN | 8 | 2721 W. Diamond St. |
| Project Hope | Raise of Hope/Hope Partners | SN | 1 | 5122 N. Carlisle St. |
| Project Hope | Raise of Hope/Hope Partners | SN | 1 | 6818 N. 17th St. |
| Veteran Shared Housing | Impact Services | SN | 7 | 124 E. Indiana Ave. |
| Sheila Brown Women's Center | Sheila Brown/UCH | SN | 9 | 2004 Ellsworth St. |
| Rudolphy-Mercy Douglass 811 | Mercy-Douglass | SN | 17 | 3827 Powelton Ave. |
| Inglis Gardens at Eastwick II | Inglis House | SN | 18 | 3026 Mario Lanza Blvd |
| | | Subtotal | 658 | |
| Projects Completed FY ending 6/30/2003 | | | | |
| Pradera Homes | APM | Н | 50 | 701 W. Berks St. |
| Cecil B. Moore Homeownership Zone Ph. I-B | CBM HDC/PHDC | Н | 39 | 1412 N. Gratz St. |
| Cecil B. Moore Homeownership Zone Ph. I-A-1 | CBM HDC/PHDC | Н | 3 | 1722 W. Oxford St. |
| PCCO II | PHDC/PCCO | Н | 9 | 2547 W. Sterner St. |
| Emily St. Homeownership | United Communities CDC | Н | 5 | 533 Emily St. |
| Partnership Homeownership (incl 1 duplex) | The Partnership CDC | Н | 8 | 5031 Irving St. |
| Park Ave. | PHDC | Н | 4 | 2242 N. Park Ave. |
| Sears St. II | PHDC | Н | 1 | 2731 Sears St. |

Table 18: DHCD Affordable Housing Production, July 1, 2000-Present

| Project Name | Developer(s) | Туре | Units | Location |
|---|---------------------------------|---------|-------|-----------------------|
| Homeownership Rehabilitation Program | Various | Н | 30 | Various |
| Homestart WPEZ | PHDC | Н | 3 | 1463 N. 53rd St. |
| Homestart Southwest Center City | PHDC | Н | 3 | 1914 Carpenter St. |
| Spring Garden Rental | Spring Garden CDC | R | 97 | 1902 Mount Vernon St. |
| Belmont III | Harold Thomas | R | 46 | 1023 Belmont Ave. |
| Elkins Residence | Einstein | SN | 73 | 5501 N. 11th St. |
| Melville Way | Traveler's Aid | SN | 8 | 4520 Walnut St. |
| Imani Homes II | PEC | SN | 7 | 4009 Green St. |
| Veteran's Shared Housing | Impact Services | SN | 10 | 124 E. Indiana St. |
| Interim House West | PHMC | SN | 20 | 4108 Parkside Ave. |
| Avondale Housing (3rd district portion) | PCAH | SN | 9 | 6212 Locust St. |
| Avondale Housing (4th district portion) | PCAH | SN | 9 | 5637 Appletree St. |
| | | Subtota | l 434 | |
| Projects Completed FY ending 6/30/2004 | | | | |
| Greenwich-Whitman II | Community Ventures | Н | 13 | 2413 S. American St. |
| Jefferson Square Rehabs | Jefferson Square CDC | Н | 6 | 1211 S. 4th St. |
| 31st and Berks | Friends Rehab | Н | 10 | 3104 W. Berks St. |
| LaTorre | Norris Square Civic Association | Н | 10 | 104 W. Norris St. |
| Chinatown North | Phila. Chinatown Dev. Corp. | Н | 10 | 318 N. 9th St. |
| CBM Homeownership Zone Ph II-B | PHDC | Н | 43 | 1717 N. Bouvier St. |
| CBM Homeownership Zone Historic | PHDC | Н | 6 | 1739 N. 18th St. |
| Homeownership Rehabilitation Program | Various | Н | 24 | Various |
| Homestart | PHDC | Н | 4 | 2618 Seybert St. |
| Center in the Park | Pennrose | R | 70 | 25 W. Rittenhouse St. |
| Elders Place 202 | GGHDC | R | 40 | 80 Collum St. |
| Belmont Affordable IV | Harold Thomas | R | 11 | 922 Belmont Ave. |
| St. Ignatius Seniors | St. Ignatius Nursing Home | R | 67 | 4402 Fairmount Ave. |
| FOP Seniors | FOP | R | 106 | 730 Byberry Road |
| Mend II | Various | R | 8 | Various |
| Inglis Accessible | 1260 Housing Development Corp. | SN | 11 | 11901 Academy Road |
| Imani III | PEC CDC | SN | 5 | 4036 Green St. |
| Calcutta III | Calcutta House | SN | 9 | 12211 N. 19th St. |
| Dignity III | Dignity Housing | SN | 8 | 5141 Pulaski St. |
| Ruby Housing | ACHIEVEability (PCAH) | SN | 11 | 5936 Summer St. |
| Visitation Transitional | Catholic Charities | SN | 18 | 2640 Kensington Ave. |
| Project Advantage | RHD | SN | 12 | 4702 Roosevelt Blvd |
| | | Subtota | 502 | |

Type: H=Homeownership, R=Rental, SN=Special Needs, MU=Mixed Use

Table 18: DHCD Affordable Housing Production, July 1, 2000-Present

| Projects Completed FY ending 6/30/2005 Commons at Point Breeze UCH | Project Name | Developer(s) | Туре | Units | Location |
|--|--|-----------------------------------|----------|-------|------------------------|
| Lefferson Square Lefferson Square CDC | Projects Completed FY ending 6/30/2005 | | | | |
| Homeownership Rehabilitation Program | Commons at Point Breeze | UCH | Н | 18 | 1508 Federal St. |
| Greenway Presbyterian Prebyterian Homes R 68 2050 S. 58th St. Presbyterian Homes Prebyterian Homes R 67 501 Jackson St. YouthBuild UCH R 4 2120 Cross St. Caribe Towers HACE R 57 3231 N. 2nd St. New Covenant Sr. New Covenant R 56 7500 Germantown Ave. 4901 Spruce St. Pennrose R 33 4901 Spruce St. Kate's Place Project HOME R 144 1929 Sansom St. Anthony Wayne Senior Altman Group R 39 1701 S. 28th St. Anthony Wayne Senior Altman Group R 39 1701 S. 28th St. Moodrest Housing PCAH SN 11 103 N. 57th St. Moodrest Housing PCAH SN 11 103 N. 57th St. Monument Mews 1260 Housing Development Corp. SN 60 4300 Monument Ave. Casa Nueva Vida ActionAIDS SN 12 2629 N. 6th St. Karen Do | Jefferson Square | Jefferson Square CDC | Н | 24 | 433 Wharton St. |
| Presbyterian Homes Prebyterian Homes R 67 501 Jackson St. YouthBuild UCH R 4 2120 Cross St. Caribe Towers HACE R 57 3231 N. 2nd St. New Covenant Sr. New Covenant R 56 7500 Germantown Ave. 4901 Spruce St. Pennrose R 33 4901 Spruce St. Kate's Place Penorse R 14 1929 Sansom St. Anthony Wayne Senior Altman Group R 39 1701 S. 28th St. Anthony Wayne Senior Altman Group R 39 1701 S. 28th St. Monderst Housing PCAH SN 11 103 N. 57th St. Monderst Housing PCAH SN 11 103 N. 57th St. Monument Mews 1260 Housing Development Corp. SN 60 4300 Monument Ave. Casa Nueva Vida ActionAlDS SN 12 2629 N. 6th St. Karen Donnally Townhouses WCRP SN 32 318 Diamond St. Karen Donnally Townhous | Homeownership Rehabilitation Program | Various | Н | 37 | Various |
| YouthBuild UCH R 4 2120 Cross St. Carribe Towers HACE R 57 3231 N. 2nd St. New Covenant Sr. New Covenant R 56 7500 Germantown Ave. 4901 Spruce St. Pennrose R 33 4901 Spruce St. Kate's Place Project HOME R 144 1929 Sansom St. Anthony Wayne Senior Altman Group R 39 1701 S. 28th St. Belmont V Harold Thomas R 24 918 N. 42nd St. Woodcrest Housing PCAH SN 11 103 N. 57th St. Monument Mews 1260 Housing Development Corp. SN 60 4300 Monument Ave. Casa Nueva Vida ActionAIDS SN 12 2629 N. 6th St. Karen Donnally Townhouses WCRP SN 32 318 Diamond St. Brewerytown Homestart PHDC H 11 1728 N. 28th St. Brewerytown Homestart PHDC H 4 1343 N. 28th St. Carroll Park Rehab | Greenway Presbyterian | Prebyterian Homes | R | 68 | 2050 S. 58th St. |
| Caribe Towers HACE R 57 3231 N. 2nd St. New Covenant Sr. New Covenant R 56 7500 Germantown Ave. 4901 Spruce St. Pennrose R 33 4901 Spruce St. Kate's Place Project HOME R 144 1929 Sansom St. Anthony Wayne Senior Altman Group R 39 1701 S. 28th St. Belmont V Harold Thomas R 24 918 N. 42nd St. Woodcrest Housing PCAH SN 11 103 N. 57th St. Monument Mews 1260 Housing Development Corp. SN 60 4300 Monument Ave. Casa Nueva Vida ActionAIDS SN 12 2629 N. 6th St. Karen Donnally Townhouses WCRP SN 32 318 Diamond St. Brewerytown Homestart PHDC H 11 1728 N. 28th St. Brewerytown Homestart PHDC H 4 1343 N. 28th St. Carroll Park Rehab PNHS H 7 1342 N. 59th St. Home workership Rehab | Presbyterian Homes | Prebyterian Homes | R | 67 | 501 Jackson St. |
| New Covenant Sr. New Covenant R 56 7500 Germantown Ave. 4901 Spruce St. Pennrose R 33 4901 Spruce St. Kate's Place Project HOME R 144 1929 Sansom St. Anthony Wayne Senior Altman Group R 39 1701 S. 28th St. Belmont V Harold Thomas R 24 918 N. 42nd St. Woodcrest Housing PCAH SN 11 103 N. 57th St. Woodman Monument Mews 1260 Housing Development Corp. SN 60 4300 Monument Ave. Casa Nueva Vida ActionAIDS SN 12 2629 N. 6th St. Karen Donnally Townhouses WCRP SN 32 318 Diamond St. Subtotal 686 Projects Completed FY ending 6/30/2006 Brewerytown Homestart PHDC H 11 1728 N. 28th St. Brewerytown Homestart PHDC H 4 1343 N. 28th St. Carroll Park Rehab PNHS H 7 1342 N. 59th St. Home in B | YouthBuild | UCH | R | 4 | 2120 Cross St. |
| A901 Spruce St. Pennrose R 33 A901 Spruce St. | Caribe Towers | HACE | R | 57 | 3231 N. 2nd St. |
| Kate's Place Project HOME R 144 1929 Sansom St. Anthony Wayne Senior Altman Group R 39 1701 S. 28th St. Belmont V Harold Thomas R 24 918 N. 42nd St. Woodcrest Housing PCAH SN 11 103 N. 57th St. Monument Mews 1260 Housing Development Corp. SN 60 4300 Monument Ave. Casa Nueva Vida ActionAIDS SN 12 2629 N. 6th St. Karen Donnally Townhouses WCRP SN 32 318 Diamond St. Subtotal 686 Projects Completed FY ending 6/30/2006 Brewerytown Homestart PHDC H 11 1728 N. 28th St. Brewerytown Homestart PHDC H 4 1343 N. 28th St. Carroll Park Rehab PNHS H 7 1342 N. 59th St. Home in Belmont Friends Rehab Program H 9 4031 Ogden St. Home in Belmont Friends Rehab Program H 9 4031 Ogden St. Home | New Covenant Sr. | New Covenant | R | 56 | 7500 Germantown Ave. |
| Anthony Wayne Senior Altman Group R 39 1701 S. 28th St. Belmont V Harold Thomas R 24 918 N. 42nd St. Woodcrest Housing PCAH SN 11 103 N. 57th St. Monument Mews 1260 Housing Development Corp. SN 60 4300 Monument Ave. Casa Nueva Vida ActionAIDS SN 12 2629 N. 6th St. Karen Donnally Townhouses WCRP SN 32 318 Diamond St. Subtotal 686 Projects Completed FY ending 6/30/2006 Brewerytown Homestart PHDC H 11 1728 N. 28th St. Brewerytown Homestart PHDC H 4 1343 N. 28th St. Carroll Park Rehab PNHS H 7 1342 N. 59th St. Home in Belmont Friends Rehab Program H 9 4031 Ogden St. Home in Belmont Friends Rehab Program H 9 Various Parkside I Community Ventures/Parkside Assn. H | 4901 Spruce St. | Pennrose | R | 33 | 4901 Spruce St. |
| Belmont V Harold Thomas R 24 918 N. 42nd St. Woodcrest Housing PCAH SN 11 103 N. 57th St. Monument Mews 1260 Housing Development Corp. SN 60 4300 Monument Ave. Casa Nueva Vida ActionAIDS SN 12 2629 N. 6th St. Karen Donnally Townhouses WCRP SN 32 318 Diamond St. Subtotal 686 Projects Completed FY ending 6/30/2006 Brewerytown Homestart PHDC H 11 1728 N. 28th St. Brewerytown Homestart PHDC H 4 1343 N. 28th St. Carroll Park Rehab PNHS H 7 1342 N. 59th St. Home in Belmont Friends Rehab Program H 9 4031 Ogden St. Homeownership Rehabilitation Program Various H 29 Various Parkside I Community Ventures/Parkside Assn. H 19 5152 Parkside Ave. Parkside II Community Ventures/Parkside Assn. H 7 5 | Kate's Place | Project HOME | R | 144 | 1929 Sansom St. |
| Woodcrest Housing PCAH SN 11 103 N. 57th St. Monument Mews 1260 Housing Development Corp. SN 60 4300 Monument Ave. Casa Nueva Vida ActionAIDS SN 12 2629 N. 6th St. Karen Donnally Townhouses WCRP SN 32 318 Diamond St. Subtotal 686 Projects Completed FY ending 6/30/2006 Brewerytown Homestart PHDC H 11 1728 N. 28th St. Brewerytown Homestart PHDC H 4 1343 N. 28th St. Carroll Park Rehab PNHS H 7 1342 N. 59th St. Home in Belmont Friends Rehab Program H 9 4031 Ogden St. Homeownership Rehabilitation Program Various H 29 Various Parkside I Community Ventures/Parkside Assn. H 19 5152 Parkside Ave. Parkside II Community Ventures/Parkside Assn. H 7 5230 Jefferson St. Mole St. (HRP) UCH/YouthBuild H 4 1145 Mole St. <td>Anthony Wayne Senior</td> <td>Altman Group</td> <td>R</td> <td>39</td> <td>1701 S. 28th St.</td> | Anthony Wayne Senior | Altman Group | R | 39 | 1701 S. 28th St. |
| Monument Mews 1260 Housing Development Corp. SN 60 4300 Monument Ave. Casa Nueva Vida ActionAIDS SN 12 2629 N. 6th St. Karen Donnally Townhouses WCRP SN 32 318 Diamond St. Frojects Completed FY ending 6/30/2006 Brewerytown Homestart PHDC H 11 1728 N. 28th St. Brewerytown Homestart PHDC H 4 1343 N. 28th St. Carroll Park Rehab PNHS H 7 1342 N. 59th St. Home in Belmont Friends Rehab Program H 9 4031 Ogden St. Homeownership Rehabilitation Program Various H 29 Various Parkside I Community Ventures/Parkside Assn. H 19 5152 Parkside Ave. Parkside II Community Ventures/Parkside Assn. H 7 5230 Jefferson St. Mole St. (HRP) UCH/YouthBuild H 4 1145 Mole St. South Lehigh Homestart PHDC H 10 2302 W. Cumberland St. Southwest Renewal | Belmont V | Harold Thomas | R | 24 | 918 N. 42nd St. |
| Casa Nueva Vida ActionAIDS SN 12 2629 N. 6th St. Karen Donnally Townhouses WCRP SN 32 318 Diamond St. Subtotal 686 Projects Completed FY ending 6/30/2006 Brewerytown Homestart PHDC H 11 1728 N. 28th St. Brewerytown Homestart PHDC H 4 1343 N. 28th St. Carroll Park Rehab PNHS H 7 1342 N. 59th St. Home in Belmont Friends Rehab Program H 9 4031 Ogden St. Homeownership Rehabilitation Program Various H 29 Various Parkside I Community Ventures/Parkside Assn. H 19 5152 Parkside Ave. Parkside II Community Ventures/Parkside Assn. H 7 5230 Jefferson St. Mole St. (HRP) UCH/YouthBuild H 4 1145 Mole St. South Lehigh Homestart PHDC H 10 2302 W. Cumberland St. Southwest Renewal (HRP) PHDC H 9 2129 S. Cecil St. | Woodcrest Housing | PCAH | SN | 11 | 103 N. 57th St. |
| Karen Donnally Townhouses WCRP SIN 32 318 Diamond St. Subtotal 686 Projects Completed FY ending 6/30/2006 Brewerytown Homestart PHDC H 11 1728 N. 28th St. Brewerytown Homestart PHDC H 4 1343 N. 28th St. Carroll Park Rehab PNHS H 7 1342 N. 59th St. Home in Belmont Friends Rehab Program H 9 4031 Ogden St. Homeownership Rehabilitation Program Various H 29 Various Parkside I Community Ventures/Parkside Assn. H 19 5152 Parkside Ave. Parkside II Community Ventures/Parkside Assn. H 7 5230 Jefferson St. Mole St. (HRP) UCH/YouthBuild H 4 1145 Mole St. South Lehigh Homestart PHDC H 10 2302 W. Cumberland St. Southwest Renewal (HRP) PHDC H 9 2129 S. Cecil St. Center Park III Jewish Federation R 39 1901 Red Lion Road Coral St. Arts House NKCDC R 27 2444 Coral St. Neumann North Senior Dale Corp. R 67 1729 Frankford Ave. Neumann Senior Housing NCC Neumann Senior Corp. R 70 1741 Frankford Ave. Neumann Senior Housing NCC Neumann Senior Corp. R 60 6950 Germantown Ave. Simpson Senior Housing Simpson Senior Services, Inc. R 40 1011 Green St. Vernon House Pennrose Properties R 68 1719 N. 33rd St. | Monument Mews | 1260 Housing Development Corp. | SN | 60 | 4300 Monument Ave. |
| Projects Completed FY ending 6/30/2006 Brewerytown Homestart PHDC H 11 1728 N. 28th St. Brewerytown Homestart PHDC H 4 1343 N. 28th St. Carroll Park Rehab PNHS H 7 1342 N. 59th St. Home in Belmont Friends Rehab Program H 9 4031 Ogden St. Homeownership Rehabilitation Program Various H 29 Various Parkside I Community Ventures/Parkside Assn. H 19 5152 Parkside Ave. Parkside II Community Ventures/Parkside Assn. H 7 5230 Jefferson St. Mole St. (HRP) UCH/YouthBuild H 4 1145 Mole St. South Lehigh Homestart PHDC H 10 2302 W. Cumberland St. Southwest Renewal (HRP) PHDC H 9 2129 S. Cecil St. Center Park III Jewish Federation R 39 1901 Red Lion Road Coral St. Arts House NKCDC R 27 2444 Coral St. Neumann North Senior Dale Corp. R 67 1729 Frankford Ave. Neumann Senior Housing NCC Neumann Senior Corp. R 60 6950 Germantown Ave. Simpson Senior Housing Simpson Senior Services, Inc. R 40 1011 Green St. Vernon House Pennrose Properties R 68 1719 N. 33rd St. Gaudenzia-Tioga Arms Gaudenzia House SN 30 1828 W. Tioga St. | Casa Nueva Vida | ActionAIDS | SN | 12 | 2629 N. 6th St. |
| Projects Completed FY ending 6/30/2006 Brewerytown Homestart PHDC H 11 1728 N. 28th St. Brewerytown Homestart PHDC H 4 1343 N. 28th St. Carroll Park Rehab PNHS H 7 1342 N. 59th St. Home in Belmont Friends Rehab Program H 9 4031 Ogden St. Homeownership Rehabilitation Program Various H 29 Various Parkside I Community Ventures/Parkside Assn. H 19 5152 Parkside Ave. Parkside II Community Ventures/Parkside Assn. H 7 5230 Jefferson St. Mole St. (HRP) UCH/YouthBuild H 4 1145 Mole St. South Lehigh Homestart PHDC H 10 2302 W. Cumberland St. Southwest Renewal (HRP) PHDC H 9 2129 S. Cecil St. Center Park III Jewish Federation R 39 1901 Red Lion Road Coral St. Arts House NKCDC R 27 2444 Coral St. Neumann North Senior Dale Corp. R 67 1729 Frankford Ave. Neumann Senior Housing NCC Neumann Senior Corp. R 60 6950 Germantown Ave. Simpson Senior Housing Simpson Senior Services, Inc. R 40 1011 Green St. Vernon House Pennrose Properties R 68 1719 N. 33rd St. Gaudenzia-Tioga Arms Gaudenzia House SN 30 1828 W. Tioga St. | Karen Donnally Townhouses | WCRP | SN | 32 | 318 Diamond St. |
| Brewerytown Homestart PHDC H 11 1728 N. 28th St. Brewerytown Homestart PHDC H 4 1343 N. 28th St. Carroll Park Rehab PNHS H 7 1342 N. 59th St. Home in Belmont Friends Rehab Program H 9 4031 Ogden St. Homeownership Rehabilitation Program Various H 29 Various Parkside I Community Ventures/Parkside Assn. H 19 5152 Parkside Ave. Parkside II Community Ventures/Parkside Assn. H 7 5230 Jefferson St. Mole St. (HRP) UCH/YouthBuild H 4 1145 Mole St. South Lehigh Homestart PHDC H 10 2302 W. Cumberland St. Southwest Renewal (HRP) PHDC H 9 2129 S. Cecil St. Center Park III Jewish Federation R 39 1901 Red Lion Road Coral St. Arts House NKCDC R 27 2444 Coral St. Neumann North Senior Dale Corp. R 67 1729 Frankford Ave. Neumann Senior Housing NCC Neumann Senior Corp. R 70 1741 Frankford Ave. New Courtland 202 Germantown Homes Corp. R 60 6950 Germantown Ave. Simpson Senior Housing Simpson Senior Services, Inc. R 40 1011 Green St. Vernon House Pennrose Properties R 68 1719 N. 33rd St. Gaudenzia-Tioga Arms Gaudenzia House SN 30 1828 W. Tioga St. | | | Subtotal | 686 | |
| Brewerytown Homestart PHDC H 4 1343 N. 28th St. Carroll Park Rehab PNHS H 7 1342 N. 59th St. Home in Belmont Friends Rehab Program H 9 4031 Ogden St. Homeownership Rehabilitation Program Various H 29 Various Parkside I Community Ventures/Parkside Assn. H 19 5152 Parkside Ave. Parkside II Community Ventures/Parkside Assn. H 7 5230 Jefferson St. Mole St. (HRP) UCH/YouthBuild H 4 1145 Mole St. South Lehigh Homestart PHDC H 10 2302 W. Cumberland St. Southwest Renewal (HRP) PHDC H 9 2129 S. Cecil St. Center Park III Jewish Federation R 39 1901 Red Lion Road Coral St. Arts House NKCDC R 27 2444 Coral St. Neumann North Senior Dale Corp. R 67 1729 Frankford Ave. Neumann Senior Housing NCC Neumann Senior Corp. R 70 1741 Frankford Ave. New Courtland 202 Germantown Homes Corp. R 60 6950 Germantown Ave. Simpson Senior Housing Simpson Senior Services, Inc. R 40 1011 Green St. Vernon House Pennrose Properties R 68 1719 N. 33rd St. Gaudenzia-Tioga Arms Gaudenzia House SN 30 1828 W. Tioga St. | Projects Completed FY ending 6/30/2006 | | | | |
| Carroll Park Rehab PNHS H 7 1342 N. 59th St. Home in Belmont Friends Rehab Program H 9 4031 Ogden St. Homeownership Rehabilitation Program Various H 29 Various Parkside I Community Ventures/Parkside Assn. H 19 5152 Parkside Ave. Parkside II Community Ventures/Parkside Assn. H 7 5230 Jefferson St. Mole St. (HRP) UCH/YouthBuild H 4 1145 Mole St. South Lehigh Homestart PHDC H 10 2302 W. Cumberland St. Southwest Renewal (HRP) PHDC H 9 2129 S. Cecil St. Center Park III Jewish Federation R 39 1901 Red Lion Road Coral St. Arts House NKCDC R 27 2444 Coral St. Neumann North Senior Dale Corp. R 67 1729 Frankford Ave. Neumann Senior Housing NCC Neumann Senior Corp. R 70 1741 Frankford Ave. New Courtland 202 Germantown Homes Corp. R 60 6950 Germantown Ave. Simpson Senior Housing Simpson Senior Services, Inc. R 40 1011 Green St. Vernon House Pennrose Properties R 68 1719 N. 33rd St. Gaudenzia-Tioga Arms Gaudenzia House SN 30 1828 W. Tioga St. | Brewerytown Homestart | PHDC | Н | 11 | 1728 N. 28th St. |
| Home in Belmont Friends Rehab Program H 9 4031 Ogden St. Homeownership Rehabilitation Program Various H 29 Various Parkside I Community Ventures/Parkside Assn. H 19 5152 Parkside Ave. Parkside II Community Ventures/Parkside Assn. H 7 5230 Jefferson St. Mole St. (HRP) UCH/YouthBuild H 4 1145 Mole St. South Lehigh Homestart PHDC H 10 2302 W. Cumberland St. Southwest Renewal (HRP) PHDC H 9 2129 S. Cecil St. Center Park III Jewish Federation R 39 1901 Red Lion Road Coral St. Arts House NKCDC R 27 2444 Coral St. Neumann North Senior Dale Corp. R 67 1729 Frankford Ave. Neumann Senior Housing NCC Neumann Senior Corp. R 70 1741 Frankford Ave. New Courtland 202 Germantown Homes Corp. R 60 6950 Germantown Ave. Simpson Senior Housing Simpson Senior Services, Inc. R 40 1011 Green St. Vernon House Pennrose Properties R 68 1719 N. 33rd St. Gaudenzia-Tioga Arms Gaudenzia House SN 30 1828 W. Tioga St. | Brewerytown Homestart | PHDC | Н | 4 | 1343 N. 28th St. |
| Homeownership Rehabilitation Program Various Parkside I Community Ventures/Parkside Assn. H 19 5152 Parkside Ave. Parkside II Community Ventures/Parkside Assn. H 7 5230 Jefferson St. Mole St. (HRP) UCH/YouthBuild H 4 1145 Mole St. South Lehigh Homestart PHDC H 10 2302 W. Cumberland St. Southwest Renewal (HRP) PHDC H 9 2129 S. Cecil St. Center Park III Jewish Federation R 39 1901 Red Lion Road Coral St. Arts House NKCDC R 27 2444 Coral St. Neumann North Senior Dale Corp. R 67 1729 Frankford Ave. Neumann Senior Housing NCC Neumann Senior Corp. R 60 6950 Germantown Ave. Simpson Senior Housing Simpson Senior Services, Inc. R 68 1719 N. 33rd St. Gaudenzia-Tioga Arms Gaudenzia House SN 30 1828 W. Tioga St. | Carroll Park Rehab | PNHS | Н | 7 | 1342 N. 59th St. |
| Parkside I Community Ventures/Parkside Assn. H 19 5152 Parkside Ave. Parkside II Community Ventures/Parkside Assn. H 7 5230 Jefferson St. Mole St. (HRP) UCH/YouthBuild H 4 1145 Mole St. South Lehigh Homestart PHDC H 10 2302 W. Cumberland St. Southwest Renewal (HRP) PHDC H 9 2129 S. Cecil St. Center Park III Jewish Federation R 39 1901 Red Lion Road Coral St. Arts House NKCDC R 27 2444 Coral St. Neumann North Senior Dale Corp. R 67 1729 Frankford Ave. Neumann Senior Housing NCC Neumann Senior Corp. R 70 1741 Frankford Ave. New Courtland 202 Germantown Homes Corp. R 60 6950 Germantown Ave. Simpson Senior Housing Simpson Senior Services, Inc. R 40 1011 Green St. Vernon House Pennrose Properties R 68 1719 N. 33rd St. Gaudenzia-Tioga Arms Gaudenzia House SN 30 1828 W. Tioga St. | Home in Belmont | Friends Rehab Program | Н | 9 | 4031 Ogden St. |
| Parkside II Community Ventures/Parkside Assn. H 7 5230 Jefferson St. Mole St. (HRP) UCH/YouthBuild H 4 1145 Mole St. South Lehigh Homestart PHDC H 10 2302 W. Cumberland St. Southwest Renewal (HRP) PHDC H 9 2129 S. Cecil St. Center Park III Jewish Federation R 39 1901 Red Lion Road Coral St. Arts House NKCDC R 27 2444 Coral St. Neumann North Senior Dale Corp. R 67 1729 Frankford Ave. Neumann Senior Housing NCC Neumann Senior Corp. R 70 1741 Frankford Ave. New Courtland 202 Germantown Homes Corp. R 60 6950 Germantown Ave. Simpson Senior Housing Simpson Senior Services, Inc. R 40 1011 Green St. Vernon House Pennrose Properties R 68 1719 N. 33rd St. Gaudenzia-Tioga Arms Gaudenzia House SN 30 1828 W. Tioga St. | Homeownership Rehabilitation Program | Various | Н | 29 | Various |
| Mole St. (HRP) UCH/YouthBuild H 4 1145 Mole St. South Lehigh Homestart PHDC H 10 2302 W. Cumberland St. Southwest Renewal (HRP) PHDC H 9 2129 S. Cecil St. Center Park III Jewish Federation R 39 1901 Red Lion Road Coral St. Arts House NKCDC R 27 2444 Coral St. Neumann North Senior Dale Corp. R 67 1729 Frankford Ave. Neumann Senior Housing NCC Neumann Senior Corp. R 70 1741 Frankford Ave. New Courtland 202 Germantown Homes Corp. R 60 6950 Germantown Ave. Simpson Senior Housing Simpson Senior Services, Inc. R 68 1719 N. 33rd St. Gaudenzia-Tioga Arms Gaudenzia House SN 30 1828 W. Tioga St. | Parkside I | Community Ventures/Parkside Assn. | Н | 19 | 5152 Parkside Ave. |
| South Lehigh Homestart PHDC H 10 2302 W. Cumberland St. Southwest Renewal (HRP) PHDC H 9 2129 S. Cecil St. Center Park III Jewish Federation R 39 1901 Red Lion Road Coral St. Arts House NKCDC R 27 2444 Coral St. Neumann North Senior Dale Corp. R 67 1729 Frankford Ave. Neumann Senior Housing NCC Neumann Senior Corp. R 70 1741 Frankford Ave. New Courtland 202 Germantown Homes Corp. R 60 6950 Germantown Ave. Simpson Senior Housing Simpson Senior Services, Inc. R 40 1011 Green St. Vernon House Pennrose Properties R 68 1719 N. 33rd St. Gaudenzia-Tioga Arms Gaudenzia House SN 30 1828 W. Tioga St. | Parkside II | Community Ventures/Parkside Assn. | Н | 7 | 5230 Jefferson St. |
| Southwest Renewal (HRP) PHDC H 9 2129 S. Cecil St. Center Park III Jewish Federation R 39 1901 Red Lion Road Coral St. Arts House NKCDC R 27 2444 Coral St. Neumann North Senior Dale Corp. R 67 1729 Frankford Ave. Neumann Senior Housing NCC Neumann Senior Corp. R 70 1741 Frankford Ave. New Courtland 202 Germantown Homes Corp. R 60 6950 Germantown Ave. Simpson Senior Housing Simpson Senior Services, Inc. R 40 1011 Green St. Vernon House Pennrose Properties R 68 1719 N. 33rd St. Gaudenzia-Tioga Arms Gaudenzia House SN 30 1828 W. Tioga St. | Mole St. (HRP) | UCH/YouthBuild | Н | 4 | 1145 Mole St. |
| Center Park IIIJewish FederationR391901 Red Lion RoadCoral St. Arts HouseNKCDCR272444 Coral St.Neumann North SeniorDale Corp.R671729 Frankford Ave.Neumann Senior HousingNCC Neumann Senior Corp.R701741 Frankford Ave.New Courtland 202Germantown Homes Corp.R606950 Germantown Ave.Simpson Senior HousingSimpson Senior Services, Inc.R401011 Green St.Vernon HousePennrose PropertiesR681719 N. 33rd St.Gaudenzia-Tioga ArmsGaudenzia HouseSN301828 W. Tioga St. | South Lehigh Homestart | PHDC | Н | 10 | 2302 W. Cumberland St. |
| Coral St. Arts House NKCDC R 27 2444 Coral St. Neumann North Senior Dale Corp. R 67 1729 Frankford Ave. Neumann Senior Housing NCC Neumann Senior Corp. R 70 1741 Frankford Ave. New Courtland 202 Germantown Homes Corp. R 60 6950 Germantown Ave. Simpson Senior Housing Simpson Senior Services, Inc. R 40 1011 Green St. Vernon House Pennrose Properties R 68 1719 N. 33rd St. Gaudenzia-Tioga Arms Gaudenzia House SN 30 1828 W. Tioga St. | Southwest Renewal (HRP) | PHDC | Н | 9 | 2129 S. Cecil St. |
| Neumann North SeniorDale Corp.R671729 Frankford Ave.Neumann Senior HousingNCC Neumann Senior Corp.R701741 Frankford Ave.New Courtland 202Germantown Homes Corp.R606950 Germantown Ave.Simpson Senior HousingSimpson Senior Services, Inc.R401011 Green St.Vernon HousePennrose PropertiesR681719 N. 33rd St.Gaudenzia-Tioga ArmsGaudenzia HouseSN301828 W. Tioga St. | Center Park III | Jewish Federation | R | 39 | 1901 Red Lion Road |
| Neumann Senior HousingNCC Neumann Senior Corp.R701741 Frankford Ave.New Courtland 202Germantown Homes Corp.R606950 Germantown Ave.Simpson Senior HousingSimpson Senior Services, Inc.R401011 Green St.Vernon HousePennrose PropertiesR681719 N. 33rd St.Gaudenzia-Tioga ArmsGaudenzia HouseSN301828 W. Tioga St. | Coral St. Arts House | NKCDC | R | 27 | 2444 Coral St. |
| New Courtland 202Germantown Homes Corp.R606950 Germantown Ave.Simpson Senior HousingSimpson Senior Services, Inc.R401011 Green St.Vernon HousePennrose PropertiesR681719 N. 33rd St.Gaudenzia-Tioga ArmsGaudenzia HouseSN301828 W. Tioga St. | Neumann North Senior | Dale Corp. | R | 67 | 1729 Frankford Ave. |
| Simpson Senior HousingSimpson Senior Services, Inc.R401011 Green St.Vernon HousePennrose PropertiesR681719 N. 33rd St.Gaudenzia-Tioga ArmsGaudenzia HouseSN301828 W. Tioga St. | Neumann Senior Housing | NCC Neumann Senior Corp. | R | 70 | 1741 Frankford Ave. |
| Vernon House Pennrose Properties R 68 1719 N. 33rd St. Gaudenzia-Tioga Arms Gaudenzia House SN 30 1828 W. Tioga St. | New Courtland 202 | Germantown Homes Corp. | R | 60 | 6950 Germantown Ave. |
| Gaudenzia-Tioga Arms Gaudenzia House SN 30 1828 W. Tioga St. | Simpson Senior Housing | Simpson Senior Services, Inc. | R | 40 | 1011 Green St. |
| | Vernon House | Pennrose Properties | R | 68 | 1719 N. 33rd St. |
| Imani Homes IV PEC CDC SN 8 4009 Green St. | Gaudenzia-Tioga Arms | Gaudenzia House | SN | 30 | 1828 W. Tioga St. |
| | Imani Homes IV | PEC CDC | SN | 8 | 4009 Green St. |

Table 18: DHCD Affordable Housing Production, July 1, 2000-Present

| VERP SN 12 2742 Mascher St. | Project Name | Developer(s) | Туре | Units | Location |
|---|---|--------------------------------|----------|-------|------------------------|
| Subtotal 546 | Iris Nydia Brown Townhouses | WCRP | SN | 12 | 2742 Mascher St. |
| Projects Completed FY ending 6/30/2007 | Respite II | CATCH, Inc. | SN | 16 | 1208 S. 15th St. |
| Montana St. Mt. Airy USA H 11 251 E. Montana St. Reinhard St. RHD H 15 4702 Reinhard St. Cecil B. Moore Homeownership Zone III-1 HERB H 64 1524 N. 20th St. New Kensington Homeownership NKCDC H 8 2045 Dauphin St. Homeownership Rehabilitation Program Various H 53 Various Pradera II APM H 53 Various Commons at Point Breeze UCH R 55 1621 Ellsworth St. Contage/New Courtland 811 Germantown Homes Corp. R 18 6950 Germantown Ave. Sharswood II Michaels Development Corp. R 60 1460 N. 21st St. Phillip Murray House Phillip Murray 202 R 70 6300 Old York Road Ussquehanna Village Community Ventures R 50 1421 W. Susquehanna Yorktown CDC R 37 1300 W. Jefferson Cloisters III PEC CDC R/Sh 11 3844 Haverford Ave. | | | Subtotal | 546 | |
| Reinhard St. RHD H 15 4702 Reinhard St. Cecil B. Moore Homeownership Zone III-1 HERB H 64 1524 N. 20th St. New Kensington Homeownership NKCDC H 8 2045 Dauphin St. Homeownership Rehabilitation Program Various H 53 Various Pradera II APM H 53 1726 N. 7th St. Commons at Point Breeze UCH R 55 1621 Ellsworth St. Cottage/New Courtland 811 Germantown Homes Corp. R 18 6959 Germantown Ave. Sharswood II Michaels Development Corp. R 60 1460 N. 21st St. Phillip Murray House Phillip Murray 202 R 70 6300 Old York Road Susquehanna Village Community Ventures R 50 1421 W. Susquehanna Vorktown Arms II Yorktown CDC R 37 1300 W.Jefferson Cloisters III PEC CDC R/SN 50 3900 Haverford Ave. Inglis Gardens 811 Inglis House SN 15 | Projects Completed FY ending 6/30/2007 | | | | |
| Cecil B. Moore Homeownership Zone III-1 HERB H 64 1524 N. 20th St. New Kensington Homeownership NKCDC H 8 2045 Dauphin St. Homeownership Rehabilitation Program Various H 53 Various Pradera II APM H 53 1726 N. 7th St. Commons at Point Breeze UCH R 55 1621 Elisworth St. Cottage/New Courtland 811 Germantown Homes Corp. R 18 6950 Germantown Ave. Sharswood II Michaels Development Corp. R 60 1460 N. 21st St. Phillip Murray House Phillip Murray 202 R 70 6300 Old York Road Susquehanna Village Community Ventures R 50 1421 W. Susquehanna Yorktown Arms II Yorktown CDC R 37 1300 W. Jefferson Cloisters III PEC CDC R/SN 50 3900 Haverford Ave. Imani Homes V PEC CDC SN 11 3844 Haverford Ave. Inglis Gardens 811 Inglis House SN 15 </td <td>Montana St.</td> <td>Mt. Airy USA</td> <td>Н</td> <td>11</td> <td>251 E. Montana St.</td> | Montana St. | Mt. Airy USA | Н | 11 | 251 E. Montana St. |
| New Kensington Homeownership NKCDC H 8 2045 Dauphin St. Homeownership Rehabilitation Program Various H 53 Various Pradera II APM H 53 1726 N. 7th St. Commons at Point Breeze UCH R 55 1621 Ellsworth St. Cottage/New Courtland 811 Germantown Homes Corp. R 18 6950 Germantown Ave. Sharswood II Michaels Development Corp. R 60 1460 N. 21st St. Phillip Murray House Phillip Murray 202 R 70 6300 Old York Road Susquehanna Village Community Ventures R 50 1421 W. Susquehanna Yorktown Arms II Yorktown CDC R 37 1300 W. Jefferson Cloisters III PEC CDC R/SN 50 3900 Haverford Ave. Imani Homes V PEC CDC SN 11 3844 Haverford Ave. Inglis Gardens 811 Inglis House SN 15 1200 E.Washington Lane Mantua 812 1260 Housing Development Corp. SN | Reinhard St. | RHD | Н | 15 | 4702 Reinhard St. |
| Homeownership Rehabilitation Program Various H 53 Various Various Fradera I APM H 53 1726 N. 7th St. | Cecil B. Moore Homeownership Zone III-1 | HERB | Н | 64 | 1524 N. 20th St. |
| Pradera II APM H 53 1726 N. 7th St. Commons at Point Breeze UCH R 55 1621 Ellsworth St. Cottage/New Courtland 811 Germantown Homes Corp. R 18 6950 Germantown Ave. Sharswood II Michaels Development Corp. R 60 1460 N. 21st St. Phillip Murray House Phillip Murray 202 R 70 6300 Old York Road Susquehanna Village Community Ventures R 50 1421 W. Susquehanna Yorktown Arms II Yorktown CDC R 37 1300 W. Jefferson Cloisters III PEC CDC R/Sn 50 3900 Haverford Ave. Imani Homes V PEC CDC SN 11 3844 Haverford Ave. Inglis Gardens 811 Inglis House SN 15 1200 EWashington Lane Mantua 811 1260 Housing Development Corp. SN 10 3613 Fairmount Ave. Keystone House repairs Keystone Hospice SN 10 3613 Fairmount Ave. Keystone Housing ACHIEVEability SN | New Kensington Homeownership | NKCDC | Н | 8 | 2045 Dauphin St. |
| Commons at Point Breeze UCH R 55 1621 Ellsworth St. Cottage/New Courtland 811 Germantown Homes Corp. R 18 6950 Germantown Ave. Sharswood II Michaels Development Corp. R 60 1460 N. 21st St. Phillip Murray House Phillip Murray 202 R 70 6300 Old York Road Susquehanna Village Community Ventures R 50 1421 W. Susquehanna Yorktown Arms II Yorktown CDC R 37 1300 W. Jefferson Cloisters III PEC CDC R/SN 50 3900 Haverford Ave. Inglis Gardens 811 Inglis House SN 11 3844 Haverford Ave. Inglis Gardens 811 Inglis House SN 15 1200 E.Washington Lane Mantua 811 1260 Housing Development Corp. SN 10 3613 Fairmount Ave. Keystone House repairs Keystone Hospice SN repairs Cecil Housing ACHIEVEability SN 11 5936 Summer St. Powelton Heights 1260 Housing Development Corp. S | Homeownership Rehabilitation Program | Various | Н | 53 | Various |
| Cottage/New Courtland 811 Germantown Homes Corp. R 18 6950 Germantown Ave. Sharswood II Michaels Development Corp. R 60 1460 N. 21st St. Phillip Murray House Phillip Murray 202 R 70 6300 Old York Road Susquehanna Village Community Ventures R 50 1421 W. Susquehanna Yorktown Arms II Yorktown CDC R 37 1300 W. Jefferson Cloisters III PEC CDC R/SN 50 3900 Haverford Ave. Imani Homes V PEC CDC SN 11 3844 Haverford Ave. Inglis Gardens 811 Inglis House SN 15 1200 E.Washington Lane Mantua 811 1260 Housing Development Corp. SN 10 3613 Fairmount Ave. Keystone House repairs Keystone Hospice SN repairs Cecil Housing ACHIEVEability SN 11 5936 Summer St. Powelton Heights 1260 Housing Development Corp. SN 48 4113 Warrant St. Subtotal 639 P | Pradera II | APM | Н | 53 | 1726 N. 7th St. |
| Sharswood II Michaels Development Corp. R 60 1460 N. 21st St. Phillip Murray House Phillip Murray 202 R 70 6300 Old York Road Susquehanna Village Community Ventures R 50 1421 W. Susquehanna Yorktown Arms II Yorktown CDC R 37 1300 W. Jefferson Cloisters III PEC CDC R/SN 50 3900 Haverford Ave. Imani Homes V PEC CDC SN 11 3844 Haverford Ave. Inglis Gardens 811 Inglis House SN 15 1200 E.Washington Lane Mantua 811 1260 Housing Development Corp. SN 10 3613 Fairmount Ave. Keystone House repairs Keystone Hospice SN 10 3613 Fairmount Ave. Keystone House repairs Keystone Housing Development Corp. SN 11 5936 Summer St. Cecil Housing ACHIEVEability SN 11 5936 Summer St. Projects Completed FY ending 6/30/2008 ACHIEVEability H 9 2312 Cross St. Dewey Housing ACHI | Commons at Point Breeze | UCH | R | 55 | 1621 Ellsworth St. |
| Phillip Murray House Phillip Murray 202 R 70 6300 Old York Road | Cottage/New Courtland 811 | Germantown Homes Corp. | R | 18 | 6950 Germantown Ave. |
| Susquehanna Village Community Ventures R 50 1421 W. Susquehanna Yorktown Arms II Yorktown CDC R 37 1300 W. Jefferson Cloisters III PEC CDC R/SN 50 3900 Haverford Ave. Imani Homes V PEC CDC SN 11 3844 Haverford Ave. Inglis Gardens 811 Inglis House SN 15 1200 E.Washington Lane Mantua 811 1260 Housing Development Corp. SN 10 3613 Fairmount Ave. Keystone House repairs Keystone Hospice SN repairs Cecil Housing ACHIEVEability SN 11 5936 Summer St. Powelton Heights 1260 Housing Development Corp. SN 48 4113 Warrant St. Subtotal 639 Projects Completed FY ending 6/30/2008 Cross-Greenwich Homeownership UCH H 9 2312 Cross St. Dewey Housing ACHIEVEability H 10 217 N. Peach St. Homeownership Rehabilitation Program Various H 14 Various Brewerytown Homestart PHDC H 5 3018 Redner St. St. Elizabeth's V Project HOME H 15 1930 N. 23rd St. Ludlow VI PHA H 54 1504 N. 8th St. St. John Neumann Sr. Housing Catholic Social Services R 75 2600 Moore St. Casa Farnese Repairs Casa Farnase R 288 1300 Lombard St. Angela Court II St. Ignatius R 54 4,400 Fairmount Ave. Reunification House Impact Services Corp. R 2 190 W. Allegheny Ave. Project Restoration Women of Excellence SN 14 2848 N. 9th St. | Sharswood II | Michaels Development Corp. | R | 60 | 1460 N. 21st St. |
| Yorktown Arms II Yorktown CDC R 37 1300 W. Jefferson Cloisters III PEC CDC R/SN 50 3900 Haverford Ave. Imani Homes V PEC CDC SN 11 3844 Haverford Ave. Inglis Gardens 811 Inglis House SN 15 1200 E.Washington Lane Mantua 811 1260 Housing Development Corp. SN 10 3613 Fairmount Ave. Keystone Hospice SN repairs Cecil Housing ACHIEVEability SN 11 5936 Summer St. Powelton Heights 1260 Housing Development Corp. SN 48 4113 Warrant St. Subtotal 639 Projects Completed FY ending 6/30/2008 Cross-Greenwich Homeownership UCH H 9 2312 Cross St. Dewey Housing ACHIEVEability H 10 217 N. Peach St. Homeownership Rehabilitation Program Various H 14 Various Brewerytown Homestart PHDC H 5 3018 Redner St. <t< td=""><td>Phillip Murray House</td><td>Phillip Murray 202</td><td>R</td><td>70</td><td>6300 Old York Road</td></t<> | Phillip Murray House | Phillip Murray 202 | R | 70 | 6300 Old York Road |
| Cloisters III PEC CDC R/SN 50 3900 Haverford Ave. Imani Homes V PEC CDC SN 11 3844 Haverford Ave. Inglis Gardens 811 Inglis House SN 15 1200 E.Washington Lane Mantua 811 1260 Housing Development Corp. SN 10 3613 Fairmount Ave. Keystone House repairs Keystone Hospice SN repairs Cecil Housing ACHIEVEability SN 11 5936 Summer St. Powelton Heights 1260 Housing Development Corp. SN 48 4113 Warrant St. Subtotal 639 Projects Completed FY ending 6/30/2008 Cross-Greenwich Homeownership UCH H 9 2312 Cross St. Dewey Housing ACHIEVEability H 10 217 N. Peach St. Homeownership Rehabilitation Program Various H 14 Various Brewerytown Homestart PHDC H 5 3018 Redner St. St. Elizabeth's V Project HOME H 15 1930 N. 23rd St. Ludlow VI PHA H 54 1504 N. 8th St. St. John Neumann Sr. Housing Catholic Social Services R 75 2600 Moore St. Casa Farnase Repairs Casa Farnase R 288 1300 Lombard St. Angela Court II St. Ignatius R 54 4,400 Fairmount Ave. Reunification House Impact Services Corp. R 2 190 W. Allegheny Ave. Project Restoration Women of Excellence SN 14 2848 N. 9th St. | Susquehanna Village | Community Ventures | R | 50 | 1421 W. Susquehanna |
| Imani Homes V PEC CDC SN 11 3844 Haverford Ave. Inglis Gardens 811 Inglis House SN 15 1200 E.Washington Lane Mantua 811 1260 Housing Development Corp. SN 10 3613 Fairmount Ave. Keystone House repairs Keystone Hospice SN repairs Cecil Housing ACHIEVEability SN 11 5936 Summer St. Powelton Heights 1260 Housing Development Corp. SN 48 4113 Warrant St. Subtotal 639 Projects Completed FY ending 6/30/2008 Cross-Greenwich Homeownership UCH H 9 2312 Cross St. Dewey Housing ACHIEVEability H 10 217 N. Peach St. Homeownership Rehabilitation Program Various H 14 Various Brewerytown Homestart PHDC H 5 3018 Redner St. St. Elizabeth's V Project HOME H 15 1930 N. 23rd St. Ludlow VI PHA H 54 1504 N. 8th St. St. John Neumann Sr. Housing Catholic Social Services R 75 2600 Moore St. Casa Farnase Repairs Casa Farnase R 288 1300 Lombard St. Angela Court II St. Ignatius R 54 4,400 Fairmount Ave. Reunification House Impact Services Corp. R 2 190 W. Allegheny Ave. Project Restoration Women of Excellence SN 14 2848 N. 9th St. | Yorktown Arms II | Yorktown CDC | R | 37 | 1300 W. Jefferson |
| Inglis Gardens 811 Inglis House SN 15 1200 E.Washington Lane Mantua 811 1260 Housing Development Corp. SN 10 3613 Fairmount Ave. Keystone House repairs Keystone Hospice SN repairs Cecil Housing ACHIEVEability SN 11 5936 Summer St. Powelton Heights 1260 Housing Development Corp. SN 48 4113 Warrant St. Subtotal 639 Projects Completed FY ending 6/30/2008 Cross-Greenwich Homeownership UCH H 9 2312 Cross St. Dewey Housing ACHIEVEability H 10 217 N. Peach St. Homeownership Rehabilitation Program Various H 14 Various Brewerytown Homestart PHDC H 5 3018 Redner St. St. Elizabeth's V Project HOME H 15 1930 N. 23rd St. Ludlow VI PHA H 54 1504 N. 8th St. St. John Neumann Sr. Housing Catholic Social Services R 75 2600 Moore St. Casa Farnese Repairs Casa Farnase R 288 1300 Lombard St. Angela Court II St. Ignatius R 54 4,400 Fairmount Ave. Reunification House Impact Services Corp. R 2 190 W. Allegheny Ave. Project Restoration Women of Excellence SN 14 2848 N. 9th St. | Cloisters III | PEC CDC | R/SN | 50 | 3900 Haverford Ave. |
| Mantua 811 1260 Housing Development Corp. SN 10 3613 Fairmount Ave. Keystone House repairs Keystone Hospice SN repairs Cecil Housing ACHIEVEability SN 11 5936 Summer St. Powelton Heights 1260 Housing Development Corp. SN 48 4113 Warrant St. Subtotal 639 Projects Completed FY ending 6/30/2008 Cross-Greenwich Homeownership UCH H 9 2312 Cross St. Dewey Housing ACHIEVEability H 10 217 N. Peach St. Homeownership Rehabilitation Program Various H 14 Various Brewerytown Homestart PHDC H 5 3018 Redner St. St. Elizabeth's V Project HOME H 15 1930 N. 23rd St. Ludlow VI PHA H 54 1504 N. 8th St. St. John Neumann Sr. Housing Catholic Social Services R 75 2600 Moore St. Casa Farnese Repairs Casa Farnase R 288 1300 Lombard St. Angela Court II St. Ignatius R 54 4,400 Fairmount Ave. Reunification House Impact Services Corp. R 2 190 W. Allegheny Ave. Project Restoration Women of Excellence SN 14 2848 N. 9th St. | Imani Homes V | PEC CDC | SN | 11 | 3844 Haverford Ave. |
| Keystone House repairsKeystone HospiceSN repairsCecil HousingACHIEVEabilitySN 115936 Summer St.Powelton Heights1260 Housing Development Corp.SN 484113 Warrant St.Subtotal 639Projects Completed FY ending 6/30/2008Cross-Greenwich HomeownershipUCHH 92312 Cross St.Dewey HousingACHIEVEabilityH 10217 N. Peach St.Homeownership Rehabilitation ProgramVariousH 14VariousBrewerytown HomestartPHDCH 53018 Redner St.St. Elizabeth's VProject HOMEH 151930 N. 23rd St.Ludlow VIPHAH 541504 N. 8th St.St. John Neumann Sr. HousingCatholic Social ServicesR 752600 Moore St.Casa Farnese RepairsCasa FarnaseR 2881300 Lombard St.Angela Court IISt. IgnatiusR 544,400 Fairmount Ave.Reunification HouseImpact Services Corp.R 2190 W. Allegheny Ave.Project RestorationWomen of ExcellenceSN 142848 N. 9th St. | Inglis Gardens 811 | Inglis House | SN | 15 | 1200 E.Washington Lane |
| Cecil Housing ACHIEVEability SN 11 5936 Summer St. Powelton Heights 1260 Housing Development Corp. SN 48 4113 Warrant St. Subtotal 639 Projects Completed FY ending 6/30/2008 Cross-Greenwich Homeownership UCH H 9 2312 Cross St. Dewey Housing ACHIEVEability H 10 217 N. Peach St. Homeownership Rehabilitation Program Various H 14 Various Brewerytown Homestart PHDC H 5 3018 Redner St. St. Elizabeth's V Project HOME H 15 1930 N. 23rd St. Ludlow VI PHA H 54 1504 N. 8th St. St. John Neumann Sr. Housing Catholic Social Services R 75 2600 Moore St. Casa Farnese Repairs Casa Farnase R 288 1300 Lombard St. Angela Court II St. Ignatius R 54 4,400 Fairmount Ave. Reunification House Impact Services Corp. R 2 190 W. Allegheny Ave. Project Restoration Women of Excellence SN 14 2848 N. 9th St. | Mantua 811 | 1260 Housing Development Corp. | SN | 10 | 3613 Fairmount Ave. |
| Powelton Heights 1260 Housing Development Corp. SN 48 4113 Warrant St. Subtotal 639 Projects Completed FY ending 6/30/2008 Cross-Greenwich Homeownership UCH H 9 2312 Cross St. Dewey Housing ACHIEVEability H 10 217 N. Peach St. Homeownership Rehabilitation Program Various H 14 Various Brewerytown Homestart PHDC H 5 3018 Redner St. St. Elizabeth's V Project HOME H 15 1930 N. 23rd St. Ludlow VI PHA H 54 1504 N. 8th St. St. John Neumann Sr. Housing Catholic Social Services R 75 2600 Moore St. Casa Farnese Repairs Casa Farnase R 288 1300 Lombard St. Angela Court II St. Ignatius R 54 4,400 Fairmount Ave. Reunification House Impact Services Corp. R 2 190 W. Allegheny Ave. Project Restoration Women of Excellence SN 14 2848 N. 9th St. | Keystone House repairs | Keystone Hospice | SN re | pairs | |
| Projects Completed FY ending 6/30/2008 Cross-Greenwich Homeownership UCH H 9 2312 Cross St. Dewey Housing ACHIEVEability H 10 217 N. Peach St. Homeownership Rehabilitation Program Various H 14 Various Brewerytown Homestart PHDC H 5 3018 Redner St. St. Elizabeth's V Project HOME H 15 1930 N. 23rd St. Ludlow VI PHA H 54 1504 N. 8th St. St. John Neumann Sr. Housing Catholic Social Services R 75 2600 Moore St. Casa Farnese Repairs Casa Farnase R 288 1300 Lombard St. Angela Court II St. Ignatius R 54 4,400 Fairmount Ave. Reunification House Impact Services Corp. R 2 190 W. Allegheny Ave. Project Restoration Women of Excellence SN 14 2848 N. 9th St. | Cecil Housing | ACHIEVEability | SN | 11 | 5936 Summer St. |
| Projects Completed FY ending 6/30/2008 Cross-Greenwich Homeownership UCH H 9 2312 Cross St. Dewey Housing ACHIEVEability H 10 217 N. Peach St. Homeownership Rehabilitation Program Various H 14 Various Brewerytown Homestart PHDC H 5 3018 Redner St. St. Elizabeth's V Project HOME H 15 1930 N. 23rd St. Ludlow VI PHA H 54 1504 N. 8th St. St. John Neumann Sr. Housing Catholic Social Services R 75 2600 Moore St. Casa Farnese Repairs Casa Farnase R 288 1300 Lombard St. Angela Court II St. Ignatius R 54 4,400 Fairmount Ave. Reunification House Impact Services Corp. R 2 190 W. Allegheny Ave. Project Restoration Women of Excellence SN 14 2848 N. 9th St. | Powelton Heights | 1260 Housing Development Corp. | SN | 48 | 4113 Warrant St. |
| Cross-Greenwich Homeownership UCH H 9 2312 Cross St. Dewey Housing ACHIEVEability H 10 217 N. Peach St. Homeownership Rehabilitation Program Various H 14 Various Brewerytown Homestart PHDC H 5 3018 Redner St. St. Elizabeth's V Project HOME H 15 1930 N. 23rd St. Ludlow VI PHA H 54 1504 N. 8th St. St. John Neumann Sr. Housing Catholic Social Services R 75 2600 Moore St. Casa Farnese Repairs Casa Farnase R 288 1300 Lombard St. Angela Court II St. Ignatius R 54 4,400 Fairmount Ave. Reunification House Impact Services Corp. R 2 190 W. Allegheny Ave. Project Restoration Women of Excellence SN 14 2848 N. 9th St. | | | Subtotal | 639 | |
| Dewey Housing ACHIEVEability H 10 217 N. Peach St. Homeownership Rehabilitation Program Various H 14 Various Brewerytown Homestart PHDC H 5 3018 Redner St. St. Elizabeth's V Project HOME H 15 1930 N. 23rd St. Ludlow VI PHA H 54 1504 N. 8th St. St. John Neumann Sr. Housing Catholic Social Services R 75 2600 Moore St. Casa Farnese Repairs Casa Farnase R 288 1300 Lombard St. Angela Court II St. Ignatius R 54 4,400 Fairmount Ave. Reunification House Impact Services Corp. R 2 190 W. Allegheny Ave. Project Restoration Women of Excellence SN 14 2848 N. 9th St. | Projects Completed FY ending 6/30/2008 | | | | |
| Homeownership Rehabilitation Program Various Brewerytown Homestart PHDC H 5 3018 Redner St. St. Elizabeth's V Project HOME H 15 1930 N. 23rd St. Ludlow VI PHA H 54 1504 N. 8th St. St. John Neumann Sr. Housing Catholic Social Services R 75 2600 Moore St. Casa Farnese Repairs Casa Farnase R 288 1300 Lombard St. Angela Court II St. Ignatius R 54 4,400 Fairmount Ave. Reunification House Impact Services Corp. R 2 190 W. Allegheny Ave. Project Restoration Women of Excellence SN 14 2848 N. 9th St. | Cross-Greenwich Homeownership | UCH | Н | 9 | 2312 Cross St. |
| Brewerytown Homestart PHDC H 5 3018 Redner St. St. Elizabeth's V Project HOME H 15 1930 N. 23rd St. Ludlow VI PHA H 54 1504 N. 8th St. St. John Neumann Sr. Housing Catholic Social Services R 75 2600 Moore St. Casa Farnese Repairs Casa Farnase R 288 1300 Lombard St. Angela Court II St. Ignatius R 54 4,400 Fairmount Ave. Reunification House Impact Services Corp. R 2 190 W. Allegheny Ave. Project Restoration Women of Excellence SN 14 2848 N. 9th St. | Dewey Housing | ACHIEVEability | Н | 10 | 217 N. Peach St. |
| St. Elizabeth's V Project HOME H 15 1930 N. 23rd St. Ludlow VI PHA H 54 1504 N. 8th St. St. John Neumann Sr. Housing Catholic Social Services R 75 2600 Moore St. Casa Farnese Repairs Casa Farnase R 288 1300 Lombard St. Angela Court II St. Ignatius R 54 4,400 Fairmount Ave. Reunification House Impact Services Corp. R 2 190 W. Allegheny Ave. Project Restoration Women of Excellence SN 14 2848 N. 9th St. | Homeownership Rehabilitation Program | Various | Н | 14 | Various |
| Ludlow VI PHA H 54 1504 N. 8th St. St. John Neumann Sr. Housing Catholic Social Services R 75 2600 Moore St. Casa Farnese Repairs Casa Farnase R 288 1300 Lombard St. Angela Court II St. Ignatius R 54 4,400 Fairmount Ave. Reunification House Impact Services Corp. R 2 190 W. Allegheny Ave. Project Restoration Women of Excellence SN 14 2848 N. 9th St. | Brewerytown Homestart | PHDC | Н | 5 | 3018 Redner St. |
| St. John Neumann Sr. Housing Catholic Social Services R 75 2600 Moore St. Casa Farnese Repairs Casa Farnase R 288 1300 Lombard St. Angela Court II St. Ignatius R 54 4,400 Fairmount Ave. Reunification House Impact Services Corp. R 2 190 W. Allegheny Ave. Project Restoration Women of Excellence SN 14 2848 N. 9th St. | St. Elizabeth's V | Project HOME | Н | 15 | 1930 N. 23rd St. |
| Casa Farnese Repairs Casa Farnase R 288 1300 Lombard St. Angela Court II St. Ignatius R 54 4,400 Fairmount Ave. Reunification House Impact Services Corp. R 2 190 W. Allegheny Ave. Project Restoration Women of Excellence SN 14 2848 N. 9th St. | Ludlow VI | PHA | Н | 54 | 1504 N. 8th St. |
| Angela Court II St. Ignatius R 54 4,400 Fairmount Ave. Reunification House Impact Services Corp. R 2 190 W. Allegheny Ave. Project Restoration Women of Excellence SN 14 2848 N. 9th St. | St. John Neumann Sr. Housing | Catholic Social Services | R | 75 | 2600 Moore St. |
| Reunification House Impact Services Corp. R 2 190 W. Allegheny Ave. Project Restoration Women of Excellence SN 14 2848 N. 9th St. | Casa Farnese Repairs | Casa Farnase | R | 288 | 1300 Lombard St. |
| Project Restoration Women of Excellence SN 14 2848 N. 9th St. | Angela Court II | St. Ignatius | R | 54 | 4,400 Fairmount Ave. |
| | Reunification House | Impact Services Corp. | R | 2 | 190 W. Allegheny Ave. |
| Fresh Start Methodist Services SN 11 4200 Monument Road | Project Restoration | Women of Excellence | SN | 14 | 2848 N. 9th St. |
| | Fresh Start | Methodist Services | SN | 11 | 4200 Monument Road |

Type: H=Homeownership, R=Rental, SN=Special Needs, MU=Mixed Use

Table 18: DHCD Affordable Housing Production, July 1, 2000-Present

| Project Name | Developer(s) | Туре | Units | Location |
|---|---------------------------------------|----------|-------|-------------------------|
| Inglis Gardens at Germantown | Inglis House | SN | 15 | 332 E. Walnut Lane |
| Melon SIL | 1260 Housing Development Corp. | SN | 10 | 3616 Melon St. |
| Inglis Apartments at Elmwood | Inglis House | SN | 40 | 6100 Elmwood Ave. |
| | | Subtotal | 616 | |
| Projects Completed FY ending 6/30/2009 | | | | |
| Pradera III/Ludlow V | APM | Н | 25 | 1507 N. 8th St. |
| Norris Square Town Homes | Norris Square Civic Association | Н | 46 | 2331 N. Howard St. |
| Twins at Powder Mill | Frankford CDC | Н | 50 | 4401 Castor Ave. |
| Homeownership Rehabilitation Program | Various | Н | 30 | Various |
| Manuta Presbyterian 202 | Presbyterian Homes | R | 66 | 600 N. 34th St. |
| Mt. Tabor Senior | Mt. Tabor | R | 56 | 957 N. 6th St. |
| Booth Manor II (202) | Salvation Army | R | 50 | 5522 Arch St. |
| Paschall 202 Senior Housing | Food for Life, Inc. | R | 63 | 6901 Woodland Ave. |
| 20th and Lehigh Mixed Use | Allegheny West | R | 5 | 1913 W. Lehigh Ave. |
| Reba Brown Sr. Apartments (202) | Mt. Zion CDC | R | 75 | 1450 S. 50th St. |
| Generations II | Northern Home for Children | SN | 8 | 5301 Ridge Ave. |
| Liberty Community Integration I | Liberty Resources | SN | 5 | 7600 E. Roosevelt Blvd. |
| Evelyn Sanders Homes I | WCRP | SN | 42 | 3013 Percy St. |
| St. Elizabeth's Recovery Residence | Project HOME | SN | 20 | 1850 N. Croskey St. |
| | | Subtotal | 541 | |
| Projects Completed FY ending 6/30/2010 | | | | |
| Union Hill | Kahan/Felder/Mantua | Н | 52 | 751 N. 40th St. |
| Haverford Avenue | PEC CDC | Н | 1 | 4000 blk Haverford Ave. |
| Cecil B. Moore Homeownership Zone III-2 | HERB | Н | 54 | 1704 N. Uber St. |
| Norris Street Development | PHDC | Н | 8 | 1601 W. Norris St. |
| Forgotten Blocks II | Allegheny West Foundation | Н | 15 | 2714 N. Opal St. |
| Homeownership Rehabilitation Program | Various | Н | 26 | Various |
| Ivy Residence II 202 | Salvation Army | R | 53 | 4050 Conshohocken Ave. |
| Pensdale II | Intercommunity Action Inc. | R | 38 | 4200 Mitchell St. |
| Spring Garden Community Revitalization | Spring Garden CDC/Michaels Developmen | t R | 58 | 1612 Mount Vernon St. |
| Haven Peniel Sr. 202 | Haven Peniel DC | R | 55 | 1615 N. 23rd St. |
| Temple I Preservation | 1260 Housing Development Corp. | R | 58 | 1702 N. 16th St. |
| Liberty Community Integration II | Liberty Resources | SN | 11 | 1100 S. Broad St. |
| Bernice Elza Homes | PEC CDC | SN | 6 | 3803 Brandywine St. |
| Fattah Homes | PEC CDC | SN | 6 | 3902 Lancaster Ave. |
| Dual Diagnosis Program | Impact Services | SN | 8 | 124 E. Indiana Ave. |
| Clearfield Place at Venango | Gaudenzia Foundation | SN | 45 | 2100 W. Venango St. |
| | | Subtotal | 494 | |
| | | | | |

Table 18: DHCD Affordable Housing Production, July 1, 2000-Present

| Project Name | Developer(s) | Туре | Units | Location |
|---|---------------------------------|-------------|------------|--------------------------|
| Projects Completed FY ending 6/30/2011 | | | | |
| Cecil B. Moore Homeownership Zone III-3 | HERB | Н | 33 | 1920 W. Jefferson Ave. |
| Homeownership Rehabilitation Program | Various | Н | 8 | Various |
| HELP Philadelphia | HELP | R | 63 | 6100 Eastwick Ave. |
| Osun Village | UCH/Odunde | R | 16 | 2308 Grays Ferry Ave. |
| Diamond Street Preservation | Pennrose Properties | R | 44 | 3125 W. Diamond St. |
| Hancock Manor preservation | Impact Services | R | 45 | 164 W. Allegheny Ave. |
| Evelyn Sanders II | WCRP | R | 31 | 3000 N. Percy St. |
| Presser Sr. Apartments | Philadelphia Preservation Group | R | 45 | 101 W. Johnson St. |
| Pensdale II | Intercommunity Action Inc. | Rent subsic | lyexisting | 4200 Mitchell St. |
| Connelly House | Project HOME | SN | 79 | 1211 Clover St. |
| My Place Germantown | Community Ventures | SN | 11 | 209 E. Price St. |
| 32nd and Cecil B. Moore Homeownership | Community Ventures | Н | 11 | 3123 Cecil B. Moore Ave. |
| Lawrence Court | HACE | Н | 50 | 3301 N. Lawrence St. |
| Francisville East | Community Ventures | R | 44 | 1525 W. Poplar St. |
| Casa Farnese Preservation Project | PRD Management Inc | R-Pres | 288 | 1300 Lombard St. |
| Rites of Passage | Covenant House | SN | 18 | 2613 Kensington Ave. |
| | Subtotal 786 | | | |
| Projects Completed FY ending 6/30/2012 | | | | |
| Sheridan Street Green Building | APM | Н | 13 | 1801 Sheridan St. |
| Strawberry Mansion Phase I | Friends Rehab | Н | 26 | 1919 N. 31st St. |
| 17th and Federal | Community Ventures | Н | 11 | 1700 blk Federal St. |
| Point Breeze Homeownership | Cashel H | | 5 | 1200 blk S. 27th St. |
| 4200 Stiles Street | Habitat for Humanity | Н | 2 | 4200 blk Stiles St. |
| Latona Street Project | Habitat for Humanity | Н | 4 | 2200 blk Latona St. |
| Homeownership Rehabilitation Program | Various | Н | 9 | Various |
| WPRE II | WPRE | R | 40 | 611 N. 39th St. |
| Apartments at Cliveden | New Courtland | R | 62 | 319 W. Johnson St. |
| Nicetown Court | Nicetown Court Associates | R | 37 | 4330 Germantown Ave. |
| Burholme Senior Residences | Pilgrim Gardens Senior | R | 62 | 7023 Rising Sun Ave. |
| Lehigh Park II Repairs | Lehigh Park | R | 28 | 2622-46 N. Lawrence St. |
| Jannie's Place | PEC CDC | SN | 26 | 640 N. 40th St. |
| Ogden Gardens | Autism Living and Working | SN | 4 | 4033 Ogden St. |
| 419 Chandler Supported Independent Living | 1260 Housing Development Corp. | SN | 6 | 419 Chandler St. |
| James Widener Ray - 2101 Venango | Project HOME | SN | 53 | 2101 W. Venango St. |
| Patriot House | CATCH, Inc. | SN | 15 | 1221-25 S. 15th St. |
| Shelton Court | Gaudenzia | SN | 20 | 6433 N. Broad St. |
| Belfield Avenue Townhomes | Raise of Hope | SN | 3 | 1700 blk Belfield Ave. |
| | | Subtotal | 426 | |

Type: H=Homeownership, R=Rental, SN=Special Needs, MU=Mixed Use

Table 18: DHCD Affordable Housing Production, July 1, 2000-Present

| Project Name | Developer(s) | Туре | Units | Location | |
|---|-----------------------------------|----------|---|---------------------------------|--|
| Projects Completed FY ending 6/30/2013 | | | | | |
| Forgotten Blocks III | Allegheny West Foundation | Н | 5 | 2838 N. Opal St. | |
| North Star - Point Breeze | North Star | Н | 6 | 1400 & 1500 blks S. 20th St. | |
| Community Ventures - Point Breeze Scattered | Community Ventures | Н | 8 | S. 16th, S. 18th, & Manton Sts. | |
| Homeownership Rehabilitation Program | Various | Н | | Various | |
| WPRE III | | | 37th, 38th, 50th, 58th Melon, Walton Streets | | |
| Roxborough Redevelopment Phase 1 | Octavia Hill | R | 6 | 300 Dupont St. | |
| Cedars Village | Ingerman | R | 64 | 921-31 Ellsworth St. | |
| Eli Apartments | Iron Stone Strategic Partners | R | 35 | 1418 Conlyn St. | |
| 3909 Haverford Ave. | People's Emergency Center CDC | R | 6 | 3909 Haverford Ave. | |
| Thompson Street Apartments | Gaudenzia Foundation | R | 6 | 1815-19 Thompson St. | |
| Carol Ann Campbell Residences | Liberty Housing Development Corp. | SN | 13 | 5526-48 Vine St. | |
| Sojourner House | Women Against Abuse | SN | 15 | | |
| | | Subtotal | 224 | | |
| Projects Completed FY ending 6/30/2014 | | | | | |
| Beaumont Accessible Homes | Beaumont Initiative | Н | 2 | 5015-19 Beaumont St. | |
| North Philly Complete Blocks - Gratz | Habitat for Humanity | Н | 1 | 1815 Gratz St. | |
| North Philly Complete Blocks - Morse | Habitat for Humanity | Н | 1 | 1900-02 Morse St. | |
| North Philly Complete Blocks-Wilt | Habitat for Humanity | Н | 2 | 1905-13 Wilt St. | |
| Queen and McKean Infill Project | Habitat for Humanity | Н | 4 | 5234-38 McKean | |
| Adolfina Villanueva | WCRP | R | 54 | 700 Somerset St. | |
| Anthony Wayne Senior Housing II | Elon/Altman | R | 46 | 1701 S. 28th St. | |
| John C. Anderson Apartments | Pennrose | R | 56 | 249-57 S. 13th St. | |
| Johnnie Tillmon | WCRP | R | 23 | 400 W. Master St. | |
| Lehigh Park I - Preservation | HACE | R | 48 | 2622-46 N. Lawrence St. | |
| Mt. Vernon Manor | Mt. Vernon Manor | R | 75 | 3313-17 Haverford Ave. | |
| Nicetown Court II | Nicetown CDC | R | 50 | 4400 Germantown Ave. | |
| Nugent Senior Apartments | Nolen Properties | R | 57 | 101 W. Johnson St. | |
| Paseo Verde | APM with Jonathan Rose | R | 67 | 900 N. 9th St. | |
| Sartain Apartments | New Courtland Elder Services | R | 35 | 3017 W. Oxford | |
| Walnut Park Plaza | MCAP | R | 224 | 6250 Walnut St. | |
| Fattah Homes II | PEC | SN | 6 | 3811-13 Haverford Ave. | |
| Hope Haven Preservation | Project HOME | SN | 76 | 1515 Fairmount Ave. | |
| JBJ Soul Homes | Project HOME | SN | 55 | 1415 Fairmount Ave. | |
| Kairos House Preservation | Project HOME | SN | 36 | 1440 North Broad | |
| Liberty at Disston | Liberty Housing Development Corp. | SN | 2 | 4800-04 Disston St. | |
| Liberty at Welsh Road | Liberty Housing Development Corp. | SN | 2 | 2628 Welsh Rd. | |
| Merrick Hall | Northern Children Services | SN | 4 | 5301 Ridge Ave. | |
| | | Subtotal | 926 | | |
| | | | | | |

Table 18: DHCD Affordable Housing Production, July 1, 2000-Present

| Project Name | Developer(s) | Туре | Units | Location |
|--|--|----------|-------|--------------------------------------|
| Projects Completed FY ending 6/30/2015 | | | | |
| Cross/Greenwich | Habitat for Humanity | Н | 6 | 2325-35 Cross St. |
| Latona Green | Innova | Н | 10 | 1700 Manton St. |
| The Fairthorne | Intercommunity Action, Inc. | R | 40 | 6761-63 Ridge Ave. |
| HELP Philadelphia IV | HELP USA | R | 60 | 7200 Grovers Ave. |
| Wynnefield Place | Presby Inspired Life | R | 48 | 1717-25 N. 54th St. |
| Bigham Leatherberry Wise Place | PEC CDC | SN | 11 | 4226-30 Powelton Ave. |
| | | Subtotal | 175 | |
| Projects Completed FY ending 6/30/2016 | | | | |
| Ingersoll Commons Homeownership | Community Ventures | Н | 10 | 1800 blk Master St. |
| Wingohocking Street Development | Nicetown CDC | Н | 2 | 2006-2008 Wingohocking St. |
| Mt. Airy Corridor Mixed Use | Mt Airy USA | R | 3 | 6513, 6514-24 Germantown Ave. |
| NewCourtland Apartments at Allegheny | NewCourtland Elder Services | R | 60 | 1900 W. Allegheny Ave. |
| Nativity BVM | Catholic Social Services | R | 63 | 3255 Belgrade Ave. |
| Tajdeed Residences | Arab American CDC | R | 45 | 252-266 W. Oxford St. |
| St. Raymond's House | Depaul USA, Philadelphia | SN | 27 | 7901 Forrest Ave. |
| | | Subtotal | 208 | |
| Projects Completed FY ending 6/30/2017 | | | | |
| Blumberg Phase 1 | Philadelphia Housing Authority | R | 57 | 2400 Jefferson St. |
| Lindley Court Apartments | WES Corporation | R | 48 | 1300 Lindley Ave. |
| Mt. Vernon Manor Phase II | Mt. Vernon Manor II, LP | R | 50 | 3202 Mantua Ave., 620 N. 34th St. |
| NewCourtland Apartments at Allegheny Phase 2 | NewCourtland Elder Services | R | 45 | 1900 W. Allegheny Ave. |
| Orinoka Civic House | New Kensington CDC | R | 51 | 2771-77 Ruth St. |
| Wynne Senior Residences | Pennrose Development, LLC | R | 50 | 2001-11 N. 54th St. |
| | | Subtotal | 301 | |
| Projects Completed FY ending 6/30/2018 | | | | |
| The Lofts at 2601 | Volunteers of America Delaware Valley, Inc | . SN | 56 | 2601 N. Broad St. |
| Ruth Williams House | Project HOME | SN | 88 | 2415 N. Broad St. |
| Anthony Wayne III | Elon Group | R | 45 | 1701 S. 28th St. |
| APM Preservation | APM | Р | 80 | 2008-28/2032-44 N. 6th St. |
| Centennial Village | Community Ventures | R | 52 | 5200 Parkside Ave, |
| | | Subtotal | 321 | |
| Projects Completed FY ending 6/30/2019 | | | | |
| Gloria Casarez Residences | Project HOME | SN | 30 | 1315 N. 8th St. |
| Ann Thomas Presbyterian | Presby Inspired Life | R | 75 | 2000 S. 58th St. |
| Cantrell Place | Presby Inspired Life | R | 61 | 400 & 500 Blk Cantrell St. |
| Roberto Clemente Homes | Nueva Esperanza, Inc. | MU | 38 | 3921-3961 N. 5th St. |
| | | Subtotal | 204 | |

Type: H=Homeownership, R=Rental, P=Preservation, SN=Special Needs, MU=Mixed Use

Table 18: DHCD Affordable Housing Production, July 1, 2000-Present

| Project Name | Developer(s) | Туре | Units | Location |
|--|---|----------|-------|---|
| Projects Completed FY ending 6/30/2020 | | | | |
| Center City Affordability Initiative Mission First Housing Group | | | 29 | 1237 Belmont Ave. |
| Henry Ave Senior Campus I | NewCourtland Elder Services | R | 49 | 3232 Henry Ave. |
| Hogar de Esperanza Phase II | APM | R | 20 | 2203 Germantown Ave. |
| North Central Neighborhood II | Philadelphia Housing Authority | R | 89 | Berks to Diamond, Marshall to 9th Streets |
| North Central Neighborhood III | Philadelphia Housing Authority | R | 50 | Norris to Diamond, Marvine to 11th Streets |
| Northeast Affordability Initiative | cheast Affordability Initiative Mission First Housing Group R | | 38 | 7900 Castor Ave., 6727-37 Bustleton Ave., 1327-37 Crease St., 1647 Dyre St., 419 Chandler St. |
| Villas del Caribe | HACE | SN | 81 | 161-171 W. Allegheny Ave., 3231-65 N. Hancock St. |
| | | Subtotal | 356 | |
| Projects Completed FY ending 6/30/2021 | | | | |
| Casa Indiana | HACE | R | 50 | 2935-65 N. 2nd St. |
| Francis House | Francis House on Fairmount | R | 60 | 46th and Fairmount |
| GALA-Golden Age Living Accommodations | Conifer Realty | R 50 | | 2022-34 Haines St., 6845-49 Limekiln Pike |
| Liberty 52: Stephen F. Gold Residences | hen F. Gold Residences Liberty Housing Development Corp | | 24 | 5208-28 Poplar St., 616-36 N. 52nd St. |
| Maguire-Willard | Project HOME | SN | 42 | 1920 E. Orleans St. |
| Susquehanna Square | Community Ventures | R | 37 | 1601 Diamond St., 2137-61 N. 15th St., 2116-24 N. 16th St. |
| | | Subtotal | 263 | |
| Grand Total Projects Completed FY 2001-FY 2 | 2021 | 10 | 0,517 | |

Table 18: DHCD Affordable Housing Production, July 1, 2000-Present

| Project Name | t Name Developer(s) | | Units | Location | |
|--|---|-------|-------|--|--|
| Projects Under Construction in FY 2022 | | | | | |
| Apartments at New Market West | Mission First Housing Group | R | 41 | 13-27 N Salford St. | |
| Dauphin House | Maze Group Development | R 52 | | 1412-26 W. Dauphin St., 2258-60 N. Carlisle St. | |
| Fitzwater Homes | Holy Trinity Baptist Church | R | 22 | 1827 Fitzwater St. | |
| HELP Philadelphia VI | HELP Development Corp | SN | 55 | 2300-52 Jefferson St. | |
| Inglis Apartments at Elmwood | Inglis Housing Corporation | SN | 40 | 6200 Eastwick Ave. | |
| Lillia Crippen Townhomes Preservation | WCRP | SN | 46 | 1826-1846 N 6th St. | |
| Mamie Nichols Townhomes | WCRP | SN 33 | | 1400 Taylor St., 2025 Reed St., 1300 Capital St. | |
| Nicole Hines Townhouses | WCRP | R | 35 | 417-31 E. Wister St. | |
| Norris Homes Phase V | Jonathan Rose Companies | R | 133 | Various addresses in North Central | |
| Parkside Neighborhood Preservation | Mission First Housing Group | | 82 | 4104 Parkside Ave., 1237-43 Belmont Ave., 4201 Girard Ave. | |
| Peg's Place | Project HOME | SN | 40 | 1301 N. 8th St. | |
| Rowan Judson Diamond | Project HOME | SN | 39 | 1901-27 Judson St. | |
| Sharswood Phase I | Hunt Development Group | R | 60 | 2000-26 Seybert St. | |
| St. Rita Place | Catholic Housing and Community Services | R | 46 | 1148-54 S. Broad St. | |
| Susquehanna Housing | Susquehanna Net Zero Housing, LP | R | 80 | 2201 N. 27th St. | |
| Hogar de Esperanza Phase III | APM | R/SN | 20 | 2203 Germantown Ave. | |
| | | Total | 824 | | |

Table 19: Targeted Neighborhood Commercial Areas (TNCAs)

| Corridor | Designated Blocks |
|--|--|
| 22nd Street & Allegheny Avenue | 2700-3100 N. 22nd, 1900-2300 Allegheny |
| 29th Street | 2300 N. 29th |
| 34th Street | N. 34th, Powelton to Mantua |
| 40th Street & Girard Avenue | 3800-4100 Girard, 1100 N. 40th & 41st |
| 40th Street & Market Street | 100 N200 S. 40th, 4000 Market |
| 45th Street & Walnut Street | 4400-4600 Walnut, 100-300 S. 45th |
| 48th & Spruce Street | 4700-4800 Spruce, 300 S. 48th |
| 52nd & Market Street | 100 N300 S. 52nd |
| 52nd Street | 600-1700 N. 52nd |
| 54th Street | 1800-2000 N. 54th |
| 5th Street | 4200-4700 N. 5th |
| 5th Street & Lehigh Avenue | 2600-3100 N. 5th, 400-500 W. Lehigh |
| 5th Street | 5300-5700 N. 5th |
| 5th Street | 4800-5200 N. 5th |
| 60th Street | 100 N300 S. 60th |
| 63rd Street | 1200-2100 N. 63rd |
| 7th Streets | 1900-2500 S. 7th |
| 9th Street & Washington Avenue | 800-1200 S. 9th, 700-1000 Washington |
| Baltimore Avenue | 4000-5400 Baltimore |
| Broad Street & Cecil B. Moore Avenue | 1400-1900 Cecil B. Moore, 1400-1600 N. Broad |
| Broad Street & Germantown Avenue | 3400-4000 Germantown, 3600-3800 N. Broad |
| Broad Street, Olney Avenue & Old York Road | 5500-5900 N. Broad, 1300 Olney, 5700-5900 Old York Road |
| Broad Street, Ridge Avenue & Fairmount Avenue | 700-800 N. Broad, 1400-1800 Ridge, 1400-1900 Fairmount |
| Broad Street, Snyder Avenue & W. Passyunk Avenue | 1900-2100 S. Broad, 600-1700 Snyder, 1200-1700 W. Passyunk |
| Broad Street & Susquehanna Avenue | 2200 N. Broad, 1400-1500 Susquehanna |
| Castor Avenue | 5900-7200 Castor |
| Chester Avenue | 5400-5800 Chester |
| Chew & Chelten Avenues | 5600-5700 Chew, 700-800 East Chelten |
| Chew Avenue | 6300-6800 Chew |
| Elmwood Avenue | 6300-7300 Elmwood |
| Frankford Avenue | 1200-3100 Frankford |
| Frankford Avenue | 4000-5300 Frankford |

| Corridor | Designated Blocks |
|---|---|
| Frankford Avenue | 6200-7200 Frankford |
| Frankford Avenue | 7300-8500 Frankford |
| Front Street & | 1700-2300 N. Front, |
| Kensington Avenue | 2400-2600 Kensington |
| Germantown Avenue | 2500-2900 Germantown |
| Germantown & Chelten Avenues | 5400-6200 Germantown, Maplewood Mall, 100-300 E. Chelten, 100-300 W. Chelten |
| Germantown Avenue | 4100-4400 Germantown |
| Germantown Avenue | 4900-5300 Germantown |
| Germantown Avenue | 6300 Germantown |
| Girard Avenue & Broad Street | 1000-1800 W. Girard, 900-1300 N. Broad |
| Girard Avenue | 000-800 E. Girard |
| Girard Avenue | 2500-2900 W. Girard |
| Girard Avenue & Marshall Street | 000-900 W. Girard, 900-1100 N. Marshall |
| Kensington & Allegheny Avenues | 2800-3600 Kensington, 800-1800 E. Allegheny |
| Lancaster Avenue | 5300-5800 Lancaster |
| Lancaster Avenue | 4400-5200 Lancaster |
| Lancaster Avenue | 5900-6200 Lancaster |
| Lancaster Avenue | 3800-4300 Lancaster |
| Lancaster Avenue | 3400-3700 Lancaster |
| Lansdowne Avenue | 5900-6200 Lansdowne |
| Logan Business District | 4700-5100 N. Broad, 4700-5100 Old York Road, 4700-4900 N. 11th, 1200-1600 Louden |
| Market Street, | 4600-6300 Market |
| Ogontz Avenue, Cheltenham Avenue & Washington Lane | 6800-8000 Ogontz, 1800-1900 Cheltenham, 1900 Washington |
| Oregon Avenue | 600-1300 Oregon |
| Parkside Avenue | 4700-5100 Parkside |
| East Passyunk Avenue | 1200-1900 E. Passyunk |
| Point Breeze Avenue | 1200-1700 Point Breeze |
| Richmond Street & Allegheny Avenue | 2300-2700 E. Allegheny, 3100 Richmond |
| Ridge & Cecil B. Moore Avenues | 1900-2400 Ridge 1900-2300 Cecil B. Moore |
| Rising Sun Avenue | 5700-7700 Rising Sun |
| Stenton Avenue, | 6100-6400 Stenton |
| Torresdale Avenue | 5200-7200 Torresdale |
| Wayne Avenue | 4700-5000 Wayne |
| Woodland Avenue | 4600-4800 Woodland |
| Woodland Avenue | 5800-6600 Woodland |

Table 20: Active Interim Construction Assistance Loans

| Fiscal Year Loan made | Project | Remaining Loan Balance |
|-----------------------|-----------------|------------------------|
| 2009-10 | Sheridan Street | \$26,321 |

Selection Criteria for Rental and Special-Needs Projects

Neighborhood-Based Rental production activities are designed to respond to the housing affordability crisis by producing more affordable housing units through rehabilitation and new construction. The Division of Housing and Community Development (DHCD) believes that the creation and maintenance of viable residential neighborhoods involve a combination of homeownership, rental and special-needs units.

DHCD's investment in affordable rental and special needs housing is intended to create strong, sustainable communities with a mix of housing at varied price points that serve households with differing needs. The criteria in this section are designed to maximize private financing, support neighborhood strategic planning and minimize public subsidies.

DHCD reserves the right to select the source of funds for each rental project. DHCD reserves the right to alter these criteria as necessary to ensure consistency with national objectives and with the U.S. Department of Housing and Urban Development (HUD), Commonwealth of Pennsylvania Department of Community and Economic Development (DCED) and Pennsylvania Housing Finance Agency (PHFA) guidelines, regulations, policy and funding levels. At a minimum, DHCD will review and, if needed, revise the criteria annually.

A. Threshold Criteria

- 1. Projects must be consistent with the organizing principles for housing investment:
 - Facilitating economic growth by encouraging and leveraging investment;
 - ➤ Reversing decline by directing resources to strong but threatened blocks and weakening neighborhoods that show signs of decline;
 - > Investing in struggling communities and preserving affordability in appreciating markets; and
 - Promoting equity by providing affordable, accessible housing to low-income, elderly and special-needs citizens.
- 2. The following are the total subsidy limits administered by DHCD (CDBG, federal HOME, and HTF):
 - > \$2 million 9% Low Income Housing Tax Credit (LIHTC) projects
 - > \$3 million 4% LIHTC Preservation and New Construction/Rehabilitation projects
 - > \$2 million Preservation Projects without LIHTC's

Proposals with requests higher than the amounts listed above from DHCD will not be considered.

- 3. No project may apply for more than \$2 million in total subsidies administered by DHCD (CDBG, federal HOME and HTF). Proposals with requests greater than \$2 million from DHCD will not be considered.
- 4. Project costs must meet at least one of the following guidelines (Cost Containment Policy):
 - a. A maximum of \$225 per square foot (replacement cost plus developer's fee); or

- b. A per unit replacement cost not to exceed 120 percent of HUD Section 234 condominium housing mortgage limits for elevator-type projects multiplied by the highest percentage for Philadelphia
- c. Developers who meet the Passive House Requirements for energy efficiency can exceed the Cost Containment Policy by ten percent.
- d. Housing developments where the replacement costs exceed the Cost Containment Policy the developer must utilize a competitive bidding process to procure and select a general contractor. Please be advised, the Philadelphia Housing Development Corporation (PHDC) does not grant waivers for this requirement.

The 120 percent of Section 234 condominium housing mortgage limits is:

| | Efficiency | 1 Bed | 2 Bed | 3 Bed | 4+ Bed |
|-----------------------|------------|-----------|-----------|-----------|-----------|
| Non-Elevator/Elevator | \$206,974 | \$237,265 | \$288,519 | \$373,251 | \$409,711 |

The above maximum mortgage limits are subject to change.

- 5. Developers must comply with local, state and federal regulations including wage rate and applicable MBE/WBE/DSBE, HUD Section 3 and Neighborhood Benefit Strategy requirements, and energy and construction specifications as required by DHCD and PHDC.
- 6. While environmental abatement costs associated with site clean-up will be considered separately, developers must submit a Phase 1 environmental survey with a request for financing that involves new construction or the rehabilitation of buildings that were previously used for commercial or industrial purposes.
- 7. All affordable rental housing projects must meet the following Set-Aside Requirements:
 - Ten percent (10%) Physical disability
 - Four percent (4%) Hearing and Vision Disability
 - For percent (10%) Homeless and Special Needs. Rental Projects exceeding the 10 percent requirement will be given priority.

All referrals for Homeless and Special Needs units are required to be filled via referrals from the Supportive Housing Clearinghouse. In many cases, individuals referred from the Supportive Housing Clearinghouse will come with a behavioral health service package.

The City of Philadelphia supports the concept of visitability for accessible housing design and encourages all housing developers to include visitability design features. To the extent feasible, all new-construction housing development projects must include visitability design features. This includes at least one no-step entrance at either the front, side, back or through the garage entrance. All doors (including powder/bathroom entrances) should be 32 inches wide and hallways and other room entrances at least 36 inches wide.

8. All housing projects developed with City housing funds must comply with the City's Model Affirmative Marketing Plan (MAMP) that requires developers receiving City funds to

market accessible housing units to the disabled community on the Home Finder website (www.newsontap.org) for a 30-day period prior to marketing accessible and non-accessible housing units to the general public.

9. Some developments successfully receive LIHTCs from PHFA without a commitment of financial support from the City. Those developments are not eligible for funding provided through City RFPs.

B. Criteria for Special Needs Projects Only

Special-Needs Developments are targeted towards projects that provide permanent supportive housing for those individuals and families that meet the Department of Housing & Urban Development's (HUD) definition of homeless (see Appendix page 19). Depending on HUD funding constraints, preference may be given to those projects seeking to serve a specific subpopulation – generally this refers to households that meet the HUD definition of chronically homeless. Developers are encouraged to implement a Housing First approach (see Appendix page 20) and provide or arrange for supportive services for all participants necessary to maintain their housing and live independently.

C. Financial Analysis

- 1. The developer's fee is meant to compensate the developer for staff time, effort and work involved in the development of the project, developer's expenses, overhead and profit. The developer's fee is limited to 10 percent of replacement costs (less acquisition costs). All consultant's fees and organizational costs are required to be paid from the developer's fee. These fees may not be listed as separate line items in the development budget. For projects requiring Low Income Housing Tax Credits, developers may apply for and receive a developer's fee up to the maximum allowed by the PHFA. However, developer's fees earned in excess of the maximum allowed by the City must be reinvested in project reserves such as operating deficit, rent subsidy and social services.
- 2. Project must demonstrate sufficient cash flow to cover projected operating, reserve, debt service, and necessary social/support service expenses.
- 3. Architect, engineering and legal fees shall be governed by the cost limits for those items included in the Pennsylvania Housing Finance Agency 2021 Underwriting Application Cost Limits (available as of the writing of the Action Plan at https://www.phfa.org/forms/multifamily_application_guidelines/application/2021-mai-07.pdf).
- 4. Rent-up costs incurred should be limited to pre-operational expenses incurred during the 120 day period prior to initial occupancy and shall not exceed \$1,200 per unit, or \$600 per unit for Preservation projects.
- 5. Furniture and Equipment will be limited in total development cost to \$1,000 per unit unless the development has significant community space.
- 6. Construction contingency must be three percent for new-construction projects and five percent for rehabilitation and preservation projects. Consideration will be given to project size and property condition when determining the amount of contingency. For projects where the construction contract is a guaranteed maximum price, a contingency may be waived by PHDC.

- 7. When there is no general contractor, construction management costs may not exceed five percent of total construction costs. If there is a general contractor and architectural supervision during construction, no construction management fee will be allowed.
- 8. Developers requesting exceptions to the above criteria must provide written justification to PHDC. PHDC will review the request and forward comments to DHCD. DHCD may approve or deny the waiver request.

D. Cost Efficiency

Projects that leverage a larger percentage of private and non-DHCD resources will be given priority in the evaluation process. Priority will be given to those projects that can be designed and constructed for less total dollars, as well as less City subsidy dollars. In addition, financing requests that can reduce costs below the stated maxima will be given a priority.

E. Developer Profile

A developer will submit a written summary of completed and current development activity. DHCD/PHDC will examine the developer's past performance in completing DHCD-funded projects, general capability and capacity levels, and current tax and financial status of partners involved in the project. A developer's past performance with wage and MBE/WBE compliance be heavily weighted.

DHCD/PHDC will deny funding for a developer who has outstanding municipal liens, other judgments and/or code violations against his/her property(ies), and who has not demonstrated the technical or financial capacity to complete projects. Prior to making any funding commitment, DHCD/PHDC will ensure that the developer supplies acceptable references from past clients and supplies evidence that he/she has consulted the community about the proposed project prior to submitting a proposal to DHCD. Developers must be tax compliant prior to project closing.

F. Neighborhood and Community Impact

- 1. The project should increase the supply of decent, affordable rental units for low-income people and special-needs populations.
- 2. The project must eliminate a blighting condition in the community or provide affordable housing in appreciating or strong markets.
- 3. The developer must demonstrate an effort to encourage participation or representation by the occupants and/or the community. DHCD/PHDC will consider community support in evaluating projects.
- 4. Projects must be consistent with approved Neighborhood Strategic Plans or Philadelphia City Planning Commission District Plans if applicable.
- 5. The developer must submit an affirmative marketing plan to PHDC for review and approval prior to marketing. The plan must ensure the units will be marketed in accordance with all local, state and federal fair housing laws.

Development Process

Neighborhood-Based Rental activities are administered by the PHDC in accordance with DHCD policy. PHDC reserves the right to require additional documentation and information necessary to assess project feasibility. All projects are subject to review by PHDC's Housing staff and approval by the PHDC or Philadelphia Redevelopment Authority (PRA) Board of Directors.

- 1. DHCD will issue Request For Proposals for projects seeking gap financing for affordable rental and special needs projects. Proposals will be reviewed by an interagency group comprised of representatives of DHCD, PHDC, the Commerce Department, the Philadelphia Housing Authority (PHA), the Office of Homeless Services, and the Philadelphia City Planning Commission. Developers selected for funding will receive a funding commitment letter from DHCD. The letter will also remind developers that they must meet all underwriting requirements and secure any additional funding commitments in order to receive financing. The DHCD funding commitment is contingent upon receipt of tax credit financing. Failure to receive tax credit and other required financing will render the DHCD invalid.
- 2. The developer and development team will meet with PHDC within 60 days from the date that developer secures other financing, if required. In addition, PHDC will request the Philadelphia City Planning Commission to begin the Environmental Review process.
- 3. During the design development phase of the project, project costs will be reviewed and evaluated by PHDC. Developers may be required to provide additional information regarding steps that they have taken or will take to ensure the cost effectiveness of the project. PHDC may recommend design, financing and budget changes to ensure the cost-effectiveness of the project.
- 4. Projects anticipating PHDC/PRA Board approval and settlement must submit the following documentation in accordance with the project schedule that was established by PHDC and the developer at the initial development team meeting:

A. Required for Board Approval

- Project Profile that includes a detailed description of the project, what impact it will have on the neighborhood, proposed beneficiaries, etc.
- A description of other affordable housing developments or projects that are planned or have been completed in the same area should be included;
- Neighborhood Strategic Plan;
- Organizational Documents for Developer/Sponsor, General Partner and Limited Partnership/ Limited Liability Company (if applicable);
- Utility Allowance Schedule;
- PHFA Application (if applicable);
- 80-100-percent complete plans and specifications;

- Developer Profile that includes previous affordable-housing projects developed by the sponsor, location of developments, number and type of units built and owned, etc.;
- If bidding in accordance with PHDC/PRA Cost Containment Policy (CC Policy): Sample bid package (before project bid); Bid Solicitation Minutes & Bids, Evidence all general contractors on CC Policy Solicitated & Developer Affidavit (after bidding);
- Sponsor/Developer Financial Statements that must be prepared by a CPA/IPA and must be for the last two years. Signed federal tax returns may be substituted when no CPA/IPA audits are available;
- Partnership Financial Statements (required only if the Partnership owns other real estate);
- Tax Credit Subscription Agreement (if applicable);
- Management Plan and Agreement; Tenant Selection Plan and Sample Lease
- List of Project Development Team, including names, addresses, telephone numbers and experience;
- Relocation Plan (if applicable);
- Commitment Letters from financing sources
- Tax Status Certification Form, which must be submitted for the sponsor, partnership, general contractor, architect, lawyer, consultant or any other firm or business that will directly benefit from DHCD/PHDC financing;
- Proof of Site Control (Appraisal required if acquisition cost is included in development budget)
- Photograph of Development Site (front & rear);
- Architect's Agreement and PRA/PHDC Addendum (executed and dated)
- General Contractor's Contract (Draft);
- Affirmative Fair Housing Marketing Plan Multifamily Housing
- Capital needs assessment (for rehabilitation projects of 26 units or more);
- Construction Cost Breakdown (per PHDC form);
- Contract and/or Agreement for Legal Services (development and tax counsel);
- Special-Needs Plan;
- Equal Opportunity Plan Policy (EOP) and EOP Acknowledgement Form;
- Section 3 Project Area Business and Employment Plan and Neighborhood Benefit Plan;
- Letter from accounting firm for cost certification;
- Development Budget/Development Budget Narrative and Operating Budget/Operating Budget Narrative including all sources and uses, not just those on PHFA Form 1. Operating budgets are to be projected for 20 years;
- Schedule of all Project Financing, including source, rate and term if applicable;
- Board of Directors List (if applicable);
- Environmental Review Approval (must submit all environmental reports and contracts);
- Submission of Campaign Contribution Discloser Forms
- Conflict of Interest Form Developer.

B. Required for Settlement

- Resolution Authorizing Transaction.
- Partnership Agreement (if applicable);
- Site survey, Surveyor's Report and Title Report;
- Disbursement Draw Schedule;
- General Contractors Contract and PRA/PHDC Addendum (executed and dated);
- Tax Clearance all members of development team;
- Closing documents for all funding necessary to complete construction of project;
- Building Permits;
- Evidence that the owner and any entity receiving DHCD funds is not debarred or suspended;
- Approved insurance for owner, general contractor, architect and any other development team member required by PHDC; and
- L & I approved plans and specifications

In addition to all the previous documentation, nonprofit sponsors are required to submit the following documentation, if applicable:

- Current IRS Tax Exempt Ruling Letter;
- Current Bylaws;
- Articles of Incorporation; and
- CHDO/CBDO Designation Letter from DHCD

Special-Needs Definitions

■ Homeless person

Persons assisted with permanent supportive housing must be homeless and come from:

- 1. places not meant for human habitation, such as cars, parks, sidewalks, and abandoned buildings;
- 2. an emergency shelter and/or Safe Haven;
- $3. \ transitional housing for homeless persons and who originally came from the streets or emergency shelter.$

If a person is in one of the three categories above, but most recently spent 90 days or less in a jail or institution, he/she qualifies as coming from one of these three categories.

Disabled Persons

Either the head of household or a person (could be a child) in the household must be disabled based on the following definition:

- 1. A disability as defined in Section 223 of the Social Security Act;
- 2. Having a physical, mental, or emotional impairment that (a) is expected to be of long-continuing and indefinite duration, (b) substantially impedes an individual's ability to live independently, and (c) is of such a nature that such ability could be improved by more suitable housing conditions;

- 3. A developmental disability as defined in Section 102 of the Developmental Disabilities Assistance and Bill of Rights Act; or,
- 4. The disease of acquired immunodeficiency syndrome (AIDS) or any condition arising from the etiological agent for AIDS or
- 5. A diagnosable substance abuse disorder.

A disability may be physical or mental, including developmental, or an emotional impairment, including impairment solely due to alcohol or drug abuse. Persons living with HIV/AIDS are considered disabled for the purposes of this program.

■ Chronically Homeless Individuals/Families – HUD Definition

Chronically homeless means:

- 1. A "homeless individual with a disability," as defined in the Act*, who:
 - > Lives in a place not meant for human habitation, a safe haven, or in an emergency shelter; and
 - ➤ Has been homeless (as described above) continuously for at least 12 months or on at least four separate occasions in the last three years where the combined occasions must total at least 12 months. (Occasions separated by a break of at least seven nights and stays in institution of fewer than 90 days do not constitute a break.)
- 2. An individual who has been residing in an institutional care facility for fewer than 90 days and met all of the criteria in paragraph (1) of this definition, before entering that facility; or
- 3. A family with an adult head of household (or if there is no adult in the family, a minor head of household) who meets all of the criteria in paragraphs (1) or (2) of this definition, including a family whose composition has fluctuated while the head of household has been homeless.

Housing First

Housing First is a model of housing assistance that is offered without preconditions (such as sobriety or a minimum income threshold) or service participation requirements, and rapid placement and stabilization in permanent housing are primary goals.

Permanent Supportive Housing

Permanent Supportive Housing for Persons with Disabilities is long-term, community-based housing and has supportive services for homeless persons with disabilities. This type of supportive housing enables special needs populations to live as independently as possible in a permanent setting. The supportive services may be provided by the organization managing the housing or coordinated by the applicant and provided by other public or private service agencies. Permanent housing can be provided in one structure or several structures at one site or in multiple structures at scattered sites. In this type of housing, no more than 16 persons may be housed in one structure – or an explanation is required as to how local market conditions necessitate a program of the proposed size, and how "neighborhood integration" can be achieved for the program participants.

Fair Housing Goals and Priorities

VI 1. For each fair housing issue, prioritize the identified contributing factors. Justify the prioritization of the contributing factors that will be addressed by the goals set below in Question 2. Give the highest priority to those factors that limit or deny fair housing choice or access to opportunity, or negatively impact fair housing or civil rights compliance.

The question is addressed in the answer to the next question.

VI 2 For each fair housing issue with significant contributing factors identified in Question 1, set one or more goals. Explain how each goal is designed to overcome the identified contributing factor and related fair housing issue(s). For goals designed to overcome more than one fair housing issue, explain how the goal will overcome each issue and the related contributing factors. For each goal, identify metrics and milestones for determining what fair housing results will be achieved, and indicate the timeframe for achievement.

Subsequent to the publication of the draft Assessment of Fair Housing DHCD and PHA continued to engage stakeholders around fair housing issues in general and the AFH goals and strategies in particular.

Working with technical assistance providers supported by HUD, DHCD and PHA implemented a stakeholder engagement process around the goals and strategies in the draft Assessment of Fair Housing. The goals and strategies were divided into three subject areas:

- Preservation of Existing Housing and Development of New Housing
- Fair Housing Outreach, Training, Enforcement and Legal Strategies
- Place-Based Strategies and Quality of Life/Access to Opportunities

A wide range of stakeholders was invited to participate in whichever subject area they felt was relevant to their work, including in all three if desired. The TA-provider created a cloud-based mechanism in which stakeholders could add comments and edit text related to the goals and strategies. For each subject area an initial meeting/conference call was held in which participants brainstormed about means to improve the goals and strategies. Subsequently participants uploaded comments and edits to the cloud. DHCD and PHA staff adapted the comments made on the calls and in writing into updated goals and strategies, which were then reviewed in a subsequent conference call for each subject area. In all, a total of six meetings/calls were held to strengthen the goals and strategies section of the plan. This process concluded with a four-hour meeting at which participants worked collaboratively with the City and PHA to identify priorities among the goals and strategies. The following table from 2016 was the work product from this process.

| Goals | | Strategies | Fair Housing Issues | Contributing Factors | Metrics & Milestones | Time- frame | Program Partners |
|---|---|----------------------------|---|---|--|---|--|
| and expand Implement Small Area Fair Market for voucher Rents (SAFMR), including local | | | Segregation, R/ECAP, Disparities in Access | Impediments to mobility | PHA examines impacts of SAFMRs on current and future voucher holders | l year | PHA (Lead) |
| holders modifications utilizing Moving to to (WTW) flexibility Priority: Medium-High | | \$ | to Opportunities | | PHA proposes MTW modifications and enhancements to SAFMR rule to minimize tenant displacement and other negative tenant impacts | | |
| | | | | | PHA incorporates SAFMR info into voucher briefing materials PHA implements local SAFMRs | | |
| Enhance and expand Expand PHA's Housing Choice Segre mobility for voucher Voucher (HCV) Mobility program Disp. holders including strategies that support to O | | Segre Disp; to 0 | Segregation, R/ECAP, Disparities in Access to Opportunities | Impediments to mobility | PHA examines current mobility program; identify areas in need of increased support, including LEP residents and HH with cheildren, and recommend improvements to program | l-year | PHA (Lead) regional Housing Authorities, service |
| | | | | | PHA works with partners to secure funding to implement enhancements. | 2 year | providers, funders |
| opportunity areas in Philadelphia and the region | opportunity areas in Philadelphia and the region | | | | PHA implements enhancements to Voucher Mobility Programincl. marketing program. | 3-5 years | |
| and expand Enhance PHA's Housing Choice for voucher (HCV) Mobility program | _ | Segrega Disparit | Segregation, R/ECAP, Disparities in Access | Impediments to mobility | PHA examines policies & procedures to increase Landlord participation and retention incl. high opportunity areas. | l year | PHA (Lead) regional Housing |
| holders to promote increased landlord to Oppor participation that expands access including high opportunity areas in | • | to Оррс | to Opportunities | | PHA works with partners to secure funding to implement changes to Landlord recruitment. | 2-5 years | Authorities, service providers, funders |
| Philadelphia and the region Priority: Low-Medium | Philadelphia and the region Priority: Low-Medium | | | | PHA implements enhanced Landlord marketing & education program | 2-5 years | |
| existing Support preservation of existing e rental subsidized rental units in projects | | Segreg Dispar | Segregation, R/ECAP, Disparities in Access | Age of Housing Stock, Location/ | City, PHA issues individual and/or joint RFPs for preservation projects — promote leverage of state/local/fed resources | <l td="" year<=""><td>City (Lead), DHCD, PHA, PHFA</td></l> | City (Lead), DHCD, PHA, PHFA |
| housing nearing or at 15 -30 years to Upl compliance period and projects Dispro requiring capital investment to Housin | | to Opl Dispro Housin | to Opportunities, Disproportionate Housing Needs | lype Attordable Housing; Displacement | City, PHA analyze and compile list expiring & aging subsidized affordable rental projects. | l year | |
| preserve affordable units Priority: High | preserve affordable units Priority: High | | | Due to Economic Pressures | Preservation RFP issued annually contingent upon available funding. | 2-5 years | |

| Program Partners | City (Lead), P & D, TRF, Fair Housing stakeholders, DHCD, Housing Counseling Agencies | City (Lead), P & D, DHCD, LandBank, PHA | PHA (Lead), DHCD, nonprofit developers, PHFA, equity investors | PHA, (Lead) PHADC, PHFA, equity investors | City (Lead), Housing stakeholders, DHCD, TRF, L 1, Dept. Health, PHA |
|-------------------------|--|---|--|---|--|
| Time- frame | 1 -2 years 2-5 years | 1-2 Years 1-2 years 2-5 years | I-5 years I-5 years | l year | l years 2-5 years 2-5 years |
| Metrics & Milestones | City to partner with entities that have resources to complete more detailed gentrification analysis with connection to eviction rates, housing quality; increases in rent, tax increases and recommendations of areas to target and tools to minimize displacement ie resident education, targeted housing counseling and preservation programs. Address results of analysis through Consolidated and Annual Action Plans | City, Landbank work to streamline process to transfer publicly-held land City, PHA, Landbank, and partners to identify and assemble sites for affordable housing development coordinated with existing neighborhood plans when possible Issue 1-3 site-specific RFPs for affordable housing developments. | Estimated up to 1,000 new units under long- term RAD project based contracts PHA reports on RAD transactions annually to DHCD and on PHA website | PHA ensures compliance with applicable HUD regulations for RAD conversions PHA implements changes as needed to oversight policy to ensure developers are compliant with new RAD fair housing guidelines and long-term affordability | Partners develop pilot program for landlords to make homes healthy — lead safe and mold free If pilot successful, expand to reach more units Identify and measure specific metrics for Healthy Homes |
| Contributing Factors | Age of Housing Stock, Location/ Type Affordable Housing; Displacement Due to Economic Pressures | Location/Type Affordable Housing; Displacement Due to Economic Pressures, Vacant land | Location/Type Affordable Housing; Displacement Due to Economic Pressures, Vacant land | Age of Housing Stock, Location/ Type of Affordable Housing, Displacement Due to Economic Pressures | Age of Housing Stock, Location/ Type Affordable Housing; |
| Fair Housing Issues | Segregation, R/ECAP, Disparities in Access to Opportunities, Disproportionate Housing Needs | Segregation, R/ECAP, Disparities in Access to Opportunities, Disproportionate Housing Need | Segregation, R/ECAP, Disparities in Access to Opportunities, Disproportionate Housing Need | Segregation, R/ECAP, Disparities in Access to Opportunities, Disproportionate Housing Needs | Segregation, RVECAP, Disparities in Access to Opportunities, Disproportionate Housing Needs |
| Strategies | Protect long-term affordability in areas with rapidly appreciating values, a high Displacement Risk Ration (DRR) and gentrified areas to ensure all Philadelphians have access to high quality housing and access to opportunities | Acquire land in R/E CAPs, high opportunity or rapidly appreciating areas and allocate public funds for affordable housing development through site specific RFP Priority: High | Expand affordable rental units transfer of assistance provisions of the Rental Assistance Demonstration program to increase housing opportunities and promote diversity of tenants | Preserve existing public housing units through Rental Assistance Demonstration program Priority: Medium-High | Promote healthy living conditions for tenants. Priority: Medium-High |
| Goals | Preserve existing affordable rental housing | Develop new affordable rental housing | Develop new affordable rental housing | Preserve existing affordable rental housing | Preserve existing affordable rental housing |
| # | 3 | 9 | 7 | & | 6 |

| |); (| Q | D, | es D | Ď. |
|-------------------------|--|---|--|---|---|
| Program Partners | PHA,(Lead) PHADC, Third Party Development partners | City (Lead) P & D | City (Lead) P & D, TRF, Federal Reserve | City (Lead), P & D, DHCD, PHA, developers, Developer Services | City (Lead), P & D, DHCD, PHA, TRF |
| <u> </u> | - | | City (L TRF, Fe | | |
| Time- frame | 1-5 years | l -2 years 2-5 years | I-2 years | I-5 Years I-5 years | l year 2-5 years |
| Metrics & Milestones | PHA provides Project Based subsidies to support neighborhood revitalization efforts including support for new units to serve underserved populations PHA provides required oversight of project- based waiting lists to promote regulatory and fair housing compliance | Complete analysis of zoning and building codes and practices to identify any barriers to affordable housing. If barriers identified, recommend/implement changes to remove those barriers | Review zoning code and best practices for further incentives to promote mixed-income and affordable housing ie Inclusionary Affordable Housing policy in Housing Code, Title7, 7-100; impact fees, reverse TIFs etc. | Priority points in Gty/ PHA RFPs for 4% and 9% and mixed-use tax-credit projects — RFPs issued in annually in coordination with PHFA Developers work with City's Developers Services to secure necessary approvals in timely manner | Work with stakeholders to develop and formalize criteria for high opportunity areas. Utilize tools such as TRF's DRR tool to identify areas of rapidly appreciating markets — Priority points in Gty/PHA RFP for tax credit projects — RFPS issued annually in coordination with PHFA |
| Contributing Factors | Location/Type Affordable Housing; Displacement Due to Economic Pressures | Displacement Due to Economic Pressures Location/ Type of Affordable Housing | Displacement Due to Economic Pressures Location/ Type of Affordable Housing | Location/Type Affordable Housing: Displacement Due to Economic Pressures, Vacant | Location/Type Affordable Housing; Displacement Due to Economic Pressures, Vacant land |
| Fair Housing Issues | Segregation, R/ECAP, Disparities in Access to Opportunities, Disproportionate Housing Needs | Segregation, R/ECAP, Disparities in Access to Opportunities, Disproportionate Housing Needs | Segregation, R/ECAP, Disparities in Access to Opportunities, Disproportionate Housing Needs | Segregation, R/ECAP, Dispartites in Access to Opportunities, Disproportionate Housing Need | Segregation, R/ECAP, Disparities in Access to Opportunities, Disproportionate Housing Need |
| Strategies | Leverage available PHA resources to expand number of affordable multifamily rental housing developments to expand access to underserved communities and populations Priority: Low-Medium | Ensure existing City codes (zoning/building) and practices promote development of affordable housing throughout the City. Priority: Low-Medium | Promote new rental units in high opportunity areas through private sector investment Priority: Low-Medium | Encourage mixed-income/ mixed-use developments in low opportunity & R/ECAP areas Priority: Low-Medium | Promote affordable housing development in high opportunity or rapidly appreciating market areas Priority: Low |
| Goals | Develop new affordable rental housing | Develop new affordable rental housing | Develop new affordable rental housing | Develop new affordable rental housing | Develop new affordable rental housing |
| # | 01 | = | 13 | 13 | 4 |

| # | Goals | Strategies | Fair Housing Issues | Contributing Factors | Metrics & Milestones | Time- frame | Program Partners |
|----------|--|--|--|--|--|--|---|
| 51 | Preserve existing affordable homeownership housing | Create new funding opportunities to expand affordable homeowner preservation programs and indude to cover improvements to make homes healthy Priority: High | Segregation, R/ECAP, Disparities in Access to Opportunities, Disproportionate Housing Need | Age of Housing Stock, Lack of Income, Displacement Due to Economic Pressures Location/ Type Affordable Housing | Stakeholders to assist in identifying other home improvement programs to add to DHCD resource guide Complete feasibility of loan program for HH — to include funding to make homes healthy and to reach HH up to 115% AMI Implement loan program and set goals and performance metrics for number of homes treated and other outcomes Minimum of 1,200 HH served under Basic Systems Repair Program (BSRP) annually and other home improvement programs to keep residents in their homes and in accordance with all Fair Housing and Civil Rights laws and regulation. | l year I year I-5 years I-5 years | City (Lead) DHCD, PHDC, Fair Housing Stakeholders, CBOS, financial institutions, Dept. of Public Health |
| 91 | Preserve existing affordable homeownership housing | Provide Foreclosure Prevention Counseling and outreach activities Priority: High | Segregation, R/ECAP, Disparities in Access to Opportunities, Disproportionate Housing Need | Lending Disparities, Lack of Income, Displacement Due to Economic Pressures Location/ Type Affordable Housing | 1,200 Homes saved annually from mortgage foreclosure, Reverse Mortgage and Tax Foreclosure | 1-5 years | City (Lead),DHCD, Housing Counseling Agencies, Nonprofit legal services agencies, PCA, NACS |
| 11 | Expand affordable homeownership housing | Expand affordable Provide Settlement Assistance Grants, homeownership housing Pre- purchase counseling and tangled-title legal services Priority: Medium- | Segregation, R/ECAP, Disparities in Access to Opportunities, Disproportionate Housing Need | Lending Disparities, Lack of Income, Displacement Due to Economic Pressures Location/ Type Affordable Housing | Provide homeownership housing counseling / financial assistance programs. Approximately 2,000 residents counseled annually. | 1-5 years | City (Lead), DHCD, Housing Counseling Agencies, Non-profit legal services agencies, |
| <u>8</u> | Expand affordable homeownership housing | Implementation of PHA Public Housing Homeownership programs Priority: Low- | Segregation, R/ECAP, Disparities in Access to Opportunities Disproportionate Housing Need | Location/Type of Affordable Housing | Public housing tenants to purchase their own homes (estimate of 25 units) | I-5 years | PHA (Lead), City, Housing Counseling Agencies, Mortgage Lenders |

| # | Goals | Strategies | Fair Housing Issues | Contributing Factors | Metrics & Milestones | Time- frame | Program Partners |
|----|---|---|--|--|--|-------------------------------|---|
| 6_ | Expand affordable homeownership housing | Enhance PHA HCV Homeownership program with housing search assistance including in high opportunity areas | Segregation, R/ECAP, Disparities in Access to Opportunities, Disproportionate Housing Need | Location/Type of Affordable Housing | PHA works with partners to identify additional funding to support housing search assistance HCV voucher holders utilize housing search assistance to locate homeownership units | I-5 years | PHA (Lead) City, Housing Counseling Agencies, Mortgage Lenders |
| 20 | Expand accessible and affordable housing for persons with disabilities | Create new funding to expand Adaptive Modifications Program (AMP) for renters and homeowners Priority: High | Segregation, R/ECAP, Disparities in Access to Opportunities, Disproportionate Housing Need | Lack of Accessible Housing | Provide adaptations for rental and homeowner housing units—100 HH annually | I-5 years | City (Lead), PHDC |
| 21 | Expand accessible and affordable housing for persons with disabilities | DHCD to continue 10% requirement for accessible unit and visitable units for City- supported projects exceeds HUD requirements Priority: Medium-High | Segregation, R/ECAP, Disparities in Access to Opportunities Disproportionate Housing Need | Lack of Accessible Housing | Increase the number of accessible housing units created | I-5 years | City, (Lead), DHCD, housing developers |
| 22 | Expand accessible and affordable housing for persons with disabilities | Ensure Homeless Services accessible for all persons with disabilities Priority: Medium-Low | Segregation, R/ECAP, Disparities in Access to Opportunities Disproportionate Housing Need | Lack of Accessible Housing | Improve access to Apple Tree, the intake site for families and single women by repairing and re-paving the street to the entrance. Ensure new access points into the homeless system comply with the ADA; the Fair Housing Act; and Section 504 of the Rehabilitation Act of 1973. Continue to utilize the assistance of the Deaf Hearing Communications Centre and Language Line for interpretation services. | 1-2 years 1-5 years 1-5 years | City (Lead), Office of Homeless Services, Fair Housing Stakeholders |
| 23 | Expand permanent housing for homeless and specials needs individuals | Promote opportunities to move homeless into stable permanent housing Priority: High | Segregation, R/ECAP, Disparities in Access to Opportunities | Lack of Affordable Housing Options | Increase the number of Permanent Supportive Housing Units through a range of projects and programs such as: 1) PHA's participation in the City's Blueprint program - 500 housing opportunties provided each year. 2) City's Rapid Re-Housing program — 700 placements each year, including veterans. | I-5 years | City (Lead), PHA, DHCD, housing providers, DBHIdS, Homeless Services, Fair Housing Stakeholders, VA |

| Program Partners | City (Lead), PHA, DHCD, housing providers, DBHIdS, Fair Housing Stakeholders, CBOs, non-profit legal partners | City (Lead), DHS, Homeless Services, DBHIdS, PHA,Fair Housing Stakeholders, housing providers | City (Lead), PHA, DHCD, housing providers, DBHIdS, Homeless Services, Child Welfare and Juvenile justice system |
|-------------------------|--|---|---|
| Time- frame | I-5 years | I-3 years | I-5 years |
| Metrics & Milestones | Enforce compliance with City's Domestic violence ordinance PHA complies with HUD VAWA rules Secure funding to support development of units for individuals experiencing domestic violence Establish partnerships with developers to identify low-income units designated for survivors/victims and ensure units are accessible to individuals with disabilities Establish partnerships with community-based organizations to provide DV-specific and trauma- informed services for families living in permanent housing. | Secure funding for: 1) repairs to rental or owner occupied homes where families at risk of child removal due to unsafe conditions; 2) new rental housing for families at risk of children's removal due to homelessness, displacement due to eviction, utility shut offs, and unsafe conditions; & 3) housing for families ready for reunification | Work with partners to strengthen transition planning Identify youth-centric housing resources to be added to the homelessness services system, including additional Rapid Re-housing resources as well as innovative housing models such as host homes, youth- facilitated outreach and drop-in services, and shared housing. Pilot a Coordinated Entry and Assessment Based Housing Referral System using Transition Age Youth Vulnerability Index Service Prioritization Assistance Tool (TAV VI-SPDAT) at entry points, youth street outreach, Runaway and Homeless Youth funded programs, and a privately funded youth emergency shelter, Strengthen system-wide data sharing agreements to facilitate cross-system collaboration to identify and provide services to at-risk youth |
| Contributing Factors | Lack of Affordable Housing Options | Lack of Affordable and Housing Options Age and Condition of Affordable Housing: Disproportionate Housing Needs Displacement due to economic pressures | Lack of Affordable Housing Options |
| Fair Housing Issues | Segregation, R/ECAP, Disparities in Access to Opportunities | Segregation, R/ECAP, Disparities in Access to Opportunities | Segregation, R/ECAP, Disparities in Access to Opportunities |
| Strategies | Promote opportunities to promote stable permanent housing for survivors of domestic violence, stalking, and sexual assault Priority: Medium-High | Expand housing programs for families at risk of child welfare involvement due to homelessness, unaffordable or unsafe housing or ready for reunification Priority: Medium-High | Prevent homelessness for youth exiting the child welfare and juvenile justice systems. Priority: Medium-High |
| Goals | Expand permanent housing for homeless and specials needs individuals | Expand permanent housing for homeless and specials needs individuals | Expand permanent housing for homeless and specials needs individuals |
| # | 24 | 25 | 26 |

| Program Partners | City and PHA (Leads), DHCD, community partners, Office of Immigration Affairs (OIA), | City and PHA (Leads), DHCD, service providers, OIA, Fair Housing Stakeholders | PHA (Lead), PHA residents, service providers, CLS, Fair Housing Stakeholders | PHA (Lead), City, PHA residents, CLS, Fair Housing Stakeholders, PhillyRise | City (Lead), PCHR, TURN, CLS, LEP CBO, Tenant rights orgs, housing counseling agencies, Fair Housing Rights Center (FHRC) |
|-------------------------|--|---|--|--|--|
| Time- frame | I-5 years | I-5 years | l year 2-5 years | I-5 years | 1-5 years |
| Metrics & Milestones | City and PHA work with partners and stakeholders as needed to update and implement LAP, limited literacy materials, documents/outreach accessible to LEP residents. Work with LEP, housing network, other stakeholders to complete annual training for staff on LAP requirements PHA assesses options for strengthening fair housing compliance through additional training and testing City and PHA provide annual LAP performance compliance reports | DHCD and PHA work with AFFH stakeholder and housing counseling and LEP providers to create model LEP policy and procedures for partners. Utilize Office of Immigrant Affairs to assist in this effort | PHA reviews best practices and options for admissions and wait list administration to promote diversity consistent with applicable fair housing statutes and regulations, consulting as needed with local partners. PHA implements wait list policy modifications if identified in review, subject to PHA Board approval. | PHA periodically reviews and updates policies as needed to comply with HUD regulations on criminal records screening. PHA continues implementation of Second Chance Pilot initiative to provide housing opportunities to formerly incarcerated citizens in partnership with federal and state court systems. | Tenant rights providers/housing counseling agencies, including LEP counselors/CBOs, conduct monthly educational workshops serving 1,200 tenants annually |
| Contributing Factors | Lack of Access to Housing and Other Services | Lack of Access to Housing and other Services | Lack of access to Housing and other Services | Lack of access to Housing and other Services | Public and Private Discrimination |
| Fair Housing Issues | Segregation, R/ECAP, Disparities in Access to Opportunities | Segregation, R/ECAP, Disparities in Access to Opportunities | Segregation, RVECAP, Disparities in Access to Opportunities | Segregation R/ECAP, Disparities in Access to Opportunities | Segregation, Disproportionate Housing Needs; R/ECAP |
| Strategies | Fully implement Language Access Plans (LAP) and practices for Limited English Proficiency (LEP) individuals and ASL users Priority: High | DHCD and PHA assist their service providers as needed to develop model LEP and ASL policy and procedures | PHA reviews and enhances admissions and wait list policies as needed to support fair housing compliance Priority: High | PHA reviews and enhances policies as needed as relates to admission of those with criminal records and formerly incarcerated citizens Priority: High | Support Tenant Rights Workshops to educate low- income renters about Fair Housing rights. Priority: High |
| Goals | Ensure open access to all housing resources and programs | Ensure open access to all housing resources and programs | Ensure open access to all housing resources and programs | Ensure open access to all housing resources and programs | Expand fair housing outreach, education and enforcement activities |
| # | 27 | 28 | 29 | 30 | 31 |

| # | Goals | Strategies | Fair Housing Issues | Contributing Factors | Metrics & Milestones | Time- frame | Program Partners |
|----|--|---|---|---|---|-------------------------------|---|
| 32 | Expand fair housing outreach, education and enforcement activities | Support increased representation for low-income tenants in landlord-tenant court — current representation is less than ten percent. Priority: High | Segregation Disproportionate Housing Needs; R/ECAP | Public and Private Discrimination Displacement due to economic pressure | City, PHA, stakeholders/partners collaborate to identify resources/strategies to support Tenant representation in tenant/landlord disputes. More tenants are represented in court | 1-2 years 2-5 years | City (Lead), PCHR, FHRC TURN, CLS, LEP, CBO partners and other tenant rights/ legal aid groups. |
| 33 | Expand fair housing outreach, education and enforcement activities | Support outreach and housing counseling to help residents avoid predatory loans and to counsel clients with credit- repair; budgeting Priority: High | Segregation, Disproportionate Housing Needs; R/ECAP, | Lending Disparities | Counseling agencies to provide Anti Predatory, pre-purchase and financial literacy housing counseling — 2,000 individuals counseled annually | 1-5 years | City (Lead), Housing counseling agencies, NACs, LEP and CBO partners, Fair Housing Stakeholder Network |
| 34 | Expand fair housing outreach, education and enforcement activities | Support a range of Fair Housing education and outreach activities to increase housing options and access to opportunities for the protected dasses | Segregation, Disproportionate Housing Needs; R/ECAP | Lending Disparities, Lack communication between public agencies and residents | City and PHA to coordinate with fair housing agencies to conduct fair housing trainings to city agency and PHA staff and trainings for PHA and City sub- recipients. New employees and refresher trainings as needed | lyear 2-5 years | City and PHA (Leads), PCHR, FHRC, Equality Center |
| 35 | Expand fair housing outreach, education and enforcement activities | Support a range of Fair Housing education and outreach activities for Landlords to reduce unlawful evictions and promote open access to affordable housing Priority: Medium-High | Segregation, Disproportionate Housing Needs; | Public and Private Discrimination | City and PHA to work with non-profit legal aid providers, fair housing organizations, LEP, CBO partners to design workshops for Landlords to promote compliance w/ all Fair Housing laws and HUD guidance including criminal background checks Identify funding for workshop content and marketing campaign to reach Landlords including LEP. Update content as needed. Conduct 1-2 educational workshops a year contingent upon funding | l year l year 2-5 years | City and PHA (Leads), PCHR, FHRC, Equality Center, City, CLS, TURN, PA Law Center, LEP CBO partners, Police Dept. |
| 36 | Expand fair housing outreach, education and enforcement activities | Support increased code enforcement of violations related to housing quality and health/safety issues Priority: Medium-High | Segregation, Disproportionate Housing Needs; R/ECAP | Private Discrimination Lack of Affordable Housing options | P & D to work with L & I on coordinated/targeted code enforcement efforts and policies to promote increased housing quality. Code enforcement process contains clear and explicit steps to achieve compliance. | 1-2 years 2-5 years | City (Lead), P&D, L&I, Dept. of Health, tenant rights/legal aid groups, CBOs, LEP, Fair Housing Stakeholder Network |

| Program Partners | PCHR (Lead), DHCD, FHRC, PHA, Fair Housing groups, DVRPC, regional housing authorities, City agencies | City (Lead), DHCD, PHA, Fair Housing Stakeholder network, Fair Housing Stakeholder Network | City (Lead), PCHR, FHRC | City/PHA (Leads), DHCD, HUD, PHFA, third party developers, PHS, Commerce, nonprofits, banks, foundations | DHCD, PHA, HUD, PHFA, Private sector & nonprofit partners, MDO including Community Services partners, SDP, Commerce, PHS, Mayor's Office of Education, SDP, PCPC, Land Bank, OIA |
|-------------------------|--|--|---|--|---|
| Time- frame | < 1 year 1-5 years | l year 2-3 years 3-5 years | 1-2 years | 1-5 years 1-2 years | l year 2-5 years |
| Metrics & Milestones | Create Fair Housing Stakeholder Group Stakeholders meet in coordination with the (E)quality meetings to assess Fair Housing policy and progress with AFH goals/strategies— minimum twice annually | City reviews best practices for long-term affordability options such as tenant's right of first refusal and extended compliance periods. Explore feasibility for implementation in Philadelphia Implement feasible measures | Work with Philadelphia Commission on Human Relations (PCHR) to obtain HUD certification for substantially equivalent status | Norris — complete 257 new housing units and 1-2 commercial/retail projects and 4-5 neighborhood improvement projects. Sharswood housing units; PHA HQ; supermarket— PHA to submit Choice Implementation grant application to HUD | P & D will map and analyze investments, fixed assets, opportunities and needs in neighborhoods across the City. P & D will categorize areas based on strength/need and will create an investment plan to leverage current and proposed investments across a range of neighborhoods. P & D will work with partners to implement coordinated investment strategy for a range of neighborhoods. |
| Contributing Factors | Impediments to mobility, | Private Discrimination Lack of Affordable Housing options | Lack of Resources | Deportunities | Lack of Access to Opportunities Displacement due to Economic Pressures. |
| Fair Housing Issues | Segregation, R/ECAP, Disparities in Access to Opportunities | Segregation, Disproportionate Housing Needs; R/ECAP | Segregation, Disproportionate Housing Needs; R/ECAP | Segregation, R/ECAP, Disparities in Access to Opportunities, Disproportionate Housing Need | Segregation, R/ECAP, Disparities in Access to Opportunities, Disproportionate Housing Need |
| Strategies | PHA and City to establish Fair Housing Stakeholder group in partnership with local/ regional Fair Housing agencies, Advocacy groups, Housing Authorities, and Municipalities to ensure coordinated approach Priority: Medium-High | Explore best practices and policies to promote long-term affordability options Priority: Low-Medium | Identify new funding opportunities to support Fair Housing education and testing to ensure compliance with federal, state and local fair housing laws Priority: Low-Medium | Continue to support existing Placed-based strategies — Sharswood & Norris Choice, Promise Zone Priority: High | Create new Place-based Community Investment Strategy to leverage a range of public/private investments to strengthen communities and increase access to opportunities Priority: High |
| Goals | Expand fair housing outreach, education and enforcement activities | Expand fair housing outreach, education and enforcement activities | Expand fair housing outreach, education and enforcement activities | Promote coordinated approach to leverage public/private investments in R/ECAP and other areas to reduce disparities | Promote coordinated approach to leverage public/private investments in R/ECAP and other areas to reduce disparities |
| # | 37 | 38 | 39 | 40 | 14 |

| # | Goals | Strategies | Fair Housing Issues | Contributing Factors | Metrics & Milestones | Time- frame | Program Partners |
|----|---|--|--|--|--|---------------------|---|
| | Promote coordinated approach to leverage public/private investments in R/ECAP and other areas to reduce disparities | Promote Place-base Strategy to leverage public/private investments including housing in immigrant communities to increase access to housing and other opportunities Priority: Medium-High | Disparities in Access to Opportunities, Disproportionate Housing Need | Lack of Access to Opportunities Displacement due to Economic Pressures | Identify immigrant communities in need of affordable housing and other opportunities. Work with partners to implement coordinated housing and other investment strategy. | l year 2-5 years | City (Lead), DHCD, PHA, HUD, PHFA, private sector partners, Commerce, non-profits, banks, foundations, OIA, Land Bank |
| 43 | Expand educational attainment, economic development and self-sufficiency efforts | Encourage comprehensive connections between programs and services to alleviate poverty among low-income households — such as Earned Income Tax Credit (EITC, by ensuring that a point of entry to one program/service connects a recipient to other programs/services for which he/she is eligible | Disparities in Access to Opportunities | Lack of Access to Opportunities Lack of Income | Providers will convey information and offer direction to connect residents to benefits beyond the ones they are currently accessing, using LEP-targeted materials as appropriate — 1,500 residents will receive counseling to secure EITC. | 1-5 years | City (Lead), Service providers, CEO, DHCD, PHA, MOIA, housing counseling agencies, DHS |
| 44 | Expand educational attainment, economic development and self-sufficiency efforts | Promote technical assistance and training to small businesses to create and retain jobs — coordinate and align with other investments such as housing and commercial corridor activities to promote increased access to opportunity Priority: High | Disparities in Access to Opportunities | Lack of Access to Opportunities Lack of Income | TA provided to 800 Small businesses and 250 jobs are created or retained annually | 1-5 years | City (Lead), Commerce, DHCD, PIDC, TA providers, LEP and CDBD groups, Fair Housing Stakeholders |
| 45 | Expand educational attainment, economic development and self-sufficiency efforts | Return vacant and blighted properties back into productive use. Priority: High | Disparities in Access to Opportunities | Lack of access to opportunities | Coordinate and align with goals and strategies of Philadelphia LandBank to acquire and dispose of vacant land for gardens and open space and community development investments | I-5 years | City (Lead) DHCD, LandBank, CBO partners |
| 46 | Expand educational attainment, economic development and self-sufficiency efforts | Support coordination of services and educational supports through the City's Communities in Schools Priority: High | Disparities in Access to Opportunities | Lack of access to opportunities | City to launch implementation of Community Schools Initiative in and around high poverty areas in Philadelphia. Nine initial sites selected and total of 16 additional sites over the next 3 years | <1 year —3 years | City ((Lead), SDP, Mayor's Office of Education |

| | Goals | Strategies | Fair Housing Issues | Contributing Factors | Metrics & Milestones | Time- frame | Program Partners |
|----|--|---|---|--|---|------------------------|--|
| | Expand educational attainment, economic development and self-sufficiency efforts | Ensure a Philadelphia youth ages 3 to 4 enter kindergarten ready to learn Priority: High | Disparities in Access to Opportunities | Lack of access to opportunities | City to launch implementation of Pre-K Initiative creating 2,000 new pre-K slots in year 1 with minimum of 1,000 additional sites over 3 years | < lyear —3 years | City (Lead) Mayors Office of Education, Service Providers |
| I | Expand educational attainment, economic development and self-sufficiency efforts | Ensure youth 16-24 graduate high school and/or are job ready Priority: High | Disparities in Access to Opportunities | Lack of Access to opportunities | Young adults participate in job training program such as YouthBuild and PowerCorpPHL serve year | I-5 years | City (Lead), YouthBuild, CEO, PowerCorpPHL |
| | Expand educational attainment, economic development and self-sufficiency efforts | Promote increased access public transportation access for disabled and LEP residents Priority: Medium-High | Disparities in Access to Opportunities | Lack of Access to opportunities Lack of Income | Mayors Commission on Persons with Disabilities (MCPWD meet with SEPTA to assess progress to improve access for LEP and disabled individuals Explore potential for SEPTA to provide reduced fares for low-income residents | 1-5 years 1-2 years | Mayors Commission on Persons with Disabilities (MCPWD) (Lead)), Fair Housing Stakeholders, SEPTA, Fair Housing Advocates |
| 50 | Expand educational attainment, economic development and self-sufficiency efforts | Implement economic self-sufficiency and jobs skills workshops to assist PHA-residents to obtain and retain jobs Priority: Medium-High | Disparities in Access to Opportunities | Lack of access to opportunities | Residents served annually through PHA Community Partners and economic self-sufficiency programs (estimate 100 annually) Coordinate and leverage with existing non- profit, community based programs, including LEP programs | I-5 years I-5 years | PHA (Lead), PHA residents, community partners. LEP partners |
| I | Expand educational attainment, economic development and self-sufficiency efforts | Promote immigrant hubs to address language barrier for LEP access to opportunities in high opportunities areas. Priority: Low-Medium | Disparities in access to opportunities | Lack of Access to Opportunities | City, PHA and AFFH stakeholder network to work with LEP and CBO partners to break down language and cultural barriers to promote access to public programs and neighborhood amenities | I-5 years | City (Lead), DHCD, PHA, LEP, CDBD, MOIA, housing counseling, NACs and other public agencies |
| 52 | Expand educational attainment, economic development and self-sufficiency efforts | Promote improved health outcomes Priority: Low-Medium | Disparities in Access to Opportunities | Lack of access to opportunities | AFH Stakeholders to convene range of health organizations/ networks such as COACH to create strategy for improved access to range of health services Coordinate sustainable and greening programs in areas with low air quality | 1-2 years | Fair Housing Stakeholders (Lead), City, non-profit/ for- profit health provider network PWD, MDO, Clean Air Council, PHS |

AFH Stakeholders

DHCD expanded its consultation process as it developed its Assessment of Fair Housing. In addition to obtaining resident input through a survey, multiple community focus groups, public housing resident roundtables and public hearings, DHCD and the Philadelphia Housing Authority convened a group of stakeholders representing local and regional organizations (see list below). These organizations included forprofit and nonprofit developers, fair housing and legal services providers, community-based organizations, foundations, lenders, health care and other service providers, educational institutions, advocacy groups, research organizations and a range of government agencies.

Table 21: AFH Participating Stakeholders

| Stakeholders |
|---|
| Action Wellness |
| Building Industry Association (BIA) |
| Ceiba |
| Community Empowerment and Opportunity |
| Community Legal Services |
| Department of Behavioral Health (DBH) |
| Department of Community and Economic Development (DCED) |
| ECAD |
| Elon Development Co. |
| Fair Housing Rights Center in Southeastern Pennsylvania |
| Federal Reserve Bank Philadelphia |
| Habitat for Humanity Philadelphia |
| HACE |
| Housing Equality Center of PA |
| Hunting Park NAC |
| Impact Services |
| Innova |
| JEVS |
| Korean Community Development Services Center |
| Liberty Resources |
| LISC |
| Lutheran Settlement House |
| Mayor's Commission on People with Disabilities |
| Michaels Development Company |
| Office of Homeless Services |
| Office of Immigrant Affairs |
| People's Emergency Center (PEC) |

| Pennrose Properties, LLC | | | | |
|---|--|--|--|--|
| Pew Charitable Trust | | | | |
| Philadelphia Chinatown Development Corp. | | | | |
| Philadelphia Commission on Human Relations | | | | |
| Philadelphia Corporation for Aging (PCA) | | | | |
| Philadelphia Housing Authority (PHA) | | | | |
| Philadelphia VIP | | | | |
| PNC Bank | | | | |
| Project HOME | | | | |
| Public Citizens for Children and Youth (PCCY) | | | | |
| Public Interest Law Center | | | | |
| Rebuilding Together Philadelphia | | | | |
| SeniorLAW Center | | | | |
| SEPTA | | | | |
| Temple University | | | | |
| The Reinvestment Fund | | | | |
| TURN | | | | |
| Women's Community Revitalization Project (WCRP) | | | | |

Written Standards for Providing ESG Assistance

Emergency Shelter

Homeless Services requires all contracted emergency housing providers, including those receiving ESG funds, to comply with its Emergency Housing Standards. The Emergency Housing Standards were created to provide City contracted agencies with a clear set of guidelines and requirements for the operation of emergency housing facilities in Philadelphia. Homeless Services is currently in the process of revising these standards, but the guiding principles will remain ensuring individuals and families living in emergency housing

- a safe environment
- treatment with dignity and respect
- provision of housing and related services without regard to race, ethnicity, age, gender, disability, or sexual orientation.

The Office of Homeless Services and its contracted emergency housing agencies provide the following services to facilitate self-sufficiency and independence:

- Safe, temporary emergency shelter;
- Housing-focused, person-centered, strengths-based case management services;
- Assistance with obtaining housing;
- Referrals to supportive services for special populations such as children, clients with disabilities, clients with behavioral health needs, veterans, etc.; and
- A savings program to enable clients to save income toward housing.

Homeless Services intake provides a centralized access point for households experiencing homelessness and in need of emergency housing services. Short-term accommodation is based on an assessment of needs for vulnerable individuals and families to resolve an immediate housing crisis. When possible, households are diverted to other suitable resources, either within Homeless Services or within the community, for the purpose of exploring housing options other than shelter placement. A Homeless Services social worker will explore housing options and alternatives with the client such as the feasibility of staying with relatives or friends. After assessing the client's situation, a determination is made to refer to either a contracted emergency housing program or other appropriate resources that meet the household's needs. Households must meet HUD's definition of homelessness for placement into emergency housing. By 2018, intake staff a Vulnerability Index - Service Prioritization Decision Assistance Tool (VI-SPDAT) assessment will enable appropriate referrals through the City's coordinated entry system (details above).

Emergency housing staff must conduct an intake interview with all clients at entry to the facility or within 24 hours after the referral of the client to the facility. The intake interview must be conducted in a private area and must include a review of Client Rights and a review and update of client entry assessment information in HMIS. Clients admitted during the weekend must receive an intake interview the next business day.

Emergency housing staff must provide all clients with an orientation to the program that includes a review of emergency housing participation requirements and expectations.

A case manager must initiate contact with clients within 3 to 5 days after referral to the assigned facility and/ or assignment of the case and must conduct an initial interview with the client within 5 to 10 days of initial contact. This interview includes an initial assessment of the client's needs, to obtain information regarding the client and the client's situation. It also includes beginning to develop a service plan with the client that takes into account client strengths and capabilities. Service planning aims to address any challenges which impair/inhibit the client from obtaining and sustaining housing. The service planning process must be collaborative, interactive, and must include input from the client regarding goals.

The case manager must meet face to face with each assigned client on a biweekly basis to monitor the client's achievement of goals established in the service plan, making adjustments, additions, or deletions when necessary.

All providers are to establish a schedule for Client Progress Reviews (CPR). The CPR review team participants should include the client, case management staff, behavioral health staff, Department of Human Services staff, if appropriate, and emergency housing staff.

When a client plans to move on from emergency shelter, the case manager engages in a planned termination process to review with the client progress toward meeting housing goals and other service plan goals, to discuss the new responsibilities and challenges that accompany a new housing arrangement, and to assist the client with obtaining any resources needed to support the new housing arrangement. The case manager must conduct an exit interview and complete a HUD exit assessment in HMIS when the client exits the program.

There may be instances during the course of service provision, in which a client demonstrates behavior that threatens the safety of the client or others in the facility and that may present the need to restrict or terminate program participation. These prohibited behaviors include:

- Physical violence or threats of violence towards other clients or staff.
- Terroristic threats towards other clients or staff.
- Possession of a weapon.
- Destruction of property.
- Possession, sale, use, or distribution of drugs and alcohol.
- Persistent verbal abuse.
- Refusing reasonable mandatory searches conducted by staff and/or security.
- Illegal activity on site (Examples: Theft, rape, stealing).

The client has right to appeal the provider's decision to restrict/terminate them from services due to inappropriate/prohibited behavior.

Both an electronic record in the Homeless Management Information System (HMIS) and a hard copy record are required for all households in emergency housing.

Rapid Re-housing and Prevention

Rapid rehousing services target families and individuals who are currently residents of emergency housing programs. Prevention services target families and individuals at risk of homelessness. The goal of both is to allow households to secure stable permanent housing, either market rate or subsidized, by identifying housing options or working with existing subsidized housing providers and providing the household with the rental assistance, housing relocation, and stabilization services needed to prevent a return to homelessness.

Households may receive short- or medium-term rental assistance for up to 12 months and financial assistance with security deposits, utilities or moving costs. Households will receive assistance with locating and securing affordable housing. All households that receive more than one month's rent or utility assistance will also receive Housing Stabilization Services. Housing Stabilization Services may include housing and budget counseling and referrals/linkages to other services as needed. All intake and service information must be tracked in HMIS.

Each household is limited to a maximum of 24 total months of rapid rehousing assistance over the course of any three-year period. If arrearage assistance is provided, the number of months should be included in the total months of assistance, not to exceed 24 months. Homelessness prevention assistance will only be provided once within a twelve-month period.

➤ Eligible Rapid Re-housing Participants/Heads of Households:

- 1. Must be 18 years of age or older, or provide documentation of legal emancipation.
- Referred from Emergency Housing, households meet the HUD definition of "literally homeless."

Eligible Prevention Participants under ESG regulations:

An individual or family who:

(i) Has an annual income below 30% of median family income for the area;

AND

(ii) Does not have sufficient resources or support networks immediately available to prevent them from moving to an emergency shelter or another place defined in Category 1 of the "homeless" definition;

AND

- (iii) Meets ONE of the following conditions:
- (A) Has moved because of economic reasons two or more times during the60 days immediately preceding the application for assistance;
- (B) Is living in the home of another because of economic hardship;

- (C) Has been notified that their right to occupy their current housing or living situation will be terminated within 21 days after the date of application for assistance;
- (D) Lives in a hotel or motel and the cost is not paid for by charitable organizations or by Federal, State, or local government programs for low-income individuals;
- (E) Lives in an SRO or efficiency apartment unit in which there reside more than two persons or lives in a larger housing unit in which there reside more than one and a half persons per room;
- (F) Is exiting a publicly funded institution or system of care;
- (G) Otherwise lives in housing that has characteristics associated with instability and an increased risk of homelessness, as identified in this *Consolidated Plan*.

OR

An unaccompanied child or youth who does not qualify as homeless under the ESG homeless definition, but qualifies as homeless under another Federal statute.

OR

A child or youth who does not qualify as homeless under the ESG homeless definition but who qualifies as homeless under section 725(2) of the McKinney-Vento Homeless Assistance Act, and the parent(s) or guardian(s) or that child or youth if living with him or her.

ESG Funds for Rapid Re-Housing and Prevention can be used for the following activities:

- 1. Rental Assistance, including:
 - a. Rental arrearages up to 6 months
 - b. Short-term (1 to 3 months)
 - c. Medium-term (4 to 24 months)
- 2. Financial Assistance, including
 - a. Security Deposits
 - b. Utility Assistance
 - i. Arrearages up to 6 months only if the utility bill is a barrier to the household moving into permanent housing
 - ii. Utility deposits (only after all other utility programs for low-income residents have been exhausted)
 - iii. Utility payments (only after all other utility programs for low-income residents have been exhausted)
 - c. Moving Costs
- 3. Services Costs, including:
 - a. Housing search and placement assistance
 - b. Housing stability case management

> Additional guidelines regarding Rapid Re-Housing rental and financial assistance:

- 1. Assistance provided in more than one category (i.e. rental arrearage and utility arrearage) for the same month would be considered one month of assistance.
- 2. Rental assistance covers the portion of the rent remaining after the household contributes 30 percent of its monthly income.
- 3. All payments must be made to third parties, such as landlords or utility companies.
- 4. All packages of assistance must be approved by a Provider Agency supervisor or program manager.
- 5. ESG funds cannot be used for the following activities:
 - a. Mortgage assistance
 - b. Food
 - c. Transportation
 - d. Furniture
 - e. Other consumer debt

Citizen Participation Plan

Citizen Comment on Citizen Participation Plan

The Division of Housing and Community Development (DHCD) believes that citizen participation and planning are central to the success of neighborhood revitalization efforts. Because of limited resources, government's direct impact on a neighborhood will always fall short of its needs. A neighborhood revives when its residents are confident that it can improve. Residents then contribute their time, energy and finances to the process. Such confidence will grow from direct involvement in revitalization programs sponsored by government and the private sector. Accordingly, DHCD adopts the following Citizen Participation Plan as part of its *Consolidated Plan* and *Annual Action Plan* and sets forth the City's policies and procedures for citizen participation.

Encouragement of Citizen Participation

DHCD encourages citizen participation in its housing and community development program – including in the development of the Assessment of Fair Housing (AFH), any revisions to the AFH, the development of the *Consolidated Plan* and *Annual Action Plan*, substantial amendments to the *Consolidated Plan* and *Annual Action Plan*, and the *Consolidated Annual Performance and Evaluation Report* – in a variety of ways. (In the context of this plan, "citizen" refers to any member of the public wishing to provide input to DHCD.) As required, DHCD takes appropriate actions to encourage the participation of all residents, including lowand moderate-income persons, particularly those living in revitalization areas, slums and blighted areas and in areas where CDBG funds are proposed to be used, minorities, non- English speaking persons, persons with disabilities and residents in general of predominantly low- and moderate- income neighborhoods.

DHCD also encourages the participation of local and regional institutions, Continuums of Care, and other organizations, including businesses, developers, nonprofit organizations, philanthropic organizations, and community-based and faith-based organizations in the process of developing and implementing the AFH, the *Consolidated Plan* and the *Annual Action Plan*.

DHCD, in conjunction with the Philadelphia Housing Authority (PHA), encourages the participation of residents of public and assisted-housing developments, including any resident advisory boards, resident councils and resident management corporations in the process of developing and implementing the AFH, the *Consolidated Plan* and the *Annual Action Plan*, along with other low-income residents of targeted revitalization areas in which the developments are located. DHCD provides information to PHA about the AFH, strategy to Affirmatively Further Fair Housing (AFFH), *Consolidated Plan* and *Annual Action Plan*

activities related to its developments and surrounding communities so that PHA can make this information available at the annual public hearing required for the PHA Plan.

To encourage citizen participation, DHCD funds a network of Neighborhood Advisory Committees (NACs) to serve residents of low- and moderate- income areas by coordinating City services, conducting block surveys, promoting CDBG-funded programs, preparing neighborhood plans, and commenting on proposed housing and community development projects. NAC service areas by and large track those areas with minority concentration and low- and moderate-income concentration. Similarly, the Commerce Department funds neighborhood-based business associations located in key target areas for investment.

DHCD further promotes citizen involvement in its program by producing press releases, blog posts and social media posts, as well as encouraging citizens to sign up for a mailing list that as of April 2021 had approximately 2,000 persons on it. In addition, public hearings are held as described below and a *Proposed Consolidated Plan* and/or *Proposed Annual Action Plan* is published in order to elicit public input and comment. Those hearings and those Plans are publicized through ads in a newspaper of general circulation, e-mails to the mailing list, the DHCD website and social media.

Language Access Needs

In 2015 the citizens of Philadelphia voted to approve an amendment to the Philadelphia Home Rule Charter requiring City agencies to develop and implement a Language Access Plan. In May 2016 Mayor Jim Kenney issued an executive order launching Language Access Philly, a city-wide program designed to bridge the access gap by making it easier for residents with Limited English Proficiency (LEP) to obtain essential public information and services. The executive order also identified the Office of Immigrant Affairs, formerly known as the Mayor's Office of Immigrant and Multicultural Affairs, as the lead agency for the development and implementation of Language Access Plans. Under the guidance and direction of the Office of Immigrant Affairs, and by analyzing Limited English Proficiency data provided by HUD, DHCD assessed the language needs of non-English-speaking residents in Philadelphia, developed its Language Access Plan, and has identified and is implementing reasonable steps to provide language assistance, including translation of notices and other vital documents, to ensure meaningful access and participation.

Development of Assessment of Fair Housing

As soon as is feasible after the start of the public participation process, DHCD makes HUD-provided data and any other supplemental information DHCD plans to incorporate into its AFH available to residents, public agencies and other interested parties. This data, or links to other websites containing this data, will be on the DHCD website.

To obtain the views of the community on AFH-related data and affirmatively furthering fair housing in the City's housing and community development programs, at least one public hearing will be held before the proposed AFH is published for comment.

DHCD will publish a Proposed AFH for review and comment by residents, public agencies and other interested parties. The contents of the Proposed AFH will be briefly summarized and its availability is advertised in a newspaper of general circulation, as required by regulation. Copies of the Proposed AFH will be made available to citizens on the DHCD website, at selected public libraries and a reasonable number of copies are available for free directly from DHCD. In addition to the newspaper ad, the availability of the Proposed AFH will be publicized on the DHCD website, via an e-mail to DHCD's electronic mailing list and through social media.

Prior to preparing a Final AFH, DHCD will consider any comments or views of residents of the community received in writing or orally at the public hearings. A summary of these comments or views, and a summary of any comments or views not accepted and the reasons why will be included in or attached to the Final AFH.

Revising an Accepted AFH

Under federal regulations, the Citizen Participation Plan must specify the criteria the City will use for determining when to revise an accepted AFH.

Guidelines for Revising an Accepted AFH

In compliance with federal requirements, the criteria for revisions to an accepted AFH are when:

- a material change¹ occurs;
- upon written notification from HUD specifying a material change that requires the revision.

When a revision due to a material change is required, it will be submitted to HUD within 12 months of the onset of the material change, unless HUD specifies a later deadline. When HUD has provided written notification specifying a material change that requires a revision, HUD will specify a date by which the revision must be submitted.

¹ A material change is a change in circumstances in the city that affects the information on which the AFH is based to the extent that the analysis, the fair housing contributing factors, or the priorities and goals of the AFH no longer reflect actual circumstances.

Whenever a revision to an accepted AFH is proposed, the City will follow the notice and comment process applicable to *Annual Action Plan* substantial amendments.

If comments or views are received, they will be considered before revising the AFH. If the City deems appropriate, it will modify the proposed revisions. A summary of these comments or views, and a summary of any comments or views not accepted and the reasons why, will be attached to the revision.

Development of Consolidated Plan and Annual Action Plan

DHCD follows a public engagement process that provides the public with multiple opportunities to review and comment during the development of the *Consolidated Plan* and *Annual Action Plan* prior to submission to HUD.

Needs Assessment

Prior to developing its *Consolidated Plan* or *Annual Action Plan* DHCD holds a hearing to solicit comment on the previous year's performance and the housing and community development needs in Philadelphia. This hearing will be advertised in a newspaper of general circulation and publicized on DHCD's website, via an email to DHCD's electronic mailing list and through social media. The ad in the newspaper will note the availability of the *Consolidated Annual Performance and Evaluation Report*, or *CAPER*, which outlines the previous year's performance.

Proposed Consolidated Plan or Annual Action Plan

DHCD makes available every five years a *Consolidated Plan* and each year a *Proposed Annual Action Plan* for review and comment by residents, public agencies and other interested parties. The *Annual Action Plan* includes the amount of assistance that the City expects to receive (including grant funds and other income), the range of activities that the City proposes to undertake, including the estimated amount that will benefit persons of low and moderate income. The City's Relocation Plan, which sets forth the City's plan to minimize the displacement of persons and to assist any persons displaced, even if the City expects no displacement to occur, is also included. This information is made available prior to a public hearing (see below) on the DHCD website and in other locations (see below).

The contents of the *Proposed Consolidated Plan* and/or *Proposed Annual Action Plan* are briefly summarized and its availability is advertised in a newspaper of general circulation, as required by regulation. Copies are made available to citizens on the DHCD website. In addition to the newspaper ad, the availability of the *Proposed Consolidated Plan* and/or *Proposed Annual Action Plan* is publicized on the DHCD website, via an e-mail to DHCD's electronic mailing list and through social media.

DHCD provides a period for public comment of not less than 30 calendar days for the *Annual Action Plan* following the publication of the *Proposed Plan(s)*. During this period Philadelphia City Council holds a public

hearing to obtain citizen input into the *Consolidated Plan*ning process and as part of the process to pass the ordinance – to which the *Consolidated Plan* or *Annual Action Plan* is an attachment – authorizing the City to apply to HUD for CDBG, HOME and other funding.

Public notice is provided consistent with City Council's own rules regarding public notice for public hearings. Comments offered during the comment period and at this hearing are incorporated into the *Final Consolidated Plan* and/or *Final Annual Action Plan*.

Final Consolidated Plan or Final Annual Action Plan

Prior to preparing a *Final Consolidated Plan* or *Final Annual Action Plan*, DHCD will consider any comments or views of residents of the community received in writing or orally at the public hearings. A summary of these comments or views, and a summary of any comments or views not accepted and the reasons why will be included in the *Final Consolidated Plan* or *Final Annual Action Plan*.

Amendment Policy

Under federal regulations, the Citizen Participation Plan must specify the criteria the City will use for determining what changes in the City's planned or actual activities constitute a substantial amendment to the *Annual Action Plan*. The City realizes these requirements ensure that the public is informed of decisions that would affect them and give citizens adequate opportunities for review and comment.

Annual Action Plan Substantial Amendment Guidelines

In compliance with federal¹ requirements, the criteria for a substantial amendment to the *Annual Action Plan* are when:

- the City decides not to carry out an activity originally described in the Annual Action Plan;
- the City decides to carry out a new activity or an activity not specifically identified in the *Annual Action Plan*;
- there is a substantial change in the purpose of an activity, that is, a change in the type of activity or its ultimate objective. For example, an amendment would be required if a construction project originally designed to be residential is ultimately proposed to be commercial;
- there is a substantial change in proposed beneficiaries, such as a change in income, area benefit or limited clientele;
- there is a change in the use of CDBG funds from one eligible activity to another;
- there is a reduction of greater than twenty-five percent (25%) of total activity category funding.

¹ For purposes of local regulations, "activity" is defined here as a program, such as Basic Systems Repair Program, or a budget category, such as Interim Construction Assistance, if there is no program identified under the budget category.

Other situations could also arise that involve a substantial change to a proposed activity. In such cases, the City will amend its *Annual Action Plan* to ensure that citizens are informed of proposed changes and to allow for public input.

Whenever an amendment to the *Annual Action Plan* or the Citizen Participation Plan is proposed, the City will provide notice of the proposed amendment to the individuals and organizations on DHCD's electronic mailing list, publish notice of the proposed amendment in a newspaper of general circulation, guidance as to where it may be reviewed, and a means of submitting written comments. A minimum of five calendar days will be provided for the public to comment in writing for an amendment to *Annual Action Plans* 2019-2020 and 2020-2021 and a minimum of 30 calendar days for subsequent *Annual Action Plans*. The newspaper notice will indicate that if no comments are received, the City will proceed with adoption of the amendment without further notification. The notice will also state that the public may receive a copy of the finalized amendment upon request.

If comments or views are received, they will be considered before adopting the amendment. If the City deems appropriate, it will modify the proposed amendment. A summary of these comments or views, and a summary of any comments or views not accepted and the reasons why, will be attached to the substantial amendment.

The City will submit a description of the adopted amendments to HUD. If comments have been received, the City will publish notification of the availability of the finalized amendment in a newspaper of general circulation. This notification will state that the public may receive a copy of the adopted amendment upon request.

Local regulations additionally require that the CDBG Plan (now part of the *Annual Action Plan*) must be amended when a revenue line item is proposed to change by at least 10% and at least \$500,00 based on new revenues or revenues either falling short of or exceeding projections for that fiscal year. In this situation, the City will follow the notification and comment process outlined above.

City Council will schedule a public hearing to allow for citizen participation. Notice of public hearings held by City Council will be in accordance with Council's public notice requirements. If the City is unable to hold open public hearings in person, the City will be allowed to hold virtual public hearings at which the public will be able to comment.

If the amendment is approved by City Council as submitted, it will be adopted after the hearing. If the hearing results in a revision that is ultimately adopted by City Council, the City will publish notification of the availability of the revised amendment in a newspaper of general circulation. This notification will state that the public may receive a copy of the finalized amendment upon request.

The City will submit a description of the adopted changes to HUD.

Cancellation of a Proposed Amendment

If the City decides not to finalize a proposed amendment, it will advertise its intention to cancel the proposed amendment in a newspaper of general circulation.

Consolidated Annual Performance and Evaluation Report

DHCD publishes annually a *Consolidated Annual Performance and Evaluation Report (CAPER)*, and makes a draft of the report available for citizen review and comment. The contents of the draft *CAPER* are briefly summarized and its availability advertised in a newspaper of general circulation, as required by regulation. Copies of the *CAPER* are made available to citizens on the DHCD website, at selected public libraries and a reasonable number of copies are available for free directly from DHCD. In addition to the newspaper ad, the availability of the *CAPER* is publicized on the DHCD website, via an e-mail to DHCD's electronic mailing list and through social media. DHCD provides a period of public comment of not less than 15 calendar days following the publication of the draft *CAPER*. DHCD considers any comments received in writing, or orally at public hearings, in preparing the *CAPER*. A summary of comments received or views is attached to the *CAPER*.

Public Hearings

DHCD and/or City Council holds at least two public hearings a year*, each at a different stage of the program year, to obtain residents' views and to respond to proposals and questions. At least one hearing is held prior to publishing the *Proposed Consolidated Plan* or *Proposed Annual Action Plan* to obtain the views of residents on housing and community development needs and actions for affirmatively furthering fair housing consistent with the AFH and to review past program performance. At least one hearing to consider the development of proposed activities and proposed strategies is held in City Council after the publishing of the *Proposed Consolidated Plan* or *Proposed Annual Action Plan* and the submission of the *Plan(s)* to City Council. This hearing is held as part of City Council's adoption of the ordinance that authorizes the City to apply for funding.

To obtain the views of the community on AFH-related data and affirmatively furthering fair housing in the City's housing and community development programs, the City will hold at least one public hearing before the proposed AFH is published for comment.

Each hearing is advertised in a newspaper of general circulation, as required by regulation. In addition to the newspaper ad, notice of the hearing is publicized on the DHCD website, via an e-mail to DHCD's electronic mailing list and through social media. Hearings are held at times and places convenient to actual and potential beneficiaries and that are accessible to persons with disabilities. Upon request, DHCD provides translators for its public hearings where a significant number of non-English speaking residents can be reasonably expected to participate.

DHCD and City Council hearings may be held in a virtual format. Instructions as to how the public may comment will be provided.

^{*} These hearings do not include any hearings related to the AFH, which is produced on a different, five-year schedule.

Access to Local Meetings

DHCD will provide at least two weeks' notice of DHCD-sponsored public hearings and public meetings that are part of the Consolidated Planning process. Notice of hearings held by City Council will be in accordance with Council's public notice requirements. At least one of any series of hearings or meetings will be held at a location that is accessible to physically disabled persons.

Availability to the Public and Access to Information

DHCD is committed to providing citizens, community organizations, public agencies and other interested parties with the opportunity to review information and records relating to the *Consolidated Plan* and *Annual Action Plan* and DHCD's use of assistance under the programs. Copies of the *Consolidated Plan* and *Annual Action Plan* as adopted, the HUD-accepted AFH and the *Consolidated Annual Performance and Evaluation Report* are placed in the Government Publications departments of the Central, South Philadelphia, Northeast Regional, Northwest Regional and West Regional branches of the Free Library of Philadelphia and are available online at www.phila.gov/dhcd. Copies of revisions to the AFH and *Annual Action Plan* substantial amendments are available from DHCD. Sections of these documents will be translated into other languages or into other media upon request, including into forms accessible to persons with disabilities. Citizens and citizen groups will have access to public records for at least five years, as required by regulation.

Access to Records

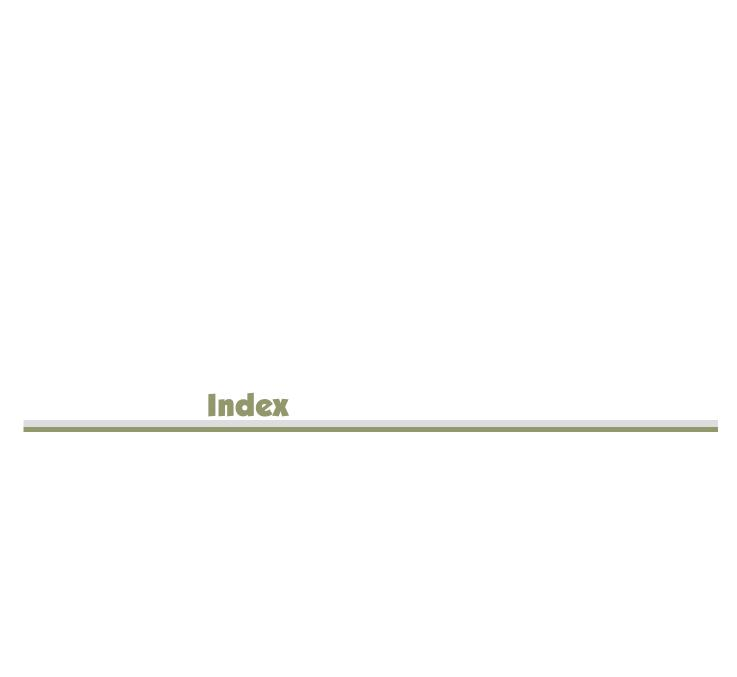
DHCD provides residents of the community, public agencies and other interested parties with reasonable and timely access to information and records relating to the AFH, the *Consolidated Plan* and the *Annual Action Plan* and to the use of assistance under the programs covered by the Plan for the preceding five years.

Technical Assistance

DHCD participates in a structured program of technical assistance to help neighborhood-based organizations and other groups representative of persons of low- and moderate-income participate in housing and community development programs. This program of technical assistance may include information about commenting on the AFH and in developing proposals for funding assistance under any of the programs covered by the *Annual Action Plan*. In addition, DHCD funds citizen participation in income-eligible areas of the City through the NACs and similar community-based nonprofit organizations.

Citizen Complaints

DHCD considers all resident complaints on the *Consolidated Plan, Annual Action Plan*, any amendments, the AFH, any revisions and the annual performance report. Where practicable, DHCD will provide a written answer to written complaints within 15 working days. If not practicable, DHCD and its delegate agencies will respond within 15 working days, stating the reasons for the delay.



Index

Symbols

17th and Federal - 8

22nd Police District - 62, 99, 121

22nd Police District Justice Assistance Grant - 99

```
32nd and Cecil B. Moore Homeownership - 8
92.205(b) - 40
419 Chandler Supported Independent Living - 8
1260 Housing Development Corp. - 18, 2, 4, 5, 6, 7, 8
2415 N. Broad St. - 10
3909 Haverford Ave. - 9
4200 Stiles Street - 8
A
Accessible Housing Program - 54
ACHIEVEability - 18, 93, 107, 110, 111, 119, 4, 6
ActionAIDS - 29, 64, 82, 83, 109, 152, 5
Action Wellness - Appendix 34
Adaptive Modifications Program (AMP) - 4, 47, 49, 56, 61, 64, 71
affordable housing - 40, 44, 62, 136, 137
Affordable Housing Center of Pennsylvania - 116
Affordable Housing Center of Philadelphia - 118
Affordable Housing Centers of Pennsylvania - 18, 109
AIDS Activities Coordinating Office - 19
Allegheny West Foundation - 107, 117, 7, 9
Ann Thomas Presbyterian - 10
Anthony Wayne III - 10
Anthony Wayne Senior Housing II - 9
Apartments at Cliveden - 8
Apartments at New Market West - 106
Arab American CDC - 10
ARRA - 55
Asociación Puertorriqueños en Marcha (APM) - 29, 107, 109, 111, 117
      APM Preservation - 10
      APM Townhouses - 2
Assessment of Fair Housing - 37
Autism Living and Working - 8
```

Bartram Choice Neighborhood - 121

B

Basic Systems Repair Program (BSRP) - 2, 55, 64, 69, 137 Beech Interplex, Inc. - 107, 117 Belfield Avenue Townhomes - 8 Bernice Elza Homes - 7 Bigham Leatherberry Wise Place - 10 Brewerytown-Sharswood CDC - 111 Building Industry Association (BIA) - Appendix 34 Burholme Senior Residences - 8 Business Attraction & Expansion - 46 Business Loan Program - 60, 64, 75 C Calcutta House - 30, 4 Cantrell Place - 10 capacity building - 82 Capacity-Building Assistance - 46, 56, 57 Capacity Building for CDCs - 64, 80 Carol Ann Campbell Residences - 9 Casa Farnese - 6, 8 Casa Indiana - 117, 11 Cashel - 8 CATCH, Inc. - 30, 6, 8 Catholic Social Services - 30, 64, 83, 152, 6, 10 CDC Tax Credit Program - 46, 48 CDC Tax Credits - 54, 56 Cecil B. Moore Homeownership Zone - 3, 6, 7, 8 Cedars Village - 9 CEIBA, Inc - 19, Appendix 34 Centennial Village - 10 Center City Affordability Initiative - 11 Center in the Park - 19, 109, 110, 115, 4 Central Philadelphia Development Corp. - 107, 118 Chestnut Hill CDC - 107, 115 Choice Neighborhood - 121 chronically homeless - 16 City Bond Financing - 42 City Council Hearing - 12, 13

Bartram/Kingsessing (Southwest Philadelphia) - Choice Planning Grant - 98

```
City General Fund - 38, 39, 4243,
Clarifi - 109, 118
Clearfield Place at Venango - 7
Commerce - 46, 50, 57
commercial corridors - 5, 10, 12, 77, 80, 97, 125, 137
Community Design Collaborative - 4, 20, 57, 64, 73, 107, 118
Community Development Block Grant (CDBG) - 1, 14, 38, 40, 45, 46, 50, 51, 52, 54, 55, 67, 68, 69, 70, 72,
      73, 74, 75, 76, 78, 79, 80, 81, 82, 145
Community Legal Services - 20, Appendix 34
Community Schools - 137
Community Ventures - 2, 3, 4, 5, 6, 8, 9, 10
Congreso - 109, 110, 152
Congreso de Latinos Unidos - 64, 84, 109, 110, 117
Connelly House - 8
consultation - 18, 19, 20, 21, 22, 23, 24, 25, 26, 27, 28, 29, 30, 31, 32, 33, 34, 35, 36, 37
Continuum of Care - 16, 17, 24, 31, 37, 42, 149
Covenant House - 8
Cross/Greenwich - 10
D
Dauphin House - 106, 117, Appendix 12
DCED - 47, 54
Delaware County - 152
Delaware County Department of Human Services - 65, 84
Delaware River City - 107, 117
Delaware River Waterfront Corporation - 107, 118
Depaul USA, Philadelphia - 31, 10
Diamond Street Preservation - 8
Dignity Housing - 24, 3, 4
disabled persons - 66
Diversified Community Services - 24, 110, 111, 118
Division of Housing and Community Development (DHCD) - 14, 54, 122, Appendix 14
Dual Diagnosis Program - 7
E
Earned Income Tax Credit (EITC) - 5, 52, 55, 64, 74, 137
East Falls Development Corporation - 107, 115
East Passyunk Avenue BID - 107, 118
Eli Apartments - 9
Elon Group - 10
```

Emergency Shelter - 53

```
Emergency Solutions Grant (ESG) - 1, 4, 41, 48, 54, 56, 64, 70, 148, 151, Appendix 36, Appendix 38,
      Appendix 39
Employer Assisted Housing Program - 67
Energy Coordinating Agency (ECA) - 24, 52, 55, 64, 72
Enterprise Center - 111
Esperanza - 23, 109, 2
Evelyn Sanders - 7, 8
eviction - 3
Eviction Prevention - 48, 52, 55, 64, 68
F
Fairmount - 107, 117
Fairthorne - 10
Family Services Association of Bucks County - 65, 86
Family Services of Chester County - 65, 87, 152
Family Services of Montgomery County - 65, 87
Fattah Homes - 7
Fitzwater Homes - 106, 118, Appendix 12
Foreclosure/Eviction Prevention - 48, 52, 55, 64, 67
Foreclosure Prevention - 19, 52, 55, 67, 109
Forgotten Blocks - 7, 9
Francis House - 11
Francisville East - 8
Francisville Neighborhood CDC - 107, 118
Francisville VI - 2
Frankford CDC - 107, 111, 116, 2, 7
Friends Rehabilitation Program, Inc. - 2, 3, 4, 5, 8, 25
G
GALA-Golden Age Living Accommodations - 11
Gaudenzia - 32, 65, 85, 152, 5, 7, 8, 9
Gaudenzia Foundation - 7, 9
Gaudenzia, Inc. - 32
Germantown Ave. Crisis Ministry - 110, 115
Germantown United - 111
Germantown United CDC - 107, 115
Gloria Casarez Residences - 10
Greater Philadelphia Asian Social Service Center (GPASS) - 109, 110, 111, 115
```

Н

```
Habitat for Humanity - 21, Appendix 34
HACE - 23, 107, 109, 110, 111, 116, 117, 5, 8, 9, Appendix 34
Hancock Manor - 8
Haven Peniel - 7
Haverford Avenue - 7
Heater Hotline - 2, 55, 137
HELP Philadelphia - 32
HELP Philadelphia IV - 10
HELP Philadelphia VI - 106, 117, Appendix 12
Henry Avenue Senior Campus I - 106, 117, Appendix 11
HERB - 6, 7, 8
HIV/AIDS - 4, 19, 25, 26, 29, 30, 32, 33, 34, 37, 66
HIV Housing Advisory Committee - 37
Hogar de Esperanza Phase II - 11
Hogar de Esperanza Phase III - 106, Appendix 12
HOME Investment Partnership (HOME) - 1, 14, 33, 38, 39, 40, 54, 55, 58, 62, 66, 70, 137, 146, 148
homeless - 16, 39, 40, 66, 70, Appendix 38, Appendix 39
Homeless and Special-Needs Housing - 66, 70, 71
Homeless and Special Needs Housing Production - 64
Homeless Assistance Fund, Inc. - 32
Homeless Management Information System (HMIS) - 17, 151, Appendix 37
homelessness - 43
Homeless Prevention Program - 56, 64, 71
Homeless Services - 18, 31, 37, 71, 151, Appendix 36
Homeowner Settlement Assistance - 64, 67
Homeownership Rehabilitation Program - 2, 4, 5, 6, 7, 8, 9
Hope Haven Preservation - 9
Horizon House - 3
Housing Choice Voucher Program - 44
Housing Counseling - 3, 5, 24, 26, 28, 29, 48, 49, 52, 55, 58, 64, 67, 93, 109, 115, 116, 117, 118, 119, 120
housing counseling agencies - 4, 67
Housing First - 37, Appendix 16, Appendix 21
Housing for Equity: An Action Plan for Philadelphia - 37, 138
Housing Opportunities for Persons With AIDS (HOPWA) - 1, 4, 14, 19, 37, 38, 41, 54, 55, 56, 135, 136, 152
Housing Trust Fund (HTF) - 1, 4, 38, 40, 43, 49, 54, 55, 66, 67, 68, 69, 71, 72, 73, 89, 91, 100
HTF-New - 54, 55
HUD - 40, 111
Hunting Park CDC - 111
```

Hunting Park NAC - 110, 117, Appendix 34

```
Impact Services - 25, 107, 117, 3, 4, 6, 7, 8
Ingerman - 2, 9
Ingersoll Commons - 10
Inglis Apartments at Elmwood - 106, 120, 7, Appendix 12
Innova - 10, Appendix 34
Intercommunity Action - 109, 115, 8
Intercultural Family Services - 109, 120
Interim Construction Assistance - Appendix 13
Iron Stone Strategic Partners - 9
Ivy Residence - 7
James Widener Ray - 8
Jannie's Place - 8
JBJ Soul Homes - 9
Jefferson Square - 4, 5
John C. Anderson Apartments - 9
K
Kairos House Preservation - 9
Kate's Place - 5
Kensington - 22, 109, 110, 111, 117
Keystone Communities - 1, 40, 43, 46, 47, 54, 56, 57
Korean Community Development Services Center - Appendix 34
LandCare - 61, 93
Latona Green - 10
Latona Street Project - 8
Lawrence Court - 8
lead-based paint - 140
Lehigh Park - 8
Lehigh Park II Repairs - 8
Liberty 52: Stephen F. Gold Residences - 11
Liberty at Disston - 9
Liberty at Welsh Road - 9
Liberty Community Integration - 7
```

Liberty Housing Development Corp. - 9

Liberty Resources - 22, 109, 118, 7, Appendix 34

Licenses and Inspections - 26

Lillia Crippen Townhomes Preservation - 106, 117, Appendix 12

Lindley Court Apartments - 10

LISC - 107, 118

Lofts at 2601 - 10

Low-Income Housing Tax Credits (LIHTC) - 39, 40, 44, 66, Appendix 16

Lutheran Settlement House - 33

M

Maguire-Willard - 11

Main Street - 56

Mamie Nichols Townhomes - 106, 118, Appendix 12

Manayunk Development Corp. - 107, 115

Mantua - 2, 6, 7

Mantua Choice - 121

Mantua Promise Zone - 98, 121

Mantua (West Philadelphia) – Choice Planning Grant - 98

Mayfair CDC - 107, 116

Mayor's Commission on People with Disabilities - Appendix 34

Mazzoni Center - 65, 85, 152

McKinney Continuum of Care Grant - 42

Merrick Hall - 9

Michaels Development Company - Appendix 34

Model Affirmative Marketing Plan (MAMP) - Appendix 15

Mortgage Foreclosure Prevention Program - 12

Moving to Work (MTW) - 44

Mt. Airy Corridor Mixed Use - 9, 10

Mt. Airy USA - 10, 107, 109, 115, Appendix 6

Mt. Vernon Manor - 110, 111, Appendix 9

Mt. Vernon Manor CDC/NAC - 119

Mt. Vernon Manor Phase II - Appendix 10

My Place Germantown - Appendix 8

N

Nativity BVM - Appendix 10

Neighborhood Advisory Committees - 4, 57, 72, 111

Neighborhood-Based Rental - 55, Appendix 18

Neighborhood-Based Rental Housing Preservation - 64, 69

Neighborhood-Based Rental Production - 49, 55, 64, 66

Neighborhood Benefit Strategy - Appendix 15

Neighborhood Development Fund - 46, 51, 56, 78

Neighborhood Development Grants - 46, 56, 79

Neighborhood Energy Centers - 3, 4, 72, 110

Neighborhood Garden Trust - 81

Neighborhood Preservation Initiative - 12

NewCourtland - Appendix 5, Appendix 6, Appendix 8, Appendix 10

NewCourtland Apartments at Allegheny - Appendix 10

NewCourtland Elder Services - Appendix 10

New Kensington CDC - 22, 107, 109, 110, 111, 117, Appendix 10

Nicetown - 110, 111, 117

Nicetown CDC - 110, 111, 115, 117, Appendix 9, 1 Appendix 0

Nicetown Court II - Appendix 9

Nicole Hines Townhouses - 106, 115, Appendix 12

Nolen Properties - 9

Norris Homes Phase V - 106, 117, Appendix 12

Norris Square - 109, 117

Norris Square Civic Association - 109, Appendix 2, Appendix 4, Appendix 7

Norris Square Community Alliance - 109, 117

Norris Street Development - Appendix 7

North Central Choice Neighborhood - 121

North Central Neighborhood II - Appendix 11

North Central Neighborhood III - Appendix 11

North Central (North Philadelphia) - Choice Implementation Grant - 98

Northeast Affordability Initiative - Appendix 11

Northern Home for Children - Appendix 7

North Philly Complete Blocks - Gratz - Appendix 9

North Philly Complete Blocks - Wilt - Appendix 9

North Star - Appendix 9

Northwest Counseling Services - 25, 109, 115

Nueva Esperanza - 23, 107, 117, Appendix 2

Nugent Senior Apartments - Appendix 9

0

Octavia Hill - Appendix 9 Odunde - Appendix 8 Office of Homeless Services - 31, 37, 151, Appendix 36 Ogden Gardens - Appendix 8 Old City - 107, 118 Orinoka Civic House - Appendix 10 Osun Village - Appendix 8 P Parkside Neighborhood Preservation - 106, 119, Appendix 12 Partnership Homes II - 2 Paseo Verde - 9 Pathways to Housing PA - 26 Patriot House - 8 **PCCA - 26 PCRC - 68** PCRC/TURN - 65, 68, 86, 88, 90, 91 Peg's Place - 106, Appendix 12 Pennrose - Appendix 4, Appendix 5, Appendix 8 Pennrose Development - Appendix 10 Pennsylvania Horticultural Society (PHS) - 5, 64, 81, 82 Pennsylvania Housing Finance Agency - 39, 40, 44 Pensdale - Appendix 7, Appendix 8 People's Emergency Center CDC - 22, 107, 111, Appendix 9 Philadelphia Association of CDCs (PACDC) - 4, 21, 57, 64, 73, 107, 118 Philadelphia Chinatown Development Corp. - 107, 111, 118 Philadelphia City Planning Commission District Plans - Appendix 17 Philadelphia Corporation For Aging - 26 Philadelphia Council for Community Advancement (PCCA) - 26, 109 Philadelphia Housing Authority (PHA) - 2, 27, 37, 44, 45, 123, 128, Appendix 6, Appendix 10 Philadelphia Housing Development Corp. (PHDC) - 27, 55, Appendix 2-7 Philadelphia Industrial Development Corporation - 42, 46, 48, 51, 54, 56, 75, 76, 78 PIDC Business Loan Programs - 46, 48, 56 PIDC Neighborhood Development Fund - 46, 51, 56, 60, 64, 78 Philadelphia Interfaith Hospitality Network - 33 Philadelphia Land Bank - 9, 12, 39, 138, 139 Philadelphia Legal Assistance - 21 Philadelphia Preservation Group - 8

Philadelphia Redevelopment Authority - 27, 44

Philadelphia Senior Center - 109, 118 Philadelphia VIP - 20, 68, Appendix 35 Philly First Home - 8, 10, 12 Pilgrim Gardens Senior - 8 Place-Based Strategy Areas - 98, 121 Planning Districts - 100 Point Breeze - Appendix 3-9 Point Breeze Homeownership - 8 Poplar Nehemiah - 2 PRD Management Inc - 8 Pre-K - 137 Presby Inspired Life - 10 Presser Sr. Apartments - 8 private mortgage lending - 40 Project HOME - 33, 107, 118, 2, 3, 5, 6, 7, 8, 9, 10, Appendix 35 Public Citizens for Children and Youth (PCCY) - Appendix 35 Public Health Management Corp. (PHMC) - 4, 34, 35, 152 PHMC DEFA - 65, 86 R Racially and Ethnically Concentrated Areas of Poverty - 105 RAD Conversions - 124, 125 Raise of Hope - 3, 8

Racially and Ethnically Concentrated Areas of Poverty - 105
RAD Conversions - 124, 125
Raise of Hope - 3, 8
Rapid Re-housing - 4, 38, 151, Appendix 38
Rental Assistance - 3, 38, 41, 56, 64, 70, 122, 152
Rental Assistance Demonstration - 3
returning citizens - 5
reverse mortgage - 3
RHD - 3, 4, 6
Rites of Passage - 8
Roberto Clemente Homes - 10
Rowan Judson Diamond - 106, 117, Appendix 12
Roxborough Development Corp. - 107, 115
Roxborough Redevelopment - Appendix 9
Ruth Williams House - 10

S

```
Salvation Army - 7
Sartain Apartments - 9
Schuylkill River - 107, 118
SEAMAAC - 107, 118
Section 3 - 40
Section 108 Loan Program (PIDC) - 40, 44, 46, 48, 54, 56, 76
security deposit assistance - 70
SeniorLAW - 21
SeniorLAW Center - Appendix 35
Settlement Assistance Grants - 48
Sharswood Blumberg Choice Neighborhood - 121
Sharswood-Blumberg (North Philadelphia) – Choice Implementation Grant - 98
Sharswood Phase 1 - 106, 117, Appendix 12
Shelton Court - 8
Sheridan Street Green Building - 8
Small Business Loan Guarantee Pool (PIDC) - 54
Sojourner House - Appendix 9
South Kensington Community Partners - 111
South of South Neighborhood Association (SOSNA) - 107, 118
South Street Headhouse - 107, 118
Southwest CDC - 107, 109, 111, 120
Spring Garden CDC - 107, 118, 4, 7
Spring Garden Community Revitalization - 7
Stephen F. Gold Community Residences - 119
Storefront Improvement Program - 46, 48, 56, 64, 77
Strawberry Mansion - 110, 111, 117
Strawberry Mansion Neighborhood Action Center, Inc. - 110, 117
Strawberry Mansion Phase I - 8
St. Raymond's House - 10
Street Outreach - 53
St. Rita Place - 106, 118, Appendix 12
Sunday Breakfast Mission - 34, 35
Susquehanna Housing - 106, Appendix 12
Susquehanna Square - 117, 11
```

```
T
```

```
Tacony CDC - 107, 116
Tajdeed - 10
tangled-title - 58
Targeted Block Façades - 48, 56, 77
Targeted Corridor Revitalization Management Program (TCMP) - 46, 51, 64, 80
Targeted Neighborhood Business Attraction - 60, 64, 78
Targeted Neighborhood Commercial Areas (TNCAs) - Appendix 13
Targeted Preservation - 55
Tax Credit Program - 46, 48, 74
Technical Assistance to Micro Businesses - 46, 56, 64, 76
Temple University - Appendix 35
Tenant Landlord Counseling - 64, 68
Tenant Union Representative Network (TURN) - 65, 68, 86, 109, 118, Appendix 29, Appendix 30
The Enterprise Center - 107, 120
The Fairthorne - 10
The Lofts at 2601 - 10
The Partnership CDC - 3
The Reinvestment Fund - Appendix 35
Thompson Street Apartments - 9
Tioga United - 111
Twins at Powder Mill - 7
UCH - 3, 5, 6, 8
Unemployment - 109, 118
Unemployment Information Center - 28, 109, 118
Union Hill - 7
United Communities - 109, 110, 118, 3
United Communities Southeast Philadelphia - 109
University City District - 107, 120
Uptown Entertainment Development Corporation - 23
Urban Affairs Coalition (UAC) - 28, 49, 55
      UAC-Employer Assisted Housing - 55
      UAC/Parkside Association - 111
Urban League of Philadelphia - 28, 109, 118
Utility Emergency Services Fund (UESF) - 20
```

V

Vacancy Prevention - 49, 52, 55, 64, 68

Vacant Land Management - 48, 56, 81, 82

veterans - 16

Village of Arts and Humanities - 107, 117

Villa III - 2

Villas del Caribe - 11

visitability - Appendix 15

Volunteers of America Delaware Valley - 10

Vulnerability Index - Service Prioritization Decision Assistance Tool (VI-SPDAT) - 148

W

Walnut Park Plaza - Appendix 9 Weatherization Assistance Program - 43, 55, 137 We Never Say Never - 110, 119 WES Corporation - Appendix 10 West Oak Lane CDC - 109, 115 West Philadelphia/Mantua Promise Zone - 98 Whitman Council - 111 Whosoever Gospel - 34, 36 Women Against Abuse - 9 Women of Excellence - 6 Women's Community Revitalization Project (WCRP) - 29, Appendix 3-8, Appendix 35 WPRE - Appendix 8, Appendix 9 WPRE II - Appendix 8 WPRE III - Appendix 9 Wynnefield Place - Appendix 10 Wynne Senior Residences - 1 Appendix 0

Y

youth - 16 YouthBuild - 46, 52, 56, 64, 81, Appendix 2, Appendix 5