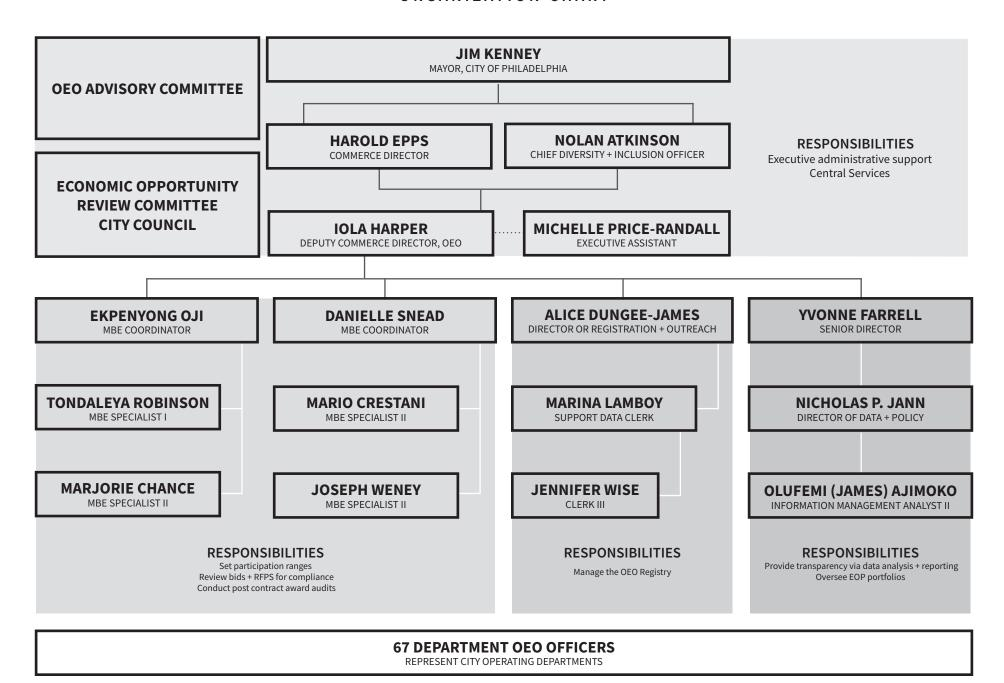


OFFICE OF ECONOMIC OPPORTUNITY ORGANIZATION CHART



CITY OF PHILADELPHIA COMMERCE DEPARTMENT OFFICE OF ECONOMIC OPPORTUNITY (OEO) ADVISORY COMMITTEE

NOLAN ATKINSON

CHIEF DIVERSITY AND INCLUSION OFFICER MAYOR'S OFFICE, CITY OF PHILADELPHIA

MICHAEL BANKS

PRESIDENT AFRICAN AMERICAN CHAMBER OF COMMERCE

MICHAEL BROWN

CHIEF EXECUTIVE OFFICER ENVIRONMENTAL CONSTRUCTION SERVICES INC.

VALERIE COFIELD

CHIEF EXECUTIVE OFFICER EASTERN MINORITY SUPPLIER DEVELOPMENT COUNCIL

IOLA HARPER

DEPUTY DIRECTOR OF COMMERCE OFFICE OF ECONOMIC OPPORTUNITY

BRUCE CRAWLEY

PRESIDENT MILLENNIUM 3 MANAGEMENT, INC.

DELLA CLARK

PRESIDENT THE ENTERPRISE CENTER

HAROLD T. EPPS

DIRECTOR OF COMMERCE
DEPARTMENT OF COMMERCE

MICHAEL PEARSON

PRESIDENT AND CEO UNION PACKAGING

JENNIFER RODRIQUEZ

PRESIDENT AND CHIEF EXECUTIVE OFFICER
GREATER PHILA, HISPANIC CHAMBER OF COMMERCE

NARASIMHA SHENOY

EXECUTIVE DIRECTOR
ASIAN AMERICAN CHAMBER OF COMMERCE OF GREATER PHILADELPHIA

GERI SWIFT

PRESIDENT
WOMEN'S BUSINESS ENTERPRISE COUNCIL PA-DE-SNJ

JOHN H. THOMAS

DEPUTY CITY CONTROLLER PRE-AUDIT DIVISION

Economic Opportunity Review Committee Meeting Expert Testimony

JUNE 19, 2017

LYNN T. NEWSOME

COMPLIANCE DIRECTOR
DEPARMENT OF HOUSING AND COMMUNITY DEVELOPMENT

CRAIG CAMPBELL

PRESIDENT, SUPPLIER DIVERSITY PROGRAM ADMINISTRATOR PHILADELPHIA GAS WORKS

TONY MAURO

VICE PRESIDENT, SUPPLY CHAIN PHILADELPHIA GAS WORKS

THOMAS QUEENAN

SENIOR VICE PRESIDENT + COO
PHILADELPHIA INDUSTRIAL DEVELOPMENT CORPORATION

SAM RHOADS

EXECUTIVE VICE PRESIDENT, REAL ESTATE + FINANCIAL SERVICES PHILADELPHIA INDUSTRIAL DEVELOPMENT CORPORATION

NICHOLAS JANN

DIRECTOR OF DATA AND POLICY
CITY OF PHILADELPHIA, OFFICE OF ECONOMIC OPPORTUNITY

MARCH 6, 2017

VALARIE COFIELD

CHIEF EXECUTIVE OFFICER
EASTERN MINORITY SUPPLIER DEVELOPMENT COUNCIL

DELLA CLARK

PRESIDENT

THE ENTERPRISE CENTER

MARY STRASSER

DEPUTY DIRECTOR, PRE-K
CITY OF PHILADELPHIA, MAYOR'S OFFICE OF EDUCATION

JULIE BEAMON

PROVIDER ENGAGEMENT COORDINATOR
CITY OF PHILADELPHIA, MAYOR'S OFFICE OF EDUCATION

EMMANUEL GUNN

AREA MANAGER

DREXEL/AMERICAN CAMPUS COMMUNITIES (ACC)

TARIO BOSTON

SENIOR ASSOCIATE

TALSON SOLUTIONS, LLC

MANNY CITRON

CHIEF OF STAFF

CITY OF PHILADELPHIA, MAYOR'S OFFICE OF LABOR

NICHOLAS JANN

DIRECTOR OF DATA AND POLICY

CITY OF PHILADELPHIA, OFFICE OF ECONOMIC OPPORTUNITY

YVONNE FARRELL

SENIOR DIRECTOR

CITY OF PHILADELPHIA, OFFICE OF ECONOMIC OPPORTUNITY

DECEMBER 12, 2016

TIFFANY NEWMUIS

FORMERLY DEPUTY CHIEF OF STAFF AND DIRECTOR OF DIVERSITY AND COMMUNITY ENGAGEMENT

PHILADELPHIA 2016 HOST COMMITTEE FOR THE DEMOCRATIC NATIONAL CONVENTION

BRIAN KEECH

SENIOR VICE PRESIDENT, GOVERNMENT + COMMUNITY

RELATIONS

DREXEL UNIVERSITY

JOSEPH REAGAN

SENIOR VICE PRESIDENT OF DEVELOPMENT WEXFORD SCIENCE AND TECHNOLOGY

TARIO BOSTON

SENIOR ASSOCIATE

TALSON SOLUTIONS, LLC

MELONEASE SHAW

MAVEN, INC.

MARY STITT

DEPUTY DIRECTOR OF WORKFORCE, DIVERSITY AND INCLUSION

CITY OF PHILADELPHIA, REBUILD

HELOISE JETTISON

DIRECTOR OF TALENT DEVELOPMENT
CITY OF PHILADELPHIA, DEPARTMENT OF COMMERCE

PHOEBE COLES

PARTNER & SENIOR VICE PRESIDENT COMMUNITY MARKETING CONCEPTS

SEPTEMBER 12, 2016

TREVOR DAY

PROCUREMENT COMMISSIONER

CITY OF PHILADELPHIA, PROCURMENT DEPARTMENT

EMANUEL KELLY

CEO

KELLY MAIELLO ARCHITECTS AND PLANNERS

TROY LEONARD

PRINCIPAL

KELLY MAIELLO ARCHITECTS AND PLANNERS

HELOISE JETTISON

DIRECTOR OF TALENT DEVELOPMENT

CITY OF PHILADELPHIA, DEPARTMENT OF COMMERCE

NICHOLAS JANN

MANAGER OF SPECIAL PROJECTS

CITY OF PHILADELPHIA, OFFICE OF ECONOMIC OPPORTUNITY

JUNE 13, 2016

SYLVIE GALLIER HOWARD

CHIEF OF STAFF

CITY OF PHILADELPHIA, DEPARTMENT OF COMMERCE

MARIA ROBERTS

CEO

MFR CONSULTANTS

DEBRA MCCARTY

DEPUTY DIRECTOR OF WORKFORCE DIVERSITY AND INCLUSION

CITY OF PHILADELPHIA, REBUILD

LEE HUANG

SENIOR VICE PRESIDENT AND PRINCIPAL

E-CONSULT SOLUTIONS

DENISE BAILEY

PRINCIPAL

MILLIGAN AND COMPANY

TIFFANY MILLNER

AFFLIATE DIRECTOR

ACE MENTOR PROGRAM OF EASTERN PA

PDF VERSIONS CAN BE VIEWED ONLINE AT: BIT.LY/EORCTRANSCRIPTS (CASE SENSITIVE)

2017 Departmental OEO Officer and Liaison Listing

	<u>Department</u>	Officer Name	Email Address	Phone Number	OEO Liaison	Phone Number
	Department of Human Resources (Personnel)	Stephanie L. Weatherbe	Stephanie.Weatherbe@Phila.gov	(215) 686-2880	Danielle Snead	(215) 683-2082
1		Marsha Greene-Jones	Marsha.Greene-Jones@phila.gov	(215) 686-2325		
	Department of Public Property	Jason Stevens	Jason.Stevens@phila.gov	(215) 683-4406	Danielle Snead	(215) 683-2082
2		Valerie Bergman	Valerie.Bergman@Phila.gov	(215) 683-4402		
3	Phila Industrial Development Corporation (PIDC)	Thomas A.K. Queenan	tqueenan@pidcphila.com	(215) 496-8122	Danielle Snead	(215) 683-2082
	Philadelphia Fire Department	Tara Mohr	Tara.Mohr@phila.gov	(215) 686-1370	Danielle Snead	(215) 683-2082
		Richard McEwen	Richard.McEwen@phila.gov	(215) 686-1779		
4		Ayanna Garnett	Ayanna.Garnett@phila.gov	(215) 686-1760		
5	Philadelphia Municipal Authority (PMA)				Danielle Snead	(215) 683-2082
6	Mayor's Office	Kathleen Lonie	Kathleen.Lonie@phila.gov	(215) 686-0338	Ekpenyong Oji	(215) 683-2078
	Office of the Managing Director	David Torres	David.Torres@Phila.gov	(215) 686-1988	Ekpenyong Oji	(215) 683-2078
7		Tiffany Morgan	Tiffany.Morgan@phila.gov	(215) 686-3694		
	Water Department	Brian Mohl	Brian.Mohl@phila.gov	(215) 685-6339	Ekpenyong Oji	(215) 683-2078
		Trisha Grace	Trisha.Grace@phila.gov	(215) 685-6336		
		Joyce Richmond	Joyce.Richmond@phila.gov	(215) 685-6189		
		Arwilla Jones	Arwilla.Jones@phila.gov	(215) 685-6171		
		Lamin Darboe	Lamin.Darboe@phila.gov	(215) 685-4988		
8		Cathy Arnold	Cathy.Arnold@phila.gov	(215) 685-6185		
	Sheriff Dept				Ekpenyong Oji	(215) 683-2078
10	Philadelphia Gas Commission				Ekpenyong Oji	(215) 683-2078
	Office of Arts, Culture and the Creative Economy	Tiffany Morgan	Tiffany.Morgan@Phila.gov	(215) 686-3694	Ekpenyong Oji	(215) 683-2078
11	The state of the s	David Torres	David.Torres@Phila.gov	(215) 686-1988		,
	Office of Property Assessment	Delicsha Wilds	Delicsha.Wilds@Phila.gov	(215) 686-9218	Joseph Weney	(215) 683-2079
12		Maryse Kercy	Maryse.Kercy@phila.gov	(215) 686 7678		
13	Board of Revisions and Taxes				Joseph Weney	(215) 683-2079
	City Treasurer	Mark DiSilvestro	Mark.Disilvestro@phila.gov	(215) 686-3812	Joseph Weney	(215) 683-2079
14		Keola Harrington	Keola.Harrington@phila.gov	(215) 686-3823		
15		James Onofrio	James.Onofrio@Phila.gov	(215) 683-2038	Joseph Weney	(215) 683-2079
16	Department of Recreation	Sylvia Kennedy	Sylvia.Kennedy@phila.gov	(215) 683-3609	Joseph Weney	(215) 683-2079
	Office of Information Technology	Latisha Branch	Latisha.Branch@phila.gov	(215) 686-8518	Joseph Weney	(215) 683-2079
17		Foster Hardiman	Foster.Hardiman@Phila.gov	(215) 686-8243		
	Office of Sustainability	Tiffany Morgan	Tiffany.Morgan@Phila.gov	(215) 686-3694	Joseph Weney	(215) 683-2079
18		David Torres	David.Torres@Phila.gov	(215) 686-1988		
	Office of the Finance Director	Aaron Wright	Aaron.Wright@phila.gov	(215) 686-6150	Joseph Weney	(215) 683-2079
19		Beth A. Wetzell	Beth.Wetzell@phila.gov	(215) 686-6203		
20	Philadelphia City Planning Commission	Farah Blackwell	Farah.Blackwell@phila.gov	(215) 683-4627	Joseph Weney	(215) 683-2079
21	Police Department	Yvonne Whittington	Yvonne.Whittington@phila.gov	(215) 686-1225	Joseph Weney	(215) 683-2079
	Behavioral Health- Intellectual disAbility Services	James Hoefler	James.Hoefler@phila.gov	(215) 685-4958	Mario Crestani	(215) 683-2068
22		Patricia Wright	Patricia.Wright@phila.gov	(215) 685-5420		
	Department of Human Services	Mika Dabney-Walton	Mika.Dabney-Walton@phila.gov	(215) 683-6098	Mario Crestani	(215) 683-2068
23		Robert Hodge	Robert.Hodge@phila.gov	(215) 683-4200		
	Department of Revenue	Taliea Bunch	Niccole.Bracey@phila.gov	(215) 686-6496	Mario Crestani	(215) 683-2068
24		Niccole Bracey				
	Free Library of Philadelphia	David Edwards	Edwardsd@freelibrary.org	(215) 686-5303	Mario Crestani	(215) 683-2068
25		Lisa Cervo	Cervol@Freelibrary.org			

2017 Departmental OEO Officer and Liaison Listing

	<u>Department</u>	Officer Name	Email Address	Phone Number	OEO Liaison	Phone Number
26	Health Department	Cassandra Gray Sami Jarrah Jane Baker	Cassandra.Gray@phila.gov Sami.Jarrah@Phila.gov Jane.Baker@phila.gov	(215) 685-5320 (215) 686-5207 (215) 686-5202	Mario Crestani	(215) 683-2068
27	License and Inspections Department	Theresa Baker Saleem Muhammad Deborah Ragin	Theresa.Baker@phila.gov Saleem.Muhammad@phila.gov Deborah.Ragin@phila.gov	(215) 686-2613 (215) 686-2503 (215) 686-2393	Mario Crestani	(215) 683-2068
	Mayor's Office of Empowerment and Opportunity	Dionne Hawthorne	Dionne.Hawthorne@Phila.gov	(215) 685-3612	Mario Crestani	(215) 683-2068
29	Office of Homeless Services	Diana H. Rivera Desiree Johnson	Diana.H.Rivera@phila.gov Desiree.Johnson@phila.gov	(215) 686-7193 (215) 686-7128	Mario Crestani	(215) 683-2068
30	Philadelphia Prisons System	Joy Hepworth	Joy.Hepworth@prisons.phila.gov	(215) 685-7875	Mario Crestani	(215) 683-2068
	Office of Housing and Community Development	Lynn Newsome	Lynn.Newsome@phila,gov	(215) 683-3006	Mario Crestani	(215) 683-2068
32		Folasade Olanipekun- Lewis	Folasade.Olanipekun-Lewis@phl.org	(215) 937-5414	Marjorie Chance	(215) 683-2080
33	Philadelphia Housing Development Corporation (PHDC)	Lynn Newsome	Lynn.Newsome@phila,gov	(215) 683-3006	Marjorie Chance	(215) 683-2080
34	City Controller's Office	Lopez Jones John Thomas	Lopez.Jones@phila.gov John.H.Thomas@phila.gov	(215) 686-3844 (215) 686-6682	Marjorie Chance	(215) 683-2080
35	Office of the City Representative	Elka Battle-Murillo	Elka.Battle-Murillo@Phila.gov	(215) 683-2058	Marjorie Chance	(215) 683-2080
36	Office of the Inspector General	Alexander DeSantis Chamarra McCrorey	Alexander.Desantis@phila.gov Chamarra.McCrorey@phila.gov	(215) 685-6004 (215) 685-6073	Marjorie Chance	(215) 683-2080
37	Streets Department	Eva Hayes Anthony Santaniello	Eva.Hayes@phila.gov Anthony.Santaniello@phila.gov	(215) 686-5584 (215) 686-5512	Marjorie Chance	(215) 683-2080
38	Procurement Department	Janira Barroso Jessica DeJesus	Janira.Barroso@phila.gov Jessica.DeJesus@phila.gov	(215) 686-4754 (215) 686-4760	Tondaleya Robinson	(215) 683-2083
39	Board of Pensions and Retirement	Dave Fegan Shamika D. Taliaferro	Dave.Fegan@phila.gov Shamika.Taliaferro@phila.gov	(215) 496-3154 (215) 496-7420	Tondaleya Robinson	(215) 683-2083
40	Office of Fleet Management	Robert Razler	Robert.Razler@phila.gov	(215) 686-1856	Tondaleya Robinson	(215) 683-2083
41	Law Department	Marta Rivera	Marta.Rivera@phila.gov	(215) 683-5254	Tondaleya Robinson	(215) 683-2083
	Records Department	Lynda Yerkov	Lynda.Yerkov@phila.gov	(215) 686-2268	Tondaleya Robinson	(215) 683-2083
43	Sinking Fund Commission	Matthew Bowman	Matthew.Bowman@phila.gov	(215) 686-3811	Tondaleya Robinson	(215) 683-2083
	City Council					
45	Office of the Chief Administrative Officer					

***Subject to Change Updated 10/11/2017

Please contact Michelle.Price-Randall@Phila.gov or 215-683-2057 if any of your departmental information should be updated.

FISCAL YEAR 2017

*INCLUDING FEW OR NO/SOLE SOURCE

	TOTAL AMOUNT	MBE AMOUNT	MBE %	WBE AMOUNT	WBE %	DSBE AMOUNT	DSBE %	TOTAL PARTICIPATION	TOTAL %
PUBLIC WORKS (PW)1	287,382,296	41,735,671	14.52%	32,233,591	11.22%	-	0.00%	73,969,262	25.74%
SERVICE, SUPPLY & EQUIPMENT (SSE)1	73,230,149	4,246,504	5.80%	16,073,674	21.95%	-	0.00%	20,320,178	27.75%
PERSONAL & PROFESSIONAL SERVICES (PPS)1, 2, 3	424,820,234	88,589,600	20.85%	60,466,439	14.23%	-	0.00%	149,056,040	35.09%
MISCELLANEOUS PURCHASE ORDERS (MPO)2, 3	5,198,706	376,910	7.25%	894,320	17.20%	-	0.00%	1,271,230	24.45%
SMALL ORDER PURCHASES (SOP)2 3	5,865,915	403,809	6.88%	484,859	8.27%			888,668	15.15%
SUB TOTAL	796,497,300	135,352,493	16.99%	110,152,884	13.83%	-	0.00%	245,505,377	30.82%
CITY WIDE (SSE)1	36,688,397	822,885	2.24%	1,727,543	4.71%	-	0.00%	2,550,428	6.95%
NET CITYWIDE	36,688,397	822,885	2.24%	1,727,543	4.71%	-	0.00%	2,550,428	6.95%
	000 100 100	1041	4 5 9 49 /	444.000.40=	12 1201		0.000/		
CITY TOTAL	833,185,697	136,175,378	16.34%	111,880,427	13.43%	-	0.00%	248,055,805	29.77%
QUASI-GOVERNMENT AGENCIES									
PHILADELPHIA INDUSTRIAL DEVELOPMENT CORPORATION (-, -,	825,585	16.13%	752,441	14.70%	102,395	2.00%	1,680,421	32.84%
PHILADELPHIA HOUSING DEVELOPMENT CORPORATION (PH	14,099,023	4,550,270	32.27%	2,616,324	18.56%		0.00%	7,166,594	50.83%
PHILADELPHIA REDEVELOPMENT AUTHORITY (PRDA)	226,083,983	40,695,117	18.00%	15,825,879	7.00%		0.00%	56,520,996	25.00%
SUB TOTAL	245,300,535	46,070,972	18.78%	19,194,644	7.82%	102,395	0.04%	65,368,011	26.65%
CITY & QUASI TOTAL	1,078,486,232	182,246,350	16.90%	131,075,071	12.15%	102,395	0.01%	313,423,816	29.06%
FEDERALLY FUNDED PUBLIC WORKS (PW)1	21,213,381	1,670,069	7.87%	1,209,060	5.70%		0.00%	2,879,129	13.57%
SUB TOTAL	21,213,381	1,670,069	7.87%	1,209,060	5.70%	-	0.00%	2,879,129	13.57%
GRAND TOTAL	1,099,699,613	183,916,419	16.72%	132,284,131	12.03%	102,395	0.01%	316,302,945	28.76%

¹ PW, SSE, & PPS totals reflect dollar amount of commitments at time of the award.

Note: Contract details are provided for city departments and federal projects only.

² SOPs and MPOs totals reflect dollar amount of payments.

³ Includes certifiable but unregistered M/WBE consultants who are sole practitioners.

⁴ PIDC participation reflects only dollars that PIDC directly controls; \$12,430,257 controlled by PGW have been subtracted

FISCAL YEAR 2017

		TOTAL AMOUNT	MBE AMOUNT	MBE %	WBE AMOUNT	WBE %	DSBE AMOUNT	DSBE %	TOTAL PARTICIPATION	TOTAL %
PUBLIC WORKS (PW)1		284,882,296	41,735,671	14.65%	32,233,591	11.31%	-	0.00%	73,969,262	25.96%
SERVICE, SUPPLY & EQUIPMENT	(SSE)1	62,461,637	4,246,504	6.80%	16,073,674	25.73%	-	0.00%	20,320,178	32.53%
PERSONAL & PROFESSIONAL SE	RVICES (PPS)1, 2, 3	346,486,833	88,589,600	25.57%	60,466,439	17.45%	-	0.00%	149,056,040	43.02%
MISCELLANEOUS PURCHASE OR	CELLANEOUS PURCHASE ORDERS (MPO)2, 3		376,910	7.34%	894,320	17.40%	-	0.00%	1,271,230	24.74%
SMALL ORDER PURCHASES (SOP	L ORDER PURCHASES (SOP)23		403,809	6.95%	484,859	8.34%	-	0.00%	888,668	15.29%
	SUB TOTAL	704,780,332	135,352,493	19.20%	110,152,884	15.63%	<u> </u>	0.00%	245,505,377	34.83%
CITY WIDE (SSE)1		27,384,623	822,885	3.00%	1,727,543	6.31%	-	0.00%	2,550,428	9.31%
NET CITYWIDE		27,384,623	822,885	3.00%	1,727,543	6.31%	-	0.00%	2,550,428	9.31%
	CITY TOTAL	732,164,955	136,175,378	18.60%	111,880,427	15.28%	-	0.00%	248,055,805	33.88%
QUASI-GOVERNMENT AGENCIES										
PHILADELPHIA INDUSTRIAL DEVE	ELOPMENT CORPORATION (F	5,117,529	825,585	16.13%	752,441	14.70%	102,395	2.00%	1,680,421	32.84%
PHILADELPHIA HOUSING DEVELO	OPMENT CORPORATION (PHE	14,099,023	4,550,270	32.27%	2,616,324	18.56%		0.00%	7,166,594	50.83%
PHILADELPHIA REDEVELOPMENT	· · ·	226,083,983	40,695,117	18.00%	15,825,879	7.00%		0.00%	56,520,996	25.00%
	SUB TOTAL	245,300,535	46,070,972	18.78%	19,194,644	7.82%	102,395	0.04%	65,368,011	26.65%
	CITY & QUASI TOTAL	977,465,490	182,246,350	18.64%	131,075,071	13.41%	102,395	0.01%	313,423,816	32.06%
FEDERALLY FUNDED		21,213,381	1,670,069	7.87%	1,209,060	5.70%	-	0.00%	2,879,129	13.57%
PUBLIC WORKS (PW) ₁	SUB TOTAL	21,213,381	1,670,069	7.87%	1,209,060	5.70%	-	0.00%	2,879,129	13.57%
	GRAND TOTAL	998,678,871	183,916,419	18.42%	132,284,131	13.25%	102,395	0.01%	316,302,945	31.67%

¹ PW, SSE, & PPS totals reflect dollar amount of commitments at time of the award.

Note: Contract details are provided for city departments and federal projects only.

PIDC

² SOPs and MPOs totals reflect dollar amount of payments.

³ Includes certifiable but unregistered M/WBE consultants who are sole practitioners.

⁴ PIDC participation reflects only dollars that PIDC directly controls; \$12,430,257 controlled by PGW have been subtracted

FISCAL YEAR 2016

*INCLUDING FEW OR NO/SOLE SOURCE

		TOTAL AMOUNT	MBE AMOUNT	MBE %	WBE AMOUNT	WBE %	DSBE AMOUNT	DSBE %	TOTAL PARTICIPATION	TOTAL %
PUBLIC WORKS (PW)1		240,663,534	34,753,979	14.44%	26,030,041	10.82%	-	0.00%	60,784,020	25.26%
SERVICE, SUPPLY & EQUIPMENT	(SSE)1	55,355,690	1,232,000	2.23%	13,968,250	25.23%	-	0.00%	15,200,250	27.46%
PERSONAL & PROFESSIONAL SEI	RVICES (PPS)1, 2, 3	507,110,615	83,577,206	16.48%	51,474,505	10.15%	-	0.00%	135,051,711	26.63%
MISCELLANEOUS PURCHASE ORI	DERS (MPO)2, 3	4,215,739	336,513	7.98%	731,119	17.34%	-	0.00%	1,067,632	25.32%
SMALL ORDER PURCHASES (SOP	⁹)2 3	5,466,885	238,880	4.37%	259,524	4.75%	-	0.00%	498,404	9.12%
	SUB TOTAL	812,812,463	120,138,578	14.78%	92,463,439	11.38%	-	0.00%	212,602,017	26.16%
CITY WIDE (SSE) ₁		72,565,072	344,340	0.47%	3,117,722	4.30%	_	0.00%	3,462,062	4.77%
, ,	NET CITYWIDE	72,565,072	344,340	0.47%	3,117,722	4.30%	-	0.00%	3,462,062	4.77%
	CITY TOTAL	885,377,535	120,482,918	13.61%	95,581,161	10.80%	-	0.00%	216,064,079	24.40%
QUASI-GOVERNMENT AGENCIES										
PHILADELPHIA INDUSTRIAL DEVE	LOPMENT CORPORATION (PID	C) 28,871,922	7,017,295	24.30%	1,323,281	4.58%	-	0.00%	8,340,576	28.89%
PHILADELPHIA HOUSING DEVELO	PMENT CORPORATION (PHDC)	49,846,581	14,506,233	29.10%	4,497,360	9.02%	-	0.00%	19,003,593	38.12%
PHILADELPHIA REDEVELOPMENT	AUTHORITY (PRDA)	238,338,929	44,807,719	18.80%	15,658,868	6.57%	-	0.00%	60,466,586	25.37%
	SUB TOTAL	317,057,432	66,331,247	20.92%	21,479,509	6.77%	-	0.00%	87,810,755	27.70%
	CITY & QUASI TOTAL	1,202,434,966	186,814,165	15.54%	117,060,670	9.74%	-	0.00%	303,874,834	25.27%
FEDERALLY FUNDED PUBLIC WORKS (PW)1		109,250,799	6,515,933	5.96%	7,865,846	7.20%	-	0.00%	14,381,779	13.16%
	SUB TOTAL	109,250,799	6,515,933	5.96%	7,865,846	7.20%	-	0.00%	14,381,779	13.16%
	GRAND TOTAL	1,311,685,766	193,330,097		124,926,516		-		318,256,613	

¹ PW, SSE, & PPS totals reflect dollar amount of commitments at time of the award.

Note: Contract details are provided for city departments and federal projects only.

² SOPs and MPOs totals reflect dollar amount of payments.

³ Includes certifiable but unregistered M/WBE consultants who are sole practitioners.

FISCAL YEAR 2016

	TOTAL AMOUNT	MBE AMOUNT	MBE %	WBE AMOUNT	WBE %	DSBE AMOUNT	DSBE %	TOTAL PARTICIPATION	TOTAL %
PUBLIC WORKS (PW) ₁	240,663,534	34,753,979	14.44%	26,030,041	10.82%	_	0.00%	60,784,020	25.26%
SERVICE, SUPPLY & EQUIPMENT (SSE)1	47,568,643	1,232,000	2.59%	13,968,250	29.36%	-	0.00%	15,200,250	31.95%
PERSONAL & PROFESSIONAL SERVICES (PPS)1, 2, 3	347,496,480	83,577,206	24.05%	51,474,505	14.81%	-	0.00%	135,051,711	38.86%
MISCELLANEOUS PURCHASE ORDERS (MPO)2, 3	4,205,739	336,513	8.00%	731,119	17.38%	-	0.00%	1,067,632	25.39%
SMALL ORDER PURCHASES (SOP)2 3	5,466,885	238,880	4.37%	259,524	4.75%	-	0.00%	498,404	9.12%
SUB TOTAL	645,401,281	120,138,578	18.61%	92,463,439	14.33%	-	0.00%	212,602,017	32.94%
CITY WIDE (SSE)1 LESS FEW or NO/SOLE SOURCE	72,565,072 43,684,348	344,340	0.47%	3,117,722	4.30%	-	0.00%	3,462,062	
NET CITYWIDE	28,880,723	344,340	1.19%	3,117,722	10.80%	-	0.00%	3,462,062	11.99%
CITY TOTAL	674,282,004	120,482,918	17.87%	95,581,161	14.18%	-	0.00%	216,064,079	32.04%
86.4									
QUASI-GOVERNMENT AGENCIES PHILADELPHIA INDUSTRIAL DEVELOPMENT CORPORATION (28,871,922	7,017,295	24.30%	1,323,281	4.58%	_	0.00%	8,340,576	28.89%
PHILADELPHIA HOUSING DEVELOPMENT CORPORATION (PH	49,846,581	14,506,233	29.10%	4,497,360	9.02%	_	0.00%	19,003,593	38.12%
PHILADELPHIA REDEVELOPMENT AUTHORITY (PRDA)	238,338,929	44,807,719	18.80%	15,658,868	6.57%	_	0.00%	60,466,586	25.37%
SUB TOTAL	317,057,432	66,331,247	20.92%	21,479,509	6.77%	-	0.00%	87,810,755	27.70%
CITY & QUASI TOTAL	991,339,435	186,814,165	18.84%	117,060,670	11.81%	-	0.00%	303,874,834	30.65%
FEDERALLY FUNDED PUBLIC WORKS (PW)1	109,250,799	6,515,933	5.96%	7,865,846	7.20%	-	0.00%	14,381,779	13.16%
SUB TOTAL	109,250,799	6,515,933	5.96%	7,865,846	7.20%	-	0.00%	14,381,779	13.16%
GRAND TOTAL	1,100,590,235	193,330,097		124,926,516		-		318,256,613	

Note: Contract details are provided for city departments and federal projects only.

¹ PW, SSE, & PPS totals reflect dollar amount of commitments at time of the award.

² SOPs and MPOs totals reflect dollar amount of payments.

 $^{{\}it 3}\ {\it Includes}\ {\it certifiable}\ {\it but}\ {\it unregistered}\ {\it M/WBE}\ {\it consultants}\ {\it who}\ {\it are}\ {\it sole}\ {\it practitioners}.$

RANKING OF CITY DEPARTMENTS BY ACTUAL PARTICIPATION

FISCAL YEAR 2017

CITY OF PHILADELPHIA
OFFICE OF ECONOMIC OPPORTUNITY

RANKING OF CITY DEPARTMENTS BY ACTUAL PARTICIPATION FISCAL YEAR 2017

								Revised
RANKING	DEPARTMENT	Total Available Contract \$	5	Few or No Deductions	N	et Contracts	M/W/DSBE TOTAL	Actual %
1	Board Review of Taxes	\$ 60,000	\$	-	\$	60,000	\$ 60,000	100.00%
2	Behavioral Health/Intellectual disAbility Srvcs.	\$ 18,443,318	\$	-	\$	18,443,318	\$ 18,056,261	97.90%
3	District Attorney	\$ 237,000	\$	140,000	\$	97,000	\$ 85,000	87.63%
4	Controller, Office of	\$ 32,500	\$	-	\$	32,500	\$ 25,000	76.92%
5	Health, Department of Public(2)	\$ 7,870,127	\$	2,409,591	\$	5,460,537	\$ 3,948,193	72.30%
6	Property, Department of Public	\$ 50,694,220	\$	2,500,000	\$	48,194,220	\$ 31,797,417	65.98%
7	OHCD	\$ 555,738	\$	470,938	\$	84,800	\$ 50,000	58.96%
8	Mayor's Office of Community Empowerment & Opportunity	\$ 96,131	\$	-	\$	96,131	\$ 52,298	54.40%
9	Library, Free	\$ 2,101,521	\$	1,054,700	\$	1,046,821	\$ 452,138	43.19%
10	Mayor's Office	\$ 811,536	\$	157,536	\$	654,000	\$ 270,000	41.28%
11	Prisons (1)	\$ 63,003,535	\$	11,066,290	\$	51,937,245	\$ 21,243,145	40.90%
12	Office of Homeless Services	\$ 3,823,226	\$	1,615,331	\$	2,207,896	\$ 888,136	40.23%
13	Human Services, Department of (2)	\$ 44,819,906	\$	21,975,194	\$	22,844,712	\$ 8,680,892	38.00%
14	Streets	\$ 62,801,276	\$	-	\$	62,801,276	\$ 22,238,901	35.41%
15	Finance, Director of	\$ 15,921,114	\$	-	\$	15,921,114	\$ 5,466,575	34.34%
16	License and Inspections, Department of	\$ 7,398,932	\$	-	\$	7,398,932	\$ 2,535,245	34.27%
17	Aviation	\$ 81,023,532	\$	483,989	\$	80,539,543	\$ 26,747,047	33.21%
18	Law Department	\$ 14,284,161	\$	-	\$	14,284,161	\$ 4,606,295	32.25%
19	Revenue	\$ 17,237,680	\$	-	\$	17,237,680	\$ 5,530,688	32.08%
20	Commerce	\$ 75,000	\$	-	\$	75,000	\$ 22,950	30.60%
21	Property Assessment,Office of	\$ 792,878	\$	-	\$	792,878	\$ 228,378	28.80%
22	Water Department (3)	\$ 307,004,905	\$	5,282,915	\$	301,721,990	\$ 83,455,506	27.66%
23	Office of Innovation & Technology (4)	\$ 33,067,343	\$	10,761,433	\$	22,305,910	\$ 5,643,490	25.30%
24	Treasurer, City	\$ 3,129,295	\$	-	\$	3,129,295	\$ 790,009	25.25%
25	Office of Arts & Culture	\$ 939,925	\$	-	\$	939,925	\$ 217,029	23.09%
26	Parks & Recreation	\$ 1,650,852	\$	-	\$	1,650,852	\$ 318,035	19.26%
27	Fire	\$ 6,801,858	,	\$ 347,974	\$	6,453,884	\$ 1,123,167	17.40%
28	Records	\$ 2,223,746	\$	-	\$	2,223,746	\$ 339,000	15.24%
29	OFFICE OF SUSTAINABILITY	\$ 100,000	\$	-	\$	100,000	\$ 15,000	15.00%
30	Police	\$ 3,572,156	\$	842,895	\$	2,729,261	\$ 371,547	13.61%
31	Managing Director's Office (5)	\$ 25,780,573	\$	25,000,000	\$	780,573	\$ 98,493	12.62%
32	Fleet Management (6)	\$ 14,283,610	\$	7,608,182	\$	6,675,428	\$ 99,544	1.49%
33	Personnel	\$ 4,998,902	\$	-	\$	4,998,902	\$ 50,000	1.00%
34	Community Service	\$ 27,315	\$	-	\$	27,315	\$ -	0.00%

RANKING OF CITY DEPARTMENTS BY ACTUAL PARTICIPATION

FISCAL YEAR 2017

CITY OF PHILADELPHIA
OFFICE OF ECONOMIC OPPORTUNITY

RANKING OF CITY DEPARTMENTS BY ACTUAL PARTICIPATION FISCAL YEAR 2017

							Revised
RANKING	DEPARTMENT	Total Available Contract \$	Few or No Deductions	Ν	et Contracts	M/W/DSBE TOTAL	Actual %
35	Office of the CAO	\$ 179,800	\$ -	\$	179,800	\$ -	0.00%
36	Office of the City Representative	\$ 38,250	\$ =	\$	38,250	\$ -	0.00%
37	Office of the Inspector General	\$ 6,744	\$ -	\$	6,744	\$ -	0.00%
38	Pensions and Retirement, Board of	\$ 350,200	\$ -	\$	350,200	\$ -	0.00%
39	Procurement	\$ 3,416	\$ -	\$	3,416	\$ -	0.00%
40	City commisioners	\$ 255,081	\$ -	\$	255,081	\$ -	0.00%
41	Board of Ethics	\$ -	\$ -	\$	-	\$ -	
42	City Planning Commission	\$ -	\$ -	\$	-	\$ -	
43	Civil Service Commission	\$ -	\$ -	\$	-	\$ -	
44	First Judicial District of PA	\$ -	\$ -	\$	-	\$ -	
45	Human Relations Commission	\$ -	\$ -	\$	-	\$ -	
46	Labor Relations	\$ -	\$ -	\$	-	\$ -	
47	Sinking Fund Commission	\$ -	\$ -	\$	-	\$ -	
48	Youth Commission	\$ =	\$ -	\$	-	\$ =	
	ACTUAL PERCENTAGE HIGHEST TO LOWEST						
	Total	\$ 796,497,300	\$ 91,716,967	\$	704,780,333	\$ 245,505,377	34.83%
	City Wide (SSE) (6)	\$ 36,688,397	\$ 9,303,774	\$	27,384,623	\$ 2,550,428	9.31%
					`		
	City Total	\$ 833,185,697	\$ 101,020,741	\$	732,164,956	\$ 248,055,805	33.88%

(1) PPS: Inmate or alternate housing \$2.6m

(2) PPS: Human Services \$20.3m

(3) SSE: Water cleaning anaerobic digesters \$2.3m; PPS: Engineering Design 0.75m

(4) PPS: Electric services \$10.4m; SSE: Maintenance 0.65m

(5) PPS: Energy services 25m

(6) SSE: Aerial Fire apparatus 1.1m and Specialty Equipment 3.7m

MBE FOR CONTRACT ACTIVITY

FISCAL YEAR 2017

37%

130 \$ 49,925,459

20%

PUBLIC WORKS (PW)1 SERVICE, SUPPLY & EQUIPMENT (SSE)1 PERSONAL & PROFESSIONAL SERVICES (PPS)1,2 MISCELLANEOUS PURCHASE ORDERS (MPO)3 SMALL ORDER PURCHASES (SOP)3

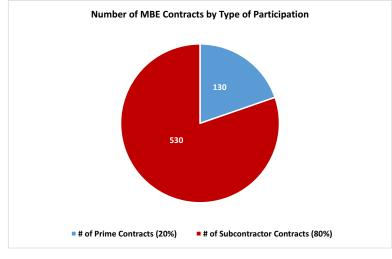
#	# OF MBE		MBE	# OF	# OF	MBE SUB	TOTAL#	# OF	TOTAL
OF MBE	PRIME		PRIME	MBE SUB	MBE SUB	CONTRACTOR	OF MBEs	CONTRACTS	DOLLARS
PRIMES	CONTRACTS		DOLLARS	CONTRACTORS	CONTRACTS	DOLLARS			
4	4	\$	3,894,422	71	118	\$ 37,841,249	76	120	\$ 41,735,671
5	6		1,832,367.54	17	44	2,414,137	19	46	\$ 4,246,505
43	56	\$	43,236,795	138	360	\$ 45,352,805	181	416	\$ 88,589,600
18	20	44	376,910	•	•	-	18	20	\$ 376,910
22	42	44	403,809	•	•	-	22	42	\$ 403,809
92	128	\$	49,744,303	226	522	\$ 85,608,191	316	644	\$ 135,352,494
29%	20%		37%	72%	81%	63%			
	•		•	•	•	•		•	
2	2	\$	181,156	7	8	\$ 641,729	9	10	\$ 822,885

233

72%

CITY WIDE (SSE)

2 SOPs and MPOs totals reflect dollar amount of payments.



SUB TOTAL % OF TOTAL


TOTAL

% of TOTAL

94

29%

# of Prime Contracts (20%)	130
# of Subcontractor Contracts (80%)	530



86,249,920

63%

325

530 \$

81%

Prime Dollars (34%)	\$ 49,925,459
Subcontractor Dollars (66%)	\$ 86,249,920

654 \$ 136,175,379

¹ PW, SSE, & PPS totals reflect dollar amount of commitments at time of the award.

FISCAL YEAR 2017

23%

160 \$ 26,066,182

28%

PUBLIC WORKS (PW)1 SERVICE, SUPPLY & EQUIPMENT (SSE)1 PERSONAL & PROFESSIONAL SERVICES (PPS)1,2 MISCELLANEOUS PURCHASE ORDERS (MPO)3 SMALL ORDER PURCHASES (SOP)3

CITY WIDE (SSE)

SUB TOTAL % OF TOTAL

TOTAL % of TOTAL 126

37%

#	# OF WBE	WBE	# OF	# OF	WBE SUB	TOTAL#	# OF	TOTAL
OF WBE	PRIME	PRIME	WBE SUB	WBE SUB	CONTRACTOR	OF MBEs	CONTRACTS	DOLLARS
PRIMES	CONTRACTS	DOLLARS	CONTRACTORS	CONTRACTS	DOLLARS			
6	6	\$ 3,645,107	55	61	\$ 28,588,484	61	79	\$ 32,233,591
2	2	\$ 1,241,350	12	14	\$ 14,832,324	14	43	\$ 16,073,674
54	56	\$ 19,537,361	145	216	\$ 40,929,078	199	421	\$ 60,466,439
43	47	\$ 894,320	-	-	-	43	47	\$ 894,320
19	47	\$ 484,859	-	-	-	19	47	\$ 484,859
124	158	\$ 25,802,997	212	411	\$ 84,349,887	336	637	\$ 110,152,884
37%	25%	23%	63%	65%	77%			
2	2	\$ 263,185	7	9	\$ 1,464,358	9	10	\$ 1,727,543

420 \$

72%

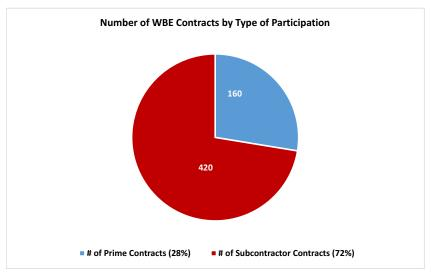
219


63%

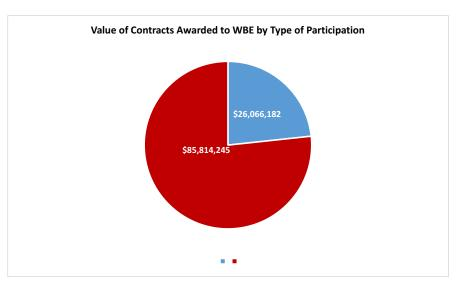
1 PW, SSE, & PPS totals reflect dollar amount of commitments at time of the award.

2 City Representative dollars include payments to vendors that are certifiable but unregistered.

3 SOPs and MPOs totals reflect dollar amount of payments.







85,814,245

77%

345

580 \$ 111,880,427

Prime Dollars (23%)	\$ 26,066,182
Subcontractor Dollars (77%)	\$ 85,814,245

MBE/WBE FOR PROFIT CONTRACT ACTIVITY

FISCAL YEAR 2017

444341

31%

290 \$ 75,991,641

23%

PUBLIC WORKS (PW)1 SERVICE, SUPPLY & EQUIPMENT (SSE)1 PERSONAL & PROFESSIONAL SERVICES (PPS)1,2 MISCELLANEOUS PURCHASE ORDERS (MPO)3 SMALL ORDER PURCHASES (SOP)3

#	# OF M/WBE		M/WBE	# OF	# OF		MBE SUB	TOTAL#	# OF	ĺ	TOTAL
OF M/WBE	PRIME		PRIME	M/WBE SUB	MBE SUB		CONTRACTOR	OF M/WBEs	CONTRACTS		DOLLARS
PRIMES	CONTRACTS		DOLLARS	CONTRACTORS	CONTRACTS		DOLLARS				
10	10	49	7,539,529	126	179	44	66,429,733	137	199	\$	73,969,262
7	8	44	3,073,718	29	58	44	17,246,461	33	89	\$	20,320,179
97	112	49	62,774,156	283	576	44	86,281,884	380	837	\$	149,056,040
61	67	49	1,271,230	•	-		-	61	67	\$	1,271,230
41	89	\$	888,668	•	-		-	41	89	\$	888,668
216	286	\$	75,547,300	438	813	44	169,958,078	652	1281	\$	245,505,378
33%	22%		31%	67%	63%		69%				

452

67%

17 \$

950 \$

77%

2,106,087

69%

172,064,165

18

670

CITY WIDE (SSE)

2 City Representative dollars include payments to vendors that are certifiable but unregistered.

SUB TOTAL % OF TOTAL

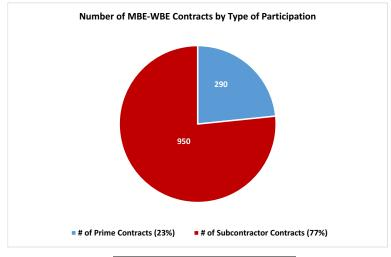
TOTAL

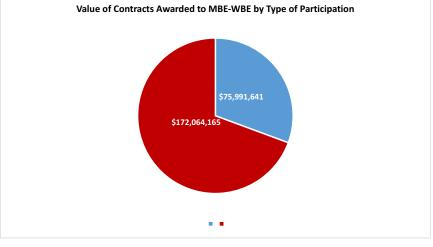
% of TOTAL

220

33%

3 SOPs and MPOs totals reflect dollar amount of payments.





# of Prime Contracts (23%)	290
# of Subcontractor Contracts (77%)	950

Prime Dollars (29%)	\$ 75,991,641
Subcontractor Dollars (71%)	\$ 172,064,165

2,550,428

248,055,806

1240 \$

¹ PW, SSE, & PPS totals reflect dollar amount of commitments at time of the award.

TOP TEN CONTRACTS AWARDED TO M/WBES BY CATEGORY FISCAL YEAR 2017

PERSONAL AND PROFESSIONAL SERVICES

	MBE/WBE	DEPT	TYPE OF WORK		
Contact #	MBE	RACE	\$	DEFI	TIPE OF WORK
1420328-05	U.S. Facilities, Inc.	Af Amer Male	\$ 23,232,450	Property	Facility Maintenance
1720327	Geller and Grossman Speech Services	Wht Fem	\$ 15,000,000	Behavioral Health	Behavioral Health Services
1520105-03	U.S. Facilities, Inc.	Af Amer Male	\$ 12,201,734	Prison	Prison Services
1320549-04	Correct Rx Pharmacy Services, Inc.	Wht Fem	\$ 3,654,224	Prison	Prison Services
1720219	Resilient Business Solutions, LLC	Wht Fem	\$ 2,369,546	Human Services	Computer and Information System
1420101-03		Af Amer Fem	\$ 2,000,000	Prison	Food Supply
1720409	Sharon Humble - Female Partner	Af Amer Male	\$ 1,989,500	Revenue	Legal Services
1720152	Dawood Engineering, Inc.	Asian Mal	\$ 1,700,000	Streets	Architectural and Engineering Services
1420136-02	Alpha Medical Group, Ltd.	Wht Fem	\$ 1,565,530	Health	Health Services
172035	FutureNET, Inc.	Af Amer Male	\$ 1,532,854	Human Services	Computer and Information System
		TOTAL	\$ 65,245,838		
		% of TOTAL AWARD	10%		

PUBLIC WORKS

	MBE/WBE	DEPT	TYPE OF WORK		
Contact #	MBE	RACE	\$	DEPI	TYPE OF WORK
174058	THE ESPINOSA GROUP INC	Hisp Amer Mal	\$ 7,466,592	Water	Reservior Construction
174059	Decision Distribution America LLC	Af Amer Mal	\$ 6,015,240	Water	Reservior Construction
174058	S J A CONSTRUCTION INC	Wht Fem	\$ 3,111,080	Water	Reservior Construction
174058	LABE SALES INC.	Wht Fem	\$ 2,177,756	Aviation	Reconstruction of Sewers and Water Relay
174022	MANGUAL DEMOLITION INC	Hisp Amer Fem	\$ 2,098,513	License and Inspection	Demolition
174073	SMITH CONSTRUCTION INC	Wht Fem	\$ 2,000,000	Property	Building Addition and Site Improvements
174059	OLIVIERI & ASSOC INC	Wht Fem	\$ 1,998,612	Water	Water System Improvement
174029	CONCRETE SIMPLICITY CONSULTING AND SUPPLY	Wht Fem	\$ 1,470,032	Aviation	Runway 9R Pier Improvements
174018	SINGLE-TON CONTRACTING INC	Af Amer Mal	\$ 1,415,183	Water	Sewer Maintenance
174059	NORRIS SALES CO INC	Wht Fem	\$ 1,358,280	Water	Reconstruction of Sewers and Water Relay
		TOTAL	\$ 29,111,288		
		% of TOTAL AWARD	5%		

SERVICES, SUPPLY, AND EQUIPMENT

	MBE/WBE	DEPT	TYPE OF WORK		
Contact #	MBE	RACE	\$	DEPI	TYPE OF WORK
126032	W B SERVICES, LLC	Wht Fem	\$ 9,888,800	STREET	Transport and Waste Disposal
126033	W B SERVICES, LLC	Wht Fem	\$ 2,016,000	STREET	Transport and Waste Disposal
126033	CARIBBEAN OPERATORS, INC.	Af Amer Mal	\$ 1,120,000	STREET	Transport and Waste Disposal
126033	UNITED TRUCKING, INC	Wht Fem	\$ 1,120,000	STREET	Transport and Waste Disposal
1520137-02	DARLENE MORRIS HOME	Wht Fem	\$ 659,463	HOMELESS	Emergency Housing
S6XU8220	GESSLER CONSTRUCTION CO INC	Wht Fem	\$ 519,450	Water	Water, Sewer, and Plumbing Repairs
126033	VMX International LLC	Af Amer Mal	\$ 280,000	STREET	Transport and Waste Disposal
170020	DANIELS INC. MECHA d/b/a DANIELS INC. PLUMBING HEATING & GAS	Af Amer Mal	\$ 275,000	Water	Sewer and Basement Protection Plumbing Repairs
170051	DANIELS INC. MECHA d/b/a DANIELS INC. PLUMBING HEATING & GAS	Af Amer Mal	\$ 275,000	Water	Emergency Abatement Repair
170110	SOCIETY HILL PLUMBING	Wht Fem	\$ 275,000	Water	Emergency Abatement Repair
		TOTAL	\$ 16,428,713		
		% of TOTAL AWARD	3%		

TOP10 PUBLIC WORKS CONTRACTS AWARDED TO M/WBEs

FISCAL YEAR 2017

MBE/WBE	DEPT	TYPE OF WORK		
NAME	RACE	\$	52	THE ST WORK
THE ESPINOSA GROUP INC	Hisp Amer Mal	\$ 7,466,592	Water	Reservior Construction
Decision Distribution America LLC	Af Amer Mal	\$ 6,015,240	Water	Reservior Construction
S J A CONSTRUCTION INC	Wht Fem	\$ 3,111,080	Water	Reservior Construction
LABE SALES INC.	Wht Fem	\$ 2,177,756	Aviation	Reconstruction of Sewers and Water Relay
MANGUAL DEMOLITION INC	Hisp Amer Fem	\$ 2,098,513	License and Inspection	Demolition
SMITH CONSTRUCTION INC	Wht Fem	\$ 2,000,000	Property	Building Addition and Site Improvements
OLIVIERI & ASSOC INC	Wht Fem	\$ 1,998,612	Water	Water System Improvement
CONCRETE SIMPLICITY CONSULTING AND SUPPLY	Wht Fem	\$ 1,470,032	Aviation	Runway 9R Pier Improvements
SINGLE-TON CONTRACTING INC	Af Amer Mal	\$ 1,415,183	Water	Sewer Maintenance
NORRIS SALES CO INC	Wht Fem	\$ 1,358,280	Water	Reconstruction of Sewers and Water Relay
	TOTAL	\$ 29,111,288		

TOP 10 SERVICE, SUPPLY AND EQUIPMENT CONTRACTS AWARDED TO M/WBEs

MBE/WBE	DEPT	TYPE OF WORK		
NAME	RACE	\$		
W B SERVICES, LLC	Wht Fem	\$ 9,888,800	STREET	Transport and Waste Disposal
W B SERVICES, LLC	Wht Fem	\$ 2,016,000	STREET	Transport and Waste Disposal
CARIBBEAN OPERATORS, INC.	Af Amer Mal	\$ 1,120,000	STREET	Transport and Waste Disposal
UNITED TRUCKING, INC	Wht Fem	\$ 1,120,000	STREET	Transport and Waste Disposal
DARLENE MORRIS HOME	Wht Fem	\$ 659,463	HOMELESS	Emergency Housing
GESSLER CONSTRUCTION CO INC	Wht Fem	\$ 519,450	Water	Water, Sewer, and Plumbing Repairs
VMX International LLC	Af Amer Mal	\$ 280,000	STREET	Transport and Waste Disposal
DANIELS INC. MECHA d/b/a DANIELS INC. PLUMBING HEATING & GAS	Af Amer Mal	\$ 275,000	Water	Sewer and Basement Protection Plumbing Repairs
DANIELS INC. MECHA d/b/a DANIELS INC. PLUMBING HEATING & GAS	Af Amer Mal	\$ 275,000	Water	Emergency Abatement Repair
SOCIETY HILL PLUMBING	Wht Fem	\$ 275,000	Water	Emergency Abatement Repair
	TOTAL	\$ 16,428,713		

TOP 10 PERSONAL AND PROFESSIONAL SERVICES CONTRACTS AWARDED TO M/WBEs

MBE/WBE				DEPT	TYPE OF WORK	
NAME	RACE		\$			
U.S. Facilities, Inc.	Af Amer Male	\$	23,232,450	Property	Facility Maintenance	
Geller and Grossman Speech Services	Wht Fem	\$	15,000,000	Behavioral Health	Behavioral Health Services	
U.S. Facilities, Inc.	Af Amer Male	\$	12,201,734	Prison	Prison Services	
Correct Rx Pharmacy Services, Inc.	Wht Fem	\$	3,654,224	Prison	Prison Services	
Resilient Business Solutions, LLC	Wht Fem	\$	2,369,546	Human Services	Computer and Information System	
MIL RAY FOOD CO	Af Amer Fem	\$	2,000,000	Prison	Food Supply	
Sharon Humble - Female Partner	Af Amer Male	\$	1,989,500	Revenue	Legal Services	
Dawood Engineering, Inc.	Asian Mal	\$	1,700,000	Streets	Architectural and Engineering Services	
Alpha Medical Group, Ltd.	Wht Fem	\$	1,565,530	Health	Health Services	
FutureNET, Inc.	Af Amer Male	\$	1,532,854	Human Services	Computer and Information System	
	TOTAL	\$	65,245,838			

NUMBER OF CONTRACTS BY SERVICE TYPE

SERVICES TYPE	CONTRACT COUNT								
SERVICES TIPE	Q4 FY17	Q3 FY17	Q2 FY17	Q1 FY17					
PUBLIC WORKS	8	27	33	48					
SERVCES, SUPPLY & EQUIPMENT	33	25	21	105					
CITY WIDE	53	12	24	28					
PERSONAL PROFESSIONAL SERVICES	107	198	201	141					
SMALL ORDER PURCHASES	173	26	257	358					
MISCELLANEOUS PURCHASE ORDERS	53	47	56	121					
PUBLIC WORKS FEDERAL	0	0	0	3					
	427	335	592	804					

MWDSBEs BY CONTRACT CATEGORY

M/W/DSBEs	AMOUNT	%
UBLIC WORKS		
VHITE FEMALE	\$ 32,211,311	43.55%
FRICAN AMERICAN	\$ 13,214,721	17.87%
SIAN	\$ 14,192,951	19.19%
IISPANIC	\$ 13,662,329	18.47%
IATIVE AMERICAN, HAWAIIAN & OTHER PACIFIC	\$ 687,947	0.93%
DISABLED	\$ -	0.00%
TOTAL	\$ 73,969,259	100.00%
ERVICE, SUPPLY & EQUIPMENT (CONTACTS ABOVE \$32,000)		
VHITE FEMALE	\$ 16,073,674	79.10%
FRICAN AMERICAN	\$ 3,984,747	19.61%
SIAN	\$ 261,757	1.29%
IISPANIC	\$ -	0.00%
IATIVE AMERICAN, HAWAIIAN & OTHER PACIFIC	\$ -	0.00%
DISABLED	\$ -	0.00%
TOTAL	\$ 20,320,178	100.00%
ERSONAL & PROFESSIONAL SERVICES (CONTACTS ABOVE \$32,000)		
VHITE FEMALE	\$ 56,748,072	38.07%
FRICAN AMERICAN	\$ 45,598,246	30.59%
SIAN	\$ 37,682,465	25.28%
IISPANIC	\$ 7,512,506	5.04%
IATIVE AMERICAN, HAWAIIAN & OTHER PACIFIC	\$ 1,514,751	1.02%
DISABLED	\$ -	0.00%
TOTAL	\$ 149,056,040	100.00%
/ISCELLANEOUS PURCHASE ORDERS (CONTACTS ABOVE \$32,000)		

MWDSBEs BY CONTRACT CATEGORY

M/W/DSBEs	AM	OUNT	%
WHITE FEMALE	\$	806,507	63.44%
AFRICAN AMERICAN	\$	404,363	31.81%
ASIAN	\$	51,838	4.08%
HISPANIC	\$	8,522	0.67%
NATIVE AMERICAN, HAWAIIAN & OTHER PACIFIC	\$	-	0.00%
DISABLED	\$	-	0.00%
TOTAL	\$	1,271,230	100.00%
SMALL ORDER PURCHASES (CONTACTS ABOVE \$32,000)			
WHITE FEMALE	\$	480,859	54.11%
AFRICAN AMERICAN	\$	263,799	29.68%
ASIAN	\$	72,074	8.11%
HISPANIC	\$	71,936	8.09%
NATIVE AMERICAN, HAWAIIAN & OTHER PACIFIC	\$	-	0.00%
DISABLED	\$	-	0.00%
TOTAL	\$	888,668	100.00%
CITYWIDE	\$	2,550,428	
GROUND TOTAL	-	248,055,803	100.00%

MWDSBE ETHNIC SUMMARY

	 · · · · · · · · · · · · · · · · · · ·		
ETHNICITY	AMOUNT	CONTRACTS %	ETHNICITY %
WHITE FEMALE	\$ 106,320,423	43.31%	43.31%
AFRICAN AMERICAN	\$ 63,465,875	25.85%	25.85%
ASIAN	\$ 52,261,085	21.29%	21.29%
HISPANIC	\$ 21,255,294	8.66%	8.66%
NATIVE AMERICAN, HAWAIIAN & OTHER PACIFIC	\$ 2,202,698	0.90%	0.90%
DISABLED	\$ -	0.00%	0.00%
GRAND TOTAL	\$ 245,505,375	34.82%	100.00%

				PUBLIC WORKS CONTRACT A FISCAL YEAR 2017	ACTIVITY						
 		T		MBE				WBE			
CONTRACT#	BID#	COMPANY NAME	BID AMOUNT	NAME	RACE	\$	%	NAME	RACE	s	%
		AVIATION				<u> </u>	,,,			,	
164131	6991	A.P. CONSTRUCTION, INC.	\$ 886,000	AVIMAN MANAGEMENT LLC	Af Amer Male	\$ 52,274	5.90%	A K M CONSTRUCTION SERVICES INC	Wht Fem	\$ 9,74	
			_	LAKE GLENN ENTERPRISES INC SABLE CONSTRUCTION INC	Af Amer Male Af Amer Male	\$ 31,896 \$ 48,730	3.60% 5.50%	ATHENA CONTRACTING INC.	Wht Fem	\$ 78,85	4 8.90%
				CABLE CONCINCOTION INC	Al Amer Wale	40,730	0.0070				
164134	6408	ARMOUR & SIBS ELECTRICAL, INC.	\$ 123,739	MANNA BUILDING SUPPLY INC	Asian Mal	\$ 18,561	15.00%	TURTLE & HUGHES INC.	Wht Fem	\$ 12,37	4 10.00%
164136	6409	SURETY MECHANICAL SERVICES, INC.	\$ 134,149					J MANN R FINLEY INC	Wht Fem	\$ 9,39	7.00%
164139	6411	E.J ELECTRIC, INC.	\$ 617,000	ELECTRICAL SYSTEMS CONSTRUCTION SUPPLY, INC.	Af Amer Male	\$ 92,550	15.00%	NORTH STAR ELECTRICAL SUPPLY CO INC	Wht Fem	\$ 61,70	0 10.00%
101100	0111	E.o EEEO II IIO, IIIO.	\$ 011,000	ELECTRICAL CONCURS CONCURS CONTROL CON	7 ii 7 ii 10 i Malo	02,000	10.0070	NOTATION IN ELECTRICAL CONTENTS INS	VVIII CIII	01,70	10.0070
164142	6412	DOLAN MECHANICAL, INC.	\$ 6,746,000	JACK PEARS & ASSOCIATES	Af Amer Male	\$ 269,840	4.00%	LABE SALES INC.	Wht Fem	\$ 674,60	10.00%
				PENN STATE ELECTRIC MECHANICAL SUPPLY CO.	Af Amer Male	\$ 742,060	11.00%				
174020	6406	A.P. CONSTRUCTION, INC.	\$ 4.454.160	SABLE CONSTRUCTION INC	Af Amer Male	\$ 289,520	6.50%	A K M CONSTRUCTION SERVICES INC	Wht Fem	\$ 22,27	1 0.50%
17 1020	0.00	T. I. CONCINCOTION, INC.	1,101,100	L CRUZ DEVELOPMENT LLC	Hisp Amer Mal	\$ 293,975	6.60%	BAYSHORE REBAR INC	Wht Fem	\$ 31,17	
				AVIMAN MANAGEMENT LLC	Af Amer Male	\$ 173,712	3.90%	COCCO CONTRACTING CORP	Wht Fem	\$ 485,50	3 10.90%
				THE VANN ORGANIZATION	Af Amer Male	\$ 17,816	0.40%				
474000	0440	ATLANTIC CUROFA INC	6 5 000 400				0.500/	CONODETE CIMPLICITY CONOUL TIME AND CURPLY	140-4 F	6 4 470 00	05.000/
174029	6413	ATLANTIC SUBSEA INC	\$ 5,880,128		1	1	6.50%	CONCRETE SIMPLICITY CONSULTING AND SUPPLY DELAWARE VALLEY DATA COLLECTION, LLC	Wht Fem Wht Fem	\$ 1,470,03 \$ 2,94	
t			1				1	L & R CONSTRUCTION CO INC	Wht Fem	\$ 2,94	
174030	6405	GREEN TECH ENERGY SERVICES INC	\$ 1,041,077	STRATNEXT LLC	Hisp Amer Mal	\$ 333,145	32.00%				
4740=0	0410	T E CONOTRUCTION OFFINALS : : :		LACK DEADO & ACCOCIATEO	A6 A	0 00	4 400/	DUTTONINGOD OO ING	140.4 =		0.5007
174050	6410	T E CONSTRUCTION SERVICES LLC	\$ 195,500	JACK PEARS & ASSOCIATES	Af Amer Male	\$ 8,602	4.40%	BUTTONWOOD CO INC	Wht Fem	\$ 6,843	3.50%
174053	6417	DEVINE BROTHERS, INC.	\$ 136,000	EVANS SUPPLIERS & COMMUNICATION CO INC	Af Amer Male	\$ 5,984	4.40%	LABE SALES INC	Wht Fem	\$ 19,04	0 14.00%
174000	0417	BEVINE BROTTLERO, INC.	Ψ 130,000	CROMEDY DOYLE ADVANTAGE INC	Af Amer Male	\$ 20,400		EADE GALLO ING	VVIII CIII	Ψ 13,04	14.0070
170540	6415	ARMOUR & SONS ELECTRIC INC	\$ 1,648,103					TURTLE & HUGHES INC	Wht Fem	\$ 247,215	5 15.00%
H											+
							1				
		AVIATION TOTALS	\$ 21,861,856			\$ 2,399,065	10.97%			\$ 3,132,27	14.33%
		LICENSES AND INSPECTIONS, DEPARTMENT OF									
174002	8060	A & M CURRAN LLC	\$ 1,171,714								
174003 174005	8062 8064	GEPPERT BROTHERS INC JPC GROUP, INC.,	\$ 73,701 \$ 126,477								+
174005	8065	MONTICELLO CONTRACTORS INC	\$ 385,870								+
174007	8066	PEDRO PALMER CONSTRUCTION INC	\$ 2,687								
174009	8068	USA ENVIRONMENTAL MANAGEMENT INC	\$ 651,608								
174016 174017	8071 8072	RAY'S HOME REPAIR & DEMOLITION INC GAMA WRECKING CO	\$ 239 \$ 1,445,159								+
174017	8073	MANGUAL DEMOLITION INC		MANGUAL DEMOLITION INC	Hisp Amer Fem	\$ 2,098,513	100%				+
170208	8074	ALL STATE SERVICES LLC	\$ 84,943	MANOGAE BEMOEFFICIVINO	Thisp American	\$ 2,030,510	10070				
		LICENSES AND INSPECTIONS, DEPARTMENT OF	\$ 6,040,911			\$ 2.098.513	35%			s -	0.00%
		EIGENGEG AND INGI EGYIGNG, BEI ARTIMENT GI	\$ 0,040,311			\$ 2,030,515	33 /6			-	0.00 /6
		DDODEDTY DEDARTMENT OF BURLIO									
154160	4129SITE	PROPERTY, DEPARTMENT OF PUBLIC JPC GROUP, INC.	s 660.450	AVIMAN MANAGEMENT LLC	Af Amer Fem	\$ 59,441	9.00%	NICO LANDSCAPING INC	Wht Fem	\$ 33,02	3 5.00%
154100	TIZSOTTE	or o orcor, mo.	\$ 000,430	AVINIAN MANAGEMENT EEG	Al Ameri em	9 55,441	3.0070	GESSLER CONSTRUCTION CO INC	Wht Fem	\$ 6,60	
											4 90%
164086	4136PLUM	IN A FLASH PLUMBING AND HEATING INC	\$ 460,360	PENN STATE ELECTRIC MECHANICAL SUPPLY CO.	Asian Mal	\$ 46,036	10.00%	IN A FLASH PLUMBING AND HEATING INC	Wht Fem	\$ 414,32	
164086	4136PLUM	IN A FLASH PLUMBING AND HEATING INC	\$ 460,360	PENN STATE ELECTRIC MECHANICAL SUPPLY CO.	Asian Mal	\$ 46,036	10.00%	IN A FLASH PLUMBING AND HEATING INC	Wht Fem	\$ 414,32	1 0070
164086 164087		IN A FLASH PLUMBING AND HEATING INC JPC GROUP, INC.		PENN STATE ELECTRIC MECHANICAL SUPPLY CO. L CRUZ DEVELOPMENT LLC	Asian Mal Hisp Amer Mal			IN A FLASH PLUMBING AND HEATING INC R & R CEILINGS INC	Wht Fem	\$ 414,32 \$ 24,76	
			\$ 495,280								4 5.00%
164087	4136GCON	JPC GROUP, INC.	\$ 495,280	L CRUZ DEVELOPMENT LLC	Hisp Amer Mal	\$ 24,764	5.00%	R & R CEILINGS INC	Wht Fem	\$ 24,76	4 5.00%
164087	4136GCON	JPC GROUP, INC.	\$ 495,280 \$ 632,480	L CRUZ DEVELOPMENT LLC	Hisp Amer Mal	\$ 24,764	5.00%	R & R CEILINGS INC	Wht Fem	\$ 24,76	4 5.00% 3 9.00%
164087	4136GCON 4136MECH	JPC GROUP, INC. ALLSTATES MECHANICAL LTD	\$ 495,280 \$ 632,480	L CRUZ DEVELOPMENT LLC MIDATLANTIC CONSTRUCTION & DESIGN INC	Hisp Amer Mal	\$ 24,764 \$ 69,573	5.00%	R & R CEILINGS INC LABE SALES INC. NORTH STAR ELECTRICAL SUPPLY CO INC	Wht Fem	\$ 24,76 \$ 56,92	4 5.00% 3 9.00%
164087	4136GCON 4136MECH	JPC GROUP, INC. ALLSTATES MECHANICAL LTD	\$ 495,280 \$ 632,480	L CRUZ DEVELOPMENT LLC MIDATLANTIC CONSTRUCTION & DESIGN INC	Hisp Amer Mal	\$ 24,764 \$ 69,573	5.00%	R & R CEILINGS INC LABE SALES INC.	Wht Fem	\$ 24,76 \$ 56,92	4 5.00% 3 9.00% 4 10.00%
164087 164088 164089	4136GCON 4136MECH 4136ELEC	JPC GROUP, INC. ALLSTATES MECHANICAL LTD EAGLE INDUSTRIAL ELECTRIC, INC.	\$ 495,280 \$ 632,480 \$ 1,340,737	L CRUZ DEVELOPMENT LLC MIDATLANTIC CONSTRUCTION & DESIGN INC	Hisp Amer Mal	\$ 24,764 \$ 69,573	5.00%	R & R CEILINGS INC LABE SALES INC. NORTH STAR ELECTRICAL SUPPLY CO INC	Wht Fem Wht Fem	\$ 24,76 \$ 56,92 \$ 134,07	4 5.00% 3 9.00% 4 10.00%
164087 164088 164089	4136GCON 4136MECH 4136ELEC 4330MECH	JPC GROUP, INC. ALLSTATES MECHANICAL LTD EAGLE INDUSTRIAL ELECTRIC, INC.	\$ 495,280 \$ 632,480 \$ 1,340,737 \$ 89,760	L CRUZ DEVELOPMENT LLC MIDATLANTIC CONSTRUCTION & DESIGN INC	Hisp Amer Mal	\$ 24,764 \$ 69,573	5.00% 11.00% 9.00%	R & R CEILINGS INC LABE SALES INC. NORTH STAR ELECTRICAL SUPPLY CO INC	Wht Fem Wht Fem	\$ 24,76 \$ 56,92 \$ 134,07	4 5.00% 3 9.00% 4 10.00% 6 10.00%
164087 164088 164089 164106	4136GCON 4136MECH 4136ELEC 4330MECH	JPC GROUP, INC. ALLSTATES MECHANICAL LTD EAGLE INDUSTRIAL ELECTRIC, INC. ALEK AIR MANAGEMENT INC	\$ 495,280 \$ 632,480 \$ 1,340,737 \$ 89,760	L CRUZ DEVELOPMENT LLC MIDATLANTIC CONSTRUCTION & DESIGN INC M J K ELECTRICAL CORP	Hisp Amer Mal	\$ 24,764 \$ 69,573 \$ 120,666	5.00% 11.00% 9.00%	R & R CEILINGS INC LABE SALES INC. NORTH STAR ELECTRICAL SUPPLY CO INC LABOV PLUMBING & HEATING SUPPLY INC	Wht Fem Wht Fem Wht Fem	\$ 24,76 \$ 56,92 \$ 134,07 \$ 8,97	4 5.00% 3 9.00% 4 10.00% 6 10.00% 2 1.00%
164087 164088 164089 164106	4136GCON 4136MECH 4136ELEC 4330MECH	JPC GROUP, INC. ALLSTATES MECHANICAL LTD EAGLE INDUSTRIAL ELECTRIC, INC. ALEK AIR MANAGEMENT INC	\$ 495,280 \$ 632,480 \$ 1,340,737 \$ 89,760	L CRUZ DEVELOPMENT LLC MIDATLANTIC CONSTRUCTION & DESIGN INC M J K ELECTRICAL CORP A G S CONSULTANTS LLC	Hisp Amer Mal Hisp Amer Mal Af Amer Fem	\$ 24,764 \$ 69,573 \$ 120,666	5.00% 11.00% 9.00%	R & R CEILINGS INC LABE SALES INC. NORTH STAR ELECTRICAL SUPPLY CO INC LABOV PLUMBING & HEATING SUPPLY INC NICO LANDSCAPING INC	Wht Fem Wht Fem Wht Fem Wht Fem	\$ 24,76 \$ 56,92 \$ 134,07 \$ 8,97	4 5.00% 3 9.00% 4 10.00% 6 10.00% 2 1.00%
164087 164088 164089 164106	4136GCON 4136MECH 4136ELEC 4330MECH	JPC GROUP, INC. ALLSTATES MECHANICAL LTD EAGLE INDUSTRIAL ELECTRIC, INC. ALEK AIR MANAGEMENT INC	\$ 495,280 \$ 632,480 \$ 1,340,737 \$ 89,760	L CRUZ DEVELOPMENT LLC MIDATLANTIC CONSTRUCTION & DESIGN INC M J K ELECTRICAL CORP A G S CONSULTANTS LLC	Hisp Amer Mal Hisp Amer Mal Af Amer Fem	\$ 24,764 \$ 69,573 \$ 120,666	5.00% 11.00% 9.00%	R & R CEILINGS INC LABE SALES INC. NORTH STAR ELECTRICAL SUPPLY CO INC LABOV PLUMBING & HEATING SUPPLY INC NICO LANDSCAPING INC	Wht Fem Wht Fem Wht Fem Wht Fem	\$ 24,76 \$ 56,92 \$ 134,07 \$ 8,97	4 5.00% 3 9.00% 4 10.00% 6 10.00% 2 1.00% 8 5.00%
164087 164088 164089 164106	4136GCON 4136MECH 4136ELEC 4330MECH 4857GCON	JPC GROUP, INC. ALLSTATES MECHANICAL LTD EAGLE INDUSTRIAL ELECTRIC, INC. ALEK AIR MANAGEMENT INC BRIGHTLINE CONSTRUCTION INC	\$ 495,280 \$ 632,480 \$ 1,340,737 \$ 89,760 \$ 234,155	L CRUZ DEVELOPMENT LLC MIDATLANTIC CONSTRUCTION & DESIGN INC M J K ELECTRICAL CORP A G S CONSULTANTS LLC	Hisp Amer Mal Hisp Amer Mal Af Amer Fem	\$ 24,764 \$ 69,573 \$ 120,666	5.00% 11.00% 9.00%	R & R CEILINGS INC LABE SALES INC. NORTH STAR ELECTRICAL SUPPLY CO INC LABOV PLUMBING & HEATING SUPPLY INC NICO LANDSCAPING INC ATHENA CONTRACTING INC.	Wht Fem Wht Fem Wht Fem Wht Fem Wht Fem Wht Fem	\$ 24,76 \$ 56,92 \$ 134,07 \$ 8,97 \$ 2,34 \$ 11,70	4 5.00% 3 9.00% 4 10.00% 6 10.00% 2 1.00% 8 5.00%
164087 164088 164089 164106	4136GCON 4136MECH 4136ELEC 4330MECH 4857GCON	JPC GROUP, INC. ALLSTATES MECHANICAL LTD EAGLE INDUSTRIAL ELECTRIC, INC. ALEK AIR MANAGEMENT INC BRIGHTLINE CONSTRUCTION INC	\$ 495,280 \$ 632,480 \$ 1,340,737 \$ 89,760 \$ 234,155	L CRUZ DEVELOPMENT LLC MIDATLANTIC CONSTRUCTION & DESIGN INC M J K ELECTRICAL CORP A G S CONSULTANTS LLC	Hisp Amer Mal Hisp Amer Mal Af Amer Fem	\$ 24,764 \$ 69,573 \$ 120,666	5.00% 11.00% 9.00% 1.00% 8.00%	R & R CEILINGS INC LABE SALES INC. NORTH STAR ELECTRICAL SUPPLY CO INC LABOV PLUMBING & HEATING SUPPLY INC NICO LANDSCAPING INC ATHENA CONTRACTING INC. NORTH STAR ELECTRICAL SUPPLY CO INC	Wht Fem Wht Fem Wht Fem Wht Fem Wht Fem Wht Fem	\$ 24,76 \$ 56,92 \$ 134,07 \$ 8,97 \$ 2,34 \$ 11,70	4 5.00% 3 9.00% 4 10.00% 6 10.00% 2 1.00% 8 5.00% 6 8.00%
164087 164088 164089 164106 164107	4136GCON 4136MECH 4136ELEC 4330MECH 4857GCON 4330ELEC	JPC GROUP, INC. ALLSTATES MECHANICAL LTD EAGLE INDUSTRIAL ELECTRIC, INC. ALEK AIR MANAGEMENT INC BRIGHTLINE CONSTRUCTION INC MULHERN ELECTRIC CO., INC.	\$ 495,280 \$ 632,480 \$ 1,340,737 \$ 89,760 \$ 234,155	L CRUZ DEVELOPMENT LLC MIDATLANTIC CONSTRUCTION & DESIGN INC M J K ELECTRICAL CORP A G S CONSULTANTS LLC TIERRA CONSTRUCTION	Hisp Amer Mal Hisp Amer Mal Af Amer Fem Hisp Amer Mal	\$ 24,764 \$ 69,573 \$ 120,666 \$ 2,342 \$ 18,732	5.00% 11.00% 9.00% 1.00% 8.00%	R & R CEILINGS INC LABE SALES INC. NORTH STAR ELECTRICAL SUPPLY CO INC LABOV PLUMBING & HEATING SUPPLY INC NICO LANDSCAPING INC ATHENA CONTRACTING INC.	Wht Fem	\$ 24,76 \$ 56,92 \$ 134,07 \$ 8,97 \$ 2,34 \$ 11,70 \$ 22,61	4 5.00% 3 9.00% 4 10.00% 6 10.00% 2 1.00% 8 5.00% 6 8.00%

				PUBLIC WORKS CONTRACT AC FISCAL YEAR 2017	CTIVITY						
				MBE				WBE			
CONTRACT#	BID#	COMPANY NAME	BID AMOUNT	NAME	RACE	\$	%	NAME	RACE	\$	%
164124	4588ROOF	ROBERT GANTER CONTRACTORS, INC.	\$ 601,80	MINORITY CONTRACTORS INC	Af Amer Fem	\$ 48,144	8.00%	ROBERT GANTER CONTRACTORS, INC.	Wht Fem	\$ 505,512	2 84.00%
				RAMOS & ASSOCIATES INC	Hisp Amer Mal	\$ 24,072	4.00%	SWIPES HEAVY HAULING LLC	Wht Fem	\$ 24,072	2 4.00%
164125	4588MECH	EDWARD J. MELONEY, INC.	\$ 103,02								
164132	4271GCON	SERAVALLI INC	\$ 3,251,40	TIERRA CONSTRUCTION SERVICES LLC	Hisp Amer Mal	\$ 32,514		NICO LANDSCAPING INC	Wht Fem	\$ 162,570	5.00%
				CITY ROOTS CONTRACTING LLC G E FRISCO CO INC	Af Amer Fem Asian Mal	\$ 32,514 \$ 162,570	1.00% 5.00%				+
				G E FRISCO CO INC	ASIAH WAI	\$ 162,570	5.00%				+
164133	4271ELEC	EAGLE INDUSTRIAL ELECTRIC	\$ 292,72	1				VALLEY POWER, INC.	Wht Fem	\$ 20,49	1 7.00%
101105	404700001					-	<u> </u>				
164135	401/GCON	PANNULLA CONSTRUCTION CO., INC.	\$ 576,70)			1	S J A CONSTRUCTION INC NICO LANDSCAPING INC	Wht Fem Wht Fem	\$ 2,883 \$ 6,344	
				 			1	POVERTY RIDGE INC	Wht Fem	\$ 24,22	
								POVERTI RIDGE INC	WIILTEIN	\$ 24,22	4.2076
174028	4839ROOF	BELCHER ROOFING CORPORATION	\$ 558,66	MINORITY CONTRACTORS INC	Af Amer Fem	\$ 67,040	12.00%	ZAVORSKI MASONRY RESTORATION INC	Wht Fem	\$ 61,453	3 11.00%
								ADVANCED DISPOSAL SOLUTIONS	Wht Fem	\$ 5,587	7 1.00%
174041	4773ELB	TORRADO CONSTRUCTION CO., INC.	\$ 394,62	TORRADO CONSTRUCTION CO., INC.	Hisp Amer Mal	\$ 394,620	100.00%				
174042	4794ELEC	HYDE ELECTRIC GROUP	\$ 67,65					FOX CHASE ELECTRICAL INC	Wht Fem	\$ 3,383	3 5.00%
174043	4794GCON	PANNULLA CONSTRUCTION GROUP CO INC	\$ 407,89	GRACIE PAINTING LLC	Af Amer Male	\$ 16,316	4.00%	MUNN ROOFING GROUP	Wht Fem	\$ 89,738	8 22.00%
				KLINGHOFFER CARPET ONE	Af Amer Male	\$ 12,237	3.00%				
174045	4794PLUM	JOHN J BEE INC	\$ 76,88	3				LABOV PLUMBING AND HEATING SUPPLY INC	Wht Fem	\$ 4,613	3 6.00%
174057	4112GCON	SCHNEIDER RESTORATIONS INC	\$ 635,46	RAMOS & ASSOCIATES INC	Hisp Amer Mal	\$ 69,901		ROBERT GANTER CONTRACTORS, INC.	Wht Fem	\$ 146,156 \$ 362,212	
				SIOUTIS COATINGS ENTERPRISES INC EVANS SUPPLIERS & COMMUNICATION CO INC	Af Amer Male Af Amer Male	\$ 12,709 \$ 44,482	7.00%	SCHNEIDER RESTORATIONS INC	Wht Fem	\$ 302,212	2 57.00%
474040	40F00DKD D	AFFORDADI E FIDE DOCTECTION INC	0.11.10	NED FIDE PROTECTION OF INC	A(A M-1-	6 40.044	40.000/	ACCUEIDE EARRICATION	140-4 F	£ 04.004	7.000/
174049	4258SPKR-R	AFFORDABLE FIRE PROTECTION INC	\$ 314,16	MFP FIRE PROTECTION CO INC	Af Amer Male	\$ 40,841	13.00%	ACCUFIRE FABRICATION	Wht Fem	\$ 21,991	1 7.00%
174051	4401ELECR	EAGLE INDUSTRIAL ELECTRIC, INC.	\$ 137,55	MJK ELECTRICAL CORPORATION	Af Amer Male	\$ 16,507	12.00%	VALLEY POWER, INC.	Wht Fem	\$ 16,507	7 12.00%
174055	4429ROOF	KURTZ CONSTRUCTION CO., INC.	\$ 95,62	5				STELWAGON ROOFING SUPPLY INC	Wht Fem	\$ 16,256	6 17.00%
174044	4794MECH	JOHN J BEE INC	\$ 54,10				1	LABOV PLUMBING & HEATING SUPPLY INC	Wht Fem	\$ 1,545	5 2.86%
174073	4895GCONR	SMITH CONSTRUCTION, INC.	\$ 2,000,00		Af Amer Male	\$ 40,000	2.00%	SMITH CONSTRUCTION INC	Wht Fem	\$ 1,520,000	
			-	HISPANIC VENTURES INC TORRADO CONSTRUCTION CO INC	Hisp Amer Mal Hisp Amer Mal	\$ 40,000 \$ 100,000	2.00% 5.00%	R & R CEILINGS INC BUTTONWOOD PAINTING CONTRACTORS INC	Wht Fem Wht Fem	\$ 60,000 \$ 60,000	
				HELCRIST IRON WORKS INC	Af Amer Male	\$ 80,000	4.00%	TRACORP	Wht Fem	\$ 40,000	
				CNS CONSTRUCTION CORP	Af Amer Male	\$ 100,000	5.00%				
174072	4910ROOF	D A NOLT INC	\$ 2,000,00	MINORITY CONTRACTORS INC	Af Amer Male	\$ 360,000	18.00%	C A WEISS SALES COMPANY	Wht Fem	\$ 240,000	12.00%
174065			\$ 846,600								
1/4065	4934ELB	BRIGHTLINE CONSTRUCTION INC	\$ 846,600	TIERRA CONSTRUCTION	Af Amer Male	\$ 30,000	3.54%	ATHENA CONTRACTING NICO LANDSCAPING	Wht Fem Wht Fem	\$ 70,000 \$ 30,000	
170334	4903GCON	JPC GROUP, INC.	\$ 569,99	DECISION DISTRIBUTION AMERICA, LLC	Hisp Amer Mal	\$ 94,049	17%	GESSLER CONSTRUCTION CO INC NORRIS SALES CO INC	Wht Fem Wht Fem	\$ 18,810 \$ 11,400	
170230	4911ASBT	ASSOCIATED SPECIALTY CONTRACTING	\$ 1,500,00	U.S CONSTRUCTION GROUP INC T. LOMAX & ASSOCIATES, INC.	-	TBD TBD	}	SUPREME SAFETY , INC. E & K CONSTRUCTION SERVICES, LLC	-	TBD	+-
				G & C ENVIRONMENTAL SERVICES		TBD		NORRIS SALES CO INC		TBD	
			1	U.S. LUMBER INC		TBD	-		+	 	+-
170539	4884GCON	MATERIALS CONSERVATION COLLABORATIVE, LLC	\$ 285,03							<u> </u>	
170580	4936MECH	DEVINE BROTHERS, INC.	\$ 1,000,000	CROMEDY CONSTRUCTION		TBD	 	AERDUX, INC		TBD	+ =
170000	+930IVIECH	DEVINE BIOTHERS, INC.	φ 1,000,000	ENVIRONMENTAL CONSTRUCTION	<u> </u>	TBD		EVANS SUPPLIER		TBD	
170040	400551.50	FIDELITY BUIDCLAD & FIDE ALABASO INC	£ 040 =0					LINIDLEY ELECTIDO CURREY VOC	MARK F.	e 00.500	40.000/
170643	4805ELEC	FIDELITY BURGLAR & FIRE ALARM CO INC	\$ 313,53		<u> </u>	<u> </u>		LINDLEY ELECTIRC SUPPLY CO	Wht Fem	\$ 39,506	6 12.60%
		PROPERTY, DEPARTMENT OF PUBLIC	\$ 22,710,35			\$ 2,549,029	11.22%			\$ 4,475,570	19.71%
		LESS FEW or NO/SOLE SOURCE	\$ 2,500,00								
l		ADJUSTED PUBLIC PROPERTY	\$ 20,210,35			\$ 2,549,029	12.61%			\$ 4,475,570	22.14%

CONTRACT# BID	ID#		I								
CONTRACT# BIE	ID#			MBE				WBE			
	- "	COMPANY NAME	BID AMOUNT	NAME	RACE	\$	%	NAME	RACE	\$	%
164129	3776	STREETS CARR & DUFF INC	\$ 495,461					GENERAL HIGHWAY PROD INC	Wht Fem	\$ 49,5	46 10.00%
174015		BULK STORAGE, INC.		LOCUST CONSTRUCTION & CONTRACTING SERVICES	Af Amer Fem	\$ 20.520	11.00%	STELWAGON ROOFING SUPPLY INC	Wht Fem	\$ 9,3	
						,					
174047	3823	JAMES J. ANDERSON CONSTRUCTION CO., INC.	\$ 2,843,650	NORTON TOW SQUAD BILLY BOY TRUCKING INC	Af Amer Male Af Amer Male	\$ 125,121 \$ 109,765	4.40% 3.86%	S J A CONSTRUCTION, INC. FLYNN PHOTOGRAPHY	Wht Fem Wht Fem	\$ 41,5 \$ 21,6	
174048	3815	JPC GROUP, INC	\$ 754.241	HAYE CONSTRUCTION SERVICES, INC.	Af Amer Male	\$ 30,170	4.00%	OLIVIERI & ASSOCIATES, INC.	Wht Fem	\$ 37,7	12 5.00%
				DCD CONTRACTING INC.	Af Amer Male	\$ 15,085	2.00%	NORRIS SALES COMPANY INC. WILLIAM G. MOORE & SON	Wht Fem Wht Fem	\$ 30,1 \$ 15,0	70 4.00%
174063	3805	PETRONGOLO CONTRACTORS, INC.	\$ 654,960	G E FRISCO CO INC	Asian Mal	\$ 15,064	2.30%	GESSLER CONSTRUCTION CO INC	Wht Fem	\$ 32,7	48 5.00%
				AVIMAN MANAGEMENT LLC BILLY BOY CONTRACTING INC	Af Amer Male Af Amer Male	\$ 34,713 \$ 15,719	5.30% 2.40%				4
				BILLY BOT GOVITAGING INC	Al Amer Wale	Ψ 15,715	2.4070				
174064	3820	JAMES J. ANDERSON CONSTRUCTION CO., INC.	\$ 852,900					S J A CONSTRUCTION INC	Wht Fem	\$ 87,8	49 10.30%
174052	3821R	AIR ONE INC	\$ 85,000						_		+
170614	3826	RAMO & ASSOCIATES, INC.	\$ 765,829	RAMO & ASSOCIATES, INC.	Hisp Amer Mal	\$ 490,000	63.98%	S J A CONSTRUCTION INC	Wht Fem	\$ 38,2	91 4.49%
		STREETS	\$ 6,638,591			\$ 856,156	12.90%			\$ 363,8	57 5.48%
		LESS FEW or NO/SOLE SOURCE ADJUSTED STREETS	\$ 6,638,591			\$ 856,156	12.90%		_	\$ 363,8	57 5.48%
			-,,			-	12.0070			,,	0.4070
164141		WATER DEPARTMENT PETRONGOLO CONTRACTORS, INC.	\$ 285,550	G E FRISCO CO INC	Asian Mal	\$ 20,767	7.27%	GESSLER CONSTRUCTION CO INC	Wht Fem	\$ 23,882	
				BILLY BOY TRUCKING INC	Af Amer Male	\$ 18,171	6.36%	LABOV PLUMBING & HEATING SUPPLY INC	Wht Fem	\$ 2,596	00 0.91%
170349	2008	PHILLIPS BROTHERS ELECTRICAL CONTRACTORS INC.	\$ 939,999	HOLDER INC T/A DONOVAN ELECTRIC	Af Amer Male	\$ 142,500	15.16%	TURTLE & HUGHES INC.	Wht Fem	\$ 94,5	00 10.05%
170365	2017	QUAD CONSTRUCTION	\$ 5,106,000	G.E. FRISCO COMPANY, INC.	Asian Mal	\$ 804,195	15.75%	LABE SALES INC. GRACIE PAINTING LLC	Wht Fem Wht Fem	\$ 455,7 \$ 78,2	
174012	2030	EDWARD J. MELONEY, INC.	\$ 1,068,000	ACCORD MECHANICAL & MGMT SERVICES INC	Af Amer Male	\$ 128,160	12.00%	LABE SALES INC.	Wht Fem	\$ 106,8	00 10.00%
174013	2780	PETRONGOLO CONTRACTORS, INC.	\$ 2,300,055	G E FRISCO CO INC	Asian Mal	\$ 276,007	12.00%	GESSLER CONSTRUCTION CO INC	Wht Fem	\$ 230,0	06 10.00%
				BILLY BOY TRUCKING INC	Af Amer Male	\$ 69,002	3.00%				+
170362	2060	QUAD CONSTRUCTION	\$ 974,790	G.E. FRISCO COMPANY, INC	Asian Mal	\$ 160,841	16.50%	LABE SALES INC.	Wht Fem	\$ 85,7	82 8.80%
174014	2029	DOLAN MECHANICAL, INC.	\$ 608,000	PENN STATE ELECTRIC MECHANICAL SUPPLY CO.	Asian Mal	\$ 72,960	12.00%	BRASS ROOTS INSULATION INC LABE SALES INC.	Wht Fem Wht Fem	\$ 30,4 \$ 30,4	
170323	2790	MINSCALCO CORPORATION	\$ 459.220	SABLE CONSTRUCTION	Af Amer Male	\$ 68.883	15.00%	GESSLER CONSTRUCTION CO INC	Wht Fem	\$ 35.3	60 7.70%
170323	2790	WIINSCALCO CORPORATION	ψ 439,220	SABLE CONSTRUCTION	Al Alliel Wale	\$ 00,003	13.00 /6	KAKS & COMPANY LLC	Wht Fem	\$ 15,1	
174018	2728	CARUSONE CONSTRUCTION, INC.	\$ 13,439,530	CROMEDY DOYLE ADVANTAGE INC d/b/a ADVANTAGE	Af Amer Male	\$ 94,717	0.70%	GESSLER CONSTRUCTION CO INC	Wht Fem	\$ 478,7	03 3.56%
174010	2720	OARGOONE GONOTION TINO.	9 10,400,000	SINGLE-TON CONTRACTING INC	Af Amer Male	\$ 1,347,792	10.03%	L & R CONSTRUCTION CO INC	Wht Fem	\$ 613,0	98 4.56%
								U S LUMBER INC	Asian Fem	\$ 130,5	
174019	2028	Lex Electric Co., Inc.	\$ 1,619,570	STRATNEXT LLC PRECISION ELECTRIC INC	Hisp Amer Mal Af Amer Male	\$ 178,153 \$ 64,783	11.00% 4.00%	NORTH STAR ELECTRICAL SUPPLY CO INC VALLEY POWER, INC.	Wht Fem Wht Fem	\$ 113,3 \$ 48.5	
570.100	0010515	A D. COLIGERIA INC.						, .			
E70166	2913ELB	A.P. CONSTRUCTION, INC.	\$ 9,686,510	SABLE CONSTRUCTION BILLY COY CONTRACTING	Af Amer Male Af Amer Male	\$ 758,000 \$ 700,000	7.83% 7.23%	GESSLER CONSTRUCTION CO. INC. ATHENA CONTRACTING, INC.	Wht Fem Wht Fem	\$ 91,3 \$ 435,0	00 4.49%
								COCCO CONTRACTING CO. FERRICK CONSTRUCTION CO. INC.	Wht Fem Wht Fem	\$ 365,1 \$ 100,0	
174021	2027	A.P. CONSTRUCTION, INC.	6 40 500 000	CHOATES GENERAL CONTRACTING INC	Af Amer Male	\$ 27.160	0.20%	COCCO CONTRACTING CORP	Wht Fem	\$ 380.2	
174021	2027	A.P. CONSTRUCTION, INC.	\$ 13,580,000	SABLE CONSTRUCTION INC	Af Amer Male	\$ 991,340	7.30%	ATHENA CONTRACTING INC.	Wht Fem	\$ 393,8	20 2.90%
				BILLY BOY TRUCKING INC LAKE GLENN ENTERPRISES INC	Af Amer Male Af Amer Male	\$ 651,840 \$ 366,660	4.80% 2.70%	AMANDA STEVENSON PHOTOGRAPHY RAM T CORPORATION	Wht Fem Wht Fem	\$ 13,5 \$ 203,7	
						,500		BAYSHORE REBAR INC	Wht Fem	\$ 380,2	
174026	2785ELB	ALLSTATE POWER VAC INC	\$ 792,593					BASELINE SUPPLY LLC	Wht Fem	\$ 63,4	
							1	PIPE SERVICES CORP	Wht Fem	\$ 31,7	04 4.00%
174074	2767	TONY DEPAUL & SON	\$ 1,904,775	TIERRA CONSTRUCTION SERVICE LLC L CRUZ DEVELOPMENT LLC	Af Amer Male Hisp Amer Mal	\$ 21,143 \$ 264,964	1.11% 13.91%	ATHENA CONTRACTING INC. STOKES CREATIVE GROUP INC	Wht Fem Wht Fem	\$ 3,2 \$ 4,1	
				E OROZ DEVELOPINENT LLG	nisp Amer Mal	φ 264,964	13.91%	OLIVIERI & ASSOC INC	Wht Fem	\$ 136,0	01 7.14%
							-	DANIEL B. KREIG, INC. ATLANTIC CONCRETE CUTTING INC	Wht Fem Wht Fem	\$ 194,0 \$ 28,1	
								HORIZON ENGINEERING ASSOCIATES LLC	Wht Fem	\$ 26,0	
								RAM T CORPORATION	Wht Fem	\$ 2,6	67 0.14%

				PUBLIC WORKS CONTRACT AC FISCAL YEAR 2017	IIVIIY						
		I	ı	I MBE				l was			
CONTRACT#	BID#	COMPANY NAME	BID AMOUNT	NAME	RACE		%	NAME	RACE	•	%
174075	2903	CARUSONE CONSTRUCTION, INC.	\$ 1,191,880	CROMEDY DOYLE ADVANTAGE INC D/B/A ADVANTAGE	Af Amer Male	\$ 84,028	7.05%	GESSLER CONSTRUCTION CO INC	Wht Fem \$	121,572	10.20%
				SINGLE-TON CONTRACTING INC	Af Amer Male	\$ 105,005	8.81%	PICTURE PERFECT LAWN INC	Wht Fem \$	5,483	
170457	2774	CARUSONE CONSTRUCTION, INC.	\$ 1,060,575	CROMEDY CONSTRUCTION CORPORATION	Af Amer Male	\$ 54.548	5.10%	GESSLER CONSTRUCTION CO INC	Wht Fem \$	34.440	3.22%
170457	2/17	CAROGONE GONOTROCTION, INC.	Ψ 1,003,373	SINGLE-TON CONTRACTING INC	Af Amer Male	\$ 106,102	9.92%	LABOV PLUMBING & HEATING SUPPLY INC	Wht Fem \$	11,338	1.06%
								U S LUMBER INC	Asian Fem \$	61,394	5.74%
170569	2080	RIGGS DISTLER & CO.	\$ 998.860	ALOHA COMMUNICATIONS CONTRACTORS INC.	Af Amer Male	\$ 164,812	16.50%	TURTLE & HUGHES INC	Wht Fem \$	109,875	11.00%
170506	2721	PETRONGOLO CONTRACTORS INC.	\$ 1,557,025	G.E. FRISCO CO. INC.	Asian Mal	\$ 253,795	16.30%	GESSLER CONSTRUCTION CO INC LABOV PLUMBING & HEATING SUPPLY INC	Wht Fem \$	116,777	7.50% 2.60%
								LABOV FEDINBING & HEATING SOFFET INC	vviit reiii ş	40,403	2.00 /6
170567	2791	JPC GROUP, INC	\$ 5,599,670	DECISION DISTRIBUTION AMERICA LLC	Af Amer Male	\$ 223,987	4.00%	GESSLER CONSTRUCTION CO INC	Wht Fem \$	195,988	3.50%
\longrightarrow				DCD CONTRACTING INC US LUMBER INC	Af Amer Male Af Amer Male	\$ 223,987 \$ 55,997	4.00%	ATHENA CONTRACTING INC. NORRIS SALES CO., INC.	Wht Fem \$	251,985 111,993	4.50% 2.00%
				STEADFAST ENTITIES LLC	Af Amer Male	\$ 167,990	3.00%	NOTATIO DALLO GO., ING.	WILLICH	111,555	2.0070
				HAYE CONSTRUCTION SERVICES INC	Af Amer Male	\$ 167,990	3.00%				
170507	2900	PHILIP PIO CONSTRUCTION INC.	\$ 2,807,300	G.E. FRISCO CO. INC.	Asian Mal	\$ 336.876	12.00%	GESSLER CONSTRUCTION CO INC	Wht Fem \$	98.256	3.50%
				AVIMAN MANAGEMENT LLC	Af Amer Male	\$ 84,219	3.00%	LABOV PLUMBING & HEATING SUPPLY INC	Wht Fem \$	84,219	3.00%
								DEVAULT GROUP	Wht Fem \$	112,292	4.00%
170509	2902	TONY DEPAUL & SON	\$ 3,556,140	G.E. FRISCO CO. INC.	Asian Mal	\$ 99,216	2.79%	SJA CONSTRUCTION INC.	Wht Fem \$	96,016	2.70%
				TIERRA CONSTRUCTION SERVICE LLC	Af Amer Male	\$ 15,647	0.44%	COCCO CONTRACTING CORP	Wht Fem \$	246,085	6.92%
\longrightarrow				L CRUZ DEVELOPMENT LLC	Af Amer Male	\$ 419,269	11.79%	ATLANTIC CONCRETE CUTTING INC	Wht Fem \$	8,890 4,623	0.25%
								TETRIN FILOTOGRAFIII	vviit reiii 3	4,023	0.13%
170566	2911	BRIGHTLINE CONSTRUCTION INC	\$ 2,264,300	TIERRA CONSTRUCTION SERVICE LLC	Hisp Amer Mal	\$ 72,458	3.20%	ATHENA CONTRACTING INC.	Wht Fem \$	206,051	9.10%
				KEVIN ROBERTS DBA MY LEAKS PLUMBING & MECHANICAL	Af Amer Male	\$ 273,980	12.10%	DEVAULT GROUP	Wht Fem \$	41,890	1.85%
170565	2912	MINISCALCO CORPORATION	\$ 1,035,510	SABLE CONSTRUCTION INC.	Af Amer Male	\$ 155,327	6.86%	GESSLER CONSTRUCTION CO INC	Wht Fem \$	20,710	2.00%
								COPERTINO EARTH MATERIAL LLC	Wht Fem \$	82,840	8.00%
170568	2879	SERAVALLI INC.	\$ 3.171,000	G.E. FRISCO CO. INC.	Asian Mal	\$ 476,000	15.01%	LABOV PLUMBING & HEATING SUPPLY INC	Wht Fem \$	138.000	4.35%
170300	2013	OERAVALETINO.	Ψ 0,171,000	O.E. TRIBOO GO. ING.	Asian iviai	470,000	10.0170	DESILVIO & CO, INC.	Wht Fem \$	150,000	
								ROBERT GANTER CONTRACTORS INC.	Wht Fem \$	29,950	0.94%
170561	2078	FIVE STAR INC.	\$ 174.900	JACK PEARS & ASSOC LLC	Af Amer Male	\$ 26,235	15.00%	LABE SALES, INC.	Wht Fem \$	17,490	10.00%
170560	2079	FIVE STAR INC.	\$ 95,975	JACK PEARS & ASSOC LLC	Af Amer Male	\$ 11,517	12.00%	LABE SALES, INC.	Wht Fem \$	9,598	10.00%
170508	2700	PHILIP PIO CONSTRUCTION INC.	\$ 1,407,775	G.E. FRISCO CO. INC.	Asian Mal	\$ 221,725	15.75%	GESSLER CONSTRUCTION CO INC	Wht Fem \$	103,472	7.35%
								DEVAULT GROUP	Wht Fem \$	44,345	3.15%
170505	2715	PETRONGOLO CONTRACTORS INC.	\$ 1.752.450	G.E. FRISCO CO. INC.	Asian Mal	\$ 273,382	15.60%	GESSLER CONSTRUCTION CO INC	Wht Fem \$	131.434	7.50%
-170000	2, 10	TENNONOGEO GONTINOTONO INO.	Ψ 1,702,100	S.E. I NIGOO CO. INC.	7 total i wa	ψ £70,00£	10.0070	LABOV PLUMBING & HEATING SUPPLY INC	Wht Fem \$	45,564	2.60%
	0011515	050 11111111111111111111111111111111111		0.5. 5D1000 00 H10			2.73%	DELICITE COLUMN			4 5 407
170554	2914ELB	SERAVALLI INC.	\$ 733,000	G.E. FRISCO CO. INC.	Asian Mal Af Amer Male	\$ 20,000 \$ 90,000	12.28%	DEVAULT GROUP LABOV PLUMBING & HEATING SUPPLY INC	Wht Fem \$	33,300 40,000	
170553	2918ELB	CARUSONE CONSTRUCTION INC.	\$ 572,255	SINGLE-TON CONTRACTING INC.	Af Amer Male	\$ 94,611	16.53%	GESSLER CONSTRUCTION CO INC LABOV PLUMBING & HEATING SUPPLY INC	Wht Fem \$	21,843	
								LABOV PLUMBING & HEATING SUPPLY INC	Will reili 3	40,727	7.12%
170522	2068	PIROZZI GENERAL CONTRACTING	\$ 1,844,000	MINORITY CONTRACTING INC.	Af Amer Male	\$ 290,430	15.75%	MATERIAL SOURCE POINT	Wht Fem \$	387,240	21.00%
				AMS WASTE DISPOSAL INC.	Af Amer Male	\$ 19,362	1.05%		++		1
170516	2866R	JPC GROUP INC.	\$ 404,800	DECISION DISTRIBUTION AMERICA LLC	Asian Mal	\$ 60,720	15.00%	OLIVIERI & ASSOC INC	Wht Fem \$	12,144	
								LABOV PLUMBING & HEATING SUPPLY INC	Wht Fem \$	6,072	1.50%
								WILLIAM G. MOORE & SON INC. NORRIS SALES CO., INC.	Wht Fem \$	6,072 16,192	
170563	2083	JPC GROUP INC.	\$ 2,002,520	TORRADO CONSTRUCTION CO, INC. DCD CONTRACTING INC.	Hisp Amer Male	\$ 70,088 \$ 30.037	3.50% 1.50%	US LUMBER INC GESSLER CONSTRUCTION CO INC	Asian Fem \$	38,100 30.037	1.90% 1.50%
\longrightarrow				DECISION DISTRIBUTION AMERICA LLC	At Amer Male Asian Mal	\$ 30,037 \$ 170,214	1.50% 8.50%	NORRIS SALES CO., INC.	Wht Fem \$	70,088	3.50%
				TRIJAY SYSTEMS INC.	Hisp Amer Mal	\$ 30,037	1.50%	COCCO CONTRACTING CORP	Wht Fem \$	30,037	1.50%
\longrightarrow								LABOV PLUMBING & HEATING SUPPLY INC	Wht Fem \$	30,037	1.50%
170521	2065	CARUSONE CONSTRUCTION INC.	\$ 2,755,100	CROMEDY CONSTRUCTION CORP	Af Amer Male	\$ 413,816	15.02%	LABOV PLUMBING & HEATING SUPPLY INC	Wht Fem \$	275,510	10.00%
	0700515			0.5.50,000.00.00			10.000:		145.5		4.000
174027	2792ELB	Philip Pio Construction, Inc.	\$ 157,640	G E FRISCO CO INC	Asian Mal	\$ 18,917	12.00%	GESSLER CONSTRUCTION CO INC	Wht Fem \$	6,306	
——————————————————————————————————————										2,000	
	2781	Philip Pio Construction, Inc.	\$ 1,935,930	G E FRISCO CO INC	Asian Mal	\$ 290,390	15.00%	GESSLER CONSTRUCTION CO INC DEVAULT GROUP INC	Wht Fem \$	96,797 48,398	5.00% 2.50%
174035											
174035								LABOV PLUMBING & HEATING SUPPLY INC		48,398	
174035	2756	PETRONGOLO CONTRACTORS, INC.	\$ 2,677,460	G E FRISCO CO INC	Asian Mal	\$ 401.619	15.00%	LABOV PLUMBING & HEATING SUPPLY INC	Wht Fem \$		2.50%

				PUBLIC WORKS CONTRACT AC FISCAL YEAR 2017	TIVITY						
				MBE				WBE			
CONTRACT#	BID#	COMPANY NAME	BID AMOUNT	NAME	RACE	\$	%	NAME	RACE	\$	%
174058	2069	DANIEL J. KEATING CO.	\$ 44,444,000	TRIJAY SYSTEMS INC	Hisp Amer Mal	\$ 133,332	0.30%	S J A CONSTRUCTION INC	Wht Fem	\$ 3,111,08	0 7.00%
				THE ESPINOSA GROUP INC	Hisp Amer Mal	\$ 7,466,592	16.80%	BUTTONWOOD PAINTING CONTRACTORS INC	Wht Fem	\$ 8,88	
								LABE SALES INC.	Wht Fem	\$ 2,177,75	6 4.90%
174061	2072	JPC GROUP, INC	\$ 2,821,340	DCD CONTRACTING INC	Af Amer Male	\$ 141,067	5.00%	ATHENA CONTRACTING INC.	Wht Fem	\$ 141,06	7 5.00%
174059	2074	JPC GROUP, INC	\$ 48.510.000	TRIJAY SYSTEMS INC	Hisp Amer Mal	\$ 485,100	1.00%	MOLLY CONSTRUCTION CO INC	Wht Fem	\$ 1,164,24	0 2.40%
			, ,,,,,,,,,,,,,,,,,,,,,,,,,,,,,,,,,,,,,	Decision Distribution America LLC	Asian Mal	\$ 6,015,240	12.40%	NORRIS SALES CO INC	Wht Fem	\$ 1,358,28	0 2.80%
				STEADFAST ENTITIES LLC	Af Amer Male	\$ 776,160	1.60%	GESSLER CONSTRUCTION CO INC OLIVIERI & ASSOC INC	Wht Fem Wht Fem	\$ 388,08 \$ 1,998,61	
174060	2075	CARR & DUFF INC	\$ 4,549,000	ALOHA COMMUNICATIONS CONTRACTORS MANNA BUILDING SUPPLY INC	Native/Hawai Asian Mal	\$ 523,135 \$ 159,215	11.50% 3.50%	FRANIA INC L & R CONSTRUCTION CO INC	Wht Fem Wht Fem	\$ 36,39 \$ 104,62	
				MANNA BOLESING GOLLET ING	Asian Wai	ψ 100,210	3.3070	S J A CONSTRUCTION INC	Wht Fem	\$ 154,66	6 3.40%
								VALLEY POWER, INC.	Wht Fem	\$ 159,21	5 3.50%
174071	2563	CARUSONE CONSTRUCTION, INC.	\$ 2,991,211	SINGLE-TON CONTRACTING INC	Af Amer Male	\$ 174,986	5.85%	GESSLER CONSTRUCTION CO INC	Wht Fem	\$ 230,62	2 7.71%
				CROMEDY DOYLE ADVANTAGE INC D/B/A ADVANTAGE CONTI	Af Amer Male	\$ 275,790	9.22%	U S LUMBER INC	Asian Fem	\$ 68,49	9 2.29%
174067	2703	PHILIP PIO CONSTRUCTION, INC.	\$ 1,211,630	G E FRISCO CO INC	Asian Mal	\$ 181,745	15.00%	GESSLER CONSTRUCTION CO INC	Wht Fem	\$ 72,69	8 6.00%
								LABOV PLUMBING & HEATING SUPPLY INC	Wht Fem	\$ 48,46	5 4.00%
174056	2717	ALLSTATE POWER VAC INC	\$ 5,073,873					OLIVIERI & ASSOC INC	Wht Fem	\$ 395,76	2 7.80%
			7 - 2,2.2,2.2					BASELINE SUPPLY LLC	Wht Fem	\$ 162,36	
174068	2759	NELLO CONSTRUCTION COMPANY, INC.	\$ 3,837,050	G E FRISCO CO INC	Asian Mal	\$ 345.335	9.00%	GESSLER CONSTRUCTION CO INC	Wht Fem	\$ 153,48	2 4.00%
174000	2139	INELEO CONSTRUCTION COMPANT, INC.	\$ 3,037,030	AVIMAN MANAGEMENT LLC	Af Amer Male	\$ 230,223	6.00%	LABOV PLUMBING & HEATING SUPPLY INC	Wht Fem	\$ 153,48	
								A LEE COOK HAULING INC	Wht Fem	\$ 76,74	1 2.00%
174066	2773	SERAVALLI, INC.	\$ 2,133,000	G E FRISCO CO INC	Asian Mal	\$ 302,886	14.20%	LABOV PLUMBING & HEATING SUPPLY INC	Wht Fem	\$ 98,1	8 4.60%
				DCD CONTRACTING INC	Af Amer Male	\$ 19,197	0.90%	BELLA TRUCKING CORP	Wht Fem	\$ 14,93	
					1			DEVAULT GROUP INC	Wht Fem	\$ 100,25	1 4.70%
174070	2776	CARUSONE CONSTRUCTION, INC.	\$ 1,262,212	CROMEDY DOYLE ADVANTAGE INC D/B/A ADVANTAGE CONTI	Asian Mal	\$ 181,632	14.39%	GESSLER CONSTRUCTION CO INC	Wht Fem	\$ 138,33	8 10.96%
174062	2888	A.P. CONSTRUCTION, INC.	\$ 4.698.120	SABLE CONSTRUCTION INC	Af Amer Male	\$ 516,793	11.00%	ATHENA CONTRACTING INC.	Wht Fem	\$ 469,81	2 10.00%
			, ,,,,,,,,,,,,,,,,,,,,,,,,,,,,,,,,,,,,,	BILLY BOY TRUCKING INC	Af Amer Male	\$ 192,623	4.10%		Wht Fem		
174069	2907	SERAVALLI, INC.	\$ 5,055,055	GE FRISCO	Asian Mal	\$ 707,708	14.00%	LABOV PLUMBING & HEATING SUPPLY INC	Wht Fem	\$ 181,98	2 3.60%
			, ,,,,,,,,,,,,,,,,,,,,,,,,,,,,,,,,,,,,,	DCD CONTRACTING INC	Af Amer Male	\$ 50,551	1.00%	GESSLER CONSTRUCTION CO INC	Wht Fem	\$ 151,65	2 3.00%
								DEVAULT GROUP INC	Wht Fem	\$ 176,92	7 3.50%
174054	2908ELB	JPC GROUP, INC	\$ 516,300	DCD CONTRACTING INC	Af Amer Male	\$ 26,693	5.17%	OLIVIERI & ASSOC INC	Wht Fem	\$ 23,28	
				U S LUMBER INC VERA CCS LLC	Asian Fem Hisp Amer Mal	\$ 26,693 \$ 24,060	5.17% 4.66%	LABOV PLUMBING & HEATING SUPPLY INC NORRIS SALES CO INC	Wht Fem Wht Fem	\$ 10,1° \$ 18.22	
				VERA CCS LLC	nisp Affiel ivial	\$ 24,060	4.00%	NORRIS SALES CO INC	WIIL FEIT	\$ 10,22	3 3.55%
174036	2751	PETRONGOLO CONTRACTORS, INC.	\$ 2,200,000	G E FRISCO CO INC	Asian Mal	\$ 330,000	15.00%	GESSLER CONSTRUCTION CO INC	Wht Fem	\$ 165,00	
								LABOV PLUMBING & HEATING SUPPLY INC	Wht Fem	\$ 55,00	0 2.50%
174037	2769	SERAVALLI, INC.	\$ 3,937,000	CITY ROOTS CONTRACTING LLC	Af Amer Male	\$ 47,244		LABOV PLUMBING & HEATING SUPPLY INC	Wht Fem	\$ 240,15	
				G E FRISCO CO INC	Asian Mal	\$ 547,243	13.90%	DEVAULT GROUP INC BELLA TRUCKING CORP	Wht Fem Wht Fem	\$ 118,11 \$ 35,43	
174038	2755	NELLO CONSTRUCTION CO., INC.	\$ 1,647,665	G E FRISCO CO INC AVIMAN MANAGEMENT LLC	Asian Mal Af Amer Male	\$ 131,813 \$ 57,668	8.00% 3.50%	GESSLER CONSTRUCTION CO INC LABOV PLUMBING & HEATING SUPPLY INC	Wht Fem Wht Fem	\$ 65,90 \$ 65.90	
				RAMOS & ASSOCIATES INC	Hisp Amer Mal	\$ 57,668	3.50%	A LEE COOK HAULING INC	Wht Fem	\$ 32,95	
174040	2500	NELLO CONSTRUCTION CO., INC.	e 2.460.00F	C.F. EDISCO CO INIC	Anian Ma'	e 470.000	7.009/	CESSI ED CONSTRUCTION CO INC	M/ht Fc···	\$ 123,49	1 5 000/
174040	2598	INELLO CONSTRUCTION CO., INC.	\$ 2,469,825	G E FRISCO CO INC AVIMAN MANAGEMENT LLC	Asian Mal Af Amer Male	\$ 172,888 \$ 197,586	7.00% 8.00%	GESSLER CONSTRUCTION CO INC A LEE COOK HAULING INC	Wht Fem Wht Fem	\$ 123,49	
						, , , , , , , , , , , , , , , , , , , ,		LABOV PLUMBING & HEATING SUPPLY INC	Wht Fem		
174040	2598	BRIGHTLINE CONSTRUCTION INC	\$ 243,651	PEOPLE'S & SONS, LLC	Af Amer Male	\$ 31,674.57	13.00%	ATHENA CONTRACTING INC.	Wht Fem	\$ 36,54	8 15.00%
			2 210,001			. 01,01 1.01				. 55,0	
<u> </u>		WATER DEPARTMENT TOTALS	\$ 230,130,588		 	\$ 33,832,907	14.70%		+	\$ 24,261,88	9 10.54%
		TOTAL PUBLIC WORKS	\$ 287,382,296			\$ 41,735,671	14.52%			\$ 32,233,59	11.22%
-		LESS FEW OR NO TOTAL PUBLIC WORKS	\$ 2,500,000 \$ 284,882,296		+	\$ - \$ 41,735,671	14.65%		+	\$ 32,233,59	11.31%
	1	1	¥ 204,002,230			1,700,071	17.00/0	4		- 52,203,03	11.31/0

				SERVICE, SUPPLY AND EQUIPMENT CONTRACT ACTIVIFICATION FISCAL YEAR 2017	ITY						
				MBE				WBE		-	
CONTRACT#	BID#	COMPANY NAME	BID AMOUNT	NAME	RACE	\$	%	NAME	RACE	\$	%
		AVIATION									
	S7CA0360	SECURITY & DATA TECHNOLOGIES INC ASSA ABLOY ENTRANCE SYSTEMS US INC	\$ 114,000 \$ 73,119								
170177	S7CA046S	AMERICAN ASSOC OF AIRPORT EXECUTIVES	\$ 296,870								
		AVIATION	\$ 483,989			s -	0.00%			\$ -	0.00%
		LESS FEW or NO/SOLE SOURCE	\$ 483,989								
		ADJUSTED AVIATION	\$ -			\$ -	0.00%			\$ -	0.00%
		CITY COMMISIONERS									
170117	S6XN989S	ELECTEC LINC. CITY COMMISIONERS	\$ 255,081 \$ 255,081			s -	0.00%				0.00%
		LESS FEW OR NO/SOLE SOURCE	\$ 255,081			\$ -	0.00%			5 -	0.00%
		ADJUSTED CITY COMMISIONERS	\$ 255,081			s -	0.00%			\$ -	0.00%
			100,000			*					
		FIRE									
170101	S7YN3580	MUNICIPAL EMERGENCY SERVICES INC	\$ 34,000								
	S7YN3510	LION FIRST RESPONDER PPE INC	\$ 103,210								
170187 170564	S7YN3520 S7YN3660	MILPRO MARINE LLC 911 SAFETY EQUIPMENT LLC	\$ 164,280 \$ 116,588								-
	S7YN3680	911 SAFETY EQUIPMENT LLC	\$ 63,870							 	
	S7YN370S	ARROW INTERNATIONAL INC	\$ 271,986		1						
170535		PIERCE MANUFACTURING INC	\$ 1,128,335								
		KD ANALYTIC LLC	\$ 81,471	<u> </u>							lder
170314	S7YN3520		\$ 159,176							1	1
170185	S7YN3670	COMPRESSED AIR SYSTEMS INC	\$ 46,200 \$ 2,169,117			s -	0.00%			s -	0.00%
		LESS FEW or NO/SOLE SOURCE	\$ 2,169,117		+		0.00%			• -	0.00%
		ADJUSTED FIRE	\$ 1,850,931			s -	0.00%			٠.	0.00%
		ABOUTED I INC	1,000,001			,	0.0070			Ť	0.0070
		FLEET MANAGEMENT									
	S7YT1250	CHARLES W ROMANO CO	\$ 32,001								
		BELLMAWR TRUCK REPAIR CO INC	\$ 410,500								
		H A DEHART & SON	\$ 432,200 \$ 491,000								
170048 170049	S7YT1240 S7YT1240		\$ 491,000 \$ 373,700								\vdash
170049	S7YT1280	DIVERSIFIED INSPECTIONS/INDEPENDENT TESTING LABS INC	\$ 35,267							 	\vdash
		WAGNER HOLDINGS INC DBA TITAN ASE LLC	\$ 154,840								
		STATE GLASS & UPHOLSTERY INC	\$ 71,155								
170087	S7YT1310	BIRD CONTROL SERVICES	\$ 32,000								
		CHAPMAN CHEVROLET LLC PACIFICO FORD INC	\$ 56,266 \$ 1,398,739								
170089		CHAPMAN CHEVROLET LLC	\$ 1,398,739								\vdash
	S6YQ0700		\$ 856,104							+ + +	
170094	S6YQ0700	CHAPMAN NISSAN	\$ 329,238								
170098		UNIFIRST CORP	\$ 95,927								
170099		AMERICAN UNIFORM SALES INC		AMERICAN UNIFORM SALES INC	Asian male	\$ 96,757	100.00%				
170106 170141	S7YN208S S7YT1260	LENCO INDUSTRIES INC CLEAN RENTAL SERVICES INC	\$ 270,252 \$ 43,877								\vdash
170552	S7YN2040	SPARTAN MOTORS USA INC d/b/a SPARTAN ERV	\$ 929.369							 	\vdash
		WOLFINGTON BODY CO INC	\$ 193,776								
170320	S7YN2070	CHAPMAN CHEVROLET LLC	\$ 778,974								
170321	S7YN2070	PACIFICO FORD INC	\$ 538,181		1						
		C & C FORD SALES d/b/a CHAPMAN HORSHAM	\$ 296,035								
170537 170541	S7YN2090 S7YN2140	M B COMPANIES INC HUNTER KEYSTONE PETERBILT LP D/B/A HUNTER TRUCK SALES & SERVICE	\$ 88,399 \$ 233,972				ļ				-
170541	S7YN2140 S7YN2140	TRANSTECK INC	\$ 233,972		1					 	
170535	S7YN2160	PIERCE MANUFACTURING INC	\$ 1,128,335								
		U S MUNICIPAL SUPPLY CO	\$ 32,000								
		PENN JERSEY MACHINERY LLC	\$ 33,563	<u> </u>							
170504 170510	S7YT1320	GILES & RANSOME INC MARDINLY INDUSTRIAL POWER LLC	\$ 32,000 \$ 318,458		1						₽
		MARDINLY INDUSTRIAL POWER LLC EARTHBORNE INC	\$ 318,458 \$ 346,269		1					-	—
		R J WALSH ASSOCIATES INC	\$ 346,269		1					 	—
		TRANSTECK INC	\$ 284,066		1	İ					
170328	T7YN2020	HUNTER KEYSTONE PETERBILT LP D/B/A HUNTER TRUCK SALES & SERVICE	\$ 292,691	-							
		TRANSTECK INC	\$ 296,962	<u> </u>							
170449	U7PD0200	ENTERPRISE LEASING COMPANY OF PHILADELPHIA LLC	\$ 495,000								L
170552 170670	S7YN2040	SPARTAN MOTORS USA INC d/b/a SPARTAN ERV HUNTER KEYSTONE PETERBILT LP D/B/A HUNTER TRUCK SALES & SERVICE	\$ 929,369 \$ 189,224		+		-				
170671	S7YN2100 S7YN2100	TRANSTECK INC	\$ 188,183		1		l			 	
170615	S7YN2120	HUNTER KEYSTONE PETERBILT LP D/B/A HUNTER TRUCK SALES & SERVICE	\$ 200,104								
170616	S7YN2120	TRANSTECK INC	\$ 193,666								
170850 170852	T7YT1320 T7YT1320	EARTHBORNE INC H A DEHART & SON	\$ 133,092 \$ 32,000		-		-			 	—
170852	T7YT1320	MARDINLY INDUSTRIAL POWER LLC	\$ 32,000 \$ 152,880		1		-			\vdash	
170849	T7YT1320	U S MUNICIPAL SUPPLY CO	\$ 32,000		1						
170592	S7YT136S	ORPAK USA INC	\$ 40,000								
		FLEET MANAGEMENT	\$ 14,093,514		1	\$ 96,757	0.69%			\$ -	0.00%
		LESS FEW or NO/SOLE SOURCE	\$ 7,608,182		1						
		ADJUSTED FLEET MANAGEMENT	\$ 6,485,332		1	\$ 96,757	1.49%			\$ -	0.00%
					4						\vdash
170096	Q7UDAGEA	HEALTH, DEPARTMENT OF PUBLIC QUEST DIAGNOSTICS CLINICAL LABORATORIES	\$ 594,820		+		-				\vdash
	S7XP7340	SALAM INTERNATIONAL INC	\$ 594,820 \$ 124.134		+		-			 	\vdash
110144	2171117340		- 124,134		-			H			

				FISCAL YEAR 2017							
				MBE					WBE		
ONTRACT#		COMPANY NAME	BID AMOUNT	NAME	RACE	\$	%	NAME	RACE	\$	%
170123 170549	S7HD0290	AGILENT TECHNOLOGIES INC UNITED CHEMICAL TECHNOLOGIES LLC	\$ 64,073 \$ 21,669								+
150171		BIOLYTICAL LABORATORIES INC	\$ 266.298								+
130171	331142043	HEALTH, DEPARTMENT OF PUBLIC	\$ 1,070,994			\$ -	0.00%			\$ -	0.00
		LESS FEW or NO/SOLE SOURCE	\$ 861,118								
		ADJUSTED HEALTH	\$ 209,877			\$ -	0.00%			\$ -	0.00
											1
		OFFICE OF HOMELESS SERVICES									
170001	S7Z0714F	H SCHRIER & CO INC	\$ 97.929								
170002		KARETAS ACQUISTION COMPANY d/b/a KARETAS FOOD LLC	\$ 94,699								
170055	S7Z0722F	QUALITY SALES & DISTRIBUTION INC	\$ 124,024								
170059		KARETAS ACQUISTION COMPANY d/b/a KARETAS FOOD LLC	\$ 72,245								
170061 170062		WILLIAM MACMILLAN CO KARETAS ACQUISTION COMPANY d/b/a KARETAS FOOD LLC	\$ 46,575 \$ 55,755								
170062		KARETAS ACQUISTION COMPANY dibis KARETAS FOOD LLC KARETAS ACQUISTION COMPANY d/b/s KARETAS FOOD LLC	\$ 37,296								+
170078	S7Z0717F	H SCHRIER & CO INC	\$ 68,638								+
170079	S7Z0717F	WILLIAM MACMILLAN CO	\$ 64,434								
170200		KARETAS ACQUISTION COMPANY d/b/a KARETAS FOOD LLC	\$ 155,296								
170201	S7Z0114F	MIVILA CORP	\$ 109,052				0.000		\longrightarrow	s -	+
	-	OFFICE OF HOMELESS SERVICES LESS FEW or NO/SOLE SOURCE	\$ 925,943 \$ 264.349			٠ -	0.00%			> -	0.00
	1	ADJUSTED HOMELESS SERVICES	\$ 264,349 \$ 661,595			¢ .	0.00%		+-	s -	0.00
	-	ADDUCTED HOMELEGG GENTIOLS	9 001,595			-	0.00%		+-		0.00
	1	HUMAN SERVICES, DEPARTMENT OF									+
170003	S7Z0714F	MIVILA CORP	\$ 33,009								
170004	S7Z0711F	MIVILA CORP	\$ 32,000								
170005	S7Z0711F	KARETAS ACQUISTION COMPANY d/b/a KARETAS FOOD LLC	\$ 32,000								4
170008 170056	S7Z0795F	KARETAS ACQUISTION COMPANY d/b/a KARETAS FOOD LLC PECHTERS OF SOUTHERN NEW JERSEY LLC	\$ 49,128 \$ 33,170								+
170056		KARETAS ACQUISTION COMPANY d/b/a KARETAS FOOD LLC	\$ 99.528								+
170076		H SCHRIER & CO INC	\$ 32,000								
170082		KARETAS ACQUISTION COMPANY d/b/a KARETAS FOOD LLC	\$ 34,800								
175001	V7Z0710F	QUALITY SALES & DISTRIBUTION INC	\$ 8,060								
175002		KARETAS ACQUISTION COMPANY d/b/a KARETAS FOOD LLC	\$ 10,928								
175003 175004		MIVILA CORP EVENTS UNLIMITED Inc.	\$ 2,644	EVENTS UNLIMITED Inc.	Af Amer fem	6 2611	100.00%				+
170204	S770117F	KARETAS ACQUISTION COMPANY d/b/a KARETAS FOOD LLC	\$ 111,229	EVENTS ONLIMITED IIIC.	Al Alliel lelli	\$ 3,011	100.00%				+
170206		MIVILA CORP	\$ 42,296								1
170210		QUALITY SALES & DISTRIBUTION INC	\$ 142,022								
170309		KARETAS ACQUISTION COMPANY d/b/a KARETAS FOOD LLC	\$ 66,168								
170310	S7Z0111F	MIVILA CORP	\$ 32,000								
170313 170316	S7Z0106F	KARETAS ACQUISTION COMPANY d/b/a KARETAS FOOD LLC KARETAS ACQUISTION COMPANY d/b/a KARETAS FOOD LLC	\$ 38,154 \$ 48.477								+
170316		KARETAS ACQUISTION COMPANY d/b/a KARETAS FOOD LLC KARETAS ACQUISTION COMPANY d/b/a KARETAS FOOD LLC	\$ 48,477 \$ 255,455								+
170319		KARETAS ACQUISTION COMPANY d/b/a KARETAS FOOD LLC	\$ 89,744						-		+
		HUMAN SERVICES, DEPARTMENT OF	\$ 1,196,421			\$ 3,611	0.30%			\$ -	0.009
		LESS FEW or NO/SOLE SOURCE	\$ -								
		ADJUSTED HUMAN SERVICES	\$ 1,196,421			\$ 3,611	0.30%			\$ -	0.009
		MAYOR'S OFFICE									
170418	S5DB656S	BENTLEY SYSTEMS INC MAYOR'S OFFICE	\$ 157,536 \$ 157,536				0.00%			s -	0.009
		LESS FEW or NO/SOLE SOURCE	\$ 157,536			٠ -	0.00%			\$ -	0.00
		ADJUSTED MAYOR'S OFFICE	\$ (0)			٠.	0.00%			s -	0.00
		ASSOCIES MATORIC OFFICE	(0)			•	0.00%			•	0.00
		OFFICE OF HOUSING & COMMUNITY DEVELOPMENT (OHCD)									
170207	S7HC0010	VANGUARD DIRECT	\$ 470,938								
		OFFICE OF HOUSING & COMMUNITY DEVELOPMENT (OHCD)	\$ 470,938			\$ -	0.00%			\$ -	0.009
		LESS FEW or NO/SOLE SOURCE	\$ 470,938			ļ					+
	1	ADJUSTED OHCD	\$ -			5 -	0.00%			\$ -	0.00
	1	OFFICE OF INNOVATION & TECHNOLOGY									+
170067	S6DB6580	PRINT O STAT INC	\$ 46.767								+
170083	S7IT0090	ELLIOTT LEWIS CORP.	\$ 257,764							İ	1
170125	T7IT0080	DAVIS PACKAGING & PRINTING SERVICES	\$ 32,000	DAVIS PACKAGING & PRINTING SERVICES	Af Amer Male	\$ 32,000	100.00%	·			
170418		BENTLEY SYSTEMS INC	\$ 157,536								4
140305	S4QG839S	BURROUGHS INC OFFICE OF INNOVATION & TECHNOLOGY	\$ 207,578 \$ 701,644			\$ 32,000	0.00%				0.00
	1	LESS FEW or NO/SOLE SOURCE	\$ 701,644 \$ 365,114			y 32,000	0.00%		+-	, .	0.00
		ADJUSTED INNOVATION & TECHNOLOGY	\$ 336,531			\$ 32,000	0.00%			s -	0.00
	1		J 330,331			- 32,000	0.0070			-	0.00
		PARKS & RECREATION									l
170124		DEVINE BROTHERS, INC.	\$ 37,300					·			
170135		ALL SEASONS LANDSCAPING CO INC	\$ 117,000								$\perp =$
170152		GENERAL ASPHALT PAVING CO. OF PHILADELPHIA	\$ 79,573								+
170461		RECREATION SUPPLY CO INC MARINE RESCUE PRODUCTS INC	\$ 32,000 \$ 32,000								+
170462 170463	LISPRO190	MARINE RESCUE PRODUCTS INC RECREONICS INC	\$ 32,000 \$ 32,000								+
170403	OUT RUISU	PARKS & RECREATION	\$ 32,000			\$ -	0.00%			\$ -	0.00
		LESS FEW or NO/SOLE SOURCE	\$ -								1
		ADJUSTED PARKS & RECREATION	\$ 329,873			\$ -	0.00%			\$ -	0.00
	+										+

				SERVICE, SUPPLY AND EQUIPMENT CONTRACT ACTI FISCAL YEAR 2017	IVITY						
				MBE				WBE			
CONTRACT#	BID#	COMPANY NAME	BID AMOUNT	NAME	RACE	\$	%	NAME	RACE	\$	%
		POLICE									
170066		TI TRAINING LE	\$ 76,100								
170129	S7PD0220		\$ 133,583								
170449	U7PD0200		\$ 495,000			_				_	
		POLICE	\$ 704,683			\$ -	0.00%			\$ -	0.009
		LESS FEW or NO/SOLE SOURCE	7 70,100								
		ADJUSTED POLICE	\$ 628,583			\$ -	0.00%			\$ -	0.00
170165	T7XS9710	PRISONS	\$ 70.000								
170190	S7XS9710		\$ 70,000								
170190	T7XS9740	TABB TEXTILES CHESTNUT RIDGE FOAM INC	\$ 51,600								
170579	S7XN6900		\$ 86,960								
170165	T7XS9710		\$ 70,000								
170641	T7XS9720		\$ 81,600								
170057	S7XS9740	TABB TEXTILES	\$ 51,600							s -	0.00
170419	S7YN2050		\$ 193,776			٠.	0.00%			•	
110410	CTTTELOOD	PRISONS	\$ 901,360			*	0.00%			٠.	0.00
	1	LESS FEW or NO/SOLE SOURCE	\$ 501,500				0.00%			•	0.00
	-					٠ -	0.00%				
	1	ADJUSTED PRISONS	\$ 901,360				-				1
	1	DECRETAL DEPARTMENT OF BURLIC									-
170045	C7VD4000	PROPERTY, DEPARTMENT OF PUBLIC MICHAEL SYMBULA	\$ 42 120						-		1
170045		SYCAMORE MECHANICAL CONTRACTORS LLC	\$ 42,120 \$ 358.475						_		!
110090	31 1 D4140	PROPERTY, DEPARTMENT OF PUBLIC	\$ 358,475				0.00%		-	٠ .	0.009
	1	LESS FEW or NO/SOLE SOURCE	\$ 400,595			• •	0.00%		_	· ·	0.003
	1		\$ 400,595			•	0.00%		_	s -	0.009
	1	ADJUSTED PROPERTY	> 400,595			• -	0.00%		-	a -	0.009
		DEVENUE									
170077	07000400	REVENUE PAPER MART INC		FACT LANE COURSE OFFICE	Af Amer Male	\$ 55.386	45.000/	SIDOT OLIGIOS COLUDISDINO	Wht Fem	\$ 36,924,00	0.00
170077	57QG8489			FAST LANE COURIER SERVICE	At Amer Male			FIRST CHOICE COURIER INC	vvnt Fem		9.209
	ļ	REVENUE	\$ 369,240			\$ 55,386	15.00%			\$ 36,924	10.009
		LESS FEW or NO/SOLE SOURCE	\$ -								
		ADJUSTED REVENUE	\$ 369,240			\$ 55,386	15.00%			\$ 36,924	10.009
		STREETS									
126032		WASTE MANAGEMENT	\$ 24,722,000					W B SERVICES, LLC	Wht Fem		
126033	126033	COVANTA RECOVERY	\$ 11,200,000	DISPOSAL CORPORATION OF AMERICA	Af Amer fem			W B SERVICES, LLC	Wht Fem		
	ļ			CARIBBEAN OPERATORS, INC.	Af Amer Male	\$ 1,120,000	10.00%	UNITED TRUCKING, INC	Wht Fem		
								D&S ENVIRONMENTAL CONTAINER SERVICE VMX INTERNATIONAL	Wht Fem		
	-	STREETS	\$ 35.922.000			\$ 1,232,000	3.43%	VMX INTERNATIONAL	vvnt Fem		37.359
	-	LESS FEW or NO/SOLE SOURCE	\$ 35,922,000			\$ 1,232,000	3.43%			\$ 13,416,800	37.33
			\$ 35,922,000				3.43%			\$ 13.416.800	27.25
	-	ADJUSTED STREETS	\$ 35,922,000			\$ 1,232,000	3.43%			\$ 13,416,800	37.35
	-	WATER DEPARTMENT									
170009	S7WD0020		e 400.000	T & J STOKES INC d/b/a D & L SUPPLY INC	Af Amer Male	\$ 55,000	13.75%	LABOV PLUMBING & HEATING SUPPLY INC	Wht Fem	\$ 68,750.00	17.19%
170009		D RELIABLE PLUMBING & DRAIN CLEANING INC	\$ 400,000	T&JSTOKES INC 0/b/a D&LSOPPLY INC	Al Alliel Male	\$ 55,000	13./376	LABOV PLUMBING & HEATING SUPPLY INC	Wht Fem		
170011		EDWARD HUGHES & SON INC		T & J STOKES INC d/b/a D & L SUPPLY INC	Af Amer Male	\$ 41,250	10.31%	LABOV PLUMBING & HEATING SUPPLY INC	Wht Fem		
170012		BUZZ DUZZ PLUMBING HEATING & AIR INC.		T & J STOKES INC d/b/a D & L SUPPLY INC	Af Amer Male		20.63%	LABOV PLUMBING & HEATING SUPPLY INC	Wht Fem		
170013		MR DS PLUMBING & HEATING INC		T & J STOKES INC d/b/a D & L SUPPLY INC	Asian Mal	\$ 55,000		LABOV PLUMBING & HEATING SUPPLY INC	Wht Fem		
170014	S7WD0020		\$ 400,000	PENN STATE ELECTRIC MECHANICAL SUPPLY CO.	Af Amer Male	\$ 6,875	1.72%	LABOV PLUMBING & HEATING SUPPLY INC	Wht Fem	\$ 6,875.00	1.72%
								IN A FLASH PLUMBING AND HEATING INC	Wht Fem		
170015	S7WD0020	BEST CHOICE PLUMBING INC	\$ 540,000	T & J STOKES INC d/b/a D & L SUPPLY INC	Af Amer Male	\$ 11,000		LABOV PLUMBING & HEATING SUPPLY INC	Wht Fem		
170016	S7WD0020	PRICE CONTRACTING LLC	\$ 275,000					LABOV PLUMBING & HEATING SUPPLY INC	Wht Fem	\$ 55,000.00	20.00%
								BELLA TRUCKING CORP	Wht Fem	\$ 13,750.00	5.00%
170017	S7WD0020	JOHN J CIERVO PLUMBING & HEATING	\$ 275,000					LABOV PLUMBING & HEATING SUPPLY INC	Wht Fem	\$ 55,000.00	20.00%
170018		JACK EDMONDSON INC		T & J STOKES INC d/b/a D & L SUPPLY INC	Af Amer Male	\$ 68,750		LABOV PLUMBING & HEATING SUPPLY INC	Wht Fem		
170019		EXCEL PLUMBING HEATING & AIR CONDITIONING INC		T & J STOKES INC d/b/a D & L SUPPLY INC	Af Amer Male	\$ 41,250	8.42%	LABOV PLUMBING & HEATING SUPPLY INC	Wht Fem	\$ 41,250.00	8.42%
170020	S7WD0020		\$ 275,000	DANIELS INC. MECHA d/b/a DANIELS INC. PLUMBING HEATING & GAS	Af Amer Male	\$ 275,000	100.00%				
170021	S7WD0020			PHILADELPHIA BUILDING MATERIAL LTD	Asian Mal	\$ 55,000		LABOV PLUMBING & HEATING SUPPLY INC	Wht Fem	\$ 82,500.00	16.84%
170023	S7WD0020			ANDREW ROBINSON GENERAL CONTRACTING	Af Amer Male	\$ 68,750	25.00%		_		
170024	S7WD0020			ANDREW ROBINSON GENERAL CONTRACTING	Af Amer Male	\$ 68,750	25.00%	LABOV DI LINDINO A LICATINO GUIDO VING		\$ 49,500,00	40.45**
170025	S7WD0020			T & J STOKES INC d/b/a D & L SUPPLY INC	Af Amer Male	\$ 19,250	3.93%	LABOV PLUMBING & HEATING SUPPLY INC	Wht Fem		
170026	S7WD0020 S7YK1220			T & J STOKES INC d/b/a D & L SUPPLY INC	A6 A	e 44.000	C 2001	LABOV PLUMBING & HEATING SUPPLY INC	Wht Fem Wht Fem	\$ 55,000.00	20.00%
170027 170028	S7YK1220 S7YK1220		\$ 175,000 \$ 100,000	T & 3 STONES INC WAR D & E SUPPLY INC	Af Amer Male	\$ 11,000	6.29%	LABOV PLUMBING & HEATING SUPPLY INC LABOV PLUMBING & HEATING SUPPLY INC	Wht Fem	\$ 55,000.00 \$ 55,000.00	31.43% 55.00%
170028	S7YK1220 S7YK1220			T & J STOKES INC. d/b/a. D & J. SUPPLY INC.	Af Amer Male	\$ 55,000	31.43%	LABOV PLUMBING & HEATING SUPPLY INC LABOV PLUMBING & HEATING SUPPLY INC	Wht Fem		
170029		GUARANTEED PLUMBING		PHILADELPHIA BUILDING MATERIAL LTD	Asian Mal	\$ 55,000	36.67%	LABOV PLUMBING & HEATING SUPPLY INC	Wht Fem		
170030	S7YK1220	JOHN J CIERVO PLUMBING & HEATING	\$ 175,000		, Sian mal	- 55,000	30.0776	LABOV PLUMBING & HEATING SUPPLY INC	Wht Fem	\$ 55,000.00	31.43%
170031	S7YK1220	JACK EDMONDSON INC		T & J STOKES INC d/b/a D & L SUPPLY INC	Af Amer Male	\$ 68.750	39.29%	LABOV PLUMBING & HEATING SUPPLY INC	Wht Fem		7.86%
170032		EDWARD HUGHES & SON INC		T & J STOKES INC d/b/a D & L SUPPLY INC	Af Amer Male		31.43%	LABOV PLUMBING & HEATING SUPPLY INC	Wht Fem		
170033	S7YK1220		\$ 250,000	Penn State Electric Mechanical Supply Co.	Af Amer Male	\$ 6,875		IN A FLASH PLUMBING AND HEATING INC	Wht Fem		
			. 223,000			2,270		LABOV PLUMBING & HEATING SUPPLY INC	Wht Fem		
	S7YK1220	LUZERNE V MCALLISTER PLUMBING & HTNG CO	\$ 175.000	T & J STOKES INC d/b/a D & L SUPPLY INC	Af Amer Male	\$ 19,250	11.00%	LABOV PLUMBING & HEATING SUPPLY INC	Wht Fem	\$ 49,500.00	28.29%
170035	S7YK1220			ANDREW ROBINSON GENERAL CONTRACTING	Af Amer Male	\$ 55,000	36.67%		Wht Fem	,	
170035 170036				T & J STOKES INC d/b/a D & L SUPPLY INC	Af Amer Male	\$ 55,000		LABOV PLUMBING & HEATING SUPPLY INC	Wht Fem	\$ 55,000.00	22.00%
	S7YK1220			T & J STOKES INC d/b/a D & L SUPPLY INC	Af Amer Male	\$ 68,750	45.83%				1
170036	S7YK1220 S7YK1220	EXCEL PLUMBING HEATING & AIR CONDITIONING INC					1	LABOURDILLIMBING & LICATING GUIDDLIVING	Wht Fem	\$ 68,750.00	39.29%
170036 170037		EXCEL PLUMBING HEATING & AIR CONDITIONING INC RELIABLE PLUMBING & DRAIN CLEANING INC	\$ 175,000					LABOV PLUMBING & HEATING SUPPLY INC			
170036 170037 170038	S7YK1220		\$ 175,000	ANDREW ROBINSON GENERAL CONTRACTING	Af Amer Male	\$ 55,000	36.67%		VVIICT GIII		
170036 170037 170038 170039	S7YK1220 S7YK1220	RELIABLE PLUMBING & DRAIN CLEANING INC DMC ENVIRONMENTAL GROUP INC	\$ 175,000 \$ 150,000	ANDREW ROBINSON GENERAL CONTRACTING T & J STOKES INC d/b/a D & L SUPPLY INC	Af Amer Male Af Amer Male	\$ 55,000 \$ 82,500	36.67% 55.00%	LABOV PLUMBING & HEATING SUPPLY INC	Wht Fem		55.00%
170036 170037 170038 170039 170040	S7YK1220 S7YK1220 S7YK1220 S7YK1220	RELIABLE PLUMBING & DRAIN CLEANING INC DMC ENVIRONMENTAL GROUP INC	\$ 175,000 \$ 150,000 \$ 150,000			\$ 82,500					55.00%
170036 170037 170038 170039 170040 170041 170051 170058	S7YK1220 S7YK1220 S7YK1220 S7YK1220 S7YK1220 S7YK1220 S7WD0040	RELIABLE PLUMBING & DRAIN CLEANING INC DMC ENVIRONMENTAL GROUP INC BUZZ PLUMBING HEATING & AIR INC. DANIELS INC. MECHA di/aD DANIELS INC. PLUMBING HEATING & GAS	\$ 175,000 \$ 150,000 \$ 150,000	T & J STOKES INC d/b/a D & L SUPPLY INC	Af Amer Male	\$ 82,500	55.00%			\$ 82,500.00	

				SERVICE, SUPPLY AND EQUIPMENT CONTRACT A FISCAL YEAR 2017	CTIVITY						
				MBE				WBE			
CONTRACT #	BID#	COMPANY NAME	BID AMOUNT	NAME	RACE	\$	%	NAME	RACE	\$	%
170112	T7WD0020	PLUMBING WORKS INC	\$ 275,000	PLUMBING WORKS INC	Af Amer Male	\$ 206,250	75.00%	LABOV PLUMBING & HEATING SUPPLY INC	Wht Fem	\$ 68,750.00	17.19%
170315	S700321S	CORROSOIN PRODUCTS & EQUIPMENT INC	\$ 163,000								1
170324	S7WL6670	CENTRALIA COAL SALES CO	\$ 7,316								
170543	S7XL4930	FERGUSON ENTERPRISES INC	\$ 17,615								1
170377	S7XU8420	WASTE MANAGEMENT OF PENNSYLVANIA INC	\$ 374,794								
170050	S7YK1220	COFFELT CONTRACTING LLC	\$ 275,000	COFFELT CONTRACTING LLC	Af Amer Male	\$ 247,500	90.00%				
				T & J STOKES INC d/b/a D & L SUPPLY INC	Af Amer Fem	\$ 27,500	10.00%				
170110	T7YK1220	SOCIETY HILL PLUMBING	\$ 275,000	SOCIETY HILL PLUMBING	Af Amer Male	\$ 275,000	100.00%				
170070	S7YK1230	A & A RESTORATION LLC d/b/a SERVPRO OF SPRING GARDEN	\$ 50,000	A & A RESTORATION LLC d/b/a SERVPRO OF SPRING GARDEN	Af Amer Male	\$ 50,000	100.00%				1
170072	S7YK1230	GRAHAM & SONS RESTORATION d/b/a SERVPRO SOUTH PHILADELPHIA	\$ 50,000					GRAHAM & SONS RESTORATION d/b/a SERVPRO	Wht Fem	\$ 50,000	100.00%
170074	S7YK1230	MICHAEL J MCGRORY RESTORATION INC d/b/a SERVPRO UPPER BUCKS	S 100.000								
170074	S7YK1230	MICHAEL J MCGRORY RESTORATION INC d/b/a SERVPRO UPPER BUCKS	\$ 50,000					GRAHAM & SONS RESTORATION d/b/a SERVPRO SOUTH	PHIL Wht Fem	\$ 12,500	25.00%
170071	S7YK1230	NATIONAL RESTORATION & FACILITY SERVICES	\$ 50,000	K I A ENTERPRISES INC	Af Amer Fem	\$ 5,000	10.00%	ATHENA CONTRACTING INC.	Wht Fem	\$ 5,000.00	
170073	S7YK1230	ROLYN COMPANIES INC	\$ 50,000	TEAM CLEAN INC	Af Amer Fem	\$ 10,000	20.00%	LOCUST CONSTRUCTION & CONTRACTING SERVICES	Wht Fem	\$ 10,000.00	,
A70075	S7YK1230	ROYAL WATER DAMAGE RESTORATION INC	\$ 50,000	MORGAN CONSTRUCTION MANAGEMENT	Af Amer Fem	\$ 10,000	20.00%				
170069	S7YK1230	SOCIETY HILL RESTORATION d/b/a SERVPRO OF SOCIETY HILL	\$ 50,000	CITY CLEANING CO INC	Af Amer Male	\$ 10,000	20.00%				
170136	T7YK1230	URBAN DEVELOPMENT CORP d/b/a PROPERTY RECOVERY911	\$ 50,000					24 HOUR CLEANING SERVICES LTD	Wht Fem	\$ 5,000.00	10.00%
170136	T7YK1230	URBAN DEVELOPMENT CORP d/b/a PROPERTY RECOVERY911						NORRIS SALES CO INC	Wht Fem	\$ 5,000.00	10.00%
170176	S7YK3810	PIPE AND PLANT SOLUTIONS INC	\$ 312,510								1
170523	S7YT1340	R J WALSH ASSOCIATES INC	\$ 3,837								
170090	T7WD0060	J J D URETHANE CO INC	\$ 32,000								
170022	S7WD0020	COFFELT CONTRACTING	\$ 275,000	COFFELT CONTRACTING	Af Amer Male	\$ 247,500	90.00%				
				T & J STOKES INC d/b/a D & L SUPPLY INC	Af Amer Fem	\$ 27,500	10.00%				
16029	0 S6XU8220	GESSLER CONSTRUCTION CO INC	\$ 519,450					GESSLER CONSTRUCTION CO INC	Wht Fem	\$ 519,450	100.00%
		WATER DEPARTMENT	\$ 13,077,219			\$ 2,826,750	21.62%			\$ 2,619,950	19.76%
		LESS FEW or NO/SOLE SOURCE	\$ 163,000								
		ADJUSTED WATER	\$ 12,914,219			\$ 2,826,750	21.89%			\$ 2,619,950	19.76%
		TOTAL SUPPLY, SERVICES & EQUIPMENT	\$ 73,230,149			\$ 4,246,504	5.80%			\$ 16,073,674	21.95%
		LESS FEW or NO/SOLE SOURCE	\$ 10,768,512								
		ADJUSTED TOTAL SUPPLY, SERVICES & EQUIPMENT	\$ 62,461,637			\$ 4,246,504	6.80%			\$ 16,073,674	25.73%

\$ 4,246,504

SERVICE, SUPPLY AND EQUIPMENT CONTRACT ACTIVITY FEW OR NO FISCAL YEAR 2017

# 170080 170177 170713 170514 170185		AVIATION TOTAL Airport Access Control System Parts and Repair Commerce: Besam Automated Entrance Equipment - Repair and Maintenance		,	Amount
170177 170713 170514	S7CA046S	Airport Access Control System Parts and Repair			
170177 170713 170514	S7CA046S				
170713		Commerces Basem Automated Entrance Equipment Basely and Maintenance	SECURITY & DATA TECHNOLOGIES INC	\$	114,000
170514	S7CA061S		ASSA ABLOY ENTRANCE SYSTEMS US INC	\$	73,119
		Service Maintenance for Interactive Employee Trianing (AAAE)	AMERICAN ASSOC OF AIRPORT EXECUTIVES	\$	296,870
				\$	483,989
		FIRE			
170185	S7YN370S	Intraosseous Power Driver and Accessories	ARROW INTERNATIONAL INC	\$	271,986
	S7YN3670	Maintenance/Repair of Breathing Compressors	COMPRESSED AIR SYSTEMS INC	\$	46,200
		FIRE TOTAL		\$	318,186
		MAYOR'S OFFICE	-		
170418	S5DB656S		BENTLEY SYSTEMS INC	\$	157,536
		MAYOR'S OFFICE		\$	157,536
-					
		OFFICE OF HOUSING & COMMUNITY DEVELOPMENT (OHCD)			
170207	S7HC0010	Division of Housing and Community Development: Offset Machine Reproduction Services	VANGUARD DIRECT	\$	470,938
		OFFICE OF HOUSING & COMMUNITY DEVELOPMENT (OHCD) TOTAL		\$	470,938
		POLICE			
170066	S6PD019S	Police: Taser Trainer Simulators	TI TRAINING LE	\$	76,100
		POLICE TOTAL		\$	76,100
		FLEET MANAGEMENT			
170106	S7YN208S	4X4 ARMORED VEHICLE 4 DOOR	LENCO INDUSTRIES INC	\$	270,252
170046	S7YT1240	Compactor Repairs	BELLMAWR TRUCK REPAIR CO INC	\$	410,500
170047	S7YT1240	Compactor Repairs	H A DEHART & SON	\$	432,200
170048	S7YT1240	Compactor Repairs	MCNEILUS FINANCIAL INC	\$	491,000
170049	S7YT1240	Compactor Repairs	T H C ENTERPRISES INC MID ATLANTIC WASTE SYSTEMS	\$	373,700
170088	S7YN2000	Fleet: Purchase of Pickup Trucks and Cab Chassis	CHAPMAN CHEVROLET LLC	\$	56,266
170089	S7YN2000	Fleet: Purchase of Pickup Trucks and Cab Chassis	PACIFICO FORD INC	\$	1,398,739
170092	S6YQ0700	Purchase of Vans, Various Types	CHAPMAN CHEVROLET LLC	\$	233,022
170093	S6YQ0700	Purchase of Vans, Various Types	PACIFICO FORD INC	\$	856,104
170094	S6YQ0700	Purchase of Vans, Various Types	CHAPMAN NISSAN	\$	329,238
170106	S7YN208S	4X4 ARMORED VEHICLE 4 DOOR	LENCO INDUSTRIES INC	\$	270,252
170308	T7YN2030	4x2 Truck Crew Cab with Various Bodies	TRANSTECK INC	\$	296,962
170320	S7YN2070	Fleet: Police Specility Vehicles	CHAPMAN CHEVROLET LLC	\$	778,974
170321	S7YN2070	Fleet: Police Specility Vehicles	PACIFICO FORD INC	\$	538,181
170327	T7YN2020	4x2 Truck with Various Bodies	TRANSTECK INC	\$	284,066
170328	T7YN2020	4x2 Truck with Various Bodies	HUNTER KEYSTONE PETERBILT LP D/B/A HUNTER TRUCK SALES & S	\$	292,691
170322	S7YN2070	Fleet: Police Specility Vehicles	C & C FORD SALES d/b/a CHAPMAN HORSHAM	\$	296,035
		FLEET MANAGEMENT TOTAL		\$	7,608,182
		HEALTH, DEPARTMENT OF PUBLIC			
170096	S7HD0250	Health: Laboratory Testing Services	QUEST DIAGNOSTICS CLINICAL LABORATORIES	\$	594,820

SERVICE, SUPPLY AND EQUIPMENT CONTRACT ACTIVITY FEW OR NO FISCAL YEAR 2017

Contract	Bid	Description	Company Name		Bid
#	#				Amount
150171	S5WQ284S	Insti HIV-1 Test Kits w/Support Controls	BIOLYTICAL LABORATORIES INC	\$	266,298
		HEALTH, DEPARTMENT OF PUBLIC TOTAL		\$	861,118
		OFFICE OF INNOVATION & TECHNOLOGY			
170418	S5DB656S	Maintenance of Bentley Microstation Software	BENTLEY SYSTEMS INC	\$	157,536
140305	S4QG839S	Remittance System Hardware Maintenance and Software Support	BURROUGHS INC	\$	207,578
		OFFICE OF INNOVATION & TECHNOLOGY		\$	365,114
		OFFICE OF HOMELESS SERVICES			
S7Z0114F		OHS - Groceries	KARETAS ACQUISTION COMPANY d/b/a KARETAS FOOD LLC	\$	155,296
S7Z0114F		OHS - Groceries	MIVILA CORP	\$	109,052
		OFFICE OF HOMELESS SERVICES		\$	264,349
		WATER			
170315	S700321S	Chesteron Pump Parts Repair and Compents	CORROSOIN PRODUCTS & EQUIPMENT INC	\$	163,000
				\$	163,000
			TOTAL	Ś	10,768,512

			SMALL ORDER PURCHASES CONTRAC FISCAL YEAR 2017	T ACTIVITY						
			MBE				WBE			
CONTRACT#	COMPANY NAME	AMOUNT	NAME NAME	RACE		%	NAME WBE	RACE	•	9/.
	AVIATION	AMOUNT	NAME	KAGE	*	/6	NAME	ICACL	,	/0
POXX17110318	SHI INTERNATIONAL CORP	\$ 8,438	SHI INTERNATIONAL CORP	Af Amer Female	\$ 8,438	100.00%				
POXX17109917	EN POINTE TECHNOLOGIES	\$ 10,957	EN POINTE TECHNOLOGIES	Asian Mal	\$ 10,957	100.00%				
	SHERWIN INDUSTRIES	\$ 1,290								
POXX17101434	911 SAFETY EQUIPMENT	\$ 17,367								
POXX17102225	SOUTH JERSEY PAPER PRODUCTS	\$ 11,939					SOUTH JERSEY PAPER PRODUCTS	Wht Fem	\$ 11,939	100.00%
	AMERICHEM INTERNATIONAL	\$ 1,585								
	RICHARD N. BEST ASSOCIATES, INC.	\$ 3,250								
	AMERICHEM INTERNATIONAL	\$ 558								
	MICROGRAPHIC COMPUTER SERVICES INC	\$ 799					COUTU ISDOSVIDADSO DOCUMANO	Wht Fem	\$ 27,557	100.00%
POXX1/103649	SOUTH JERSEY PAPER PRODUCTS LABOR LAW COMPLIANCE CENTER, LLC	\$ 27,557 \$ 1,215					SOUTH JERSEY PAPER PRODUCTS	vvnt Fem	\$ 27,557	100.00%
POXX17103960 POXX17104027	LILITEA DAK INC	\$ 1,215								
POXX17104027	MONDRE ENERGY INC	\$ 10,000					MONDRE ENERGY INC	Wht Fem	\$ 10,000	100.00%
	MORNING START VENDING SERVICE	\$ 2,947					MORNING START VENDING SERVICE	Wht Fem		100.00%
	AMERICHEM INTERNATIONAL	\$ 2,650					MICHARIA CITARTI VERDING SERVICE	WHILE GIII	ψ 2,341	100.0076
	ENERGY MANAGEMENT SYSTEMS	\$ 5,130								
POXX17105421	A & A GLOVE & SAFETY CO	\$ 3,600	A & A GLOVE & SAFETY CO	Hisp Amer Fem	\$ 3,600	100.00%				
	SOUTH JERSEY PAPER PRODUCTS	\$ 5,766			7,222		SOUTH JERSEY PAPER PRODUCTS	Wht Fem	\$ 5.766	100.00%
	SOUTH JERSEY PAPER PRODUCTS	\$ 3.785					SOUTH JERSEY PAPER PRODUCTS	Wht Fem	\$ 3,785	
POXX17106166	SOUTH JERSEY PAPER PRODUCTS	\$ 19,899					SOUTH JERSEY PAPER PRODUCTS	Wht Fem	\$ 19,899	100.00%
POXX17106172	THOMAS LEE	\$ 749								
	SOUTH JERSEY PAPER PRODUCTS	\$ 1,003					SOUTH JERSEY PAPER PRODUCTS	Wht Fem	\$ 1,003	100.00%
POXX17106830	FLYTECOMM INC	\$ 3,148								
	A & A GLOVE & SAFETY CO	\$ 5,938	A & A GLOVE & SAFETY CO	Hisp Amer Fem	\$ 5,938	100.00%				
	MORPHOTRUST USA, LLC	\$ 3,198								
	SPIKES TROPHIES	\$ 850								
POXX17107945	CANON SOLUTIONS AMERICA INC	\$ 3,864								
POXX17108067	GRAPHICS SOLUTIONS	\$ 2,110	GRAPHICS SOLUTIONS	Af Amer Male	\$ 2,110	100.00%				
	PHILIPS ELECTRONICS NORTH AMERICA CORP	\$ 14,022	1				ļ			
	G A BLANCO AND SONS INCORPORATED	\$ 2,401								
	A & A GLOVE & SAFETY CO		A & A GLOVE & SAFETY CO	Hisp Amer Fem		100.00%				
	A & A GLOVE & SAFETY CO	\$ 1,299	A & A GLOVE & SAFETY CO	Hisp Amer Fem	\$ 1,299	100.00%				
POXX17108589	A & A GLOVE & SAFETY CO		A & A GLOVE & SAFETY CO	Hisp Amer Fem	\$ 9,989	100.00%				
	G A BLANCO AND SONS INCORPORATED	\$ 700								
	G A BLANCO AND SONS INCORPORATED A & A GLOVE & SAFETY CO	\$ 672	A & A GLOVE & SAFETY CO	Hisp Amer Fem	\$ 6,000	100.00%				
					-,					
POXX1/110865	A & A GLOVE & SAFETY CO AUTHENTIC PROMOTIONS.COM	\$ 2,834	A & A GLOVE & SAFETY CO	Hisp Amer Fem	\$ 1,098	100.00%				
	ANDREW D. MAGNUS	\$ 2,034 e 051	ANDREW D. MAGNUS	Af Amer Male	\$ 851	100.00%				
POXX17111362	WIRELESS ELECTRONICS INCORPORATED	\$ 2,250	ANDREW B. WAGNOS	Al Alliel Wale	\$ 651	100.0076				
	B & D SALES AND SERVICES INC	\$ 4,936								
	FIVE THOUSAND FORMS INC	\$ 1,140								
	AVIATION	\$ 233,565			\$ 74.812	21.40%			\$ 82,897	39.58%
	Atlanten	200,000			14,012	21.4070			\$ 02,007	00.0070
	BEHAVIORAL HEALTH/MENTAL RETARDATION SERVICES									
	A T & T MOBILITY NATIONAL ACCOUNTS LLC	\$ 2,833								
POXX17110300	A T & T MOBILITY NATIONAL ACCOUNTS LLC	\$ 9,445								
	A T & T MOBILITY NATIONAL ACCOUNTS LLC	\$ 9,445								
	A T & T MOBILITY NATIONAL ACCOUNTS LLC	\$ 9,445								
	A T & T MOBILITY NATIONAL ACCOUNTS LLC	\$ 9,445								
	A T & T MOBILITY NATIONAL ACCOUNTS LLC	\$ 9,445								
	BEHAVIORAL HEALTH/MENTAL RETARDATION SERVICES	\$ 50,057			s -	0.00%			\$ -	0.00%
	FIRE									
POXX17109612		\$ 2,400								
	KD ANALYTICAL, LLC	\$ 2,100								
POXX17111234	AIRGAS USA LLC	\$ 2,085								
POXX17111239	AIRGAS USA LLC	\$ 2,698								
	911 SAFETY EQUIPMENT	\$ 1,032								
	911 SAFETY EQUIPMENT	\$ 9,720								
	911 SAFETY EQUIPMENT	\$ 23,027 \$ 8,128								ļ
POXX17105451	AMERICHEM INTERNATIONAL						<u> </u>			L
			İ		i		APEX PINNACLE INCORPORATED	L	\$ 3,252	100.00%
POXX17109489	APEX PINNACLE INCORPORATED	\$ 3,252					l			
POXX17109489 POXX17110340	ARROW INTERNATIONAL INC	\$ 17,610					•			1
POXX17109489 POXX17110340 POXX17108677	ARROW INTERNATIONAL INC BANDY COMPANY	\$ 17,610 \$ 7,268								
POXX17109489 POXX17110340 POXX17108677 POXX17110783	ARROW INTERNATIONAL INC BANDY COMPANY BANDY COMPANY	\$ 17,610 \$ 7,268 \$ 1,945								
POXX17109489 POXX17110340 POXX17108677 POXX17110783 POXX17107657	ARROW INTERNATIONAL INC BANDY COMPANY BANDY COMPANY BIOFIRE DEFENSE LLC	\$ 17,610 \$ 7,268 \$ 1,945 \$ 4,050								
POXX17109489 POXX17110340 POXX17108677 POXX17110783 POXX17107657 POXX17109139	ARROW INTERNATIONAL INC BANDY COMPANY BANDY COMPANY BIOPIRE DEFENSE LLC CLEAR SOUND, INC.	\$ 17,610 \$ 7,268 \$ 1,945 \$ 4,050 \$ 453								
POXX17109489 POXX17110340 POXX17108677 POXX17110783 POXX17107657 POXX17109139 POXX17103659	ARROW INTERNATIONAL INC BANDY COMPANY BIOPIRE DEFENSE LLC CLEAR SOUND, INC. COLONIAL ELECTRICAL SUPPLY	\$ 17,610 \$ 7,268 \$ 1,945 \$ 4,050 \$ 453 \$ 300								
POXX17109489 POXX17110340 POXX17108677 POXX17110783 POXX17107657 POXX17109139 POXX17103659 POXX17103659	ARROW INTERNATIONAL INC BANDY COMPANY BANDY COMPANY BIOFIRE DEFENSE LLC CLEAR SOUND, INC. COLONIAL ELECTRICAL SUPPLY COLONIAL ELECTRICAL SUPPLY	\$ 17,610 \$ 7,268 \$ 1,945 \$ 4,050 \$ 453 \$ 300 \$ 1,200								
POXX17109489 POXX17110340 POXX17108677 POXX17110783 POXX17107657 POXX17109139 POXX17109487 POXX17109487	ARROW INTERNATIONAL INC BANDY COMPANY BANDY COMPANY BIOFIRE DEFENSE LLC CLEAR SOUND, INC. COLONIAL ELECTRICAL SUPPLY COLONIAL ELECTRICAL SUPPLY COLONIAL ELECTRICAL SUPPLY COMPRESSED AIR SYSTEMS INC	\$ 17,610 \$ 7,268 \$ 1,945 \$ 4,050 \$ 453 \$ 300 \$ 1,200 \$ 20,235								
POXX17109489 POXX17110340 POXX171108677 POXX17107657 POXX17107657 POXX17109139 POXX17103659 POXX17103659 POXX17109467 POXX17109487 POXX17107098	ARROW INTERNATIONAL INC BANDY COMPANY BANDY COMPANY BORIED COMPANY BOURGE SERVICE CLEAR SOUND, INC. COLONIAL ELECTRICAL SUPPLY COLONIAL ELECTRICAL SUPPLY COMPRESSED AIR SYSTEMS INC DELMARVA COMMUNICATIONS INC	\$ 17,610 \$ 7,268 \$ 1,945 \$ 4,050 \$ 453 \$ 300 \$ 1,200 \$ 20,235 \$ 2,344								
POXX17109489 POXX17110340 POXX171108677 POXX17107637 POXX17107657 POXX17109139 POXX17103659 POXX17109487 POXX1710998 POXX1710398 POXX1710398 POXX1710398	ARROW INTERNATIONAL INC BANDY COMPANY BANDY COMPANY BIOFIRE DEFENSE LLC CLEAR SOUND, INC. COLONIAL ELECTRICAL SUPPLY COLONIAL ELECTRICAL SUPPLY COMPRESSED AIR SYSTEMS INC DELMARVA COMMUNICATIONS INC FIVE THOUSAND FORMS INC	\$ 17,610 \$ 7,268 \$ 1,945 \$ 4,050 \$ 453 \$ 300 \$ 1,200 \$ 20,235 \$ 2,344 \$ 276								
POXX17109489 POXX17110340 POXX171108677 POXX171108677 POXX17110783 POXX17109139 POXX17109139 POXX17103659 POXX17107098 POXX17107098 POXX17107098 POXX17107098 POXX17107098 POXX17107098	ARROW INTERNATIONAL INC BANDY COMPANY BANDY COMPANY BOSIC COMPANY BOSIC COLORAL CLC CLEAR SOUND, INC. COLONAL ELECTRICAL SUPPLY COLONAL ELECTRICAL SUPPLY COLONAL ELECTRICAL SUPPLY COMPRESSED AIR SYSTEMS INC DELMARVA COMMUNICATIONS INC FIVE THOUSAND FORMS INC GARYS PERENNALS LLC	\$ 17,610 \$ 7,268 \$ 1,945 \$ 4,050 \$ 453 \$ 300 \$ 1,200 \$ 20,235 \$ 2,344 \$ 276 \$ 2,475								
POXX17109489 POXX17110340 POXX171108677 POXX17110783 POXX17107657 POXX17109139 POXX17109139 POXX17109487 POXX17109487 POXX171098 POXX171098 POXX17103274 POXX1710626 POXX1710629 POXX1710629	ARROW INTERNATIONAL INC BANDY COMPANY BANDY COMPANY BIOFIRE DEFENSE LLC CLEAR SOUND, INC. COLONIAL ELECTRICAL SUPPLY COLONIAL ELECTRICAL SUPPLY COMPRESSED AIR SYSTEMS INC DELMARVA COMMUNICATIONS INC FIVE THOUSAND FORMS INC GARYS PERENNIALS LLC HENRY SCHEM INCORPORATED	\$ 17,610 \$ 7,268 \$ 1,945 \$ 4,050 \$ 453 \$ 300 \$ 1,200 \$ 20,235 \$ 2,344 \$ 276 \$ 2,475 \$ 9,198								
POXX17109489 POXX171109489 POXX171108677 POXX171107637 POXX171107657 POXX17109139 POXX17109139 POXX17109487 POXX17107098 POXX17107098 POXX17101628 POXX17101628 POXX17101628 POXX17101628	ARROW INTERNATIONAL INC BANDY COMPANY BANDY COMPANY BORIT COMPANY BOURD EFENSE LC CLEAR SOUND INC COLONIAL ELECTRICAL SUPPLY COLONIAL ELECTRICAL SUPPLY COLONIAL ELECTRICAL SUPPLY COMPRESSED AIR SYSTEMS INC DELMARYA COMMUNICATIONS INC FIVE THOUSAND FORMS INC GARYS PERENNALS LLC HENRY SCHEIN INCORPORATED INDOFF	\$ 17,610 \$ 7,268 \$ 1,945 \$ 4,050 \$ 453 \$ 300 \$ 1,200 \$ 20,235 \$ 2,344 \$ 276 \$ 9,198 \$ 9,198 \$ 2,744					JESS DISTRIBUTORS	Whi Fem	\$ 5250	100 00%
POXX17109489 POXX17103607 POXX17108677 POXX17108677 POXX1710783 POXX171079139 POXX17109139 POXX17109487 POXX17109487 POXX17109487 POXX1710626 POXX17101626 POXX17101629 POXX17101629 POXX17101629 POXX171016493 POXX171016472	ARROW INTERNATIONAL INC BANDY COMPANY BANDY COMPANY BIOFIRE DEFENSE LLC CLEAR SOUND, INC. COLONIAL ELECTRICAL SUPPLY COLONIAL ELECTRICAL SUPPLY COMPRESSED AIR SYSTEMS INC DELMARVA COMMUNICATIONS INC FIVE THOUSAND FORMS INC GARYS PERENNIALS LLC HENRY SCHEM INCORPORATED	\$ 17,610 \$ 7,268 \$ 1,945 \$ 4,050 \$ 453 \$ 300 \$ 1,200 \$ 20,235 \$ 2,344 \$ 276 \$ 2,475 \$ 9,198					JESS DISTRIBUTORS JESS DISTRIBUTORS	Wht Fem	\$ 5,250	100.00%
POXX17109489 POXX17109487 POXX17108677 POXX17108677 POXX171070877 POXX17107657 POXX17109639 POXX17109487 POXX17109487 POXX17101628 POXX171016493 POXX171016493 POXX17101628 POXX17101628 POXX17101628 POXX1710161893 POXX1710161898	ARROW INTERNATIONAL INC BANDY COMPANY BANDY COMPANY BORDY COMPANY BOURDE REFUSE LC CLEAR SOUND, INC COLONIAL ELECTRICAL SUPPLY COLONIAL ELECTRICAL SUPPLY COLONIAL ELECTRICAL SUPPLY COMPRESSED AIR SYSTEMS INC DELMARYA COMMUNICATIONS INC FIVE THOUSAND FORMS INC GARYS PERENNULS LLC HENRY SCHEIN INCORPORATED INDOFF JESS DISTRIBUTORS JESS DISTRIBUTORS	\$ 17,610 \$ 7,268 \$ 1,945 \$ 4,050 \$ 453 \$ 300 \$ 1,200 \$ 20,235 \$ 2,344 \$ 27,45 \$ 9,198 \$ 2,745 \$ 2,475 \$ 5,250								
POXX17109489 POXX17109687 POXX17108677 POXX1710708677 POXX17107087 POXX1710707 POXX17107087 POXX17109139 POXX17109497 POXX17101628 POXX17106493 POXX17106493 POXX17106493 POXX17106497 POXX17101628 POXX17106493 POXX17106493 POXX17106493 POXX17106493 POXX17106493 POXX17106493 POXX17106493 POXX17106493 POXX17106493 POXX17106493 POXX17106493 POXX17106493 POXX17106493	ARROW INTERNATIONAL INC BANDY COMPANY BANDY COMPANY BOHOV COMPANY BIOFIRE DEFENSE LLC CLEAR SOUND, INC. COLONIAL ELECTRICAL SUPPLY COLONIAL ELECTRICAL SUPPLY COMPRESSED AIR SYSTEMS INC DELMARYA COMMUNICATIONS INC FIVE THOUSAND FORMS INC GARYS PERENNIALS LLC HENRY SCHEIN INCORPORATED INDOFF INDESS DISTRIBUTORS JESS DISTRIBUTORS JESS DISTRIBUTORS	\$ 17,610 \$ 7,268 \$ 1,945 \$ 40,50 \$ 453 \$ 300 \$ 1,200 \$ 20,235 \$ 2,344 \$ 276 \$ 2,475 \$ 9,198 \$ 2,744 \$ 5,250 \$ 5,662 \$ 3,296					JESS DISTRIBUTORS	Wht Fem	\$ 5,662	100.00%
POXX17106489 POXX17106480 POXX17108677 POXX171078677 POXX17107867 POXX17107867 POXX17107867 POXX1710619 POXX1710619 POXX1710619 POXX1710619 POXX1710626 POXX1710626 POXX1710626 POXX1710627 POXX1710628 POXX1710628 POXX17106391 POXX17106391 POXX17106391 POXX17106391 POXX17106391 POXX17106391 POXX17106391	ARROW INTERNATIONAL INC BANDY COMPANY BANDY COMPANY BORDY COMPANY BOURDE REFUSE LC CLEAR SOUND, INC COLONIAL ELECTRICAL SUPPLY COLONIAL ELECTRICAL SUPPLY COLONIAL ELECTRICAL SUPPLY COMPRESSED AIR SYSTEMS INC DELMARYA COMMUNICATIONS INC FIVE THOUSAND FORMS INC GARYS PERENNULS LLC HENRY SCHEIN INCORPORATED INDOFF JESS DISTRIBUTORS JESS DISTRIBUTORS	\$ 17,610 \$ 7,268 \$ 1,945 \$ 4,050 \$ 453 \$ 300 \$ 1,200 \$ 20,235 \$ 2,744 \$ 276 \$ 2,475 \$ 9,198 \$ 5,250 \$ 5,662 \$ 3,296 \$ 5,278					JESS DISTRIBUTORS	Wht Fem	\$ 5,662	100.00%
POXX/17/10848 POXX/17/10849 POXX/17/108677 POXX/17/108677 POXX/17/108677 POXX/17/108678 POXX/17/108659 POXX/17/108659 POXX/17/108659 POXX/17/108679 POXX/17/108679 POXX/17/108679 POXX/17/108679 POXX/17/108679 POXX/17/108689 POXX/17/	ARROW INTERNATIONAL INC BANDY COMPANY BANDY COMPANY BORDY COMPANY BOURDE SECTION OF THE STATE OF	\$ 17,610 \$ 7,268 \$ 1,945 \$ 4,050 \$ 453 \$ 300 \$ 1,200 \$ 20,238 \$ 22,344 \$ 276 \$ 2,475 \$ 9,198 \$ 2,744 \$ 5,250 \$ 5,250 \$ 5,260 \$ 5,250 \$ 7,988 \$ 7,988 \$ 7,988 \$ 7,488					JESS DISTRIBUTORS	Wht Fem	\$ 5,662	100.00%
POXX17108489 POXX17108677 POXX17108677 POXX17108677 POXX17107657 POXX17107657 POXX17107657 POXX17107657 POXX17107657 POXX17107657 POXX17107667 POXX17107667 POXX17107667 POXX17107667 POXX17107667 POXX17107667 POXX17107668 POXX1710767 POXX17107688 POXX17107688 POXX17107688 POXX17107688 POXX17107688 POXX1710688	ARROW INTERNATIONAL INC BANDY COMPANY BANDY COMPANY BOHING COMPANY	\$ 17,610 \$ 7,268 \$ 1,945 \$ 4,050 \$ 453 \$ 300 \$ 1,200 \$ 20,235 \$ 2,344 \$ 276 \$ 2,475 \$ 9,198 \$ 2,744 \$ 5,250 \$ 5,250 \$ 5,260 \$	PICTURE PERFECT LAWN INC	Af Amer Male	\$ 25,600	100.00%	JESS DISTRIBUTORS	Wht Fem	\$ 5,662	100.00%
POXX/7108480 POXX/7108480 POXX/7108677 POXX/7107867 POXX/7107867 POXX/7107867 POXX/7109139 POXX/7109139 POXX/7109692 POXX/7109628 POXX/7109628 POXX/7109628 POXX/7109628 POXX/7109628 POXX/7109628 POXX/7109629 POXX/7109639 POXX/7109698 POXX/7109699	ARROW INTERNATIONAL INC BANDY COMPANY BANDY COMPANY BONDY COMPANY BOOTHER SOUND, INC. CLEAR SOUND, INC. COLONIAL ELECTRICAL SUPPLY COLONIAL ELECTRICAL SUPPLY COLONIAL ELECTRICAL SUPPLY COLONIAL ELECTRICAL SUPPLY COMPRESSED AIR SYSTEMS INC DELMARYA COMMUNICATIONS INC FIVE THOUSAND FORMS INC GART'S PERENWALS LLC HENRY SCHEIN INCORPORATED INDOFF USES DISTRIBUTORS JESS DISTRIBUTORS JESS DISTRIBUTORS JESS DISTRIBUTORS JULIAN MODERMOTT CORPORATION LION APPAREL INC ON TRACK ENTERPIRSES	\$ 17,610 \$ 7,268 \$ 1,945 \$ 4,050 \$ 453 \$ 300 \$ 1,200 \$ 20,238 \$ 22,344 \$ 276 \$ 2,475 \$ 9,198 \$ 2,744 \$ 5,250 \$ 5,250 \$ 5,260 \$ 5,250 \$ 7,988 \$ 7,988 \$ 7,988 \$ 7,488		Af Amer Male	\$ 25,600	100.00%	JESS DISTRIBUTORS	Wht Fem	\$ 5,662	100.00%

			SMALL ORDER PURCHASES CONTRAC' FISCAL YEAR 2017	T ACTIVITY						
			MBE				WBE			
CONTRACT#	COMPANY NAME	AMOUNT	NAME	RACE	\$	%	NAME	RACE	\$	%
	SCANTRON CORPORATION	\$ 15,000						↓		<u> </u>
POXX17103417	SIGN A RAMA SOUTH JERSEY PAPER PRODUCTS	\$ 2,564 \$ 840					SOUTH JERSEY PAPER PRODUCTS	Wht Fem	\$ 840	100.00%
	SOUTH JERSET PAPER PRODUCTS	\$ 6.320					SOUTH JERSEY PAPER PRODUCTS	Wht Fem	\$ 6320	
POXX17103658	STAPLES BUSINESS ADVANTAGE	\$ 2,280							- 1,1	
POXX17104795	SUPREME SAFETY INC	\$ 1,325	SUPREME SAFETY INC	Af Amer Male	\$ 1,325	100.00%				
	SWIRLING SILKS INCORPORATED	\$ 950						<u> </u>		↓
	ULINE SHIPPING SUPPLIES INC W W ENGINE & SUPPLY INC	\$ 817 \$ 5,915					 	├	 	├
	W. W. GRAINGER INCORPORATED	\$ 573					 	 	 	
	WALTER P. EHLE	\$ 4,800						1		
POXX17113804	PICTURE PERFECT LAWNS	\$ 6,400	PICTURE PERFECT LAWNS	Af Amer Male	\$ 6,400	100.00%				
POXX17118232		\$ 980						ļ		
	LAERDAL MEDICAL CORP	\$ 4,825								↓
	MUNICIPAL EMERGENCY SERVICES MUNICIPAL EMERGENCY SERVICES	\$ 5,127 \$ 1,935						├	 	+
	JESS DISTRIBUTORS	\$ 2,325					JESS DISTRIBUTORS	Wht Fem	\$ 2,325	100.00%
POXX17119297	JESS DISTRIBUTORS	\$ 2,595					JESS DISTRIBUTORS	Wht Fem	\$ 2,595	100.00%
POXX17118619	SOUTH JERSEY PAPER	\$ 840					SOUTH JERSEY PAPER	Wht Fem	\$ 840	100.00%
POXX17117246		\$ (380)								
POXX17117857		\$ 589 \$ 3,716				<u> </u>	ļ			
POXX17121868 POXX17122026		\$ 3,716 \$ 2,746				 	 	├		
POXX17122026 POXX17112443		\$ 2,746	 			 	 			+
POXX17112443 POXX17121679	POWERPLAY	\$ 5,290				1		—	 	1
POXX17114353	ULINE	\$ 548								
POXX17115013		\$ 2,247								
POXX17116105	SUPPLY SAVER	\$ 4,975				L		↓	-	\bot
POXX17116944	SUPPLY SAVER	\$ 1,674				!	 	├	├	
POXX17117783 : POXX17118271 :	SUPPLY SAVER	\$ 518 \$ 1,450				1	 	├ ──	 	+
POXX17118271	IRIS	\$ 355						\vdash	 	+
POXX17113803		\$ 3,329								†
POXX17114563	CLEAR SOUND	\$ 3,329 \$ 3,329						1		
POXX17115017	LOUD & CLEAR	\$ 1,660	LOUD & CLEAR	Af Amer Male	\$ 1,660					
POXX17121961	IRIS	\$ 12,652						<u> </u>		<u> </u>
POXX17120448		\$ 3,628								├
POXX17120290 POXX17121375	NATIONAL BUSINESS FURNITURE	\$ 1,693 \$ 4,960							├	+
POXX17121375		\$ 9,385						\vdash	 	+
POXX17121867	JESS DISTRIBUTORS	\$ 6,597					JESS DISTRIBUTORS	Wht Fem	\$ 6,597	100.00%
POXX17112625	BIOFIRE DEFENSE	\$ 1,810								
	FEDERAL RESOURCES	\$ 869								
	FEDERAL RESOURCES WITMER PUBLIC SAFETY	\$ 5,416								↓
	WITMER PUBLIC SAFETY HOLZBERG COMMUNICATIONS	\$ 853 \$ 1,048						├	 	+
POXX17119607		\$ 1,230						 	 	+
POXX17120431	KB OFFSET PRINTING	\$ 2,202						1		
POXX17113200	ULINE	\$ 548								
	911 SAFETY EQUIP	\$ 2,477								
	911 SAFETY EQUIP	\$ 13,239						ļ	<u> </u>	
POXX17120882	911 SAFETY EQUIP LION FIRST RESPONDER	\$ 1,082 \$ 1,938						├	 	+
POXX17120822	Americhem International	\$ 1,569								+
POXX17118258	Bandy Co	\$ 370						1		
POXX17121991		\$ 2,840								
POXX17120502		\$ 7,475								
	PICTURE PERFECT LAWNS		PICTURE PERFECT LAWNS	Af Amer Male	\$ 10,703	100.00%				↓
POXX17114305	Swirling Silks MUNICIPAL EMERGENCY SERVICES	\$ 2,200 \$ 1,931				 	 	+	⊢—	+
POXX17114627 POXX17106113		\$ 31,993				t				
POXX17116422	Perfect Comfort Inc	\$ 15,504	Perfect Comfort Inc	Af Amer Male	\$ 15,504	100.00%				
POXX17112824	Elisha Webb & Son	\$ 397								
POXX17115251	Bandy Co	\$ 2,924						ldash	oxdot	\bot
POXX17114146	Warehouse Battery Outlet	\$ 354 \$ 175				1	 	├		
POXX17121439 POXX17115062	Warehouse Battery Outlet	\$ 175 \$ 4,599	 			 	+	+	├	+
POXX17115062 POXX17114300		\$ 4,599				†	 	+		-
	Brown Equipment & Supply	\$ 1,599								T
POXX17120345	Independent Hardware	\$ 1,108								
POXX17112534	Grainger	\$ 2,803						lacksquare	oxdot	\bot
POXX17114833	IEH Auto Parts	\$ 2,851				<u> </u>	 	↓		
POXX17116802	Neovation Corp FIRE	\$ 6,900 \$ 452,141			\$ 61,192	13.53%	 	├ ──	\$ 36,975	8.18%
	LESS FEW OR NO/SOLE SOURCE	\$ 452,141	 		v 01,192	13.33%	 		¥ 30,575	0.10%
	FIRE	\$ 422,353			\$ 61,192	14.49%		—	\$ 36,975	8.75%
		,000				1			,,,,,,	1 0 /0
	FINANCE									
POXX17109920	NBF CORP	\$ 1,518								
	FINANCE	\$ 1,518								
	EL EET HAND OF HELIT					<u> </u>	ļ	 _		
	FLEET MANAGEMENT	\$ 3,651				!	 	├ ──	 	+
PUXX1/102649	CONSHOHOCKEN STEEL PRODUCTS INC CONSHOHOCKEN STEEL PRODUCTS INC	\$ 3,651 \$ 1,144	 			 	+	+	├	+
POYY1710/1112										
POXX17104112 POXX17108472	DEL-VAL INTERNATIONAL TRUCKS, INC.									
POXX17108472 POXX17103507	CONSTIUNCERS 3 LEEL PRODUCT S INC DELVAL INTERNATIONAL TRUCKS, INC. EQUIPMENT TRADE SERVICE COMPANY INC GLIES AND RANSOME INCORPORATED	\$ 20,263 \$ 4,635					_	<u> </u>		

PAGE 34

	SMALL ORDER PURCHASES CONTRACT ACTIVITY FISCAL YEAR 2017										
			MBE				WBE				
CONTRACT#	COMPANY NAME	AMOUNT	NAME	RACE	s	%	NAME	RACE	s	%	
POXX17103516	INTERCON TRUCK EQUIPMENT CO	\$ 13.122			•		· · · · · · · · · · · · · · · · · · ·		1	,,,	
	INTERCON TRUCK EQUIPMENT CO	\$ 14,238									
POXX17112111	INTERCON TRUCK EQUIPMENT CO	\$ 8,326									
	R & M WELDING SUPPLY DBA	\$ 2,062									
POXX17110959	SID TOOL COMPANY INC	\$ 18,998									
POXX17102671	SOUTH JERSEY PAPER PRODUCTS	\$ 2,788					SOUTH JERSEY PAPER PRODUCTS	Wht Fem	\$ 2,788	100.009	
POXX17101532	STATE GLASS & UPHOLSTERY INC.	\$ 23,500									
POXX17102871	STAUFFER MANUFACTURING COMPANY	\$ 511									
POXX17111829	SUPPLY SAVER CORPORATION	\$ 774									
	FLEET MANAGEMENT	\$ 115,475			\$ -	0.00%			\$ 2,788	100.009	
	HEALTH, DEPARTMENT OF PUBLIC									1	
	A & A GLOVE & SAFETY CO	\$ 18,400	A & A GLOVE & SAFETY CO	Hisp Amer Fem	S 18 400	100.00%		1	 		
POXX17106431		\$ 1,240			10,100					1	
POYY17106440	AIRS APPLIANCES INC	\$ 998						+	 	1	
POXX17109919	AIRS APPLIANCES INC	\$ 499						+	 	1	
POXX17103745	ALLIED ENVELOPE COMPANY INC	\$ 3.005						+	 	1	
	ALLIED ENVELOPE COMPANY INC	\$ 4,609								+	
POXX17109628	ATEC	\$ 19.880								+	
POXX17102442	BATTA I ABOBATORIES INC		BATTA LABORATORIES INC	Asian male	\$ 1,736	99.98%		+		1	
DOXX17107409	BATTA LABORATORIES INC BENCO DENTAL COMPANY	\$ 17,379	BATTA LABORATORIES INC	roidii iiidib	y 1,/30	33.367	<u> </u>	+	-	+	
DOVY17110700	BENCO DENTAL COMPANY BENCO DENTAL COMPANY	\$ 17,379		 	-	-	 	+	+	+	
		\$ 22,871		1	1	-	 	+	+	+	
	BENCO DENTAL COMPANY			 			 	 	-	+	
	BENCO DENTAL COMPANY BIOMERIEUX INC	\$ 14,705		1				1	└	 	
		\$ 7,622		1		!		1		-	
POXX1/109859	BIOQUIP PRODUCTS	\$ 4,815		1		!		1		-	
POXX17104245		\$ 13,008		ļ				+	↓		
POXX17105506	CEN MED	\$ 1,055					ļ	1		1	
	CEREX MONITORING SOLUTIONS LLC	\$ 13,504									
	CLARKE MOSQUITO CONTROL PRODUCTS INC	\$ 9,905							L		
	CONTROL SOLUTIONS INC	\$ 1,450						1		1	
POXX17106492	CONTROL SOLUTIONS INC	\$ 1,450									
POXX17111859	CONTROL SOLUTIONS INC	\$ 22,200									
POXX17102734	CORE POWER INC	\$ 18,513									
POXX17104897	EMD MILLIPORE CORPORATION	\$ 3,964									
POXX17110192	EMERALD BUSINESS SUPPLY	\$ 1,995									
POXX17103661	ESC AGILAIRE LLC	\$ 7.545									
POXX17106119	FACILITY WIZARD SOFTWARE	\$ 10,500									
POXX17104075	HENRY SCHEIN INCORPORATED	\$ 1,872									
POXX17106879	I MILLER PRECISION OPTICAL	\$ 10,048									
POXX17101700	INTELLIGENT MEDICAL OBJECTS	\$ 8,645									
	INTER-MOUNTAIN LABORATORIES, INC.	\$ 1,680								1	
	JESS DISTRIBUTORS	\$ 2,100					JESS DISTRIBUTORS	Wht Fem	\$ 2,100	100.009	
POXX17109816	JESS DISTRIBUTORS	\$ 1,500					JESS DISTRIBUTORS	Wht Fem	\$ 2,100		
POYY17110344	JESS DISTRIBUTORS	\$ 10,500					JESS DISTRIBUTORS	Wht Fem	\$ 1,500		
DOXX17111390	JESS DISTRIBUTORS	\$ 1,575					JESS DISTRIBUTORS	Wht Fem	\$ 10,500		
	JESS DISTRIBUTORS JESS DISTRIBUTORS	\$ 2,698					JESS DISTRIBUTORS	Whit Fem			
DOXX17111900	MEASUREMENT TECHNOLOGY LABORATORIES LLC	\$ 1.801					JESS DISTRIBUTORS	Wht Fem			
POXX17105104	MERBICK INC	\$ 9,600					JESS DISTRIBUTORS	WIILFEIII	\$ 2,090	100.007	
	MULTI-MEASUREMENTS	\$ 1,591								+	
										+	
POXX17110089	OFFICE SERVICE CO P C RICHARD & SON LI CORP	\$ 1,230 \$ 392							├	 	
										<u> </u>	
	PANALYTICAL INC	\$ 15,850							 		
	PINNACLE BUSINESS PRODUCTS	\$ 16,734		ļ				+	↓		
POXX17106231		\$ 5,023		ļ				+	↓		
POXX17105467	SARSTEDT INCORPORATED	\$ 12,196		ļ			ļ	1	↓		
	SHELLYS MEDICATION SERVICES	\$ 6,646		1				1			
	SPIKES TROPHIES	\$ 140		1				1			
	STAPLES BUSINESS ADVANTAGE	\$ 4,643							L		
	STAPLES BUSINESS ADVANTAGE	\$ 4,643							L		
POXX17102414	TELEDYNE INSTRUMENTS INC	\$ 6,145		1				1			
DOVVATADADDO	TELEDYNE INSTRUMENTS INC	\$ 29,575		1	1	1		1			
PUXX17104330	TEEED THE INOTICIALITY ON TO	\$ 23,373									
POXX17108376	TELEDYNE INSTRUMENTS INC	\$ 4,154									
POXX17108376 POXX17107177	TELEDYNE INSTRUMENTS INC TISCH ENVIRONMENTAL INC	\$ 4,154 \$ 2,390									
POXX17108376 POXX17107177 POXX17106448	TELEDYNE INSTRUMENTS INC TISCH ENVIRONMENTAL INC U C T	\$ 4,154 \$ 2,390 \$ 14,869									
POXX17108376 POXX17107177 POXX17106448 POXX17111493	TELEDYNE INSTRUMENTS INC TISCH ENVIRONMENTAL INC U C T UNIVAR USA INC	\$ 4,154 \$ 2,390 \$ 14,869 \$ 1,895									
POXX17108376 POXX17107177 POXX17106448 POXX17111493 POXX17111497	TELEDYNE INSTRUMENTS INC TISCH ENVIRONMENTAL INC U.C.T UNIVAR USA INC	\$ 4,154 \$ 2,390 \$ 14,869 \$ 1,895 \$ 3,625									
POXX17108376 POXX17107177 POXX17106448 POXX17111493 POXX17111497 POXX17103500	TELEDYNE INSTRUMENTS INC TISCH ENVIRONMENTAL INC U.C.T UNIVAR USA INC UNIVAR USA INC VAISALA INC	\$ 4,154 \$ 2,390 \$ 14,869 \$ 1,895 \$ 3,625 \$ 1,870									
POXX17108376 POXX17107177 POXX17106448 POXX17111493 POXX17111497	TELEDYNE INSTRUMENTS INC TISCH ENVIRONMENTAL INC U.C.T UNIVAR USA INC UNIVAR USA INC VAISALA INC	\$ 4,154 \$ 2,390 \$ 14,869 \$ 1,895 \$ 3,625									
POXX17108376 POXX17107177 POXX17106448 POXX17111493 POXX17111497 POXX17103500 POXX17112095	TELEDYNE INSTRUMENTS INC TISCH ENVIRONMENTAL INC U.C.T UNIVAR USA INC UNIVAR USA INC VAISALA INC	\$ 4,154 \$ 2,390 \$ 14,869 \$ 1,895 \$ 3,625 \$ 1,870 \$ 10,192					WEBSTER & ASSOCIATES INC.	Wht Fem	\$ 5.625	100.009	
POXX17108376 POXX17107177 POXX17106448 POXX17111493 POXX17111497 POXX17103500 POXX17112095 POXX17105267	TELEDYNE INSTRUMENTS INC TISCH ENVIRONMENTAL INC U C T UNIVAR USA INC UNIVAR USA INC VAISALA INC VAISALA INC VALARM LLC WEBSTER & ASSOCIATES INC.	\$ 4,154 \$ 2,390 \$ 14,869 \$ 1,895 \$ 3,625 \$ 1,870					WEBSTER & ASSOCIATES INC. WEBSTER & ASSOCIATES INC.	Wht Fem Wht Fem	\$ 5,625 \$ 520		
POXX17108376 POXX17107177 POXX17106448 POXX17111493 POXX17111497 POXX17103500 POXX17112095 POXX17105267 POXX17109127	TELEDYNE INSTRUMENTS INC TISCH ENVIRONMENTAL INC U.C.T U.C.T UNIVAR USA INC UNIVAR USA INC VAISALA INC VALARM LLC	\$ 4,154 \$ 2,390 \$ 14,869 \$ 1,895 \$ 3,625 \$ 1,870 \$ 10,192 \$ 5,625									
POXX17108376 POXX17107177 POXX17106448 POXX17111493 POXX17111497 POXX17112095 POXX17103500 POXX17105267 POXX17105805	TELEDYNE INSTRUMENTS INC TISCH ENVIRONMENTAL INC U.C.T UINTAR USA INC UINTAR USA INC VAISALA INC VAISALA INC VALARM LLC WEBSTER & ASSOCIATES INC. WEBSTER & ASSOCIATES INC. XEROX CORPORATION	\$ 4,154 \$ 2,390 \$ 14,869 \$ 1,895 \$ 3,625 \$ 1,870 \$ 10,192 \$ 5,625 \$ 520			\$ 20.136	4.48%				100.009	
POXX17108376 POXX17107177 POXX17106448 POXX17111493 POXX17111497 POXX17112095 POXX17103500 POXX17105267 POXX17105805	TELEDYNE INSTRUMENTS INC TISCH ENVIRONMENTAL INC U.C.T U.C.T UNINVAR USA INC UNIVAR USA INC UNIVAR USA INC VAISALA INC VAISALA INC WEBSTER & ASSOCIATES INC.	\$ 4,154 \$ 2,390 \$ 14,869 \$ 1,895 \$ 3,625 \$ 1,870 \$ 10,192 \$ 5,625 \$ 520 \$ 2,162			\$ 20,136	4.48%			\$ 520	100.009	
POXX17108376 POXX17107177 POXX17106448 POXX17111493 POXX17111497 POXX17112095 POXX17105267 POXX17105805	TELEDYNE INSTRUMENTS INC TISCH ENVIRONMENTAL INC U.C.T U.N.TAR USA INC UNIVAR USA INC VAISALA INC VAISALA INC VAISALA INC WEBSTER & ASSOCIATES INC. WEBSTER & ASSOCIATES INC. XEROX CORPORATION HEALTH, DEPARTMENT OF PUBLIC	\$ 4,154 \$ 2,390 \$ 14,869 \$ 1,895 \$ 3,625 \$ 1,870 \$ 10,192 \$ 5,625 \$ 520 \$ 2,162			\$ 20,136	4.48%			\$ 520	100.009	
POXX17108376 POXX17107177 POXX17106448 POXX17111493 POXX17111497 POXX17113500 POXX17112095 POXX17105267 POXX17109127 POXX17105805	TELEDYNE INSTRUMENTS INC TISCH ENVIRONMENTAL INC U.C.T U.C.T U.NIVAR USA INC UNIVAR USA INC UNIVAR USA INC VAISALA INC VALARM LLC WERSTER & ASSOCIATES INC. WERSTER & ASSOCIATES INC. XEROX CORPORATION HEALTH, DEPARTMENT OF PUBLIC HUMAN SERVICES, DEPARTMENT OF	\$ 4,154 \$ 2,390 \$ 14,869 \$ 1,895 \$ 3,625 \$ 10,192 \$ 5,625 \$ 520 \$ 2,162 \$ 449,847			\$ 20,136	4.48%			\$ 520	100.009	
POXX17108376 POXX17107177 POXX17106448 POXX17111497 POXX17111497 POXX171105507 POXX171105267 POXX17105805 POXX17105805 POXX17105805	TELEDYNE INSTRUMENTS INC TISCH ENVIRONMENTAL INC U.C.T UNIVAR USA INC UNIVAR USA INC UNIVAR USA INC VAISALA INC VAISALA INC VAISALA INC WEBSTER & ASSOCIATES INC. WEBSTER & ASSOCIATES INC. XEROX CORPORATION HEALTH, DEPARTMENT OF PUBLIC BANDY COMPANY	\$ 4,154 \$ 2,390 \$ 14,869 \$ 1,895 \$ 3,625 \$ 1,870 \$ 10,192 \$ 5,625 \$ 520 \$ 2,162 \$ 449,847			\$ 20,136	4.48%			\$ 520	100.009	
POXX17108376 POXX17106148 POXX17106448 POXX17111493 POXX17111497 POXX171105207 POXX17105267 POXX17105267 POXX17105805 POXX17105805 POXX17109305 POXX17109305 POXX17109305 POXX17109305	TELEDYNE INSTRUMENTS INC TISCH ENVIRONMENTAL INC U.C.T U.C.T U.NIVAR USA INC UNIVAR USA INC UNIVAR USA INC VALSAM LIC VALSAM LIC WEBSTER & ASSOCIATES INC. WEBSTER & ASSOCIATES INC. WEBSTER & ASSOCIATES INC. HUMAN SERVICES, DEPARTMENT OF PUBLIC HUMAN SERVICES, DEPARTMENT OF BANDY COMPANY KARETAS FOODS INCORPORATED	\$ 4,154 \$ 2,390 \$ 14,869 \$ 1,895 \$ 3,625 \$ 1,870 \$ 10,192 \$ 5,625 \$ 520 \$ 2,162 \$ 449,847			\$ 20,136	4.48%			\$ 520	100.009	
POXX17108376 POXX17107177 POXX17106448 POXX1711497 POXX1711497 POXX17113500 POXX17112095 POXX17105805 POXX17109305 POXX17109305 POXX17109305 POXX17109305 POXX17109305 POXX17109305 POXX17109305 POXX17119129	TELEDYNE INSTRUMENTS INC TISCH ENVIRONMENTAL INC U.C.T U.C.T U.NIVAR USA INC UNIVAR USA INC UNIVAR USA INC VAISALA INC VALARM LLC WEBSTER & ASSOCIATES INC. WEBSTER & ASSOCIATES INC. XEROX CORPORATION HEALTH, DEPARTMENT OF PUBLIC HUMAN SERVICES, DEPARTMENT OF BANDY COMPANY KARETAS FOODS INCORPORATED FOCUS ELECTRONICS INC	\$ 4,154 \$ 2,390 \$ 14,869 \$ 1,895 \$ 1,870 \$ 10,192 \$ 5,625 \$ 5,2162 \$ 449,847 \$ 1,091 \$ 1,5429 \$ 549			\$ 20,136	4.48%			\$ 520	100.009	
POXX17108376 POXX17106448 POXX17106448 POXX1711497 POXX1711497 POXX17111497 POXX17112095 POXX171105805 POXX17105805 POXX17109305 POXX17109305 POXX17109305 POXX17109305 POXX17119129	TELEDYNE INSTRUMENTS INC TISCH ENVIRONMENTAL INC U.C.T U.C.T U.NIVAR USA INC UNIVAR USA INC UNIVAR USA INC VALARM LIC VALARM LIC WEESTER & ASSOCIATES INC. WEESTER & ASSOCIATE	\$ 4,154 \$ 2,390 \$ 14,869 \$ 1,895 \$ 1,670 \$ 10,192 \$ 5,625 \$ 5,2162 \$ 449,847 \$ 1,091 \$ 15,429 \$ 549 \$ 5,600				4.48%			\$ 520	100.009	
POXX17108376 POXX17106448 POXX17106448 POXX1710477 POXX1710470 POXX1711497 POXX1711497 POXX17112095 POXX17112095 POXX17105805 POXX17109127 POXX17105805 POXX17109305 POXX17109305 POXX17109305 POXX17109343 POXX17119129 poxx17119110	TELEDYNE INSTRUMENTS INC TISCH ENVIRONMENTAL INC U.C.T U.C.T U.NIVAR USA INC UNIVAR USA INC UNIVAR USA INC UNIVAR USA INC VALARM LLC WEBSTER & ASSOCIATES INC. WEBSTER & ASSOCIATES INC. XEROX CORPORATION HEALTH, DEPARTMENT OF PUBLIC HUMAN SERVICES, DEPARTMENT OF BANDY COMPANY KARETAS FOODS INCORPORATED FOCUS ELECTRONICS INC MULTI-MEASUREMENTS LLOYDS MOWING CO INC	\$ 4,154 \$ 2,230 \$ 14,869 \$ 1,895 \$ 3,625 \$ 10,192 \$ 5,625 \$ 2,162 \$ 449,847 \$ 1,091 \$ 15,429 \$ 5,500 \$ 5,980	LLOYDS MOVING CO INC		\$ 5,960	4.40			\$ 520	5.929	
POXX17108376 POXX17106448 POXX17106448 POXX1710477 POXX1710470 POXX1711497 POXX1711497 POXX17112095 POXX17112095 POXX17105805 POXX17109127 POXX17105805 POXX17109305 POXX17109305 POXX17109305 POXX17109343 POXX17119129 poxx17119110	TELEDYNE INSTRUMENTS INC TISCH ENVIRONMENTAL INC U.C.T U.C.T U.NIVAR USA INC UNIVAR USA INC UNIVAR USA INC VALARM LIC VALARM LIC WEESTER & ASSOCIATES INC. WEESTER & ASSOCIATE	\$ 4,154 \$ 2,390 \$ 14,869 \$ 1,895 \$ 1,670 \$ 10,192 \$ 5,625 \$ 5,2162 \$ 449,847 \$ 1,091 \$ 15,429 \$ 549 \$ 5,600	LLOYDS MOVING CO INC			4.48%			\$ 520	5.92%	
POXX17108376 POXX17106448 POXX17106448 POXX1710477 POXX1710470 POXX1711497 POXX1711497 POXX17112095 POXX17112095 POXX17105805 POXX17109127 POXX17105805 POXX17109305 POXX17109305 POXX17109305 POXX17109343 POXX17119129 poxx17119110	TELEDYNE INSTRUMENTS INC TISCH ENVIRONMENTAL INC U.C.T U.C.T U.NIVAR USA INC UNIVAR USA INC UNIVAR USA INC UNIVAR USA INC VALARM LLC WEBSTER & ASSOCIATES INC. WEBSTER & ASSOCIATES INC. XEROX CORPORATION HEALTH, DEPARTMENT OF PUBLIC HUMAN SERVICES, DEPARTMENT OF BANDY COMPANY KARETAS FOODS INCORPORATED FOCUS ELECTRONICS INC MULTI-MEASUREMENTS LLOYDS MOWING CO INC	\$ 4,154 \$ 2,230 \$ 14,869 \$ 1,895 \$ 3,625 \$ 10,192 \$ 5,625 \$ 2,162 \$ 449,847 \$ 1,091 \$ 15,429 \$ 5,500 \$ 5,980	LLOYDS MOVING CO INC		\$ 5,960	4.40			\$ 520	5.92%	
POXX17108376 POXX17107177 POXX17107648 POXX1711497 POXX1711397 POXX17112095 POXX17112095 POXX17105267 POXX17105267 POXX17105267 POXX17109127 POXX17109305 POXX17109305 POXX17109543 POXX17119129 poxx17119129 poxx17119129	TELEDYNE INSTRUMENTS INC TISCH ENVIRONMENTAL INC U.C.T U.C.T U.NIVAR USA INC UNIVAR USA INC UNIVAR USA INC UNIVAR USA INC VALARM LLC WEBSTER & ASSOCIATES INC. WEBSTER & ASSOCIATES INC. XEROX CORPORATION HEALTH, DEPARTMENT OF PUBLIC HUMAN SERVICES, DEPARTMENT OF BANDY COMPANY KARETAS FOODS INCORPORATED FOCUS ELECTRONICS INC MULTI-MEASUREMENTS LLOYDS MOWING CO INC	\$ 4,154 \$ 2,230 \$ 14,869 \$ 1,895 \$ 3,625 \$ 10,192 \$ 5,625 \$ 2,162 \$ 449,847 \$ 1,091 \$ 15,429 \$ 5,500 \$ 5,980	LLOYDS MOVING CO INC		\$ 5,960	4.40			\$ 520	5.92%	
POXX17108376 POXX17108177 POXX17107177 POXX17106148 POXX17111497 POXX1710300 POXX17112095 POXX17105267 POXX17105805 POXX17105805 POXX171099305 POXX1711099305 POXX1711099305 POXX171109127 POXX171099310 POXX171109127 POXX171093105 POXX17119129 POXX17119110	TELEDYNE INSTRUMENTS INC TISCH ENVIRONMENTAL INC U.C.T U.C.T U.C.T U.C.T U.C.T U.C.T U.C.Y	\$ 4,154 \$ 2,230 \$ 14,869 \$ 1,895 \$ 3,625 \$ 10,192 \$ 5,625 \$ 2,162 \$ 449,847 \$ 1,091 \$ 15,429 \$ 5,500 \$ 5,980	LLOYDS MOVING CO INC		\$ 5,960	4.40			\$ 520	5.92%	
POXX17108376 POXX1710648 POXX1711497 POXX1711497 POXX1711497 POXX17112095 POXX17112095 POXX17105805 POXX17109543 POXX17109543 POXX17109543 POXX17109543 POXX1710919543 POXX1710919543 POXX1710919543 POXX17109305 POXX17109305	TELEDYNE INSTRUMENTS INC TISCH ENVIRONMENTAL INC U.C.T U.C.T U.C.T ULNIVAR USA INC UNIVAR USA INC VAISALA INC VAISALA INC VAISALA INC VALARM LLC WEBSTER & ASSOCIATES INC. WEBSTER & ASSOCIATES INC. XEROX CORPORATION HEALTH, DEPARTMENT OF PUBLIC HUMAN SERVICES, DEPARTMENT OF BANDY COMPANY KARETAS FOODS INCORPORATED FOCUS ELECTRONICS INC MULTI-MEASUREMENTS LLOYDS MOVING CO INC HUMAN SERVICES, DEPARTMENT OF LLOYDS MOVING CO INC HUMAN SERVICES, DEPARTMENT OF LLOYDS MOVING CO INC HUMAN SERVICES, DEPARTMENT OF	\$ 4,154 \$ 2,390 \$ 14,869 \$ 1,885 \$ 1,870 \$ 1,092 \$ 5,025 \$ 5,025 \$ 5,025 \$ 449,847 \$ 1,091 \$ 15,429 \$ 5,600 \$ 5,800 \$ 5,800 \$ 5,800 \$ 5,800 \$ 5,8628	LLOYDS MOVING CO INC		\$ 5,960	4.40			\$ 520	100.009	
POXX17109305 POXX17109305 POXX17109448 POXX1711497 POXX1711397 POXX17105267 POXX17105267 POXX17105305 POXX17109943 POXX17119949 POXX17109943 POXX17109305 POXX17109305 POXX17109305 POXX17109305 POXX17109305 POXX17109305	TELEDYNE INSTRUMENTS INC TISCH ENVIRONMENTAL INC U.C.T U.C.T U.NIVAR USA INC UNIVAR USA INC UNIVAR USA INC VALARM LLC VALARM LLC WEBSTER & ASSOCIATES INC. WEBSTER & ASSOCIATES INC. WEBSTER & ASSOCIATES INC. WEBSTER & ASSOCIATES INC. WEBSTER & ASSOCIATES INC. WEBSTER & ASSOCIATES INC. WEBSTER & ASSOCIATES INC. WEBSTER & DEPARTMENT OF PUBLIC HUMAN SERVICES, DEPARTMENT OF BANDY COMPANY KARETAS FOODS INCORPORATED FOCUS ELECTRONICS INC MULTI-MEASUREMENTS LLOYDS MOVING CO INC HUMAN SERVICES, DEPARTMENT OF	\$ 4,154 \$ 2,390 \$ 14,869 \$ 1,895 \$ 3,625 \$ 10,192 \$ 5,625 \$ 5,2162 \$ 449,847 \$ 15,429 \$ 5,600 \$ 5,960 \$ 5,960 \$ 2,8628	LLOYDS MOVING CO INC		\$ 5,960	4.40			\$ 520	100.009	

PAGE 35

			SMALL ORDER PURCHASES CONTRAC FISCAL YEAR 2017	T ACTIVITY						
		1	MBE				WBE			
CONTRACT#	COMPANY NAME	AMOUNT	NAME	RACE	\$	%	NAME	RACE	\$	%
	LAW DEPARTMENT	\$ 22,213			\$ -	0.00%			\$ -	0.00%
	LIBRARY, FREE									
POXX17102819	BTC Envelopes & Printing LLC	\$ 880	BTC Envelopes & Printing LLC	Af Amer Male	\$ 880	100.00%		+	+	+
	City Cleaning Co, Inc	\$ 2.280	BTC Envelopes & Filling EEC	Al Alliel Wale	\$ 660	100.007	City Cleaning Co, Inc	Wht Fem	\$ 2.280	100.00%
POXX17116689	PINE HILL PRINTING INC	\$ 2,580					PINE HILL PRINTING INC	Wht Fem	\$ 2,580	
	QUEEN APPLIANCE WHOLESALE/SU JON ENTERPRISES	\$ 528					QUEEN APPLIANCE WHOLESALE/SU JON ENTERPRISES	Wht Fem	\$ 528	
	QUEEN APPLIANCE WHOLESALE/SU JON ENTERPRISES	\$ 538					QUEEN APPLIANCE WHOLESALE/SU JON ENTERPRISES	Wht Fem	\$ 538	
POXX17115552	RF DESIGN & INTEGRATION INC	\$ 27,276					RF DESIGN & INTEGRATION INC	Wht Fem	\$ 27,276	6 100.00%
POXX17101477	853 CORPORATION ALPHA SUM BUSINESS MACHINES	\$ 760 \$ 560								
	ANDREW D. MAGNUS		ANDREW D. MAGNUS	Af Amer Male	\$ 880	100.00%		+	+	+
	ARORA ENGINEERS INCORPORATED		ARORA ENGINEERS INCORPORATED	Af Amer Male		100.00%		+	+	+
POXX17112473	ATLANTIC TACTICAL INC.	\$ 919			*			+	†	+
POXX17105162	AUDIO VIDEO REPAIR INCORPORATED	\$ 2,086							1	
	BRODART COMPANY	\$ 632							1	
	BURLINGTON ELECTRICAL TESTING CO INC	\$ 14,200								
	CLINTON D JAMES		CLINTON D JAMES	Af Amer Male Af Amer Male		100.00%	1			
POXX17100979 POXX17103932	CLINTON D JAMES CONTINENTAL RESOURCES	\$ 20,400	CLINTON D JAMES	At Amer Male	\$ 20,400	100.00%	CONTINENTAL RESOURCES	Wht Fem	\$ 9,173	3 100.00%
POXX17101006	COSMIC CATERING LLC	\$ 21,216					COSMIC CATERING LLC	Wht Fem	\$ 21,216	
	CREATIVE DATAPRODUCTS	\$ 11,800						***************************************	2.,210	100.0070
POXX17100991		\$ 1,947						1		
	DEMCO INCORPORATED	\$ 1,080								
	DEMCO INCORPORATED	\$ 655								
	DEMCO INCORPORATED	\$ 1,411								
POXX17110882		\$ 987	<u> </u>	1	 	 	DOOLEVO LANDOGADINO & TREE CARE CVO LLO	144.	\$ 4,000	100.00%
	DOOLEYS LANDSCAPING & TREE CARE SVC LLC DOOR SERVICES CORPORATION	\$ 4,000 \$ 11,006	 	 	1	 	DOOLEYS LANDSCAPING & TREE CARE SVC LLC DOOR SERVICES CORPORATION	Af Amer Fem Wht Fem	\$ 4,000 \$ 11,006	
	DYMAXION RESEARCH LIMITED	\$ 11,006 \$ 1,152	 	1	l	 	DOON SERVICES CONFORMHUN	vviit Fem	Ψ 11,00b	, 100.00%
	EN POINTE TECHNOLOGIES SALES LLC		EN POINTE TECHNOLOGIES SALES LLC	Asian Mal	\$ 5.923	100.00%	i	_	 	+
	ENVISIONWARE INC	\$ 15,149						1	1	1
POXX17103407	ENVISIONWARE INC	\$ 23,898								
POXX17104641	ENVISIONWARE INC	\$ 4,831								
	FIVE THOUSAND FORMS INC	\$ 779								+
	FIVE THOUSAND FORMS INC	\$ 6,100								
POXX17108398	FOCUS ELECTRONICS INC FOCUS ELECTRONICS INC	\$ 528 \$ 520						+	+	+
POXX17110041		\$ 520		†			FRANKFORD APPLIANCE & BEDDING INC	Wht Fem	\$ 559	9 100.00%
POXX17105238	G A BLANCO AND SONS INCORPORATED	\$ 8,380					THANKI OND ALL EIANGE & BEDDING INC	- WILL OIL	9 555	100.0070
	HEALTH MATS CO	\$ 2,574						+	†	+
	HEALTH MATS CO	\$ 7,563							1	
POXX17104294	JACOBS MUSIC COMPANY INC	\$ 2,745								
POXX17108689	JOHNSON CONTROLS INCORPORATED	\$ 8,589							<u> </u>	
	KAY & SONS LLC	\$ 10,889								
	KAY & SONS LLC	\$ 9,989 \$ 775						+	+	+
	LIBRARY SUPPLY SOLUTIONS LLC	\$ 8.175						+	+	+
	MAGAGNA & CO	\$ 980					MAGAGNA & CO	Wht Fem	\$ 980	100.00%
POXX17104427	MAGAGNA & CO	\$ 975					MAGAGNA & CO	Wht Fem	\$ 975	100.00%
POXX17101010	MICROGRAPHIC COMPUTER SERVICES INC	\$ 1,620								
	MICROGRAPHIC COMPUTER SERVICES INC	\$ 11,400								
	MODERNFOLD STYLES INC	\$ 2,467								+
	NATIONAL LAN EXCHANGE INC	\$ 6,820					NODTH STAD ELECTRICAL CURRING CO. INC.	14/h4 E	6 644	100.000/
	NORTH STAR ELECTRICAL SUPPLY CO INC OFFICE BASICS INC	\$ 611 \$ 4,900	 	 	1	 	NORTH STAR ELECTRICAL SUPPLY CO INC	Wht Fem	\$ 611	1 100.00%
	OFFICE BASICS INC	\$ 4,900				1		+		+-
	OFFICE BASICS INC	\$ 863		1		1		1	1	$\overline{}$
POXX17102817	PINE HILL PRINTING INC	\$ 740					PINE HILL PRINTING INC	Wht Fem	\$ 740	100.00%
POXX17108812		\$ 20,740								
	PRINTRONIX LLC	\$ 3,130								+
	PROTECTION ONE ALARM MONITORING, INC.	\$ 10,200			ļ	 	1	+	+	+
POXX17108507	PROTECTION ONE ALARM MONITORING, INC. RAPID PRINT & MARKETING INC.	\$ 3,377 \$ 10,800	 	-		 		+	+	+
	RAPID PRINT & MARKETING INC.	\$ 7,300	<u> </u>	1		 		+	+	+
	RICOH AMERICAS CORPORATION	\$ 16.843		1	1			+		+
	ROYAL MEDIA NETWORK INC	\$ 2,030		1				1		1
POXX17103654	SCOTLANDYARD SECURITY SERVICES, INC.	\$ 1,841	SCOTLANDYARD SECURITY SERVICES, INC.	Af Amer Male	\$ 1,841	100.00%				
POXX17112063		\$ 530								
POXX17103413		\$ 9,810			ļ		SOUTH JERSEY PAPER PRODUCTS	Wht Fem	\$ 9,810	
	SOUTH JERSEY PAPER PRODUCTS	\$ 9,810			ļ		SOUTH JERSEY PAPER PRODUCTS	Wht Fem	\$ 9,810	
	SOUTH JERSEY PAPER PRODUCTS SOUTH JERSEY PAPER PRODUCTS	\$ 1,275 \$ 840		-			SOUTH JERSEY PAPER PRODUCTS SOUTH JERSEY PAPER PRODUCTS	Wht Fem Wht Fem	\$ 1,275 \$ 840	
	SOUTH JERSEY PAPER PRODUCTS SOUTH JERSEY PAPER PRODUCTS	\$ 840	 	 	1	 	SOUTH JERSEY PAPER PRODUCTS SOUTH JERSEY PAPER PRODUCTS	Wht Fem Wht Fem	\$ 840 \$ 1,463	
POXX17106818 POXX17109654	SOUTH JERSEY PAPER PRODUCTS SOUTH JERSEY PAPER PRODUCTS	\$ 1,463 \$ 1,472	 	1	 	-	SOUTH JERSEY PAPER PRODUCTS SOUTH JERSEY PAPER PRODUCTS	Wht Fem	\$ 1,463	2 100.00%
	SOUTH JERSET PAPER PRODUCTS SOUTHAMPTON WINDOW CLEANING & JANITORIAL	\$ 30,000	İ	1		1		***************************************	1,7/2	100.0076
	STAPLES BUSINESS ADVANTAGE	\$ 2,500	İ					1	1	1
	STAPLES BUSINESS ADVANTAGE	\$ 792								
POXX17108927	STAPLES BUSINESS ADVANTAGE	\$ 1,000								
POXX17105076	SUM TOTAL SYSTEMS INC.	\$ 2,613								
	SUPREME JANITORIAL & MAINTENANCE COMPANY	\$ 2,398	SUPREME JANITORIAL & MAINTENANCE COMPANY	Af Amer Male	\$ 2,398	100.00%				
	T J EQUIPMENT TECHNICAL LIBRARY SERVICE	\$ 1,268 \$ 1,675		-				+	+	+
		\$ 1,675 \$ 720	 	 	1	 		+	+	+
									•	
POXX17104123								_		
POXX17104123 POXX17112091	TECHNICAL LIBRARY SERVICE TECHNICAL LIBRARY SERVICE ULINE SHIPPING SUPPLIES INC	\$ 2,894 \$ 2,220						+	-	+

	SMALL ORDER PURCHASES CONTRACT ACTIVITY FISCAL YEAR 2017											
			MBE				WBE					
CONTRACT#	COMPANY NAME	AMOUNT	NAME	RACE	\$	%	NAME	RACE	\$	%		
	UNIFORM GEAR INC	\$ 9,949					UNIFORM GEAR INC	Wht Fem	\$ 9,949	100.00%		
	UNITED STATES ROOFING CORP URSULA HOBSON FINE ART FRAMING, INC.	\$ 5,200 \$ 512										
	VILLAGE CATERING	\$ 28,495								+		
POXX17107743 \	VILLAGE CATERING	\$ 595										
	VILLAGE CATERING	\$ 2,906										
	LIBRARY, FREE	\$ 541,754			\$ 67,442	12.45%			\$ 137,692	25.42%		
. +	LICENSES & INSPECTIONS, DEPARTMENT OF							+	1	+		
	CLINTON D JAMES	\$ 16,170	CLINTON D JAMES	Af Amer Male	\$ 16,170	100.00%				1		
POXX17103361	INDUSTRIAL COMMERCIAL CLEANING	\$ 12,800	INDUSTRIAL COMMERCIAL CLEANING	Af Amer Male	\$ 12,800	100.00%						
POXX17105880	THE MCS GROUP, INC.	\$ 8,998					THE MCS GROUP, INC.	Wht Fem	\$ 8,998	100.00%		
	METROPOLITAN CONTRACT CARPETS INC AMERICAN UNIFORM SALES INC	\$ 12,795	AMERICAN UNIFORM SALES INC	Af Amer Male	£ 40,000	100.00%		+		+		
	TIME & PARKING CONTROLS LLC	\$ 7,500	AMERICAN UNIFORM SALES INC	At Amer Male	\$ 10,909	100.00%				+		
POXX17107876 T	TIME & PARKING CONTROLS LLC	\$ 1,350										
	KEYSTONE FLOOR PRODUCTS	\$ 12,928										
	KEYSTONE FLOOR PRODUCTS RIBBONS EXPRESS	\$ 24,781 \$ 860										
	WW GRAINGER INC	\$ 1,923						+	 	+		
POXX17112365 8	853 CORP	\$ 1,652						1	1	1		
POXX17113060 0	CHARLES GORDY	\$ 4,380										
<u></u>	LICENSES & INSPECTIONS, DEPARTMENT OF	\$ 123,046	<u> </u>		\$ 45,879	37.29%			\$ 8,998	7.31%		
	MANACING DIDECTORIS OFFICE							1		+		
POXX17111514	MANAGING DIRECTOR'S OFFICE WASHINGTON PROFESSIONAL SYSTEMS	\$ 27,129						+	1	+		
	ROBERT E LITTLE INC	\$ 8,527						1	1	$\overline{}$		
POXX17110092 F	RODIO TRACTOR SALES INCORPORATED	\$ 2,932						<u> </u>				
POXX17109029 H	HERTZ EQUIPMENT RENTAL	\$ 26,807	•									
POXX17111234 A		\$ 2,085										
POXX17111239 A	AMERICAN UNIFORM SALES INC	\$ 2,698	AMERICAN UNIFORM SALES INC	Asian Male	¢ 2.413	100.00%				+		
POXX17103040 /	AMERICHEM INTERNATIONAL	\$ 2,952	AWERTOAR ONE ONW SALES INC	Asiaii Wale	9 Z,413	100.007				1		
POXX17107296 E	BANDY COMPANY	\$ 9,409										
POXX17101432 F	BAY HEAD INVESTMENTS	\$ 15,000										
	BUCK'S HARDWARE INCORPORATED CONTRACTORS SERVICE	\$ 4,295 \$ 2,655								↓		
	DIANTONIOS CATERING	\$ 2,655						+	 	+		
POXX17102353	HAVIS-SHIELDS EQUIPMENT CORPORATION	\$ 16,113						1		+		
POXX17102303 H	HERTZ EQUIPMENT RENTAL	\$ 10,881										
	HERTZ EQUIPMENT RENTAL	\$ 26,807										
	HERTZ EQUIPMENT RENTAL INDEPENDENT HARDWARE INCORPORATED	\$ 26,807 \$ 1,951										
	KD ANALYTICAL, LLC	\$ 1,951						+	1	+		
POXX17102215	PINNACLE PEAK HOLDING CORP DBA SETCOM	\$ 9,250								†		
	PPI PHOTOGRAPHICS INC	\$ 19,759										
	RAMOS AND ASSOCIATES INCORPORATED		RAMOS AND ASSOCIATES INCORPORATED	Hisp Amer Mal	\$ 1,080	100.00%						
	ROBERT E LITTLE INC RODIO TRACTOR SALES INCORPORATED	\$ 8,527 \$ 2,932						-				
POXX17110092 F	SEVENTEENTH STREET PHOTO SUPPLY INC	\$ 4,488						-		+		
	SHOWCALL SECURITY SERVICES	\$ 5,915						1				
	SHOWCALL SECURITY SERVICES	\$ 7,000										
	TENTS FOR RENT LLC	\$ 2,161										
POXX17109612 U	U S FOAM INC UNITED RENTALS NORTH AMERICA INC	\$ 2,400 \$ 3,032						1	1	+		
POXX17102170	UNITED RENTALS NORTH AMERICA INC	\$ 2,320						1	1	+		
POXX17105261	XEROX CORPORATION	\$ 318										
	MANAGING DIRECTOR'S OFFICE	\$ 272,843	<u> </u>		\$ 3,493	1.28%			\$ -	0.00%		
	ANABIA OFFICE OF COMMUNITY FURDING							-				
	MAYOR'S OFFICE OF COMMUNITY EMPOWERMENT AND OPPORTUNITY (CEO) FACSIMILE COMMUNICATIONS INDUSTRIES, INC	\$ 1.018						+	1	+		
POXX17101645 F	VARIDESK LLC	\$ 1,018				—	UNIFORM GEAR INC	Wht Fem	\$ 2,500	43.68%		
1	MAYOR'S OFFICE OF COMMUNITY EMPOWERMENT AND OPPORTUNITY (CEO)	\$ 6,741			\$ -	0.00%			\$ 2,500	37.09%		
	<u> </u>											
	OFFICE OF INNOVATION & TECHNOLOGY		<u> </u>						1			
	RGB BUSINESS TECHNOLOGY SOLUTIONS	\$ 8,720					ļ	1	1	+		
POXX17110845 J POXX17106755 I	J.J. CACCHIO ENTERPRISES, INC.	\$ 2,367 \$ 14,089						1	1	+		
	CYCLOMEDIA TECHNOLOGY INC	\$ 5,856					CONTRACT CLEANERS SUPPLY INCORPORATED	Wht Fem	\$ 1,144	19.53%		
POXX17112194 (CHICAGO-SOFT, LTD.	\$ 8,437										
	CLEAR SOUND, INC.	\$ 1,830								\bot		
	911 RAPID RESPONSE	\$ 8,225 \$ 7,081						+	1	+		
POXX17101609 A	A T & T MOBILITY NATIONAL ACCOUNTS LLC ADVEN CAPITAL GROUP LLC DBA SERVICE IT D	\$ 7,081 \$ 26,918						1	1	+		
POXX17109566	AGILENT TECHNOLOGIES INC	\$ 22,988						1	1	1		
POXX17110901 A	AZIO CORPORATION	\$ 2,750										
POXX17103977	C I TECHNOLOGIES INC	\$ 28,050	<u> </u>						1			
	CANON SOLUTIONS AMERICA INC	\$ 13,404						1	!	+		
POXX17103105 C	CAST SOFTWARE, INC. CAVALIER TELEPHONE MID ATLANTIC LLC	\$ 1,675 \$ 12,570						+	1	+		
	CAVALIER TELEPHONE MID ATLANTIC ELC CHICAGO-SOFT, LTD.	\$ 12,570					<u> </u>	1	1	+		
									•	+		
POXX17112194 0	CLEAR SOUND, INC.	\$ 1,830							<u></u>			
POXX17112194 (POXX17109821 (POXX17107203 (CLEAR SOUND, INC. COMPUTER SCIENCES CORP	\$ 29,901								\pm		
POXX17112194 (CPOXX17109821 CPOXX17107203 CPOXX1710335 CPOXX1710335 CPOXX1710335 CPOXX1710335 CPOXX1710335 CPOXX1710335 CPOXX1710335 CPOXX1710335 CPOXX1710335 CPOXX1710335 CPOXX1710335 CPOXX1710335 CPOXX1710335 CPOXX1710335 CPOXX171035 CPOXX1	CLEAR SOUND, INC. COMPUTER SCIENCES CORP CONTROL MODULE INC.									=		

			SMALL ORDER PURCHASES CONTRACT FISCAL YEAR 2017	T ACTIVITY						
			MBE				WBE			
CONTRACT#	COMPANY NAME	AMOUNT	NAME	RACE	s	%	NAME	RACE	s	%
POXX17108962	DELL MARKETING LP	\$ 3,486	· · · · · · · · · · · · · · · · · · ·		Ť		******			
POXX17103495	DINO SOFTWARE CORP	\$ 18,355								
	EIS TECHNOLOGIES, INC. EN POINTE TECHNOLOGIES	\$ 19,845	EN POINTE TECHNOLOGIES	Asian Mal	\$ 10,957	100.00%				<u> </u>
	FISCHER INTERNATIONAL SYSTEMS CORP.	\$ 10,957 \$ 5.875	EN POINTE TECHNOLOGIES	Asian Mai	\$ 10,957	100.00%				\vdash
	HEWLETT PACKARD COMPANY	\$ 21.774								-
POXX17107439	HEWLETT PACKARD ENTERPRISE COMPANY	\$ 19,744								
POXX17106755	I I S GROUP LLC	\$ 14,089								
	INTERSKILL LEARNING INC	\$ 1,756				ļ				1
	J.J. CACCHIO ENTERPRISES, INC. J.J. CACCHIO ENTERPRISES INC.	\$ 2,367 \$ 2,460								-
	J.J. CACCHIO ENTERPRISES, INC.	\$ 6,507								1
	JACKS CAMERAS INC	\$ 1,009								
POXX17104041	KISTERS NORTH AMERICA	\$ 25,729								
POXX17108121	LINKO TECHNOLOGY INC	\$ 13,740								ļ
	MACKINNEY SYSTEMS INC MTS SOFTWARE SOLUTIONS	\$ 8,985				ļ				
		\$ 24,500 \$ 8,720								-
	ROCHESTER SOFTWARE ASSOCIATES INC	\$ 4,800								1
POXX17103372	SCAN OPTICS LLC	\$ 17,933			İ	1	SCAN OPTICS LLC	Wht Fem	\$ 17,933	100.00%
POXX17106812	SCHLEIG ELECTRIC INCORPORATED	\$ 7,400							, , ,	
POXX17110318	SHI INTERNATIONAL CORP	\$ 8,438	SHI INTERNATIONAL CORP	Asian Fem	\$ 8,438	100.00%				
POXX17107933		\$ 5,723			ļ			 	 	├
POXX17101306	VERTICAL SOLUTIONS-A R L NELSON & ASSOCS WASHINGTON PROFESSIONAL SYSTEMS	\$ 7,200 \$ 26,602			-	1		l	 	\vdash
	WASHINGTON PROFESSIONAL SYSTEMS WASHINGTON PROFESSIONAL SYSTEMS	\$ 26,602				1		l		\vdash
POXX17106253	WRIKE INC	\$ 6,964			1	1			1	
POXX17101566	BERKSHIRE SYSTEMS GROUP	\$ 13,152								
POXX17107577	TOKAY SOFTWARE	\$ 7,850								
		\$ 21,084				<u> </u>		ļ		
	EMITO TEGNITOLOGY ING	\$ 31,546 \$ 2,307				1				
	PREDICTIVE SOLUTIONS	\$ 2,307				1		1	1	+
POXX17112856	P C SPECIALISTS	\$ 10,000	P C SPECIALISTS	Asian Male	\$ 310	100.00%				-
	PAR 4 ELECTRIC CORP	\$ 5,308			* ***					
	INNOVATION DATA PROCESSING	\$ 2,858								
		\$ 2,448								
	LYTROD SOFTWARE INC	\$ 3,000								↓
POXX1/113624	VESTRA RESOURCES AAAA OFFICE & WAREHOUSE SURPL	\$ 2,100 \$ 2,040					AAAA OFFICE & WAREHOUSE SURPL	Wht Fem	\$ 2040	100.00%
POXX17113040	MANAN II C	\$ 22,800					AAAA OFFICE & WAREHOUSE SURFE	WIILFEIII	φ 2,040	100.00%
POXX17114568	PIPELINE ANALYTICS	\$ 7,400								
POXX17115198	BERKSHIRE SYSTEMS GROUP	\$ 4,992								
		\$ 10,048								
		\$ 18,721 \$ 1,080								↓
POXX17116789	SMART MOBILE SOFTWARE COMPUTER SCIENCES CORP	\$ 1,080								\vdash
POXX17117188		\$ 9,960								-
POXX17118261		\$ 4,587								
POXX17118754		\$ 7,250								
POXX17119044		\$ 25,500								
	TOKAY SOFTWARE	\$ 3,050								↓
POXX1/1198/4	ADVANCED SOFTWARE PRODUCTS CLEAR SOUND, INC.	\$ 15,306 \$ 5,946								
POXX17120209	INNOVYZE INC	\$ 30,750								
POXX17122837		\$ 2,381						i		
POXX17121041	17TH STREET PHOTO SUPPLY INC	\$ 73								
POXX17121047	17TH STREET PHOTO SUPPLY INC	\$ 2,453								
	LINKO TECHNOLOGY INC	\$ 15,340				 		 	 	++
POXX17122611	OFFICE OF INNOVATION & TECHNOLOGY	\$ 32,000 \$ 915,949			\$ 19,705	2.15%		l	\$ 21.117	2.31%
		\$ 24,972			13,705	2.13/0		1	21,117	2.31/6
	OFFICE OF INNOVATION & TECHNOLOGY	\$ 890,977			\$ 19,705	2.21%		l	\$ 21,117	2.37%
		,,			12,100					
	OFFICE OF HOMELESS SERVICES									
	CDW GOVERNMENT INC	\$ 7,542	·							
POXX17105574	KRONOS INCORPORATED	\$ 3,440					LEGO DIGETRIDI ITODO	140.5		400.05
POXX17107804 POXX17107788	JESS DISTRIBUTORS	\$ 7,600 \$ 1,272			 	 	JESS DISTRIBUTORS	Wht Fem	\$ 7,600	100.00%
POXX17107788		\$ 1,272 \$ 7,140			1	 		 		\vdash
		\$ 26,994			\$ -	0.00%		l	\$ 7,600	28.15%
		,,						i	,,,,,,,	
	PARKS & RECREATION									
POXX17107712	AMERICAN ARBORIST SUPPLIES	\$ 21,988								
			AMERICAN UNIFORM SALES INC	Asian Mal	\$ 4,810	100.00%		140.5		400.000
	ATLAS FLASHER & SUPPLY COMPANY, INC.	\$ 2,488				 	ATLAS FLASHER & SUPPLY COMPANY, INC.	Wht Fem	\$ 2,488	100.00%
	BELFOR USA GROUP, INC. BLICK ART MATERIALS LLC	\$ 20,210 \$ 8,105				 		l	 	+-+
POXX17111870	CIRCUS TIME A & E	\$ 11,255			†	1		l	l	†
	COLONIAL HARDWARE CORPORATION	\$ 1,033			Ì			i		1
POXX17109159	CONSHOHOCKEN STEEL PRODUCTS INC	\$ 1,444								
	CONTRACT CLEANERS SUPPLY INCORPORATED	\$ 1,099					CONTRACT CLEANERS SUPPLY INCORPORATED	Wht Fem	\$ 1,099	100.00%
POXX17111245	CONTRACTORS SERVICE FACILITY WIZARD SOFTWARE	\$ 2,220			ļ			 	 	├
	FACILITY WIZARD SOFTWARE FOCUS ON TRAINING USA LLC	\$ 17,275 \$ 750			1	1		 	 	
POXX17101226	FOODARAMA CATERERS	\$ 18,673			1	1		1	l	\vdash
POXX17107322		\$ 21,356			İ					

	SMALL ORDER PURCHASES CONTRACT ACTIVITY FISCAL YEAR 2017										
			MBE				WBE				
CONTRACT#	COMPANY NAME	AMOUNT	NAME	RACE	S	%	NAME	RACE	s	%	
POXX17110219	GEORGE DIDDEN GREENHOUSES INC	\$ 3,694									
	HARMONY HILL NURSERY LLC	\$ 1,570									
	INTERLINE BRANDS INC	\$ 10,337									
	IPM LABORATORIES INC.	\$ 2,886								—	
POXX17105022	LEHIGH VALLEY SAFETY SUPPLY CO INC	\$ 5,000								-	
	MERION ART & REPRO CENTER	\$ 7,188								-	
	PENNINGTON SEED INC RMS JANITORIAL SERVICES, LLC	\$ 13,550 \$ 6,480								+	
	RODIO TRACTOR SALES INCORPORATED	\$ 2,932								+	
	S & S WORLWIDE INC	\$ 15,699								+	
	SECHLER SUGAR SHACK LLC	\$ 3,307								-	
POXX17110673	SOUTH JERSEY PAPER PRODUCTS	\$ 20,438					SOUTH JERSEY PAPER PRODUCTS	Wht Fem	\$ 20.438	100.009	
	SP PLUS CORPORATION	\$ 26,608									
	TANNER OF PENNSYLVANIA INC	\$ 28.034								1	
	TANNER OF PENNSYLVANIA INC	\$ 2,530									
POXX17106928	THE SCHUYLKILL CTR FOR ENVIR. EDUCATION	\$ 1,656									
POXX17109206	ULINE SHIPPING SUPPLIES INC	\$ 1,380									
	PARKS & RECREATION	\$ 285,995			\$ 4,810	1.68%			\$ 24,024	8.40%	
	POLICE										
	3SI SECURITY SYSTEMS	\$ 612						ļ			
	3SI SECURITY SYSTEMS	\$ 2,610							ļ	↓	
	3SI SECURITY SYSTEMS	\$ 9,744						 	 	₩	
	3SI SECURITY SYSTEMS 853 CORPORATION	\$ 1,515 \$ 749					 	 	 	+	
	AAAA OFFICE & WAREHOUSE SURPLUS INC	\$ 749 \$ 777					AAAA OFFICE & WAREHOUSE SURPLUS INC	Wht Fem	¢ 777	100.00	
POXX17110619	ACADEMY HARDWARE INC	\$ 784					AAAA OI FIGE & WAREHOUSE SURPLUS ING	vviit Fem	w ///	100.00	
	AIRPOWER INTERNATIONAL INCORPORATED	\$ 1,708				—	 	t	 	+	
	AMERICAN DIVING SUPPLY LLC	\$ 14,147						1	l	†	
	AMERICAN DIVING SUPPLY LLC	\$ 8,769						1	l	†	
	AMERICAN UNIFORM SALES INC		AMERICAN UNIFORM SALES INC	Af Amer Male	\$ 2,413	100.00%		İ	ĺ	1	
POXX17107749	AMERICAN UNIFORM SALES INC	\$ 8,034	AMERICAN UNIFORM SALES INC	Af Amer Male	\$ 8.034	100.00%					
POXX17112160	AMERICAN UNIFORM SALES INC	\$ 10,291	AMERICAN UNIFORM SALES INC	Af Amer Male	\$ 10,291	100.00%					
POXX17112267	AMERICAN UNIFORM SALES INC	\$ 11,654	AMERICAN UNIFORM SALES INC	Af Amer Male	\$ 11,654	100.00%					
	AMERICAN UNIFORM SALES INC		AMERICAN UNIFORM SALES INC	Af Amer Male	\$ 927	100.00%					
	AMERICHEM INTERNATIONAL	\$ 8,925									
POXX17110707	AMERICHEM INTERNATIONAL	\$ 1,569									
	ATLANTIC TACTICAL INC.	\$ 13,415									
POXX17104617	ATLANTIC TACTICAL INC.	\$ 6,756									
	ATLANTIC TACTICAL INC.	\$ 3,407								-	
	ATLANTIC TACTICAL INC.	\$ 4,898 \$ 23,875								+	
	ATLANTIC TACTICAL INC. ATLANTIC TACTICAL INC.									+	
	ATLANTIC TACTICAL INC.	\$ 3,519 \$ 15,306								+	
POXX17107730	ATLANTIC TACTICAL INC.	\$ 758								+	
	ATLANTIC TACTICAL INC.	\$ 22,153								+	
	ATLANTIC TACTICAL INC.	\$ 4,693								†	
POXX17113045	ATLANTIC TACTICAL INC.	\$ 4,693									
POXX17113617	ATLANTIC TACTICAL INC.	\$ 2,771								1	
POXX17115193	ATLANTIC TACTICAL INC.	\$ 12,198									
POXX17116992	BANDY CO	\$ 26,481									
POXX17122109	BANDY CO	\$ 1,369									
POXX17122112		\$ 1,244									
	AZIO CORPORATION	\$ 2,750									
	BERNSTEIN OFFICE MACHINE INC	\$ 9,780						!	ļ	₩	
POXX17119201	BERNSTEIN OFFICE MACHINE INC	\$ 9,780					 	 	 	+	
	BIOPLASTICS CYCLERTEST INC BIOPLASTICS CYCLERTEST INC	\$ 2,730 \$ 1.820					 	 	 	+	
	BIOPLASTICS CYCLERTEST INC BRITTON INDUSTRIES INC	\$ 1,820 \$ 12,100					 	 	 	+	
	CEN MED ENTERPRISES	\$ 12,100				—	 	t	 	+	
	CONTRACT CLEANERS SUPPLY INCORPORATED	\$ 1,418					CONTRACT CLEANERS SUPPLY INCORPORATED	Wht Fem	\$ 1.144	100.009	
POXX17109881	CONTRACT CLEANERS SUPPLY INCORPORATED	\$ 1,144					CONTRACT CLEANERS SUPPLY INCORPORATED	Wht Fem		100.00	
POXX17103546	DAVIS PACKAGING & PRINTING SERVICES	\$ 9,612	DAVIS PACKAGING & PRINTING SERVICES	Af Amer Male	\$ 9,612	100.00%			1		
POXX17101470	DE SANDRE BROS CO INC	\$ 31,998									
POXX17101487	DE SANDRE BROS CO INC	\$ 31,850									
POXX17101716	DORON PRECISION SYSTEMS INCORPORATED	\$ 13,520									
	DVL PRINTCOMMUNICATIONS INC	\$ 2,528									
POXX17103494	ELISHA WEBB & SON COMPANY	\$ 1,721						1		1	
	ELISHA WEBB & SON COMPANY	\$ 5,111						ļ	ļ	₩	
	ELISHA WEBB & SON COMPANY	\$ 18,706						ļ		 	
	BERBEN INSIGNIA	\$ 2,157						!	 	+	
	BERBEN INSIGNIA	\$ 3,750 \$ 4,500					 	 	 	+	
	ENTENMANN ROVIN COMPANY ENV SERVICES INC	\$ 4,500 \$ 28,447					 	 	 	+	
POYY17102440	ENV SERVICES INC ENV SERVICES INC	\$ 28,447 \$ 4,400					 	1	 	+	
POXX17102440	F W DUTTON INC	\$ 4,400				—	 	t	 	+	
	FOSTER & FREEMAN USA INC	\$ 3,769					 	l	l	+	
	FRANEK TECHNOLOGIES INC	\$ 3,966						1	1	1 	
	FULL SPECTRUM ANALYTICS INC	\$ 2,400						1	1	1	
POXX17102266	GUTH LABORATORIES INCORPORATED	\$ 5,400						ì		 	
POXX17101258	HENRY B HOOVER INC	\$ 5,760						ì		†	
POXX17103812	HENRY B HOOVER INC	\$ 2,370						İ			
	HOLTZBERG COMMUNICATIONS INC	\$ 18,094							i		
POXX17115970								1		T	
POXX17115970 POXX17112581	IKEYLTD	\$ 4,096									
POXX17115970 POXX17112581 POXX17109216	IKEY LTD KRATOS PUBLIC SAFETY & SECURITY SOLUTION	\$ 4,850									
POXX17115970 POXX17112581 POXX17109216 POXX17122111	IKEYLTD										

	SMALL ORDER PURCHASES CONTRACT ACTIVITY FISCAL YEAR 2017										
-		1	MBE				WBE				
CONTRACT#	COMPANY NAME	AMOUNT	NAME	RACE	١ ،	%	NAME	RACE	١ ،	%	
	LIFE TECHNOLOGIES CORP	\$ 31,948	TITATIE.	10.02	·	,,,	TO MILE	TUTOL	i i	/*	
	LIFE TECHNOLOGIES CORP	\$ 21,386									
	LORDS INTERNATIONAL INC	\$ 26,682									
	M VAC SYSTEMS INC	\$ 4,386									
	MAILFINANCE INC	\$ 5,896									
POXX17102454	MCCONNELL GROUP INC	\$ 26,788									
POXX17111737	MCCONNELL GROUP INC MCCONNELL GROUP INC	\$ 3,895 \$ 208							ļ		
	METTLER TOLEDO LLC	\$ 7.197						1	1	1	
	MICROGRAPHIC COMPUTER SERVICES INC	\$ 3,300							1		
	MOULTON LADDER AND SCAFFOLD COMPANY LLC	\$ 3,270									
POXX17101452	NORITSU AMERICA CORP	\$ 4,715									
POXX17102369		\$ 6,050									
	PPI PHOTOGRAPHICS INC	\$ 10,066									
	PPI PHOTOGRAPHICS INC	\$ 2,370									
	PAPER MART INCORPORATED	\$ 2,140									
POXX17107413	PERKINELMER HEALTH SCIENCES INC	\$ 11,107									
	PRIOR NAMI BUSINESS SYSTEMS PRIOR NAMI BUSINESS SYSTEMS	\$ 8,890 \$ 8,890						-	1		
POXX17116732 POXX17109429		\$ 18.822							1		
POXX17109429 POXX17117395		\$ 18,822 \$ 9,064		l	l	-		1	1	 	
	RAY ALLEN MANUFACTURING LLC	\$ 1,580						I	t	t	
	RAY ALLEN MANUFACTURING LLC	\$ 2,172						1	1	1	
	R EM SYSTEMS INCORPORATED	\$ 785						İ	i e	1	
POXX17101675	RES-KEM LLC	\$ 24,218									
	RGB BUSINESS TECHNOLOGY SOLUTIONS	\$ 799									
POXX17118491	ROBERT E LITTLE INC	\$ 1,990									
POXX17116414	SAFEWARE INC	\$ 3,576									
POXX17118862		\$ 1,921						<u> </u>	ļ		
POXX17121989		\$ 1,019 \$ 1,149						ļ	ļ	<u> </u>	
	SEVENTEENTH STREET PHOTO SUPPLY INC	\$ 1,149 \$ 27,175									
	SIEMENS INDUSTRY INC						COUTH IFFORTY BARES PROBLICTO	140.5		400.000/	
POXX17114818	SOUTH JERSEY PAPER PRODUCTS	\$ 6,540					SOUTH JERSEY PAPER PRODUCTS	Wht Fem	\$ 6,540	100.00%	
POXX17106835	SOUTH JERSEY PAPER PRODUCTS SOUTH JERSEY PAPER PRODUCTS	\$ 6,540 \$ 13.548					SOUTH JERSEY PAPER PRODUCTS SOUTH JERSEY PAPER PRODUCTS	Wht Fem Wht Fem	\$ 6,540 \$ 13.548		
	STERIS CORPORATION	\$ 13,546					SOUTH JERSET PAPER PRODUCTS	wntrem	a 13,546	100.00%	
	STORAGE CONCEPTS INCORPORATED	\$ 8,208						1	1	1	
	SUPPLY SAVER CORPORATION	\$ 2,385							1		
POXX17118850	TAMIS CORP	\$ 5,340									
	TRI TECH FORENSICS INC	\$ 9,794									
	UNIFORM GEAR INC	\$ 2,500					UNIFORM GEAR INC	Wht Fem	\$ 2,500	100.00%	
POXX17108081	VIBRA CON INC	\$ 1,575									
POXX17120657		\$ 7,814									
POXX17121206	WEBBCAM LLC	\$ 7,980									
POXX17106183	WITMER PUBLIC SAFETY GROUP INC	\$ 15,591							ļ		
	POLICE	\$ 903,678			\$ 42,931	4.75%			\$ 32,467	3.59%	
								+	7	0.007	
D010/47404000	PRISONS	A 40.400									
POXX17101023	ACADEMY HARDWARE INC	\$ 19,468	AMEDICAN UNICODA CALECTAS	Asian Mal	6 000	400,000					
POXX17101023 POXX17101404	ACADEMY HARDWARE INC AMERICAN UNIFORM SALES INC	\$ 6,683	AMERICAN UNIFORM SALES INC	Asian Mal		100.00%					
POXX17101023 POXX17101404 POXX17104206	ACADEMY HARDWARE INC AMERICAN UNIFORM SALES INC AMERICAN UNIFORM SALES INC	\$ 6,683 \$ 3,829	AMERICAN UNIFORM SALES INC	Asian Mal	\$ 3,829	100.00%					
POXX17101023 POXX17101404 POXX17104206 POXX17105036	ACADEMY HARDWARE INC AMERICAN UNIFORM SALES INC AMERICAN UNIFORM SALES INC AMERICAN UNIFORM SALES INC	\$ 6,683 \$ 3,829 \$ 8,055			\$ 3,829						
POXX17101023 POXX17101404 POXX17104206 POXX17105036 POXX17103720	ACADEMY HARDWARE INC AMERICAN UNIFORM SALES INC AMERICAN UNIFORM SALES INC AMERICAN UNIFORM SALES INC AMERICAN UNIFORM SALES INC AMERICAN UNIFORM SALES INC	\$ 6,683 \$ 3,829 \$ 8,055 \$ 999	AMERICAN UNIFORM SALES INC	Asian Mal	\$ 3,829	100.00%					
POXX17101023 POXX17101404 POXX17104206 POXX17105036 POXX17103720 POXX17103398	ACADEMY HARDWARE INC AMERICAN UNIFORM SALES INC AMERICAN UNIFORM SALES INC AMERICAN UNIFORM SALES INC	\$ 6,683 \$ 3,829 \$ 8,055	AMERICAN UNIFORM SALES INC	Asian Mal	\$ 3,829	100.00%					
POXX17101023 POXX17101404 POXX17104206 POXX17103720 POXX17103398 POXX17103398 POXX17103896 POXX17103922	ACADEMY HARDWARE INC AMERICAN UNIFORM SALES INC AMERICAN UNIFORM SALES INC AMERICAN UNIFORM SALES INC AMERICAN UNIFORM SALES INC AMERISAN LIC ATLANTIC TACTICAL INC. ATLANTIC TACTICAL INC. ATLANTIC TACTICAL INC. ATLANTIC TACTICAL INC.	\$ 6,683 \$ 3,829 \$ 8,055 \$ 999 \$ 6,527 \$ 1,887 \$ 8,645	AMERICAN UNIFORM SALES INC	Asian Mal	\$ 3,829	100.00%					
POXX17101023 POXX17101404 POXX17104206 POXX17105036 POXX17103720 POXX17103398 POXX17103398 POXX17103922 POXX17107478	ACADEMY HARDWARE INC AMERICAN UNIFORM SALES INC AMERICAN UNIFORM SALES INC AMERICAN UNIFORM SALES INC AMERICAN UNIFORM SALES INC AMERICAN UNIFORM SALES INC AMERICAN LIC ATLANTIC TACTICAL INC. ATLANTIC TACTICAL INC. ATLANTIC TACTICAL INC. ATLANTIC TACTICAL INC. ATLANTIC TACTICAL INC.	\$ 6,683 \$ 3,829 \$ 8,055 \$ 999 \$ 6,527 \$ 1,887 \$ 8,645 \$ 2,585	AMERICAN UNIFORM SALES INC	Asian Mal	\$ 3,829	100.00%					
POXX17101023 POXX17101404 POXX17104206 POXX17105036 POXX17103720 POXX17103398 POXX17103896 POXX17103896 POXX17107478 POXX17107478 POXX17111178	ACADEMY HARDWARE INC AMERICAN UNIFORM SALES INC AMERICAN UNIFORM SALES INC AMERICAN UNIFORM SALES INC AMERICAN UNIFORM SALES INC AMERICAN LIC ATLANTIC TACTICAL INC. ATLANTIC TACTICAL INC. ATLANTIC TACTICAL INC. ATLANTIC TACTICAL INC. BANDY COMPANY	\$ 6,683 \$ 3,829 \$ 8,055 \$ 999 \$ 6,527 \$ 1,887 \$ 8,645 \$ 2,585 \$ 1,074	AMERICAN UNIFORM SALES INC	Asian Mal	\$ 3,829	100.00%					
POXX17101023 POXX17101404 POXX17104206 POXX17105036 POXX17103720 POXX17103398 POXX17103922 POXX17107478 POXX171017478 POXX171017478 POXX171017478	ACADEMY HARDWARE INC AMERICAN UNIFORM SALES INC AMERICAN UNIFORM SALES INC AMERICAN UNIFORM SALES INC AMERICAN UNIFORM SALES INC AMERISAN LLC ATLANTIC TACTICAL INC. ATLANTIC TACTICAL INC. ATLANTIC TACTICAL INC. ATLANTIC TACTICAL INC. BANDY COMPANY BOD BARKER COMPANY INCORPORATED	\$ 6,683 \$ 3,829 \$ 8,055 \$ 999 \$ 6,527 \$ 1,887 \$ 8,645 \$ 2,585 \$ 1,074 \$ 24,048	AMERICAN UNIFORM SALES INC	Asian Mal	\$ 3,829	100.00%					
POXX17101023 POXX17101404 POXX17104206 POXX17105036 POXX17105036 POXX17103398 POXX17103398 POXX17103896 POXX17103896 POXX17111178 POXX17111178 POXX17111178 POXX17114178	ACADEMY HARDWARE INC AMERICAN UNIFORM SALES INC AMERICAN UNIFORM SALES INC AMERICAN UNIFORM SALES INC AMERICAN UNIFORM SALES INC AMERISAN LLC C ATLANTIC TACTICAL INC. ATLANTIC TACTICAL INC. ATLANTIC TACTICAL INC. BATLANTIC TACTICAL INC. BATLANTIC TACTICAL INC. BANDY COMPANY BOB BARKER COMPANY INCORPORATED BRUNSWICK CORPORATION	\$ 6,683 \$ 3,829 \$ 8,055 \$ 999 \$ 6,527 \$ 1,887 \$ 2,585 \$ 1,074 \$ 24,048 \$ 9,099	AMERICAN UNIFORM SALES INC	Asian Mal	\$ 3,829	100.00%					
POXX17101023 POXX17101404 POXX17104206 POXX1710336 POXX1710338 POXX17103398 POXX17103398 POXX1710347 POXX1710357 POXX1710357 POXX1710357 POXX17105873 POXX17105873 POXX17105873 POXX17108686	ACADEMY HARDWARE INC AMERICAN UNIFORM SALES INC AMERICAN UNIFORM SALES INC AMERICAN UNIFORM SALES INC AMERICAN UNIFORM SALES INC AMERISAN LLC ATLANTIC TACTICAL INC. ATLANTIC TACTICAL INC. ATLANTIC TACTICAL INC. ATLANTIC TACTICAL INC. BANDY COMPANY BOB BARKER COMPANY INCORPORATED BRUNSWICK CORPORATION COLONIAL ELECTRICAL SUPPLY	\$ 6,683 \$ 3,829 \$ 8,055 \$ 999 \$ 6,527 \$ 1,887 \$ 8,645 \$ 2,585 \$ 1,074 \$ 24,048 \$ 9,099 \$ 976	AMERICAN UNIFORM SALES INC	Asian Mal	\$ 3,829	100.00%					
POXX17101023 POXX17101404 POXX17104206 POXX17105036 POXX17103702 POXX17103398 POXX17103398 POXX17103922 POXX17107478 POXX171107478 POXX171105873 POXX171105873 POXX17107478 POXX17107478 POXX17107478	ACADEMY HARDWARE INC AMERICAN UNIFORM SALES INC AMERICAN UNIFORM SALES INC AMERICAN UNIFORM SALES INC AMERICAN UNIFORM SALES INC AMERICAN UNIFORM SALES INC AMERICAN UNIFORM SALES INC ATLANITIC TACTICAL INC. ATLANITIC TACTICAL INC. ATLANITIC TACTICAL INC. BANDY COMPANY BOB BARKER COMPANY INCORPORATED BRUNSWIGK CORPORATION COLONIA ELECTRICAL SUPPLY	\$ 6,683 \$ 3,829 \$ 8,055 \$ 999 \$ 6,527 \$ 1,887 \$ 8,645 \$ 2,585 \$ 1,074 \$ 24,048 \$ 9,099 \$ 9,76 \$ 6,445	AMERICAN UNIFORM SALES INC	Asian Mal	\$ 3,829	100.00%					
POXX17101023 POXX17101404 POXX17104206 POXX17105036 POXX17103720 POXX17103398 POXX17103398 POXX17103992 POXX17103478 POXX17103478 POXX17105873 POXX17105873 POXX17105873 POXX17106866 POXX17106866 POXX1710798	ACADEMY HARDWARE INC AMERICAN UNIFORM SALES INC AMERICAN UNIFORM SALES INC AMERICAN UNIFORM SALES INC AMERICAN UNIFORM SALES INC AMERICAN UNIFORM SALES INC AMERISAN LLC ATLANTIC TACTICAL INC. ATLANTIC TACTICAL INC. ATLANTIC TACTICAL INC. ATLANTIC TACTICAL INC. BANDY COMPANY BOB BARKER COMPANY INCORPORATED BRUNSWICK CORPORATION COLONIAL ELECTRICAL SUPPLY COONEY BROTHERS INCORPORATED D L ELECTROMICS INCORPORATED	\$ 6,683 \$ 3,829 \$ 8,055 \$ 999 \$ 6,527 \$ 1,887 \$ 8,645 \$ 2,585 \$ 1,074 \$ 24,048 \$ 9,099 \$ 976 \$ 6,445 \$ 1,590	AMERICAN UNIFORM SALES INC	Asian Mal	\$ 3,829	100.00%					
POXX17101023 POXX17101040 POXX17101406 POXX17104206 POXX17103720 POXX17103720 POXX17103892 POXX17103892 POXX17103892 POXX17103873 POXX17103878 POXX17103888 POXX1710798 POXX1710798 POXX17108789 POXX17108792	ACADEMY HARDWARE INC AMERICAN UNIFORM SALES INC AMERICAN UNIFORM SALES INC AMERICAN UNIFORM SALES INC AMERICAN UNIFORM SALES INC AMERICAN UNIFORM SALES INC AMERICAN UNIFORM SALES INC ATLANTIC TACTICAL INC. ATLANTIC TACTICAL INC. ATLANTIC TACTICAL INC. ATLANTIC TACTICAL INC. BANDY COMPANY BOB BARKER COMPANY INCORPORATED BRUNSWICK CORPORATION COLONIAL ELECTRICAL SUPPLY COONEY BROTHERS INCORPORATED D L ELECTRONICS INCORPORATED D L ELECTRONICS INCORPORATED GARYS PERBNIALS LUC	\$ 6,683 \$ 3,829 \$ 8,055 \$ 999 \$ 6,527 \$ 1,887 \$ 8,645 \$ 2,585 \$ 1,074 \$ 24,048 \$ 9,099 \$ 9,76 \$ 6,445 \$ 1,590 \$ 3,498	AMERICAN UNIFORM SALES INC	Asian Mal	\$ 3,829	100.00%					
POXX17101020 POXX17101020 POXX17104206 POXX17104206 POXX1710572 POXX17103720 POXX17103398 POXX17103896 POXX17103896 POXX17103896 POXX17106886 POXX17106795 POXX17106795 POXX17106795 POXX17106795 POXX17106795	ACADEMY HARDWARE INC AMERICAN UNIFORM SALES INC AMERICAN UNIFORM SALES INC AMERICAN UNIFORM SALES INC AMERICAN UNIFORM SALES INC AMERICAN UNIFORM SALES INC AMERISAN LLC ATLANTIC TACTICAL INC. ATLANTIC TACTICAL INC. ATLANTIC TACTICAL INC. ATLANTIC TACTICAL INC. BANDY COMPANY BOB BARKER COMPANY INCORPORATED BRUNSWICK CORPORATION COLONIAL ELECTRICAL SUPPLY COONEY BROTHERS INCORPORATED D L ELECTROMICS INCORPORATED	\$ 6,683 \$ 3,829 \$ 8,055 \$ 999 \$ 6,527 \$ 1,887 \$ 8,645 \$ 2,585 \$ 1,074 \$ 24,048 \$ 9,099 \$ 976 \$ 6,445 \$ 1,590	AMERICAN UNIFORM SALES INC	Asian Mal	\$ 3,829	100.00%					
POXX17101023 POXX17101404 POXX17101404 POXX1710406 POXX1710406 POXX17105036 POXX17105036 POXX17105036 POXX17105036 POXX17105036 POXX17105036 POXX17105036 POXX17103046 POXX17106873 POXX17106795 POXX17106796 POXX17106796 POXX17106796 POXX17107001 POXX17107001 POXX171107001 POXX171107001 POXX171107001 POXX171107001 POXX171107001	ACADEMY HARDWARE INC AMERICAN UNIFORM SALES INC AMERICAN UNIFORM SALES INC AMERICAN UNIFORM SALES INC AMERICAN UNIFORM SALES INC AMERISAN LLC ATLANTIC TACTICAL INC. ATLANTIC TACTICAL INC. ATLANTIC TACTICAL INC. ATLANTIC TACTICAL INC. ATLANTIC TACTICAL INC. ATLANTIC TACTICAL INC. BANDY COMPANY BOB BARKER COMPANY INCORPORATED BRUNSWICK CORPORATION COLONIAL ELECTRICAL SUPPLY COONEY BROTHERS INCORPORATED D LELECTROINGS INCORPORATED D LELECTROINGS INCORPORATED GARYS PERENNIALS LLC GENERAL ASPHALT PAVING CO OF PHILADELPHI GENERAL ASPHALT PAVING CO OF PHILADELPHI GENERAL ASPHALT PAVING CO OF PHILADELPHI GENERAL ASPHALT PAVING CO OF PHILADELPHI GENERAL ASPHALT PAVING CO OF PHILADELPHI GENERAL ASPHALT PAVING CO OF PHILADELPHI	\$ 6,683 \$ 3,829 \$ 8,055 \$ 999 \$ 6,527 \$ 1,887 \$ 2,585 \$ 1,074 \$ 24,048 \$ 9,099 \$ 6,445 \$ 1,590 \$ 3,498 \$ 9,025 \$ 3,756 \$ 9,025 \$ 3,756	AMERICAN UNIFORM SALES INC	Asian Mal	\$ 3,829	100.00%					
POXXT/101024 POXXT/1010404 POXXT/1010404 POXXT/1010508 POXXT/1030720 POXXT/1030896 POXXT/1030896 POXXT/1030896 POXXT/1030896 POXXT/1030897 POXXT/1030896 POXXT/1030896 POXXT/1030898 POXXT/110308 POXXT/1103	ACADEMY HARDWARE INC AMERICAN UNIFORM SALES INC AMERICAN UNIFORM SALES INC AMERICAN UNIFORM SALES INC AMERICAN UNIFORM SALES INC AMERICAN UNIFORM SALES INC AMERICAN UNIFORM SALES INC ATLANTIC TACTICAL INC. ATLANTIC TACTICAL INC. ATLANTIC TACTICAL INC. BANDY COMPANY BOB BARKER COMPANY INCORPORATED BRUNSWICK CORPORATION COLONIAL ELECTRICAL SUPPLY COONEY BROTHERS INCORPORATED D L ELECTROLICS INCORPORATED D ARYS PERENNIALS LLC GENERAL ASPHALT PAVING CO OF PHILADELPHI GENERAL ASPHALT PAVING CO OF PHILADELPHI GRAYBAR ELECTRIC COMPANY INCORPORATED D GRAYBAR ELECTRIC COMPANY INCORPORATED GRAYBAR ELECTRIC COMPANY INCORPORATED D GRAYBAR ELECTRIC COMPANY INCORPORATED D GRAYBAR ELECTRIC COMPANY INCORPORATED D HARDS STATEMENT OF THE SALES INCORPORATED D HARDS STATEMENT OF	\$ 6,683 \$ 3,829 \$ 8,055 \$ 999 \$ 6,527 \$ 1,887 \$ 8,645 \$ 2,585 \$ 1,074 \$ 24,048 \$ 9,095 \$ 1,590 \$ 1,590 \$ 1,590 \$ 1,590 \$ 1,951 \$ 1,951 \$ 1,951	AMERICAN UNIFORM SALES INC	Asian Mal	\$ 3,829	100.00%					
POXXT/101023 POXXT/101404 POXXT/101404 POXXT/101404 POXXT/101406 POXXT/105038 POXXT/105729 POXXT/105729 POXXT/105729 POXXT/105729 POXXT/105729 POXXT/105673 POXXT/105673 POXXT/105769 POXXT/10576 POXXT/105767 POXXT/105767 POXXT/105767 POXXT/105767 POXXT/10576 POXXT/105767 POXXT/105767 POXXT/105767 POXXT/110576 POXXT/1	ACADEMY HARDWARE INC AMERICAN UNIFORM SALES INC AMERICAN UNIFORM SALES INC AMERICAN UNIFORM SALES INC AMERICAN UNIFORM SALES INC AMERISAN LLC ATLANTIC TACTICAL INC. ATLANTIC TACTICAL INC. ATLANTIC TACTICAL INC. ATLANTIC TACTICAL INC. ATLANTIC TACTICAL INC. ATLANTIC TACTICAL INC. BANDY COMPANY BOB BARNER COMPANY INCORPORATED BRUNSWICK CORPORATION COLONIAL ELECTRICAL SUPPLY COONEY BROTHERS INCORPORATED D LELECTRONICS INCORPORATED GARYS PERENNIALS LLC GENERAL ASPHALT PAVING CO OF PHILADELPHI GENERAL ASPHALT PAVING CO OF PHILAD	\$ 6,683 \$ 3,829 \$ 8,055 \$ 999 \$ 6,527 \$ 1,887 \$ 2,585 \$ 2,585 \$ 2,585 \$ 24,048 \$ 9,099 \$ 6,445 \$ 1,590 \$ 3,498 \$ 9,025 \$ 3,756 \$ 1,951 \$ 1,951 \$ 5,999	AMERICAN UNIFORM SALES INC	Asian Mal	\$ 3,829	100.00%					
POXXT/101024 POXXT/101040 POXXT/101040 POXXT/101040 POXXT/1010508 POXXT/10398 POXXT/10398 POXXT/103989 POXXT/103989 POXXT/103989 POXXT/103989 POXXT/103989 POXXT/103989 POXXT/103989 POXXT/103989 POXXT/103989 POXXT/103989 POXXT/103989 POXXT/103989 POXXT/10398 POXXT/10398 POXXT/103799 POXXT/10	ACADEMY HARDWARE INC AMERICAN UNIFORM SALES INC AMERICAN UNIFORM SALES INC AMERICAN UNIFORM SALES INC AMERICAN UNIFORM SALES INC AMERICAN UNIFORM SALES INC AMERISAN LLC ATLANTIC TACTICAL INC. ATLANTIC TACTICAL INC. ATLANTIC TACTICAL INC. ATLANTIC TACTICAL INC. BANDY COMPANY BOB BARKER COMPANY INCORPORATED BRUNSWICK CORPORATION COLONIAL ELECTRICAL SUPPLY COONEY BROTHERS INCORPORATED D LE ELECTRONICS INCORPORATED D LE ELECTRONICS INCORPORATED CARYS PERENNIALS LLC GENERAL ASPHALT PAVING CO OF PHILADELPHI GENERAL ASPHALT PAVING CO OF PHILADELPHI GRAYBAR ELECTRIC COMPANY INCORPORATED D HARDS SYSTEMS LLC DBA WHOOSTER HOR SYSTEMS LLC DBA WHOOSTER JONES METAL PRODUCTS CO	\$ 6,683 \$ 3,829 \$ 8,055 \$ 999 \$ 6,527 \$ 1,887 \$ 2,585 \$ 2,585 \$ 24,048 \$ 9,099 \$ 976 \$ 6,445 \$ 1,570 \$ 1,951 \$ 1,950 \$ 1,951 \$ 1,950 \$ 1,951 \$ 1,950 \$ 1,951 \$ 1,950 \$ 1,951 \$ 1,950 \$ 1,951 \$ 1,950 \$ 1,951 \$ 1,950 \$ 1,951 \$	AMERICAN UNIFORM SALES INC	Asian Mal	\$ 3,829	100.00%					
POXXT/101023 POXXT/101404 POXXT/101404 POXXT/101404 POXXT/101406 POXXT/105038 POXXT/105038 POXXT/105398 POXXT/105398 POXXT/105892 POXXT/105892 POXXT/105892 POXXT/105893 POXXT/105478 POXXT/105478 POXXT/105478 POXXT/10547901 POXXT/1057901 POXXT/1057901 POXXT/1057901 POXXT/1057901 POXXT/1057901 POXXT/11057901 POXXT/11057901 POXXT/11057901	ACADEMY HARDWARE INC AMERICAN UNIFORM SALES INC AMERICAN UNIFORM SALES INC AMERICAN UNIFORM SALES INC AMERICAN UNIFORM SALES INC AMERICAN UNIFORM SALES INC ATLANTIC TACTICAL INC. ATLANTIC TACTICAL INC. ATLANTIC TACTICAL INC. ATLANTIC TACTICAL INC. ATLANTIC TACTICAL INC. BANDY COMPANY BOB BARKER COMPANY INCORPORATED BRUNSWICK CORPORATION COLONIAL ELECTRICAL SUPPLY COONEY BROTHERS INCORPORATED DI ELECTRICAL SUPPLY COONEY BROTHERS INCORPORATED DI ELECTRICAL SUPPLY COONEY BROTHERS INCORPORATED GRINERAL ASPHALT PAVING CO OF PHILADELPHI GENERAL ASPHALT PAVING CO OF PHILADELPHI GENERAL ASPHALT PAVING CO OF PHILADELPHI GENERAL ASPHALT PAVING CO OF PHILADELPHI HOR SYSTEMS LLC DBA WHOOSTER HOR SYSTEMS LLC DBA WHOOSTER HOR SYSTEMS LLC DBA WHOOSTER JONES METAL PRODUCTS CO	\$ 6,683 \$ 3,829 \$ 8,055 \$ 999 \$ 6,527 \$ 1,887 \$ 2,585 \$ 1,074 \$ 24,048 \$ 9,099 \$ 6,445 \$ 1,590 \$ 1,590 \$ 1,590 \$ 1,981	AMERICAN UNIFORM SALES INC	Asian Mal	\$ 3,829	100.00%					
POXXT/101023 POXXT/101404 POXXT/10404 POXXT/104069 POXXT/105038 POXXT/105038 POXXT/105038 POXXT/105038 POXXT/10508 POXXT/10508 POXXT/105873 POXXT/105873 POXXT/107879 POXXT/107879 POXXT/107879 POXXT/107879 POXXT/107879 POXXT/107879 POXXT/107879 POXXT/107879 POXXT/107879 POXXT/107879 POXXT/107879 POXXT/107879 POXXT/107879 POXXT/107879 POXXT/107879 POXXT/107879 POXXT/107879 POXXT/1107879 POXXT/1107879 POXXT/1107879 POXXT/1107879 POXXT/1107879 POXXT/1107879 POXXT/1107879 POXXT/1107879 POXXT/1107879 POXXT/1107879 POXXT/1107879 POXXT/1107879 POXXT/1107879 POXXT/1107879 POXXT/1107879	ACADEMY HARDWARE INC AMERICAN UNIFORM SALES INC AMERICAN UNIFORM SALES INC AMERICAN UNIFORM SALES INC AMERICAN UNIFORM SALES INC AMERICAN UNIFORM SALES INC AMERISAN LLC ATLANTIC TACTICAL INC. ATLANTIC TACTICAL INC. ATLANTIC TACTICAL INC. ATLANTIC TACTICAL INC. BANDY COMPANY BOB BARKER COMPANY INCORPORATED BRUNSWICK CORPORATION COLONIAL ELECTRICAL SUPPLY COONEY BROTHERS INCORPORATED D LELECTRONICS INCORPORATED D LE LECTRONICS INCORPORATED GARYS PERENNIALS LLC GENERAL ASPHALT PAVING CO OF PHILADELPHI GENERAL ASPHALT PAVING CO	\$ 6,683 8 8,095 8 999 9 1 8 1,050 8 1,	AMERICAN UNIFORM SALES INC	Asian Mal	\$ 3,829	100.00%					
POXXT/101023 POXXT/101404 POXXT/101404 POXXT/101404 POXXT/101406 POXXT/1015038 POXXT/103739 POXXT/103739 POXXT/103739 POXXT/103892 POXXT/103892 POXXT/103896 POXXT/103896 POXXT/103896 POXXT/105873 POXXT/105873 POXXT/105873 POXXT/105780 POXXT/105780 POXXT/105780 POXXT/105781 POXXT/105781 POXXT/105781 POXXT/105781 POXXT/105781 POXXT/1105781 POXXT/1105781 POXXT/1105781 POXXT/1105781 POXXT/1105781 POXXT/1105781 POXXT/1105781 POXXT/1105781 POXXT/1105781 POXXT/1105781 POXXT/1105781 POXXT/1105781 POXXT/1105781 POXXT/1105781 POXXT/1105781	ACADEMY HARDWARE INC AMERICAN UNIFORM SALES INC AMERICAN UNIFORM SALES INC AMERICAN UNIFORM SALES INC AMERICAN UNIFORM SALES INC AMERICAN UNIFORM SALES INC AMERISAN LLC ATLANTIC TACTICAL INC. ATLANTIC TACTICAL INC. ATLANTIC TACTICAL INC. ATLANTIC TACTICAL INC. ATLANTIC TACTICAL INC. ATLANTIC TACTICAL INC. BARDY COMPANY BOB BARKER COMPANY INCORPORATED BRUNSWICK CORPORATION COLONIAL ELECTRICAL SUPPLY COONEY BROTHERS INCORPORATED D ELECTRICAL SUPPLY COONEY BROTHERS INCORPORATED GARYS PERENNIALS LLC GENERAL ASSPHALT PAVING GO OF PHILADELPHI GENERAL ASSPHALT PAVING GO OF PHILADELPHI GENERAL ASSPHALT PAVING GO OF PHILADELPHI HOR SYSTEMS LLC DBA WHOOSTER HOR SYSTEMS LLC DBA WHOOSTER HOR SYSTEMS LLC DBA WHOOSTER JONES METAL PRODUCTS CO LESCO PAPER B BOX COMPANY M SCHHEIDER AND SONS INC	\$ 6,683 8 8,055 8 8,055 8 8,055 8 9,05	AMERICAN UNIFORM SALES INC	Asian Mal	\$ 3,829	100.00%					
POXXT/101023 POXXT/101404 POXXXT/101404 XXXXXXXXXXXXXXXXXXXXXXXX	ACADEMY HARDWARE INC AMERICAN UNIFORM SALES INC AMERICAN UNIFORM SALES INC AMERICAN UNIFORM SALES INC AMERICAN UNIFORM SALES INC AMERICAN UNIFORM SALES INC AMERICAN UNIFORM SALES INC AMERICAN UNIFORM SALES INC ATLANTIC TACTICAL INC. ATLANTIC TACTICAL INC. ATLANTIC TACTICAL INC. BANDY COMPANY BOB BARKER COMPANY INCORPORATED BRUNSWICK CORPORATION COLONIAL ELECTRICAL SUPPLY COONEY BROTHERS INCORPORATED D LELECTRONICS INCORPORATED D LE LECTRONICS INCORPORATED GARYS PERENNIALS LLC GENERAL ASPHALT PAVING CO OF PHILADELPHI GENERAL	\$ 6,683 \$ 3,829 \$ 8,055 \$ 5,585 \$ 1,875 \$ 9,099 \$ 3, 275	AMERICAN UNIFORM SALES INC	Asian Mal	\$ 3,829	100.00%					
POXXT/101023 POXXT/101404 POXXT/101404 POXXT/101404 POXXT/101406 POXXT/1015038 POXXT/1	ACADEMY HARDWARE INC AMERICAN UNIFORM SALES INC AMERICAN UNIFORM SALES INC AMERICAN UNIFORM SALES INC AMERICAN UNIFORM SALES INC AMERICAN UNIFORM SALES INC AMERICAN UNIFORM SALES INC ATLANTIC TACTICAL INC. ATLANTIC TACTICAL INC. ATLANTIC TACTICAL INC. ATLANTIC TACTICAL INC. ATLANTIC TACTICAL INC. BANDY COMPANY BOB BARKER COMPANY INCORPORATED BRUNSWICK CORPORATION COLONIAL ELECTRICAL SUPPLY COONEY BROTHERS INCORPORATED DI ELECTRICAL SUPPLY COONEY BROTHERS INCORPORATED DI ELECTRICAL SUPPLY COONEY BROTHERS INCORPORATED DI ELECTRICAL SUPPLY COONEY BROTHERS INCORPORATED DI ELECTRICAL SUPPLY HORD STATEMENT OF THE SALES INCORPORATED DI ELECTRICAL SUPPLY HORD STATEMENT OF THE SALES INCORPORATED HOR SYSTEMS LLC DEA WHOOSTER HOR SYSTEMS LLC DEA WHOOSTER HOR SYSTEMS LLC DEA WHOOSTER JONES METAL PRODUCTS CO LESCO PAPER & BOX COMPANY M SCHNEIDER AND SONS INC MATHESON TRI GAS INC MATHESON TRI GAS INC MATHESON TRI GAS INC MATHESON TRI GAS INC	\$ 6,683 \$ 3,055 \$ \$ 8,055 \$ \$ 8,055 \$ \$ 9,055 \$ \$ 9,005	AMERICAN UNIFORM SALES INC	Asian Mal	\$ 3,829	100.00%					
POXXT/101023 POXXT/101404 POXXT/101404 POXXT/101404 POXXT/101404 POXXT/101404 POXXT/101404 POXXT/101404 POXXT/101408 POXXT	ACADEMY HARDWARE INC AMERICAN UNIFORM SALES INC AMERICAN UNIFORM SALES INC AMERICAN UNIFORM SALES INC AMERICAN UNIFORM SALES INC AMERICAN UNIFORM SALES INC AMERICAN UNIFORM SALES INC AMERICAN UNIFORM SALES INC ATLANTIC TACTICAL INC. ATLANTIC TACTICAL INC. ATLANTIC TACTICAL INC. ATLANTIC TACTICAL INC. BANDY COMPANY BOB BARKER COMPANY INCORPORATED BRUNSWICK CORPORATION COLONIAL ELECTRICAL SUPPLY COONEY BROTHERS INCORPORATED D L ELECTRONICS INCORPORATED D L ELECTRONICS INCORPORATED GARYS PERENNIALS LLC GENERAL ASPHALT PAVING CO OF PHILADELPHI GENERAL ASPHALT PAVING C	\$ 6,683 8 8,055 5 8 5 8,55 \$ 1,856 \$ 1,991 \$ 9,999 \$ 9,059 \$ 9,059 \$ 9,059 \$ 9,059 \$ 9,059 \$ 9,059 \$ 9,059 \$ 9,059 \$ 9,059 \$ 9,059 \$ 9,059 \$ 9,059 \$ 9,059 \$ 9,059 \$ 9,059 \$ 9,059 \$ 9,059 \$ 9,059 \$ 9,050 \$ 9	AMERICAN UNIFORM SALES INC	Asian Mal	\$ 3,829	100.00%					
POXXT/101023 POXXT/101404 POXXT/101404 POXXT/101404 POXXT/101406 POXXT/10150384 POXXT/10150384 POXXT/101503	ACADEMY HARDWARE INC AMERICAN UNIFORM SALES INC AMERICAN UNIFORM SALES INC AMERICAN UNIFORM SALES INC AMERICAN UNIFORM SALES INC AMERICAN UNIFORM SALES INC AMERICAN UNIFORM SALES INC ATLANTIC TACTICAL INC. ATLANTIC TACTICAL INC. ATLANTIC TACTICAL INC. ATLANTIC TACTICAL INC. ATLANTIC TACTICAL INC. BARDY COMPANY BOB BARKER COMPANY INCORPORATED BERUNSWINC CORPORATION COLONIAL ELECTRICAL SUPPLY COONEY BROTHERS INCORPORATED D L ELECTRICAL SUPPLY COONEY BROTHERS INCORPORATED GARYS PERENNIALS LLC GENERAL ASPHALT PAVING CO OF PHILADELPHI GENERAL ASPHALT PAVING CO OF PHILADELPHI GENERAL ASPHALT PAVING CO OF PHILADELPHI GENERAL ASPHALT PAVING CO OF PHILADELPHI HOR SYSTEMS LLC DBA WHOOSTER HOR SYSTEMS LLC DBA WHOOSTER HOR SYSTEMS LLC DBA WHOOSTER JONES METAL PRODUCTS CO LESCO PAPER BOX COMPANY M SCHNEIDER AND SONS INC M SCHNEIDER AND SONS INC M SCHNEIDER AND SONS INC M MCHEIDER AND SONS INC M MCHEIDER AND SONS INC MATHESON TRI GAS	\$ 6,683 8 8.055 8 8.055 8 8.055 8 9.999 8 6.527 8 8 8.055 8 9.999 8 8 6.527 8 9.055 8	AMERICAN UNIFORM SALES INC	Asian Mal	\$ 3,829	100.00%					
POXX17101023 POXX17101404 POXX17101404 POXX17104004 POXX17104004 POXX17105036 POXX17105720 POXX17105720 POXX17105720 POXX17105721 POXX17105873 POXX17105873 POXX17107076 POXX17107076 POXX17107076 POXX17107076 POXX17107076 POXX17107076 POXX17107076 POXX17107076 POXX17107076 POXX17107076 POXX17107076 POXX17107076 POXX17107076 POXX17107076 POXX17107076 POXX1710579 POXX1710579 POXX17105279 POXX17105350 POXX17105350 POXX17105350 POXX17105350 POXX17105350 POXX17105350 POXX17105350 POXX17105350 POXX17105350 POXX17105350	ACADEMY HARDWARE INC AMERICAN UNIFORM SALES INC AMERICAN UNIFORM SALES INC AMERICAN UNIFORM SALES INC AMERICAN UNIFORM SALES INC AMERICAN UNIFORM SALES INC AMERICAN UNIFORM SALES INC AMERICAN UNIFORM SALES INC AMERICAN UNIFORM SALES INC ATLANTIC TACTICAL INC. ATLANTIC TACTICAL INC. ATLANTIC TACTICAL INC. ATLANTIC TACTICAL INC. BANDY COMPANY BOB BARKER COMPANY INCORPORATED BOB BARKER COMPANY INCORPORATED BOB BARKER COMPANY INCORPORATED DI ELECTRICAL SUPPLY COONEY BROTHERS INCORPORATED DI ELECTRICAL SUPPLY COONEY BROTHERS INCORPORATED DI ELECTRICAL SUPPLY GORNERAL ASPHALT PAVING CO OF PHILADELPHI GENERAL TORS OF TACH TO THILADELPHI GENERAL TORS OF TACH TORS OF TACH TORS OF TACH TORS OF	\$ 6,683 8 8,055 5 8 1,050 8 9 9 9 9 9 9 9 9 9 9 9 9 9 9 9 9 9 9	AMERICAN UNIFORM SALES INC	Asian Mal	\$ 3,829	100.00%					
POXX17101023 POXX17101404 POXX17101404 POXX17101404 POXX17101406 POXX171016038 POXX1710329 POXX1710329 POXX1710329 POXX1710329 POXX17103415 POXX17103415 POXX17103415 POXX1710738 POXX1710738 POXX1710738 POXX1710737 POXX1710737 POXX1710737 POXX1710737 POXX1710737 POXX1710737 POXX1710737 POXX1710737 POXX1710737 POXX1710737 POXX1710737 POXX1710737 POXX1710737 POXX171038 POXX171038	AGADEMY HARDWARE INC AMERICAN UNIFORM SALES INC AMERICAN UNIFORM SALES INC AMERICAN UNIFORM SALES INC AMERICAN UNIFORM SALES INC AMERICAN UNIFORM SALES INC AMERICAN UNIFORM SALES INC ATLANTIC TACTICAL INC. ATLANTIC TACTICAL INC. ATLANTIC TACTICAL INC. ATLANTIC TACTICAL INC. BARDY COMPANY BOB BARKER COMPANY INCORPORATED BRINDSWICK CORPORATION COLONIAL ELECTRICAL SUPPLY COONEY BROTHERS INCORPORATED DI ELECTRONICS INCORPORATED GARYS PERENNIALS LLC GARYS PERENNIALS LLC GENERAL ASPHALT PAVING CO OF PHILADELPHI GENERAL ASPHALT PAVING CO OF PHILADELPHI GENERAL ASPHALT PAVING CO OF PHILADELPHI HOR SYSTEMS LLC DBA WHOOSTER HOR SYSTEMS LLC DBA WHOOSTER HOR SYSTEMS LLC DBA WHOOSTER HOR SYSTEMS LLC DBA WHOOSTER JONES METAL PRODUCTS CO LESCO PAPER & BOX COMPANY M SCHNEIDER AND SONS INC M SCHNEIDER AND SONS INC M SCHNEIDER AND SONS INC M MCHEIDER AND SONS INC M MCHEIDER AND SONS INC M MCHEIDER AND SONS INC MATHESON TRI GAS INC MATHES	\$ 6,683 \$ 3,829 \$ 8,055 \$ 1,080 \$ 1,090 \$ 1,090 \$ 1,090 \$ 1,00	AMERICAN UNIFORM SALES INC	Asian Mal	\$ 3,829	100.00%					
POXX/17/10/23 POXX/17/10/24 POXX/17/10/20 POXX/17/10/20 POXX/17/10/20 POXX/17/10/20 POXX/17/10/27 POXX/17/10/28 POXX/17/10/28 POXX/17/10/28 POXX/17/10/28 POXX/17/10/28 POXX/17/10/28 POXX/17/10/28 POXX/17/10/28 POXX/17/10/28 POXX/17/10/28 POXX/17/10/28 POXX/17/10/28 POXX/17/10/28 POXX/17/10/28 POXX/17/10/28 POXX/17/10/28 POXX/17/10/28 POXX/17/10/28	ACADEMY HARDWARE INC AMERICAN UNIFORM SALES INC AMERICAN UNIFORM SALES INC AMERICAN UNIFORM SALES INC AMERICAN UNIFORM SALES INC AMERICAN UNIFORM SALES INC AMERICAN UNIFORM SALES INC AMERICAN UNIFORM SALES INC AMERICAN UNIFORM SALES INC ATLANTIC TACTICAL INC. ATLANTIC TACTICAL INC. ATLANTIC TACTICAL INC. ATLANTIC TACTICAL INC. ATLANTIC TACTICAL INC. BANDY COMPANY BOB BARKER COMPANY INCORPORATED BOB BARKER COMPANY INCORPORATED BOB BARKER COMPANY INCORPORATED DI ELECTRONICS INCORPORATED DI ELECTRONICS INCORPORATED DI ELECTRONICS INCORPORATED DI ELECTRONICS INCORPORATED DI ELECTRONICS INCORPORATED DI ELECTRONICS INCORPORATED DI ELECTRONICS INCORPORATED HER SYSTEMS LLC BOB WHOOSTER BORNERAL ASPHALT PAVING CO OF PHILADELPHI GENERAL ASPHALT PAVING CO OF PHILADELPHI GENERAL ASPHALT PAVING CO OF PHILADELPHI HER SYSTEMS LLC DOBA WHOOSTER HOR SYSTEMS LLC DOBA WHOOSTER HOR SYSTEMS LLC DOBA WHOOSTER JONES METAL PRODUCTS CO LESCO PAPER & BOX COMPANY M SCHNEIDER AND SONS INC M SCHNEIDER AND SONS INC M SCHNEIDER AND SONS INC M SCHNEIDER AND SONS INC M SCHNEIDER AND SONS INC M SCHNEIDER AND SONS INC M SCHNEIDER AND SONS INC M SCHNEIDER AND SONS INC M SCHNEIDER AND SONS INC M SCHNEIDER AND SONS INC M SCHNEIDER AND SONS INC M SCHNEIDER AND SONS INC M SCHNEIDER AND SONS INC M SCHNEIDER AND SONS INC M SCHNEIDER AND SONS INC M SCHNEIDER AND SONS INC M SCHNEIDER AND SONS INC M SCHNEIDER AND SONS INC M SCHNEIDER AND SONS INC M SCHNEIDER AND SONS INC M	\$ 6,683 8 8,055 5 8 5 1,050 8 5 1,050 8 5 1,050 8 5 1,050 8 5 1,050 8 5 1,050 8 1,050	AMERICAN UNIFORM SALES INC	Asian Mal	\$ 3,829	100.00%					
POXX17101023 POXX17101404 POXX17101404 POXX1710406 POXX1710406 POXX1710508 POX	AGADEMY HARDWARE INC AMERICAN UNIFORM SALES INC AMERICAN UNIFORM SALES INC AMERICAN UNIFORM SALES INC AMERICAN UNIFORM SALES INC AMERICAN UNIFORM SALES INC AMERICAN UNIFORM SALES INC ATLANTIC TACTICAL INC. ATLANTIC TACTICAL INC. ATLANTIC TACTICAL INC. ATLANTIC TACTICAL INC. BARDY COMPANY BOB BARKER COMPANY INCORPORATED BRINDSWICK CORPORATION COLONIAL ELECTRICAL SUPPLY COONEY BROTHERS INCORPORATED DI ELECTRONICS INCORPORATED GARYS PERENNIALS LLC GARYS PERENNIALS LLC GENERAL ASPHALT PAVING CO OF PHILADELPHI GENERAL ASPHALT PAVING CO OF PHILADELPHI GENERAL ASPHALT PAVING CO OF PHILADELPHI HOR SYSTEMS LLC DBA WHOOSTER HOR SYSTEMS LLC DBA WHOOSTER HOR SYSTEMS LLC DBA WHOOSTER HOR SYSTEMS LLC DBA WHOOSTER JONES METAL PRODUCTS CO LESCO PAPER & BOX COMPANY M SCHNEIDER AND SONS INC M SCHNEIDER AND SONS INC M SCHNEIDER AND SONS INC M MCHEIDER AND SONS INC M MCHEIDER AND SONS INC M MCHEIDER AND SONS INC MATHESON TRI GAS INC MATHES	\$ 6,683 8 8,055 8 8,055 8 1,867 8 1,87	AMERICAN UNIFORM SALES INC	Asian Mal	\$ 3,829	100.00%					
POXXT/101024 POXXT/101040 POXXT/101040 POXXT/101040 POXXT/1010508 POXXT/105038 POXXT/105038 POXXT/105038 POXXT/105038 POXXT/105039 POXX	AGADEMY HARDWARE INC AMERICAN UNIFORM SALES INC AMERICAN UNIFORM SALES INC AMERICAN UNIFORM SALES INC AMERICAN UNIFORM SALES INC AMERICAN UNIFORM SALES INC AMERICAN UNIFORM SALES INC AMERICAN UNIFORM SALES INC ATLANTIC TACTICAL INC. ATLANTIC TACTICAL INC. ATLANTIC TACTICAL INC. ATLANTIC TACTICAL INC. ATLANTIC TACTICAL INC. BANDY COMPANY BOB BARKER COMPANY INCORPORATED BRUNSWINC CORPORATION COLONIAL ELECTRICAL SUPPLY COONEY BOTOTHERS INCORPORATED D. L. ELECTRONICS INCORPORATED D. L. ELECTRONICS INCORPORATED GARYOS PERENNIALS LLC GENERAL ASPHALT PAVING CO OF PHILADELPHI GENERAL ASPHALT PAVING CO OF PHILADELPHI GENERAL ASPHALT PAVING CO OF PHILADELPHI HOR SYSTEMS LLC DEA WHOOSTER HOR SYSTEMS LLC DEA WHOOSTER HOR SYSTEMS LLC DEA WHOOSTER JONES METAL PRODUCTS CO LESCO PAPER & BOX COMPANY M SCHNEIDER AND SONS INC M SCHNEIDER AND SONS INC M SCHNEIDER AND SONS INC M MCHIEDER AND SONS INC M MCHIEDER AND SONS INC MATHESON TRI GAS	\$ 6,683 \$ 3,829 \$ 8,055 \$ 9,999 \$ 8 6,527 \$ 3 8,045 \$ 9,059 \$ 9 9,050 \$ 9 9,	AMERICAN UNIFORM SALES INC	Asian Mal	\$ 3,829	100.00%					
POXXT/101023 POXXT/101404 POXXT	ACADEMY HARDWARE INC AMERICAN UNIFORM SALES INC AMERICAN UNIFORM SALES INC AMERICAN UNIFORM SALES INC AMERICAN UNIFORM SALES INC AMERICAN UNIFORM SALES INC AMERICAN UNIFORM SALES INC AMERICAN UNIFORM SALES INC AMERICAN UNIFORM SALES INC ATLANTIC TACTICAL INC. ATLANTIC TACTICAL INC. ATLANTIC TACTICAL INC. ATLANTIC TACTICAL INC. BANDY COMPANY BOB BARKER COMPANY INCORPORATED BRUNSWICK CORPORATION COLONIAL ELECTRICAL SUPPLY COONEY BROTHERS INCORPORATED D LELECTRICAL SUPPLY COONEY BROTHERS INCORPORATED D LELECTRICAL SUPPLY GONEY BROTHERS INCORPORATED D LELECTRICAL SUPPLY HOR SYSTEMS LIC DEA WHOOSTER BORNERAL ASPHALT PAVING CO OF PHILADELPHI GENERAL ASPHALT PAVING CO OF PHILADELPHI GENERAL ASPHALT PAVING CO OF PHILADELPHI HOR SYSTEMS LIC DEA WHOOSTER HOR SYSTEMS LIC DEA WHOOSTER HOR SYSTEMS LIC DEA WHOOSTER JONES METAL PRODUCTS CO LESCO PAPER BOX COMPANY M SCHNEIDER AND SONS INC M SCHNEIDE	\$ 6,683 \$ 3,800 \$ 5 6,527 \$ 7,920 \$ 1,869 \$ 1,870 \$ 1,870 \$ 1,870 \$ 1,970 \$ 1,	AMERICAN UNIFORM SALES INC	Asian Mal	\$ 3,829	100.00%					
POXXT/101023 POXXT/101404 POXXT/1111404 POXXT/111404 POXXT/111404 POXXT/111404 POXXT/111404 POXXT/111404 POXXT/111404 POXXT/111404 POXXT/111404 POXXT/111404 POXXT/111404 POXXT/11404 POXXT	AGADEMY HARDWARE INC AMERICAN UNIFORM SALES INC AMERICAN UNIFORM SALES INC AMERICAN UNIFORM SALES INC AMERICAN UNIFORM SALES INC AMERICAN UNIFORM SALES INC AMERICAN UNIFORM SALES INC AMERICAN UNIFORM SALES INC ATLANTIC TACTICAL INC. ATLANTIC TACTICAL INC. ATLANTIC TACTICAL INC. ATLANTIC TACTICAL INC. ATLANTIC TACTICAL INC. BANDY COMPANY BOB BARKER COMPANY INCORPORATED BRUNSWINC CORPORATION COLONIAL ELECTRICAL SUPPLY COONEY BOTOTHERS INCORRORATED D. LE LECTROMICS INCORPORATED D. LE LECTROMICS INCORPORATED GRAYSA PERENNIALS LLC GENERAL ASPHALT PAVING CO OF PHILADELPHI GENERAL ASPHALT PAVING CO OF PHILADELPHI GENERAL ASPHALT PAVING CO OF PHILADELPHI GENERAL ASPHALT PAVING CO OF PHILADELPHI HOR SYSTEMS LLC DEA WHOOSTER HOR SYSTEMS LLC DEA WHOOSTER JONES METAL PRODUCTS CO LESCO PAPER & BOX COMPANY M SCHNEIDER AND SONS INC M SCHNEIDER AND SONS INC M SCHNEIDER AND SONS INC M M SCHNEIDER AND SONS INC M M SCHNEIDER AND SONS INC M MATHESON TRI GAS INC MATHESON TRI GAS CORPORATION PERILLITER FER PURCHÁSING POWER PERILLITER FER PURCHÁSING POWER PERILLITER FER PURCHÁSING POWER PERILLITER FER PURCHÁSING POWER PERILLITER FER PURCHÁSING POWER PERILLITER FER PURCHÁSING POWER PERILLITER FER PURCHÁSING POWER PERILLITER FER PURCHÁSING POWER PERILLITER FER PURCHÁSING POWER PERILLITER FER PU	\$ 6,683 \$ 3,829 \$ 9,999 \$ 9,999 \$ 1,887 \$ 3,240,48 \$ 1,590 \$ 1,1689 \$ 3 1,091 \$ 1,590 \$ 3 1,590	AMERICAN UNIFORM SALES INC	Asian Mal	\$ 3,829	100.00%	SOUTH JERSEY PAPER PRODUCTS	Wht Fem	\$ 13,315	100.00%	
POXX17101029 POXX17101404 POXX17101406 POXX171016044 POXX171016644 POXX17106644 POXX17106644	ACADEMY HARDWARE INC AMERICAN UNIFORM SALES INC AMERICAN UNIFORM SALES INC AMERICAN UNIFORM SALES INC AMERICAN UNIFORM SALES INC AMERICAN UNIFORM SALES INC AMERICAN UNIFORM SALES INC AMERICAN UNIFORM SALES INC ATLANTIC TACTICAL INC. ATLANTIC TACTICAL INC. ATLANTIC TACTICAL INC. ATLANTIC TACTICAL INC. BANDY COMPANY BOB BARKER COMPANY INCORPORATED BOB BARKER COMPANY INCORPORATED BOB BARKER COMPANY INCORPORATED DI ELECTRONICS INCORPORATED DI ELECTRONICS INCORPORATED DI ELECTRONICS INCORPORATED GARYS PERENNIALS LLC GENERAL ASPHALT PAVING CO OF PHILADELPHI GENERAL ASPHALT PAVING CO OF PHILADELPHI GENERAL ASPHALT PAVING CO OF PHILADELPHI HOR SYSTEMS LLC DBA WHOOSTER HOR SYSTEMS LLC DBA WHOOSTER HOR SYSTEMS LLC DBA WHOOSTER JONES METAL PRODUCTS CO LESCO PAPER BOX COMPANY M SCHNEIDER AND SONS INC M SCHNEIDER AND SONS INC MATHESON TRI GAS INC MAT	\$ 6,683 \$ 3,800 \$ 5 6,527 \$ 7,920 \$ 1,869 \$ 1,870 \$ 1,870 \$ 1,870 \$ 1,970 \$ 1,	AMERICAN UNIFORM SALES INC	Asian Mal	\$ 3,829	100.00%	SOUTH JERSEY PAPER PRODUCTS SOUTH JERSEY PAPER PRODUCTS SOUTH JERSEY PAPER PRODUCTS	Wh! Fem Wh! Fem	\$ 13.315 \$ 18.464	100.00%	

SCHOOL OF ANY PROPERT				SMALL ORDER PURCHASES CONTRAC FISCAL YEAR 2017	T ACTIVITY						
SCHOOL OF STREET				MDE				WDE			
Company Comp	CONTRACT#	COMPANY NAME	AMOUNT		DACE	¢	9/.		PACE		9/,
SCHOOL OF COMPANY POWER				Trans	IUIOE	·	,,,	SOUTH JERSEY PAPER PRODUCTS		\$ 4,520	100.00%
			\$ 4,698					SOUTH JERSEY PAPER PRODUCTS	Wht Fem	\$ 4,698	100.00%
SCHOOL FROM ACCULA SACREGUES CONTROL SACRES											
1											
Company Comp	POXX17105877	T FRANK MCCALLS INCORPORATED						T FRANK MCCALLS INCORPORATED	Wht Fem	\$ 2,093	100.00%
Total Control Total Contro	POXX17103956	THE JONES ZYLON COMPANY LLC	\$ 18,456								
A	POXX17111188	THE JONES ZYLON COMPANY LLC									
March Marc									├	+	-
Section Sect										+	1
MINOCASE 1										1	
Company Comp	1 0,0(1) 100011	PRISONS	\$ 351,249			\$ 18,567	5.29%			\$ 55,648	15.84%
PRODUCTION PROJECT P			,,			, ,,,,,,,				1 11,111	
PRODUCTION PROJECT P		PROCUREMENT									
Control Cont	POXX17100923	PA DEPARTMENT OF CORRECTIONS	\$ 3,000								
MOREST STANDARD FOR STANDARD											
STATE STAT		PROCUREMENT	\$ 3,416			\$ -	0.00%			\$ -	0.00%
STATE STAT											
STATE STAT		PROPERTY, DEPARTMENT OF PUBLIC								<u> </u>	
Control Cont								GRABOYES COMMERCIAL WINDOW COMPANY	Wht Fem	\$ 2,850	55.34%
Part			4 0,							+	1
STATE STAT	POXX17107753	APPLIANCE BROKERS LTD		LIGHT WEED IN C			407.71	ļ		+	1
Manual Description Manual	POXX17108220	ON EC AND DANGOME INCORPORATED		U S LUMBER INC	Asian Mal	\$ 1,088	100.00%			+	1
PRODUCTIONS SECURE ASSESSMENT PROMISE 1 200 1				AMEDICAN LINIEOPM SALES INC	Acian Mal	¢ 4 E00	100 000			+	1
March Marc				AWELVIOUN UNIFORW DALED INC	Asiail Mill	¥ 4,520	100.00%			+	+
MICHAEL COLUMN 1								LARE SALES INCORPORATED	Wht Form	\$ 025	100.00%
NECONSTRUCTION NECO	. 5///1111109	PROPERTY, DEPARTMENT OF PUBLIC				\$ 5,608	11.70%	E DE GREEG MOON GIVATED	VVIII FOIII		
PRODUCTION PRO	 	, _2; //////////// 01 1 0000	- 41,000			. 5,000	.1.70 /	†		3,773	7.00/
PRODUCTION PRO	 	RECORDS					1			1	1
SQUITTED SQUITTED			\$ 7.400						1	1	
CONTINUED CONT	POXX17101163	SUBURBAN OFFICE EQUIPMENT INC									
TOTATION TOTATION			\$ 960								
PROPERTY PROPERTY	POXX17102663	MICROGRAPHIC COMPUTER SERVICES INC								1	
PRODUCTIONS ACCORDANCE UNLIES ALLE	POXX17102670	MTS SOFTWARE SOLUTIONS									
POINT POIN	POXX17102693	MICROGRAPHIC COMPUTER SERVICES INC									
PROXYTINGS PRESIDENCE	POXX17102706	ACCO BRANDS USA LLC	\$ 9,362								
PROMITTIONS OF THE PRINT ARMY CORPORATION 1											
PROVITIONS 5 4571 1 1 1 1 1 1 1 1 1											
PROXITYONS STATE											1
RECORDS \$ 157.41 \$ 0.000 \$ 0.0	POXX17104371	XEROX CORPORATION DELAWABE VALLEY LIFT TRUCK INC.									
REVENUE: S	PUXX17106654	DECORDS	\$ 2,294			e .	0.00%		├	• -	0.00%
PROXITIONAL PROPERTY OF ALPHOLOGY IN CONTROL STORY OF ALPHOLOGY IN		REGORDO	\$ 37,547			•	0.007				0.007
PROXITIONAL PROPERTY OF ALPHOLOGY IN CONTROL STORY OF ALPHOLOGY IN		REVENUE								+	1
PROXITIONS THE PROTECTION BUREAU NOOPPORATED \$ 1, 658 VEX. MATERIAL STATES AND ALLES OF CONTROL O	POXX17100924	BURROUGHS INC	\$ 20.949							†	1
PROXITY 1950 A. P. LAND TECHNOL STEPPINS LLC S. 2-568 LANT TECHNOLAL ENTERPRISES, LLC A. Annum Med S. 2-569 100.000. 2. 0. 0. 0. 0. 0. 0. 0. 0. 0. 0. 0. 0. 0.	POXX17100954	THE PROTECTION BUREAU INCORPORATED									
PRODUTITIONS PRELITY BURGLAR & FIRE ALARM CO NO. \$ 9,978	POXX17101465	CUMMINS ALLISON CORPORATION	\$ 4,596								
POOXTYTOSS PT SIDY LLC \$ 2,750	POXX17101605	K LAK TECHNICAL ENTERPRISES, LLC		K LAK TECHNICAL ENTERPRISES, LLC	Af Amer Male	\$ 25,698	100.00%				
POOXITIOSSS FIDELITY BURICARS A FIRE ALARM OO INC \$ 3.985	POXX17102907	FIDELITY BURGLAR & FIRE ALARM CO INC									
POXITYIOSED A BLANDO AND STORMAGE \$ 5.000 POXITYIOSED \$ 5.000 POXI											
POOXITIOSSOT CA BLANCO AND SONS INCORPORATED \$ 5.40											
POCKYT196864 CLESS INC \$ 22,868											1
POXXT106802 PITNEY BOWES INCORPORATED \$ 3,03.01	POXX17105507	G A BLANCO AND SONS INCORPORATED								+	1
POXXT1708581 ND VISION TECHNOLOGIES	POYY17106000	DITNEY ROWES INCORPORATED	\$ 22,680							+	1
POUXTY109883 APPLIED VIDEO TECHNOLOGY INC \$ 1,989 POUXTY109780 ENLS NOC \$ 23,354 REVENUE \$ 25,698 FEVENUE \$ 168,924 \$ 25,698 \$ 15,215 \$ 0.00 STREETS \$ 10,00 STRE							-	 		+	+
POXXT197828 BILL & NOWELLLLC \$ 2,334							1			1	1
POXXT17108F2 SNINS INC S 970									1	1	
PROXITY10188 FIVE THOUSAND FORMS INC \$ 0.25 \$ 25.698 15.21% \$ 0.00	POXX17109780	ENNIS INC	\$ 970							1	1
REVENUE \$ 168,924 \$ 25,698 15,21% \$ 0.00 \$ 0.00 STREETS	POXX17110184	FIVE THOUSAND FORMS INC									
STREETS						\$ 25,698	15.21%			\$ -	0.00%
POXXT17108870 ACADEMY HARDWARE INC S 15.421											
POXXT/107885 ACADEMY HARDWARE INC \$ 7,495											
POXXT/1706912 AMERICAN UNIFORM SALES INC S 1.209 AMERICAN UNIFORM SALES INC Asian Mal S 1.209 POXXT/170692 DOUGLAS FOOD STORES INC DBA DOUGLAS EQUI S 6.408 POXXT/170692 ECONOMY REST SUPPLY S 6.838 POXXT/1706938 ECONOMY REST SUPPLY S 6.838 POXXT/1706938 FOULDS ELECTRONICS INC S 1.857 POXXT/1706938 FOULDS ELECTRONICS INC S 1.857 POXXT/1706938 FOULDS ELECTRONICS INC S 1.221 POXXT/1706938 ENGINEER OF A POXXT/1706938 CONTROL OF A POXXT/1706938 POXXT/1706938 CONTROL OF A POXXT/1706938 CONTROL OF A POXXT/1706938 CONTROL OF A POXXT/1706938 CONTROL OF A POXXT/1706938 CONTROL OF A POXXT/1706938 CONTROL OF A POXXT/1706938 CONTROL OF A POXXT/1706938 CONTROL OF A POXXT/1706938 CONTROL OF A POXXT/1706938 CONTROL OF A POXXT/1706938 CONTROL OF A POXXT/1706938 CONTROL OF A POXXT/1706938 POXXT/1706938 POXXT/1706938 POXXT/1706938 POXXT/1706938 POXXT/1706938 POXXT/1706938 POXXT/1706938 SISSEO MATERIAL HANDLING EQUIPMENT S 2.9.00 POXXT/1706938 SISSEO MATERIAL HANDLING EQUIPMENT S 2.9.00 POXXT/1706938 SISSEO MATERIAL HANDLING EQUIPMENT S 2.9.00 POXXT/1706938 SISSEO MATERIAL HANDLING EQUIPMENT S 2.9.00 POXXT/1706938 SISSEO MATERIAL HANDLING EQUIPMENT S 2.9.00 POXXT/1706938 SISSEO MATERIAL HANDLING EQUIPMENT S 2.9.00 POXXT/1706938 SISSEO MATERIAL HANDLING EQUIPMENT S 2.9.00 POXXT/1706938 SISSEO MATERIAL HANDLING EQUIPMENT S 2.9.00 POXXT/1706938 SISSEO MATERIAL HANDLING EQUIPMENT S 2.9.00 POXXT/1706938 SISSEO MATERIAL HANDLING EQUIPMENT S 2.9.00 POXXT/1706938 SISSEO MATERIAL HANDLING EQUIPMENT S 2.9.00 POXXT/1706938 SISSEO MATERIAL HANDLING EQUIPMENT S 2.9.00 POXXT/1706938 SISSEO MATERIAL HANDLING EQUIPMENT S 2.9.00 POXXT/1706938 SISSEO MATERIAL HANDLING EQUIPMENT S 2.9.00 POXXT/1706938 SISSEO MATERIAL HANDLING EQUIPMENT S 2.9.00 POXXT/1706938 SISSEO MATERIAL HANDLING EQUIPMENT S 2.9.00 POXXT/1706938											
POXX17104408 CLEANEGE LLP \$ 3,750											
POXXT/196922 DOUGLAS FOOD STORES INC DBA DOUGLAS EQUI \$ 6.408			\$ 1,209	AMERICAN UNIFORM SALES INC	Asian Mal	\$ 1,209				+	1
POXX17108482 ECONOMY REST SUPPLY \$ 6.838										+	1
POXXY17105698 FOXUS ELECTRONICS INC \$ 1.857	POXX17105052	DOUGLAS FOOD STORES INC DBA DOUGLAS EQUI								+	1
PROXXT1710342 FRANKFORD APPLIANCE & BEDDING INC \$ 1,221									──	+	1
POXXT/1109253 GENERAL TRAFFIC EQUIPMENT INCORPORATED \$ 27.05							-	EPANKEORD ARRITANCE & REDDING INC	Wht Eam	¢ 1.224	100.00%
NOTE INTERLINE BRANDS INC \$ 440								THE WALL STOP ALL CLANGE & DEDDING INC	WILL FOIL	¥ 1,441	100.00%
POXXT17108298 JUDGE AUDIO VISUAL SOLUTIONS \$ 5.445	POXX17111777	INTERLINE BRANDS INC					1			1	1
POXX/17/10782 ORBIS CORPORATION \$ 29,700	POXX17105296	JUDGE AUDIO VISUAL SOLUTIONS								1	1
POXXT/10898 PAIK INCORPORATED \$ 483 PAIK INCORPORATED Asian Mal \$ 483 PAIK INCORPORATED S 664 PAIK INCORPORATED PAIK INCORPORATED S 664 PAIK INCORPORATED PAIK INCORPORATED PAIK INCORPORATED PAIK INCORPORATED S 664 PAIK INCORPORATED PAI	POXX17110762	ORBIS CORPORATION	\$ 29,700								
POXXX17109000 PAIK INCORPORATED \$ 664 PAIK INCORPORATED Asian Mal \$ 664 PAIK INCORPORATED					Asian Mal						
POXX17103844 SISSCO MATERIAL HANDLING FOUIPMENT \$ 22.300			\$ 664		Asian Mal	\$ 664					
POXX17103645 SISSCO MATERIAL HANDLING EQUIPMENT \$ 8.000	DOVV47400400										
POXX17105928 SISSCO MATERIAL HANDLING EQUIPMENT \$ 29,618		SISSCO MATERIAL HANDLING EQUIPMENT	\$ 22,300								
POXX17109260 TRAFFIC PARTS INCORPORATED \$ 4,925	POXX17103644		\$ 8,000								1
STREETS \$ 195,125 \$ 2,356 1.21% \$ 1,221 0.60	POXX17103644 POXX17103645									1	
	POXX17103644 POXX17103645 POXX17105928	SISSCO MATERIAL HANDLING EQUIPMENT	\$ 29,618						└	+	_
WASTER DEPARTMENT	POXX17103644 POXX17103645 POXX17105928 POXX17109260	SISSCO MATERIAL HANDLING EQUIPMENT TRAFFIC PARTS INCORPORATED	\$ 29,618 \$ 4,925			ė 0.000	4.000			¢ 4001	0.000
	POXX17103644 POXX17103645 POXX17105928 POXX17109260	SISSCO MATERIAL HANDLING EQUIPMENT TRAFFIC PARTS INCORPORATED	\$ 29,618 \$ 4,925			\$ 2,356	1.21%			\$ 1,221	0.63%

	SMALL ORDER PURCHASES CONTRACT ACTIVITY FISCAL YEAR 2017									
			MBE				WBE			
	COMPANY NAME	AMOUNT	NAME	RACE	\$	%	NAME	RACE	\$	%
POXX17116597 POXX17116599	ACADEMY HARDWARE INC	\$ 10,080 \$ 3,520								
	GARYS PERENNIALS LLC	\$ 3,520 \$ 3,661								
	PRECISION TIME SYSTEMS INC	\$ 1,068							+	
	TIME & PARKING CONTROLS LLC	\$ 520								
POXX17108121	LINKO TECHNOLOGY INC	\$ 13,740								
	ACADEMY HARDWARE INC	\$ 836								
POXX17109726	ACADEMY HARDWARE INC	\$ 558								
POXX17109566	AGILENT TECHNOLOGIES INC	\$ 22,988							<u> </u>	
	ANCHOR SEALS INC	\$ 1,656 \$ 2,676								
POXX17109197	APPLIANCE BROKERS LTD APPLIANCE BROKERS LTD	\$ 2,676 \$ 1,278							+	-
	BANDY COMPANY	\$ 3,301							+	
	BANDY COMPANY	\$ 1,272								
POXX17106602	BANDY COMPANY	\$ 2,421								
	BANDY COMPANY	\$ 5,100								
	BANDY COMPANY	\$ 1,513								
		\$ 7,600								
POXX17106603	BANDY COMPANY BANDY COMPANY	\$ 14,730 \$ 2,658							+	-
	BANDY COMPANY	\$ 2,656								
	BLACK STAR SUPPLY CO INC		BLACK STAR SUPPLY CO INC	Af Amer Male	\$ 2,481	100.00%		1	†	-
	BROWNS EQUIPMENT & SUPPLY CO INC	\$ 17,800								
POXX17106932	BUCK'S HARDWARE INCORPORATED	\$ 6,668								
POXX17108691	BUCK'S HARDWARE INCORPORATED	\$ 838								
POXX17103197	CALIBRATE INC	\$ 2,360			ļ				↓	
		\$ 8,103						-	+	1
POXX17105437	CE ELANTECH INC	\$ 6,395 \$ 1,160			 			 	+	+
	CHARLES W ROMANO COMPANY DONATO SPAVENTA & SONS INCORPORATED	\$ 1,160 \$ 711			l		<u> </u>			
POXX17106344	ELISHA WEBB & SON COMPANY	\$ 691			l				† 	1
POXX17108567	EXETER SUPPLY COMPANY INCORPORATED	\$ 29,736								
	INDEPENDENT HARDWARE INCORPORATED	\$ 1,783								
	INDEPENDENT HARDWARE INCORPORATED	\$ 914								
POXX17106394	INDEPENDENT HARDWARE INCORPORATED	\$ 1,887								
POXX17106636	INDEPENDENT SEALING COMPANY	\$ 2,480								
POXX17106458		\$ 1,065 \$ 603								
POXX17109561		\$ 3,179							+	
	LABE SALES INCORPORATED	\$ 800					LABE SALES INCORPORATED	Wht Fem	\$ 800	100.00%
POXX17106307	LEE SUPPLY CO INC	\$ 4,235							1	
POXX17101881	MANSCI INC	\$ 4,512								
	NORTH STAR ELECTRICAL SUPPLY CO INC	\$ 29,993					NORTH STAR ELECTRICAL SUPPLY CO INC.	Wht Fem	\$ 29,993	100.00%
POXX17105493	PRESTO DYE CHEMICAL COMPANY	\$ 10,442								
	PRINT O STAT INCORPORATED SEAFLOOR SYSTEMS INC	\$ 2,916 \$ 5,600								
	SERAVALLI INCORPORATED	\$ 14,920							 	
POXX17101855	SHIMADZU SCIENTIFIC INSTRUMENTS INC	\$ 4,569								
		\$ 27,918								
POXX17101872	TELEDYNE INSTRUMENTS INC	\$ 9,605								
	TELEDYNE INSTRUMENTS INC	\$ 8,365								
POXX17102030	TELEDYNE INSTRUMENTS INC	\$ 8,132								
POXX17102021	THERMO ELECTRON NORTH AMERICA LLC	\$ 11,252								
	TIME & PARKING CONTROLS LLC TIME & PARKING CONTROLS LLC	\$ 7,500 \$ 1,350								
		\$ 1,350							 	+
	TIME & PARKING CONTROLS LLC	\$ 520							t	1
	WATERBORNE INC	\$ 875								
POXX17105697	WEBBCAM LLC	\$ 3,151								
POXX17101837	WISCONSIN STATE LABORATORY OF HYGIENE	\$ 6,640								
POXX17110755	EAST JORDAN IRON WORKS	\$ 13,690			 					
	INNER TITE CORP	\$ 31,993 \$ 30,081			1	-	+	 	+	1
POXX17111218	INNER TITE CORP PAJONO WOODWORKS INC	\$ 4,392			l		<u> </u>			
POXX17113834	FERGUSON ENTERPRISES INC	\$ 2,256			1			1	†	-
	LESCO PAPER & BOX CO	\$ 1,600							Τ'	1
POXX17113943	LESCO PAPER & BOX CO BANDY COMPANY	\$ 734								
POXX17113943 POXX17114438	LESCO PAPER & BOX CO BANDY COMPANY ABRAXIS LLC	\$ 734 \$ 4,490								
POXX17113943 POXX17114438 POXX17114497	LESCO PAPER & BOX CO BANDY COMPANY ABRAXIS LLC RUMSEY ELECTRIC CO	\$ 734 \$ 4,490 \$ 11,363								
POXX17113943 POXX17114438 POXX17114497 POXX17114511	LESCO PAPER & BOX CO BANDY COMPANY ABRAXIS LLC RUMSEY ELECTRIC CO WILLIAM BET J. R INC	\$ 734 \$ 4,490 \$ 11,363 \$ 2,868								
POXX17113943 POXX17114438 POXX17114497 POXX17114511 POXX17114673	LESCO PAPER & BOX CO BANDY COMPANY ABRAXIS LLC RUMSEY ELECTRIC CO WILLIAM BETZ JR INC LLINOIS TOOL WORKS	\$ 734 \$ 4,490 \$ 11,363 \$ 2,868 \$ 8,088								
POXX17113943 POXX17114438 POXX17114497 POXX17114511 POXX17114673 POXX17115129	LESCO PAPER & BOX CO BANDY COMPANY ABRAXIS LLC RUMSEY ELECTRIC CO WILLIAM BETZ JR INC ILLINOIS TOOL WORKS INDEPENDENT SEALING COMPANY	\$ 734 \$ 4,490 \$ 11,363 \$ 2,868								
POXX17113943 POXX17114438 POXX17114497 POXX17114511 POXX17114673 POXX17115129 POXX17115266	LESCO PAPER & BOX CO BANDY COMPANY ABRAXIS LLC RUMSEY ELECTRIC CO WILLIAM BETZ JR INC ILLINOIS TOOL WORKS INDEPENDENT SEALING COMPANY ACADEMY HARDWARE INC	\$ 734 \$ 4,490 \$ 11,363 \$ 2,868 \$ 8,088 \$ 15,520 \$ 636								
POXX17113943 POXX17114438 POXX17114497 POXX17114673 POXX17114673 POXX17115266 POXX17115275 POXX17115275 POXX17115275	LESCO PAPER & BOX CO BANDY COMPANY ABRAXIS LLC RUMSEY ELECTRIC CO WILLIAM BET Z RINC ILLINOIS TOOL WORKS INDEPENDENT SEALING COMPANY ACADEMY HARDWARE INC BANDY COMPANY ANCHOR SEALS INC	\$ 734 \$ 4,490 \$ 11,363 \$ 2,868 \$ 8,088 \$ 15,520 \$ 636 \$ 5,090 \$ 2,374								
POXX17113943 POXX17114438 POXX17114497 POXX17114673 POXX17114673 POXX17115266 POXX17115275 POXX17115275 POXX17115275	LESCO PAPER & BOX CO BANDY COMPANY ABRANSI LLC RUMSEY ELECTRIC CO WILLIAM BET2 JR INC ILLINOIS TOOL WORKS INDEPENDENT SEALING COMPANY ACADEMY HARDWARE INC BANDY COMPANY	\$ 734 \$ 4,490 \$ 11,363 \$ 2,868 \$ 8,088 \$ 15,520 \$ 636 \$ 5,090								
POXX17113943 POXX17114438 POXX17114511 POXX17114511 POXX17114673 POXX1711529 POXX17115266 POXX17115387 POXX17115387 POXX17115387 POXX17115389	LESCO PAPER & BOX CO BANDY COMPANY ABRAXIS LLC RUMSEY ELECTRIC CO WILLIAM BETZ. JR. INC LLINOIS TOOL WORKS ILLINOIS TOOL WORKS INDEPENDENT SEALING COMPANY ACADEMY HARDWARE INC BANDY COMPANY ANCHOR SEALS INC INDEPENDENT HARDWARE INC INDEPENDENT HARDWARE INC ACADEMY HARDWARE INC	\$ 734 \$ 4,490 \$ 11,363 \$ 2,868 \$ 8,088 \$ 15,520 \$ 636 \$ 5,090 \$ 2,374 \$ 1,082 \$ 2,295								
POXX17113943 POXX17114438 POXX17114497 POXX17114671 POXX17114673 POXX17115129 POXX17115266 POXX17115386 POXX17115387 POXX17115389 POXX17115389 POXX17115389	LESCO PAPER & BOX CO BANDY COMPANY ABRANIS LLC RUMSEY ELECTRIC CO WILLIAM BETZ JR INC ILLINOIS TOOL WORKS INDEPENDENT SEALING COMPANY ACADEMY HARDWARE INC BANDY COMPANY ANCHOR SEALS INC INDEPENDENT HARDWARE INCORPORATED ACADEMY HARDWARE INCORPORATED ACADEMY HARDWARE INCORPORATED ACADEMY HARDWARE INC ROBERT E LITTLE INC	\$ 734 \$ 4,490 \$ 11,363 \$ 2,868 \$ 8,088 \$ 15,520 \$ 636 \$ 5,090 \$ 2,374 \$ 1,082 \$ 2,295 \$ 3,352								
POXX17113943 POXX17114497 POXX17114497 POXX17114673 POXX17114673 POXX17115266 POXX17115276 POXX17115386 POXX17115386 POXX17115387 POXX17115387 POXX17115387 POXX17115387	LESCO PAPER & BOX CO BANDY COMPANY ABRAXIS LLC RUMSEY ELECTRIC CO WILLIAM BET J. RI INC LILLINOIS TOOL WORKS INDEPENDENT SEALING COMPANY ACADEMY HARDWARE INC BANDY COMPANY ANCHOR SEALS INC INDEPENDENT HARDWARE INCORPORATED ACADEMY HARDWARE INCORPORATED ACADEMY HARDWARE INCORPORATED ROACHEM HARDWARE INC ROBERT E LITTLE INC BLACK STAR SUPPLY CO INC	\$ 734 \$ 4,490 \$ 11,363 \$ 2,868 \$ 8,088 \$ 15,520 \$ 636 \$ 5,090 \$ 2,374 \$ 1,082 \$ 2,295 \$ 3,352 \$ 745	BLACK STAR SUPPLY CO INC	Af Amer Male	\$ 745					
POXX17113943 POXX17114438 POXX17114497 POXX17114511 POXX17114673 POXX17115269 POXX17115276 POXX17115276 POXX17115387 POXX17115389 POXX17115389 POXX17115676	LESCO PAPER & BOX CO BANDY COMPANY ABRANIS LLC RUMSEY ELECTRIC CO WILLIAM BETZ JR INC ILLINOIS TOOL WORKS INDEPENDENT SEALING COMPANY ACADEMY HARDWARE INC BANDY COMPANY ANCHOR SEALS INC INDEPENDENT HARDWARE INCORPORATED ACADEMY HARDWARE INC ROBERT ELITITE INC BLACK STAR SUPPLY CO INC INDEPENDENT HARDWARE INCORPORATED BLACK STAR SUPPLY CO INC INDEPENDENT HARDWARE INCORPORATED	\$ 734 \$ 4,490 \$ 11,363 \$ 2,868 \$ 8,088 \$ 15,520 \$ 636 \$ 5,090 \$ 2,374 \$ 1,082 \$ 2,295 \$ 3,352 \$ 745 \$ 1,157	BLACK STAR SUPPLY CO INC	Af Amer Male	\$ 745					
POXX17113943 POXX17114438 POXX17114497 POXX17114497 POXX17114673 POXX17115269 POXX17115266 POXX17115268 POXX17115387 POXX17115387 POXX17115447 POXX17115673 POXX17115673 POXX17115673 POXX17115679 POXX17115752	LESCO PAPER & BOX CO BANDY COMPANY ABRAXIS LLC RUMSEY ELECTRIC CO WILLIAM BETZ JR INC WILLIAM BETZ JR INC WILLIAM BETZ JR INC WILLIAM BETZ JR INC WILLIAM BETZ JR INC WILLIAM BETZ JR INC WILLIAM BETZ JR INC WILLIAM BETZ JR INC BANDY COMPANY ACADEMY HARDWARE INC BANDY COMPANY ANCHOR SEALS INC WIDEPENDENT HARDWARE INCORPORATED ACADEMY HARDWARE INC ROBERT E LITTLE INC WILLIAM BUPPLY CO INC WIDEPENDENT HARDWARE INCORPORATED WINDEPENDENT HARDWARE INCORPORATED WINDEPENDENT HARDWARE INCORPORATED WINDEPENDENT HARDWARE INCORPORATED	\$ 734 \$ 4,490 \$ 11,363 \$ 2,868 \$ 8,088 \$ 15,520 \$ 5,090 \$ 2,374 \$ 1,082 \$ 2,295 \$ 3,352 \$ 745 \$ 1,157 \$ 3,580	BLACK STAR SUPPLY CO INC	Af Amer Male	\$ 745		SII I'M ENTERPRISES INC	Wht Fem	\$ 3200	
POXX17113943 POXX177114397 POXX177114497 POXX177114573 POXX177115279 POXX177115275 POXX177115275 POXX177115386 POXX177115387 POXX177115389 POXX177115389 POXX177115387 POXX177115387 POXX177115389 POXX17711547 POXX177115676 POXX177115676 POXX177115676	LESCO PAPER & BOX CO BANDY COMPANY ABRANIS LLC RUMSEY ELECTRIC CO WILLIAM BETZ JR INC ILLINOIS TOOL WORKS INDEPENDENT SEALING COMPANY ACADEMY HARDWARE INC BANDY COMPANY ANCHOR SEALS INC INDEPENDENT HARDWARE INCORPORATED ACADEMY HARDWARE INC ROBERT ELITITE INC BLACK STAR SUPPLY CO INC INDEPENDENT HARDWARE INCORPORATED BLACK STAR SUPPLY CO INC INDEPENDENT HARDWARE INCORPORATED	\$ 734 \$ 4,490 \$ 11,363 \$ 2,868 \$ 8,088 \$ 15,520 \$ 636 \$ 5,090 \$ 2,374 \$ 1,082 \$ 2,295 \$ 3,352 \$ 745 \$ 1,157	BLACK STAR SUPPLY CO INC	Af Amer Male	\$ 745		SU JON ENTERPRISES INC	Wht Fem	\$ 3,300	
POXX17113843 POXX1711497 POXX1711497 POXX17114573 POXX17114573 POXX1711529 POXX17115275 POXX17115287 POXX17115387 POXX17115387 POXX17115673 POXX17115673 POXX17115673 POXX17115675 POXX17115675 POXX17115675 POXX17115675 POXX17116075 POXX17116075 POXX17116075 POXX17116075	LESCO PAPER & BOX CO BANDY COMPANY ABRAXIS LLC WILLIAM BETZ JR INC LLINDIS TOLU WORKS INDEPENDENT SEALING COMPANY ACADEMY HARDWARE INC BANDY COMPANY ANCHOR SEALS INC INDEPENDENT HARDWARE INC BANDY COMPANY ANCHOR SEALS INC INDEPENDENT HARDWARE INCORPORATED ACADEMY HARDWARE INC ROBERT E LITTLE INC BLACK STAR SUPPLY CO INC INDEPENDENT HARDWARE INCORPORATED PRESTO DYE CHEMICAL COMPANY SU JON ENTERPRISES INC	\$ 734 \$ 4,490 \$ 11,363 \$ 2,868 \$ 8,088 \$ 15,520 \$ 636 \$ 5,090 \$ 2,374 \$ 1,082 \$ 2,295 \$ 3,352 \$ 745 \$ 1,157 \$ 3,580	BLACK STAR SUPPLY CO INC	Af Amer Male	\$ 745		SU JON ENTERPRISES INC	Wht Fem	\$ 3,300	
POXX17113843 POXX1711497 POXX1711497 POXX17114673 POXX17114673 POXX1711529 POXX17115275 POXX17115275 POXX17115387 POXX17115387 POXX17115673 POXX17115673 POXX17115673 POXX17115673 POXX17115673 POXX17115673 POXX17115673 POXX17115673 POXX17116752 POXX17116201 POXX17116201 POXX17116201 POXX17116201 POXX17116201 POXX17116201 POXX171163496	LESCO PAPER & BOX CO BANDY COMPANY ABRANSI LLC RUMSEY ELECTRIC CO WILLIAM BET 2. R INC ILLINOIS TOOL WORKS INDEPENDENT SEALING COMPANY ACADEMY HARDWARE INC BANDY COMPANY ANCHOR SEALS INC INDEPENDENT HARDWARE INCORPORATED ACADEMY HARDWARE INCORPORATED ACADEMY HARDWARE INC BANDY COMPANY ANCHOR SEALS INC INDEPENDENT HARDWARE INCORPORATED BLACK STAR SUPPLY CO INC INDEPENDENT HARDWARE INC INDEPENDENT HARDWARE INCORPORATED PRESTO DYE CHEMICAL COMPANY SU JON ENTERPRISES INC D LELECTRONICS INC INDEPENDENT HARDWARE INCORPORATED INDEPENDENT HARDWARE INCORPORATED INDEPENDENT HARDWARE INCORPORATED INDEPENDENT HARDWARE INCORPORATED INDEPENDENT HARDWARE INCORPORATED INDEPENDENT HARDWARE INCORPORATED INDEPENDENT HARDWARE INCORPORATED INDEPENDENT HARDWARE INCORPORATED	\$ 734 \$ 4,490 \$ 11,363 \$ 2,868 \$ 5,520 \$ 636 \$ 5,090 \$ 2,374 \$ 1,082 \$ 2,295 \$ 3,352 \$ 745 \$ 1,157 \$ 3,580 \$ 3,300 \$ 1,203 \$ 9,854 \$ 9,854	BLACK STAR SUPPLY CO INC	Af Amer Male	\$ 745		SU JON ENTERPRISES INC	Wht Fem	\$ 3,300	
POXX/1713843 POXX/17148497 POXX/1714467 POXX/17114673 POXX/17114673 POXX/1711673 POXX/1711529 POXX/1711529 POXX/17115386 POXX/17115386 POXX/17115386 POXX/17115387 POXX/17115676 POXX/17116076 POXX/17116076 POXX/17116076 POXX/17116076 POXX/17116076 POXX/17116076 POXX/17116076 POXX/17116076 POXX/17116076 POXX/17116076 POXX/17116076 POXX/17116076 POXX/17116076 POXX/17116076 POXX/17116076 POXX/17116076 POXX/17116076	LESCO PAPER & BOX CO BANDY COMPANY ABRAXIS LLC WILLIAM BETZ JR INC ULLINOIS TOOL WORKS ULLINDIS TOOL WORKS UNDEPENDENT SEALING COMPANY ACAGEMY HARDWARE INC BANDY COMPANY ANCHOR SEALS INC INCEPENDENT HARDWARE INC ROBERT ELITIE INC BLACK STAR SUPPLY CO INC INCEPENDENT HARDWARE INCORPORATED BLACK STAR SUPPLY CO INC UNDEPENDENT HARDWARE INCORPORATED BLACK STAR SUPPLY CO INC UNDEPENDENT HARDWARE INCORPORATED PRESTO DYE CHEMICAL COMPANY SU JON ENTERPRISES INC D L ELECTRONICS INC INCEPENDENT HARDWARE INCORPORATED PRESTO DYE CHEMICAL COMPANY SU JON ENTERPRISES INC D L ELECTRONICS INC INCEPENDENT HARDWARE INCORPORATED NIGE SUPPLY CORP BANDY COMPANY	\$ 734 \$ 4,490 \$ 11,363 \$ 2,868 \$ 8,088 \$ 15,520 \$ 636 \$ 5,090 \$ 2,374 \$ 1,082 \$ 2,295 \$ 3,352 \$ 745 \$ 1,157 \$ 3,580 \$ 3,300 \$ 3,000 \$	BLACK STAR SUPPLY CO INC	Af Amer Male	\$ 745		SU JON ENTERPRISES INC STELWAGON ROOFING SUPPLY	Wht Fem		

			SMALL ORDER PURCHASES CONTRAC FISCAL YEAR 2017	TACTIVITY							
			MBE				WBE				
CONTRACT#	COMPANY NAME	AMOUNT	NAME	RACE	\$	%	NAME	RACE	\$		%
POXX17107889	AMERISAN LLC	\$ 15,612									
POXX17108579	CORRPRO COMPANIES, IN	\$ 5,949									
POXX17116739	GARYS PERENNIALS LLC	\$ 9,305									
POXX17116895	COLONIAL ELECTRICAL SUPPLY	\$ 13,580									
POXX17117042	GARYS PERENNIALS LLC	\$ 9,823									
POXX17118508	AGILENT TECHNOLOGIES	\$ 1,122									
	ACADEMY HARDWARE INC	\$ 659									
POXX17121008	MULTI-MEASUREMENTS	\$ 7,875									
	T FRANK McCALLS INCORPORATED	\$ 1,995	T FRANK McCALLS INCORPORATED	Af Amer Male	\$ 1,995	100.00%					
	ACADEMY HARDWARE INC	\$ 1,240									
POXX17109197	APPLIANCE BROKERS LTD	\$ 2,676									
POXX17118622	B T F PRECISE MICROBIOLOGY INC	\$ 5,530									
	FRANKFORD APPLIANCE & BEDDING INC	\$ 2,198					FRANKFORD APPLIANCE & BEDDING INC	Wht Fem	\$	2,198	100.009
	GARYS PERENNIALS LLC	\$ 3,661									
	PINNACLE BUSINESS PRODUCTS	\$ 855									
	TIME & PARKING CONTROLS LLC	\$ 520									
	TIME & PARKING CONTROLS LLC	\$ 1,250									
	TIME & PARKING CONTROLS LLC	\$ 520									
	TIME & PARKING CONTROLS LLC	\$ 1,250							<u> </u>		
	WATER DEPARTMENT	\$ 611,276			\$ 5,221	0.85%			\$ 4	40,540	6.63%
	LESS FEW OR NO	\$ -			, in the second						
	ADJUSTED WATER DEPARTMENT	\$ 611,276			\$ 5,221	0.85%			\$ 4	40,540	6.63%
	TOTAL	\$ 5,865,915			\$ 403,809	5.86%			\$ 48	84,859	8.27
	LESS FEW OR NO	\$ 54,760			\$ -				\$	-	
	ADJUSTED SMALL ORDER PURCHASES	\$ 5,811,155			\$ 403,809	5.92%			\$ 48	84,859	8.34

\$ 5,865,915

SMALL ORDER PURCHASES CONTRACT ACTIVITY FEW OR NO FISCAL YEAR 2017

CONTRACT#	Description	Subobject	VENDOR NAME	Few or No	-	MOUNT
FIRE	·					
POXX17108369	COMMERCIAL OFF-SHELF COMP SOFTWARE	0216	KD ANALYTICAL, LLC	Sole Source	\$	2,100
POXX17110340	HOSPITAL AND LABORATORY	317	ARROW INTERNATIONAL INC	Sole Source	\$	17,610
POXX17103332	FIRE FIGHTING AND SAFETY	0312	JULIAN MCDERMOTT CORPORATION	Sole Source	\$	5,278
POXX17103411	COMMERCIAL OFF-SHELF COMP SOFTWARE	0216	WALTER P. EHLE	Sole Source	\$	4,800
POXX17118233	driving simulator warranty	260	FAAC Inc	Sole Source	\$	16,387.00
POXX17117362	Touch Panel Battery - external	310	Cenero LLC	Sole Source	\$	579.00
POXX17117954	Projector Bulb	310	Cenero LLC	Sole Source	\$	765.53
POXX17110345	EZ IO 25 mm needle & stablizer	317	Arrow International	Sole Source	\$	31,920.00
POXX17110356	EZ IO 15 mm needle & stablizer	317	Arrow International	Sole Source	\$	31,920.00
POXX17116802	SmarterU	250	Neovation Corp	Sole Source	\$	6,900.00
POXX17114538	Broadcast system	410	Telvue	Sole Source	\$	19,925.00
POXX17119411	HazCat training	250	HazTech Systems	Sole Source	\$	12,150.00
POXX17118465	Gas Detector Warranty	260	Sensit Technologies	Sole Source	\$	7,350.00
POXX17119793	Decontamination Shower Parts	312	Safeware	Sole Source	\$	189.00
POXX17119392	IAPro Integrity Software	260	CI Technologies	Sole Source	\$	27,600.00
POXX17117942	Pumper Testing	260	FireOne	Sole Source	\$	10,060.00
POXX17118127	Ground Ladder Testing	260	FireOne	Sole Source	\$	9,000.00
			FIRE FEW OR NO		\$	29,787.65
OFFICE OF INNO	VATION & TECHNOLOGY					
	MAINT/SUPPORT-COMPUTR HARDWARE/SOFT	0266	CAST SOFTWARE, INC.	Sole Source	\$	1,675
	MAINT/SUPPORT-COMPUTR HARDWARE/SOFT	0200	CHICAGO-SOFT, LTD.	Sole Source	\$	8.437
	MAINT/SUPPORT-COMPUTR HARDWARE/SOFT	0266	FISCHER INTERNATIONAL SYSTEMS COR		\$	5,875
	MAINT/SUPPORT-COMPUTR HARDWARE/SOFT	0266	MACKINNEY SYSTEMS INC	Sole Source	\$	8,985
POXX17103337	MAINT/SUPPORT-COMPUTR HARDWARE/SOFT	0266	DINO SOFTWARE CORP	Sole Source	\$	18,355
POXX17103495 POXX17106019	SEMINAR AND TRAINING SESSIONS	0256	INTERSKILL LEARNING INC	Sole Source	\$	1,756
POXX17106019	MAINT/SUPPORT-COMPUTR HARDWARE/SOFT	0266	LYTROD SOFTWARE INC	Sole Source	\$	3,000
POXX17113476 POXX17113624	COMMERCIAL OFF-SHELF COMP SOFTWARE	0216	VESTRA RESOURCES	Sole Source	\$	2,100
	MAINT/SUPPORT-COMPUTR HARDWARE/SOFT	0266	ADVANCED SOFTWARE PRODUCTS	Sole Source	\$	15,306
	MAINT/SUPPORT-COMPUTR HARDWARE/SOFT	0266	EIS TECHNOLOGIES, INC.	Sole Source	\$	19,845
	MAINT/SUPPORT-COMPUTE HARDWARE/SOFT	0266	COMPUTER SCIENCES CORP	Sole Source	\$	27,885
	MAINT/SUPPORT-COMPUTE HARDWARE/SOFT	0266	COMPUTER SCIENCES CORP	Sole Source	\$	29,901
		0266	SCRANTON CORP	Sole Source	\$	- ,
POXX17122837	MAINT/SUPPORT-COMPUTR HARDWARE/SOFT	0266	OFFICE OF INNOVATION &	Sole Source	Ъ	2,381
		1	IOI I IOE OI IMMOVATION &			

\$ 54,760

CITY WIDE CONTRACT ACTIVITY FISCAL YEAR 2017 WBE MBE CONTRACT # BID # COMPANY NAME BID AMOUNT NAME RACE RACE LINDLEY ELECTRIC SUPPLY CO. 187.000 100.00% 170006 S7Z61800 LINDLEY ELECTRIC SUPPLY CO. 187.000 Wht Fem COLONIAL ELECTRIC SUPPLY CO INC CRAFT OIL CORP d/b/a PETROCHOICE 39,980 100.00% 170042 S7Z62170 CRAFT OIL CORP d/b/a PETROCHOICE 39.980 Wht Fem 170044 S7Z61960 Court Record & Data Management 38,585 170053 S7Z62010 CHARLES W ROMANO CO 86.250 170054 S7Z61880 T U C S CLEANING SERVICE INC 32,000 T U C S CLEANING SERVICE INC Hisp Amer Mal 32.000 100.00% 170064 S7Z61910 ELLIOTT LEWIS CORP. 417,296 170068 S6Z62160 MAT BUS CORP 306,235 170084 T6Z62330 WC CITY INC 48,000 170085 S7Z62350 SOUTH JERSEY PAPER PRODUCTS 499,999 SOUTH JERSEY PAPER PRODUCTS Wht Fem 499,999 100,00% 170086 S7Z62350 REHRIG PACIFIC CO 32,001 170091 T6Z61930 BEARING & DRIVE SOLUTIONS INC 32.000 170097 S7Z62000 MARDINLY INDUSTRIAL POWER LLC 170100 S6Z61460 INTERLINE BRANDS INC DIVERSIFIED CHEMICAL AND SUPPY INC 598.447 Wht Fem 119.689 20.00% 170102 S6Z61460 WTF MARKETING TRICON CHEMICAL CORP Af Amer Male 18.011 15.00% FARD ENTERPRISES LLC Af Amer Male 18.011 15.00% MULTIFACET INC Af Amer Male 18,011 15.00% 170103 S6Z61460 AIRKEM PROFESSIONAL PRODUCTS 76,585 Fast Lane Courier Service Af Amer Male 11,488 170104 S6Z61460 SOUTH JERSEY PAPER PRODUCTS 32,001 SOUTH JERSEY PAPER PRODUCTS Wht Fem 32,001 100.00% 170107 S7Z61090 W B MASON COMPANY INC 58,404 170108 S7Z61090 RIBBONS EXPRESS INC dba Re Business Solutions 33.000 170109 S7Z61090 ALL AMERICAN POLY 32,001 170113 S7Z62620 RUMSEY ELECTRIC CO 32.000 STRATNEXT LLC Hisp Amer Mal 1.600 5.00% Asian Mal 170114 S7Z62620 GRAYBAR ELECTRIC CO INC 424,000 Decision Distribution America LLC 21,200 170115 S7Z62620 TRI COUNTY ELECTRICAL SUPPLY INC Wht Fem 20.400 10.00% COLONIAL ELECTRIC SUPPLY CO INC. 204.000 170118 S7Z61940 MOULTON LADDER & SCAFFOLD CO LLC 66,598 170119 S7Z62480 VANGUARD DIRECT 32,000 170120 T6Z61840 SHERWIN WILLIAMS CO 1,289,454 170121 U6Z62140 KEYSTONE AUTOMOTIVE 44,250 170126 S7Z62530 STERLING CORP D/B/A STERLING HELICOPTER 1,378,375 170127 S7Z62250 52,108 U S LUMBER INC Asian Fem 52,108 100.00% U S LUMBER INC 170128 S7Z62250 AMERICAN FOREST PRODUCTS d/b/a TULNOY LUMBER 286,599 170130 T6Z61710 A M D PENNSYLVANIA LLC 438,049 170131 S7Z62630 T D P S MATERIALS 192,150 170132 S7Z62630 AMERICAN ASPHALT COMPANY INC 254,850 170133 S7Z62630 CRAFCO INC 32.000 170134 S7Z62210 DAVID THOMAS TOURS INC 190,763 170137 S7Z62270 LINDENMEYR MUNROE 32.001 170138 S7Z62270 PAPER MART INC 495.000 170139 S7Z62270 UNISOURCE WORLDWIDE INC 495,000 170146 S6Z62070 MALL CHEVROLET INC 88,346 170147 S6Z62070 CAMPBELL FREIGHTLINER LLC 195,230 170148 S6Z62070 DELAWARE VALLEY TRUCK SERVICE 274 810 170149 S6Z62070 DEL VAL INTERNATIONAL TRUCKS INC 232,878 170153 S7Z62130 AMERICAN CRANE & EQUIP CORP 162 055 170158 T7Z62260 SYCAMORE MECHANICAL CONTRACTORS LLC 170159 S7Z61860 NORTHEAST FENCE & IRON WORKS 55 196 170161 S7Z62370 I MILLER PRECISION OPTICAL INSTRMNTS INC 87,595 170166 S7Z61340 CLEAN RENTAL SERVICES INC 56.320 170105 S7ST0050 Paper Bags 53,630 170117 S6XN989S ELECTEC INC 255,081 170160 S7ST0040 BIG BELLY SOLAR INC 197,810 170167 S7Z62030 Maxon Supplies LLC dba New Jersey Safety Equipment 154,079 170168 S7Z62030 SAFEWARE INC. 32.000 170169 S7Z62030 SAF T GARD INTERNATIONAL INC 32,000 170178 T6Z62220 OTIS FLEVATOR CO. 661.990 S7Z63150 CABOT NORIT AMERICAS INC 1,726,780 170182 S5Z60760 CHARLES W ROMANO CO 240.900 170186 S7Z62290 Devine Brothers, Inc 989,288 170191 S7Z62560 PRICE CONTRACTING LLC 309,450 LABOV PLUMBING & HEATING SUPPLY INC Wht Fem 5.00% 15.473 S7Z62560 MR DS PLUMBING & HEATING INC 309,450 & J STOKES INC d/b/a D & L SUPPLY INC 170193 S7Z62560 BEST CHOICE PLUMBING INC 309.450 T & J STOKES INC d/b/a D & L SUPPLY INC 10.00% Af Amer Male 30.945 170194 S7Z62390 IEH AUTO PARTS LLC DBA AUTO PLUS

				CITY WIDE CONTRACT A	CTIVITY							
				MBE		1			WE			
CONTRACT #		COMPANY NAME	BID AMOUNT	NAME	RACE	1	\$	%	NAME	RACE	\$	%
170195 170196	S7XU8290 S7Z0102F	SOLUTIONWERKS INC PECHTERS OF SOUTHERN NEW JERSEY LLC	\$ 170,160 \$ 43,550			1				1		+
170196	U7Z62150	LONGO ELECTRICAL MECHANICAL INC	\$ 44,640			1						+
	U7Z62150	CHARLES W ROMANO CO	\$ 499,967			1						+
170307	S7Z62340	CUMMINS POWER SYSTEMS LLC	\$ 76,365			1						+
170317	T6Z62070	MARDINLY INDUSTRIAL POWER LLC	\$ 176,360			1						+
170333	S7WL663S	A B B INC	\$ 210,000									
	S7Z62200	EMERGENCY ACCESSORIES & INSTALLATION	\$ 292,466									1
	S7Z62200	HAVIS INC	\$ 314,919									†
170075	S7YK1230	SERVPRO OF SOCIETY HILL	\$ 50,000									
170116	S7WD0030	ELLIOTT LEWIS CORP.	\$ 45,395									
170556	s7Z0107F	Karetas Acquisition Company dba Karetas Food LLC	\$ 44,598									
170555	s7Z0107F	MIVILA CORP	\$ 32,000									T
170585		QUALITY SALES & DISTRIBUTION INC	\$ 7,625									
		QUALITY SALES & DISTRIBUTION INC	\$ 6,280									
170078	S7Z0717F	H SCHRIER & CO INC	\$ 68,638									
170536	U7Z62120	RIDGWAYS LLC d/b/a ARC	\$ 32,001			ļ						
170562	T7Z62250	TAGUE LUMBER INC	\$ 30,662			1						1
170538	S7Z62310	UNIFORM GEAR INC	\$ 38,763			 			UNIFORM GEAR INC	Asian Male	\$ 38,763	100.00%
170259	S7Z62310	UNIFORMS MANUFACTURING INC	\$ 613,230			 				ļ		
170654	S7Z62400	G M H ASSOCIATES OF AMERICA INC	\$ 40,363			1						
	S7Z62410	AMERICAN LIGHTING & SIGNALIZATION INC	\$ 2,827,160			 						
	S7Z62420	MICROGRAPHIC COMPUTER SERVICES INC	\$ 32,001			-						+
	S7Z62490	I D S C HOLDINGS LLC	\$ 165,000			-						+
170706	S7Z62510	W B MASON COMPANY INC	\$ 32,000			1						+
170174 170171	S7Z62520 S7Z62520	A. P. CONSTRUCTION, INC. JAMES D MORRISSEY INC	\$ 222,300 \$ 216,984			+						+
	S7Z62520	JAMES J. ANDERSON CONSTRUCTION CO., INC.	\$ 506,400			1						+
170173	S7Z62520	JPC GROUP, INC.	\$ 219,612			1						+
		Petrongolo Contractors, Inc.	\$ 209,340			1						+
		R F DESIGN & INTEGRATION INC	\$ 32,000			1			R F DESIGN & INTEGRATION INC	Wht Fem	\$ 32,000	100.00%
170716	S7Z6255S	DBT TRANSPORTATION SERVICES LLC	\$ 61,000			1			ICT BEGION & INTEGRATION INC	Wilteren	ÿ 32,000	100.0070
170863		BEARING & DRIVE SOLUTIONS INC	\$ 99,325									
	S7Z62650	TOTAL ACCESS GROUP	\$ 818,303									
	S7Z62670	INDEPENDENT HARDWARE INC	\$ 133,500									†
170678	S7Z62670	JAMES DOORCHECK INC	\$ 113,200									
170466	S7Z62740	ELLIOTT LEWIS CORP.	\$ 2,706,180									
	S7Z62760	ALWAYS MOVING LLC		ALWAYS MOVING LLC	Af Amer Male	\$	403,234					1
170545	S7Z62770	RIVERSIDE MATERIALS INC	\$ 2,555,665									1
170546	S7Z62770	RIVERSIDE MATERIALS INC	\$ 100,000									
		T D P S MATERIALS	\$ 4,912,499									
		T D P S MATERIALS	\$ 100,000									
	S7Z62780	CHARLES W ROMANO CO	\$ 191,320									
170715	S7Z62790	DELAWARE VALLEY LIFT TRUCK INC	\$ 162,586			1	-					
	S7Z62800	INDEPENDENCE CONSTRUCTORS CORP	\$ 183,800			 				ļ		4
	S7Z62800	M & M LAWN CARE EAST INC	\$ 90,675			 				ļ		4
170339	S7Z62800	TOWNSCAPES INC	\$ 32,000			!				ļ		\perp
		ELLIOTT LEWIS CORP.	\$ 66,350			!				ļ		\perp
	S7Z63020	SMITH BLAIR INC	\$ 167,356			 				!		1
		BEARING & DRIVE SOLUTIONS INC	\$ 32,000	DAW NO DDA W NOVOS		-	225 :-			ļ		+
170667	S7Z63160	PAIK INC DBA KLINGHOFFER CARPETS		PAIK INC DBA KLINGHOFFER CARPETS	Af Amer Male	\$	238,495			 	-	+
	S7Z63170	LAURAB INC	\$ 195,470			+			ADVANT EDGE COLLITIONS OF MIDDLE AT AN	M/ht For	6 64 675	100.000
	S7Z63240	ADVANT-EDGE SOLUTIONS OF MIDDLE ATLANTIC	\$ 61,875		-	1			ADVANT-EDGE SOLUTIONS OF MIDDLE ATLAN	wnt Fem	\$ 61,875	100.00%
170791 170859	S7Z63290	CRAFTMASTER HARDWARE LLC	\$ 32,001 \$ 197.893			+				 		+
170859	S7Z63380 T7Z63490	WEEDS INC	\$ 197,893 \$ 241,443			1			SOLITH IEDSEV BADED DRODUCTS	1	\$ 241,443	+
170591	17203490	SOUTH JERSEY PAPER PRODUCTS		+		Ś	054.005	2 2201	SOUTH JERSEY PAPER PRODUCTS	 		
		TOTAL CITYWIDE	\$ 36,688,397	<u> </u>		>	854,885	2.33%	<u> </u>	ļ	\$ 1,340,731	3.65%
ļ		LESS FEW or NO/SOLE SOURCE	\$ 9,303,774]		L .]	ļ		+
		LESS FEW or NO/SOLE SOURCE	\$ 27,384,623			\$	854,885	3.12%			\$ 1,340,731	4.90%

PAGE 46

CITY WIDE CONTRACT ACTIVITY FISCAL YEAR 2017

Contract	Bid#	Description	Commodity	Company Name	Bid Amount
170117	S6XN989S	City Commissioners: Annual Network Support and Software Maintenance of Danaher Voting System		ELECTEC INC	\$255,080.88
170333	S7WL663S	Process Control System		A B B INC	\$210,000.00
170120	T6Z61840	Paints and Related Supplies - Sch. 50		SHERWIN WILLIAMS CO	1,289,454
170126	S7Z62530	Police Helicopter Maintenance -Sch. 348		STERLING CORP D/B/A STERLING HELICOPTER	1,378,375
170128	S7Z62250	Lumber - Sch. 584		AMERICAN FOREST PRODUCTS d/b/a TULNOY LUMBER	286,599
170137	S7Z62270	Paper Stock - Sch 143		LINDENMEYR MUNROE	32,001
170138	S7Z62270	Paper Stock - Sch 143		PAPER MART INC	495,000
170139	S7Z62270	Paper Stock - Sch 143		UNISOURCE WORLDWIDE INC	495,000
170153	S7Z62130	Cranes and Hoist - Sch. 2004		AMERICAN CRANE & EQUIP CORP	162,055
170178	T6Z62220	Elevator/Escalator Maintenance and Repair Services for the Dept. of Public Property (Various Locations) - Sch. 402-08		OTIS ELEVATOR CO	\$661,990.00
170181	S7Z63150	Powdered Activated Carbon		CABOT NORIT AMERICAS INC	\$1,726,780.00
170186	S7Z62290	Oil & Gas Burner/Boiler Maintenance - Schedule 40		Devine Brothers, Inc.	\$989,287.68
170195	S7XU8290	Water: Repair Service and Parts Oxygen Generation and Activated Sludge System		SOLUTIONWERKS INC	\$170,160.00
170197	U7Z62150	Repair, Maintencance and/or Engineering Services for Electrical Equipment and Systems - Sch. 927		LONGO ELECTRICAL MECHANICAL INC	\$44,640.00
170198	U7Z62150	Repair, Maintencance and/or Engineering Services for Electrical Equipment and Systems - Sch. 927		CHARLES W ROMANO CO	\$499,967.00
170350	S7Z62200	Refurbishing, Retrofitting, Installation, and Replacement Parts for Safety Vehicles - Sch. 990		EMERGENCY ACCESSORIES & INSTALLATION	\$292,465.57
170351	S7Z62200	Refurbishing, Retrofitting, Installation, and Replacement Parts for Safety Vehicles - Sch. 990		HAVIS INC	\$314,918.75

\$9,303,773.95

			PERSONAL AND PROFESSIONAL FISCAL YEAR 20	CONTRACT ACTIVIT	Υ					
			MBE				WBE			
CONTRACT#	VENDOR NAME	BID AMOUNT	NAME	RACE	\$	%	NAME	RACE	\$	%
1120564-07	AVIATION First Transit, Inc (subsidiary of FirstGroup)	\$ 12.157.721	Stephen Elliott Co., Inc.	Af Amer Male	\$ 1,139,701	0.37%	FILLY OIL INC	Wht Fem	\$ 18,728	0.15%
	AECOM Technical Services, Inc.		CH Planning, Inc	Asian Male	\$ 4,000		Hill Environmental Group, Inc.	Wht Fem	\$ 4,000	
			GTS Consultants, Inc.	Asian Male	\$ 1,000		G & C Environmental Services	Wht Fem	\$ 4,000	
						\vdash	PATRICIA ANN QUIGLEY AMRO ENVIRONMENTAL LAB CORP	Wht Fem Wht Fem	\$ 6,000 \$ 6,000	6.00%
	Urban Engineers, Inc.		Tri-State Aviation, Inc./dba DY Consultants	Af Amer Male	\$ 13,500	3.20%				
	Daroff Design Inc. + DDI Architects PC Faith Group, LLC	\$ 1,500,000 \$ 800,000					Faith Group, LLC Faith Group, LLC	Wht Fem Wht Fem	\$ 299,853 \$ 800,000	
	AVK Consulting, Inc.	\$ 100,000					AVK Consulting, Inc.	Wht Fem	\$ 100,000	
			American Geotechnical & Environmental Services, Inc.	Asian Male	\$ 19,650	4.65% 6.87%				
1520387-03	ICF Resources, LLC	\$ 100,000	Airport Design Consultants, Inc. Sills Communications, Inc.	Af Amer Male Asian Male	\$ 29,000 \$ 15,000		Quest Corporation of America, Inc.	Wht Fem	\$ 5.000	5.00%
			omo communications, mo.	7 total i ivalo	10,000	10.0070	addot corporation or renorma, inc.	- WILLIAM	0,000	0.00%
1620134-02	ELECTRONIC DATA, INC.	\$ 331,884								
1620156-03	CDA& I Architecture and Interiors, LTD	\$ 547,200	Kelly/Maiello, Inc.	Af Amer Male	\$ 82,080	15.00%	HUNT ENGINEERING CO	Wht Fem	\$ 5,472	1.00%
			CSA Central, Inc.	Hisp Amer Mal	\$ 107,000	19.55%	Gallini Hemmann, Inc.	Wht Fem	\$ 5,472	1.00%
			Trizen	Af Amer Male	\$ 53,500		Envision Consultants, LTD.	Wht Fem Wht Fem	\$ 32,832 \$ 10,944	
							ARCHITECTURAL LIGHTING DESIGN, LLC Malish Design	Wht Fem	\$ 5.000	
							e Phase, Inc.	Wht Fem	\$ 53,500	
-	 		<u> </u>	1	-		HUNT ENGINEERING CO	Wht Fem	\$ 107,000 \$ 32,100	19.55% 5.87%
1620378-01	Schuylkill River Development Corporation (Non-profit prime)	\$ 4,500,000	Demattei Wong Architecture, Inc.	Asian Male	\$ 1,070,000		Richard Grubb and Associates, Inc. PATRICIA ANN QUIGLEY	Wht Fem Wht Fem	\$ 32,100 \$ 107,000	
		+ 1,000,000	CMTS	Af Amer Male	\$ 866,700	19.26%	CGC Geoservices, LLC	Wht Fem	\$ 107,000	19.55%
			Delon Hampton & Associates, Chartered	Af Amer Male	\$ 866,700		KB Enviornmental Sciences, Inc.	Wht Fem Wht Fem	\$ 214,000	
	 		WESTCHESTER ENVIRONMENTAL, LLC ACT-1 Group, Inc., dba Agile-1	Asian Male	\$ 428,000 \$ 160,500		Carolyn White Wallis Portfolio Associates, Inc.	Wht Fem Wht Fem	\$ 321,000 \$ 15,000	58.66% 2.74%
	Campbell-Hill Aviation Group, LLC		Portfolio Associates, Inc.	Af Amer Male	\$ 15,000	15.00%		- WHET OH	¥ 10,000	2.7-170
1720014-03	Campbell-Hill Aviation Group, LLC	\$ 100,000					Malish Design		\$ 5,000	0.11%
	 						 	+		
1720332-01	RS&H, Inc.	\$ 400,000	RDM International, Inc.	Af Amer Male	\$ 20,000	5.00%	AMY S GREENE ENVIRONMENTAL CONSULTANTS, INC	Wht Fem	\$ 20,000	5.00%
			KS Engineers, P.C.	Asian Male	\$ 20,000	5.00%				
	_		Airport Design Consultants, Inc. American Geotechnical & Environmental Services, Inc.	Af Amer Male Asian Male	\$ 40,000 \$ 20,000	10.00% 5.00%			<u> </u>	-
1720344	JT GOLDSTEIN	\$ 125,000	American Costostinical & Environmental Convictor, inc.	7 total maio	20,000	0.0070				
1720659	The North Highland Company, LLC	\$ 158,000	Trizen	Af Amer Male	\$ 47,400	30.00%	Sonya Weigle, Inc.	Wht Fem	\$ 47,400	30.00%
1720659-01	The North Highland Company, LLC	\$ 242,000	Trizen	Af Amer Male	\$ 72,600	30.00%	Sonya Weigle, Inc.	Wht Fem	\$ 72,600	30.00%
1520385-03	INTERVISTAS CONSULTING, INC.		Portfolio Associates, Inc.	Af Amer Male	\$ 30,000	15.00%	Malish Design	Wht Fem	\$ 10,000	
1520387-02	ICF Resources, LLC	\$ 100,000	Sills Communications, Inc.	Af Amer Male	\$ 15,000	15.00%	Quest Corporation of America, Inc.	Wht Fem	\$ 5,000	5.00%
1620015-02	AECOM Technical Services, Inc.	\$ 625,000					Jacobson, LLC d/b/a Jacobson Strategic Communications	Wht Fem	\$ 402,000	64.32%
1620259-01	Converse Winkler Architecture	\$ 400,000	CSA Central. Inc.	Hisp Amer Mal	\$ 80,000	20.00%	HUNT ENGINEERING CO	Wht Fem	\$ 20,000	5.00%
1720006-01	AECOM Technical Services, Inc.		Arora Engineers, Inc	Asian Male	\$ 125,000	12.50%	Vic Thompson Company	Wht Fem	\$ 150,000	15.00%
	<u> </u>		The McKissack Group	Af Amer Male	\$ 100,000	10.00%				
1/20319-01	Atkins North America, Inc.	\$ 600,000	CHILTON ENGINEERING INC KS Engineers, P.C.	Asian Male Asian Male	\$ 50,000 \$ 150,000	25.00%		+		-
			Sci-Tek Consultants, Inc.	Af Amer Male	\$ 100,000	16.67%	1			
4000005.05			Airport Design Consultants, Inc.	Af Amer Male	\$ 100,000 \$ 194,608	16.67%		144.5		4.470/
1320085-05	Hill International, Inc.	\$ 2,054,000	GRACE KNIGHT & Co., LLC	Af Amer Male	\$ 194,608		Zweig, Ramick,& Associates Susan Bailey	Wht Fem Wht Fem	\$ 24,000 \$ 83,645	
							IVERSON ASSOCIATES I	Wht Fem	\$ 501,423	
1420316-04	AECOM Technical Services, Inc.	\$ 150,000	G & C Environmental Services	Af Amer Male Af Amer Male	\$ 3,500		Hill Environmental Group, Inc.	Wht Fem Wht Fem	\$ 4,000	
	 		CH Planning, Inc GTS Consultants, Inc.	Af Amer Male Af Amer Male	\$ 4,000 \$ 2.000		AMRO ENVIRONMENTAL LAB CORP PATRICIA ANN QUIGLEY	Wht Fem	\$ 5,000 \$ 15,000	0.24% 0.73%
				7474HOT Maio	2,000	1.0070	THINGS THE GOIDE			
1520008-03	LeighFisher Inc.	\$ 732,500					Strategy Solutions, Inc.	Wht Fem	\$ 470,000	64.16%
1520009-03	AVK Consulting, Inc.	\$ 1,200,000	Unison Consulting, Inc.	Af Amer Male	\$ 100,000	8,33%	AVK Consulting, Inc.	Wht Fem	\$ 250,000	20.83%
		1,250,000	Ricondo & Associates, Inc.	Af Amer Male	\$ 200,000	16.67%	Frasca & Associates, LLC	Wht Fem	\$ 35,000	2.92%
			A.L. Jackson & Company, P.A.	Af Amer Male	\$ 150,000	12.50%	Strategic Partners & Associates	Wht Fem	\$ 2,500	0.21%
	_						AirProjects, Inc. Mary A. Lynch	Wht Fem Wht Fem	\$ 50,000 \$ 2,500	
1620015-01	AECOM Technical Services, Inc.	\$ 350,000	Kelly/Maiello, Inc.	Af Amer Male	\$ 17,500	5.00%	Jacobson, LLC d/b/a Jacobson Strategic Communications	- WILL COM	\$ 35,000	
			CHILTON ENGINEERING INC	Native/Hawai	\$ 14,000	4.00%	CH Planning, Inc	Af Amer Fem	\$ 35,000	10.00%
	 			1	 		PATRICIA ANN QUIGLEY KMJ Consulting, Inc.	Asian Fem Wht Fem	\$ 10,500 \$ 10,500	
1720006	AECOM Technical Services, Inc.	\$ 1,500,000	The McKissack Group	Af Amer Male	\$ 150,000	10.00%	The Robert B. Balter Company	Wht Fem	\$ 75,000	
			KS Engineers, P.C.	Asian Male	\$ 75,000	5.00%				lacksquare
1720007	HNTB Pennsylvania, Inc.	\$ 2.000.000	Arora Engineers, Inc The McKissack Group	Asian Male Af Amer Male	\$ 75,000 \$ 400,000	5.00%	HUNT ENGINEERING CO	Wht Fem	\$ 20,000	1.00%
20007		Ψ 2,000,000	SCOTLANDYARD SECURITY SVC	Af Amer Male	\$ 20,000	1.00%	Envision Consultants, LTD.	Wht Fem	\$ 120,000	6.00%
			McKnight International	Af Amer Male	\$ 20,000		The Robert B. Balter Company	Wht Fem	\$ 120,000	
1720008	Michael Baker International, Inc.	\$ 2,000,000	Arora Engineers, Inc BREE & Associates, Inc.	Asian Male Af Amer Male	\$ 200,000 \$ 80,000	10.00%	HUNT ENGINEERING CO The Robert B. Balter Company	Wht Fem Wht Fem	\$ 60,000 \$ 50,000	3.00% 2.50%
			Airport Design Consultants, Inc.	Af Amer Male	\$ 200,000	10.00%	Envision Consultants, LTD.	Wht Fem	\$ 80,000	
1720014	Campbell-Hill Aviation Group, LLC		Portfolio Associates, Inc.	Af Amer Male	\$ 15,000	7.50%	Malish Design	Wht Fem	\$ 10,000	5.00%
			Maroro Engineero Inc	Asian Male	\$ 200,000	20.00%	Faith Group, LLC	Wht Fem	\$ 600,000	60.00%
1720213	Faith Group, LLC	\$ 1,000,000	Arora Engineers, Inc							
	Fairn Group, LLC Milligan & Company, LLC		KS Engineers, P.C. KellyMaiello, Inc. Milligan & Company, LLC	Asian Male Af Amer Male	\$ 50,000 \$ 50,000	5.00% 5.00%				

		_	PERSONAL AND PROFESSIONAL FISCAL YEAR 2	CONTRACT ACTIVI	гү					_
-			MBE				WBE			
CONTRACT# \	VENDOR NAME	BID AMOUNT	NAME	RACE	\$	%	NAME	RACE	\$	%
1320426-05	CLEAN RENTAL SVC., INC.	\$ 220,000				=	Moye IT Consulting, LLC	Wht Fem	\$ 75,000	
1220625 04 5	Rumo Engineering Inc	¢ 465.034	Kelly/Maiello, Inc.	Af Amer Male	\$ 95,000	20.200	PATRICIA ANN QUIGLEY 6 A K M Construction Services. Inc.	Wht Fem Wht Fem	\$ 20,000 \$ 24,000	
1320025-04	Burns Engineering, Inc.		BREE & Associates, Inc.	Af Amer Male	\$ 95,000	9.66%		vvnt rem	\$ 24,000	5.15%
	Burns Engineering, Inc.	\$ 250,000								
1420315-03 V	Neston Solutions, Inc	\$ 400,000		Native/Hawai	\$ 4,000	1.00%	6		4	
-			Batta Environmental Associates, Inc. NICHE CONSULTANTS, INC.	Asian Male Asian Male	\$ 16,000 \$ 4,000	4.00% 1.00%	ó	+	+	<u> </u>
			Mid-Atlantic Environmental Laboratories, Inc.	Native/Hawai	\$ 32,000	8.00%	6	+	+	1
1420317-03 E	Elliott Lewis Corp.	\$ 4,677,797	Powersoly, Inc	Asian Male	\$ 33,680	0.72%	M F R Consultants Inc.	Wht Fem	\$ 83,733	1.79%
			FutureNET, Inc.	Af Amer Male	\$ 706,815	15.11%	6			
1420210 02 0	Parkway Corporation	\$ 2502420	LARRY C MCCRAE INC ALPHA OFFICE SUPPLIE	Af Amer Male Af Amer Male	\$ 1,063,263 \$ 43,426	22.73%	% Careers USA	Wht Fem	\$ 676,959	19.33%
1420316-03 F	Parkway Corporation	\$ 3,502,120	ALPHA OFFICE SUPPLIE	Al Amer Male	\$ 43,420	1.2470	PARAGON UNIFORMS	Wht Fem	\$ 42,375	
1520007-03 F	Fuseideas, LLC	\$ 160,000	Strategy-Realization LLC	Af Amer Male	\$ 20,000	12.50%	%			
1520386-02	GRA, Inc.	\$ 100,000	CH Planning, Inc	Af Amer Fem	\$ 15,000	15.00%	% CGH Technologies, Inc.	Wht Fem	\$ 5,000	3.13%
1520432-02	ODIZ MUM II O	e 400.000	Milliana & Canana III C	Af Amer Male	\$ 20,000	20.00%	Mary A. Lynch	Wht Fem	\$ 5,000	5.00%
	C&S Engineers, Inc.		Milligan & Company, LLC Tri-State Aviation, Inc./dba DY Consultants	Asian Male	\$ 20,000	22.50%				+
1020010-03	Sao Engineers, inc.	\$ 200,000	CH Planning, Inc	Af Amer Fem	\$ 27,000	13.50%		+	+	
1620245-01 F	Parkway Garage Inc.	\$ 5,109,880	P & W Starr Janitorial Services	Af Amer Fem	\$ 242,052	4.74%	62J, LLC d/b/a Proshred Security	Wht Fem	\$ 17,700	
			ALPHA OFFICE SUPPLIE	Af Amer Male	\$ 68,268	1.34%	% Careers USA	Wht Fem	\$ 856,607	
1620220 02 T	FranSystems Corporation	\$ 500,000	M & S Engineering Services, Inc.	Asian Male	\$ 16.000	2 200	PARAGON UNIFORMS Meliora Environmental Design, LLC	Af Amer Fem Wht Fem	\$ 76,043 \$ 37,000	
1020336-02	Hansystems corporation	\$ 500,000	CSA Central, Inc.	Hisp Amer Mal	\$ 50,000	10.00%	% Converse Winkler Architecture	Wht Fem	\$ 13,000	
			CHILTON ENGINEERING INC	Native/Hawai	\$ 10,000	2.00%		Wht Fem	\$ 5,000	1.00%
						=	PROMATECH INC	Wht Fem	\$ 35,000	
1720014-01	Campbell-Hill Aviation Group, LLC		Portfolio Associates, Inc.	Af Amer Fem	\$ 30,000		% Malish Design	Wht Fem	\$ 5,000	
1720257 F	Parsons Brinckerhoff, Inc.	\$ 800,000	RDM International, Inc. KS Engineers, P.C.	Native/Hawai Asian Male	\$ 16,000 \$ 56,000		% JBC ASSOCIATES INC % DK Consultants, LLC	Wht Fem Wht Fem	\$ 16,000 \$ 80,000	2.00%
h			INO Engineera, 1 .O.	Asian ware	\$ 30,000	7.0070	Envision Consultants, LTD.	Wht Fem	\$ 56,000	
							TREC Group Inc.	Wht Fem	\$ 16,000	2.00%
	JBC ASSOCIATES INC	\$ 1,000,000	Arora Engineers, Inc	Asian Male	\$ 50,000	5.00%	% Roofing Resources, Inc.	Wht Fem	\$ 10,000	
1720319 A	Atkins North America, Inc.	\$ 800,000	Sci-Tek Consultants, Inc. CHILTON ENGINEERING INC	Af Amer Male Native/Hawai	\$ 32,000 \$ 32,000	4.00%	6 Daroff Design, Inc 6 ED3 Consultants, Inc.	Wht Fem Wht Fem	\$ 32,000 \$ 40,000	4.00% 5.00%
-			KS Engineers, P.C.	Asian Male	\$ 32,000	4.00%		vvnt rem	\$ 40,000	5.00%
			Airport Design Consultants, Inc.	Af Amer Male	\$ 40,000	5.00%		+	+	
1720320 J	Johnson, Mirmiran & Thompson	\$ 800,000	Arora Engineers, Inc	Asian Male	\$ 80,000	10.00%		Wht Fem	\$ 40,000	5.00%
			RDM International, Inc.	Native/Hawai	\$ 56,000	7.00%	6			
1720328 F	Professional Systems Engineering, LLC	\$ 800.000	Airport Design Consultants, Inc. CSA Central, Inc.	Af Amer Male Hisp Amer Mal	\$ 88,000 \$ 32,000	11.00%	% Ramla Benaissa Architects, LLC	Wht Fem	\$ 32.000	4.00%
1720020	Total State of State of Engineering, E20	\$ 000,000	ARMAND CORPORATION	Af Amer Fem	\$ 32,000		Moye IT Consulting, LLC	Wht Fem	\$ 32,000	
			Olaiya Studio, LLC	Hisp Amer Mal	\$ 32,000	4.00%	6			
1720332 F	RS&H, Inc.	\$ 300,000	RDM International, Inc.	Native/Hawai	\$ 15,000		% AMY S GREENE ENVIRONMENTAL CONSULTANTS, INC	Wht Fem	\$ 15,000	5.00%
+			KS Engineers, P.C. American Geotechnical & Environmental Services, Inc.	Asian Male Asian Male	\$ 15,000 \$ 15,000	5.00%	<u>•</u>	+	+	1
			Airport Design Consultants, Inc.	Af Amer Male	\$ 30,000	10.00%		_		
1720418		\$ 100,000					AVK Consulting, Inc.	Wht Fem	\$ 80,000	80.00%
1720121 A	African Cultural Alliance of North America	\$ 175,000 \$ 220,000					African Cultural Alliance of North America	Af Amer Fem Wht Fem		
	CLEAN RENTAL SVC., INC. AVIATION TOTAL	\$ 220,000 \$ 57,742,121			\$ 12,515,612	21.68%	AM Truck & Auto Repairs	vvnt Fem	\$ 22,000 \$ 8,306,386	
	LESS FEW OR NO	\$ 37,742,121			\$ 12,515,012	21.00/6	4	+	\$ 6,300,360	14.35 /6
1	AVIATION LESS FEW OR NO	\$ 57,742,121			\$ 12,515,612	21.68%	<u>k</u>	+	\$ 8,306,386	14.39%
f		* ***,***			,,		†	+	,,	
E	BEHAVIORAL HEALTH/INTELLECTUAL DISABILITY					1		1	1	
1720126-01	Sage Communications Partners	\$ 13,760					Sage Communications Partners	Wht Fem	\$ 13,760	100.00%
	Chad Dion Lassiter	\$ 35,000								
	Mitchell & Titus, LLP FHS Consulting LLC	\$ 150,000 \$ 32.000	Mitchell & Titus, LLP	Af Amer Male	\$ 150,000	100.00%	0	+	+	+
	The Wedge Medical Center, Inc	\$ 80,000			 	$\overline{}$	+	+	+	1
1620099 F	Paul E. Poplawski, Ph.D., LLC	\$ 125,460	Paul E. Poplawski, Ph.D., LLC		\$ 125,460	100.00%	6		1	
1620114 A	Achara Consulting, Inc.	\$ 120,000	Achara Consulting, Inc.	Af Amer Fem	\$ 120,000	100.00%	6		+	
	Paul E. Poplawski, Ph.D., LLC	\$ 120,000 \$ 160,000		Af Amer Fem	\$ 120,000 \$ 160,000	100.00%	ο <u></u>	+	+	+
	Achara Consulting, Inc. Performance Plus International, Inc		Achara Consulting, Inc. Performance Plus International, Inc	Af Amer Hem Af Amer Male	\$ 694,090	100.00%	6	+	+	+
	Patricia A. Griffin, Ph.D.	\$ 90,000					Patricia A. Griffin, Ph.D.	Wht Fem	\$ 90,000	100.00%
1620099-01	Coelho Consulting INC	\$ 143,160	Coelho Consulting INC	Asian Male	\$ 143,160	100.00%	6			
	Supportive Behavioral Resources, Inc.	\$ 201,646		1	ļ		Supportive Behavioral Resources, Inc.	Wht Fem Wht Fem	\$ 201,646	
	Geller and Grossman Speech Services Pamela J. Woll	\$ 15,000,000 \$ 60,000		+	1		Geller and Grossman Speech Services	vvnt Fem	\$ 15,000,000	100.00%
	Sage Communications Partners	\$ 200,000		1	1	$\overline{}$	Sage Communications Partners	Wht Fem	\$ 200,000	100.00%
1720443 J	Joel Avery Public Relations Consultant	\$ 118,000					Joel Avery Public Relations Consultant		\$ 118,000	
	Trevor R Hadley	\$ 100,000	NGC D. L. II.	L		400.555	v		+	
	MEE Productions Inc Resilient Business Solutions, LLC	\$ 50,145 \$ 840,000	MEE Productions Inc	Asian Male	\$ 50,145	100.00%	Resilient Business Solutions, LLC	Wht Fem	\$ 840,000	100.00%
								- will relii	1	
ļ <u>!</u>	BEHAVIORAL HEALTH/INTELLECTUAL DISABILITY	\$ 18,333,261		1	\$ 1,562,855	8.52%	<u> </u>	+	\$ 16,463,406	89.80%
 							<u> </u>			1
E	BOARD REVIEW OF TAXES								 	
	Keystone Appraisal Company	\$ 60,000		ļ	ļ		Keystone Appraisal Company	+	\$ 60,000	
ļ <u>!</u>	BOARD REVIEW OF TAXES	\$ 60,000		1	\$ -	0.00%	<u> </u>	+	\$ 60,000	0.00%
1		_		ļ				+		_
1						4	1			
	COMMERCE EConsult Solutions, Inc	\$ 7E 000	Milligan & Company, LLC	Af Amer Male	\$ 22.950	30.60%	vi	+	+	

STATE APPROPRIES				PERSONAL AND PROFESSIONAL (FISCAL YEAR 20	CONTRACT ACTIVIT	Υ					
				MBE	L			WBE			
Description Description	CONTRACT#	VENDOR NAME	BID AMOUNT		RACE	\$	%	NAME	RACE	\$	%
Description Description		DISTRICT ATTORNEY									
March 1997 March 2005 Mar	1720391-01	The IQ Business Group						The IQ Business Group		\$ 85,000	
Proceedings											
Marked Processor Company 1	1720357-01	Drugscan, Inc. DISTRICT ATTORNEY	\$ 140,000 \$ 237,000			s -	0.00%		+	\$ 85.000	0.00%
MANUAL						Ť	0.0070			\$ 00,000	0.0070
1		DISTRICT ATTORNEY	\$ 97,000			\$ -	0.00%			\$ 85,000	87.63%
1		FINANCE									
March Marc	1520558-02	IHS Global Inc.		ALPHA OFFICE SUPPLIE	Af Amer Male	\$ 9,000	17.00%				
Second Column Second Colum						l .					
Teacher Company Comp					Af Amer Male	\$ 50,000	100.00%		+		
Table	1420143-03	Schaff & Young, PC	\$ 500,000				,				
	1420144-03	Gallagher & Turchi, P.C.									
March Marc											
Tell Tell	1420147-03	Merkin Shotland, PC	\$ 500,000								
March Basses					Af Amer Molo	\$ 500,000	100 00%	Naples Law, LLP	Wht Fem	\$ 500,000	100.00%
1,000,000 1,00					Al Amer Male	\$ 500,000	100.00%		+		
Section Sect	1420088-03	XEROX State & Local Solutions	\$ 1,412,500	PRWT Services Inc.	Af Amer Male	\$ 282,500	20.00%				
Section Company Comp					Af Am F	¢ 050.000	100.000				
First name of Management A. African From A									1		\vdash
1,000000000000000000000000000000000000		20 p 20 10 20 10 10 10 10 10 10 10 10 10 10 10 10 10	, -,,000	First Insurance Management		\$ 204,000	3.25%				
	4500000 00	The Corbert Correction	6 007 :	A V International, Inc.		\$ 800,000	12.73%				
									1	1	
17003	1620195-01	Obermayer, Rebmann, Maxwell & Hippel, LLP	\$ 500,000								
17/2016 Am Prince Service Control 1.C											
15000000 The Outbast Control Sub-Paris 1		Howarth Occupational and Environmental Consulting, P.C.	\$ 150,000	5			45.000/	Howarth Occupational and Environmental Consulting, P.C.	Wht Fem	\$ 150,000	100.00%
Secretary Secr				Financial Integrity Resources Management, LLC	At Amer Male	\$ 5,400	15.00%				
PARKE								Strehlow & Associates, Inc.	Wht Fem	\$ 55,000	11.00%
Fig. Fig.					Af Amer Fem						
		FINANCE	\$ 15,800,266			\$ 4,240,863	26.84%			\$ 1,205,000	7.63%
1709-02 Consideral Parallin Centers of the Southweek PA		FIRE									
179013 3AP America inc. \$ 5,000	1220380-08	Intermedix Holdings, Inc. d/b/a Intermedix	\$ 2,000,000	M F R Consultants Inc.	Af Amer Male	\$ 70,000	3.50%	Code 3 Billing Services, Inc.	Wht Fem	\$ 330,000	16.50%
179042 Ohse Engineering LLC						\$ 40,000		CAD America Inc		¢ 50,000	
170042 Oxistron Structure Engineering LLC \$ 2,000 \$ 2,000 \$ 5,0						\$ 25,000	100.00%	SAF AIRBIGAIRG		\$ 30,000	
1720/330 Advanta Inc.	1720424	Dickinson Structural Engineering LLC	\$ 25,000					Dickinson Structural Engineering LLC		\$ 25,000	
1200000 Protection 1200000 M. F. R. Commutants Inc. At Annat Male \$ 66,000 3,00% 60000 8 100 1	1720432	Daniels Consulting Engineers, LLC	\$ 25,000	Daniels Consulting Engineers, LLC							
FIRE					Af Amer Male	,		Code 3 Billing Services Inc	Wht Fem	\$ 313,500	16.50%
143012-03 Dumbar Ammorade Inc.	1220000 01	FIRE			711711101 Wale				WHE FORM		
143012-03 Dumbar Ammorade Inc.											
14205563 Other Southers LLC			\$ 40,000		-						
1600161-01 Strakey Arts	1420525-03	Online Solutions, LLC									
172024-202 MEE Productions inc	1420136-02	Alpha Medical Group, Ltd.	\$ 1,565,530					Alpha Medical Group, Ltd.		\$ 1,565,530	
142012-23 General Healthcare Resources, Inc. \$ 652,311			\$ 73,871	MFF Productions Inc	 	\$ 150,000	100 00%				
152009-02 Mark W. Rovinski, CPA, LLC \$ 6.4,625					<u> </u>	130,000	130.0076		1		
1520042-02 Health Business Systems	1520093-02	Mark W. Rovinski, CPA, LLC			1						
1520032-01 Mighty Engine, Inc. \$ 327,098 Mighty Engine, Inc. \$ 327,098 Mighty Engine, Inc. \$ 10,000 \$ 10,000%	1520096-02 1520462-02	Health Business Systems							+		
162014-01 Soup & Healthcare Consulting & Management, LLC S 110,000 11720224 MEE Productions inc S 102,216 MEE Productions inc S 102,216 MEE Productions inc S 102,216 MEE Productions inc S 102,216 MEE Productions inc S 102,216 MEE Productions inc S 102,216 MEE Productions inc S 102,216 MEE Productions inc S 102,216 Mee Productions inc S 102,216 Mee Productions inc S 102,216 Mee Productions inc S 102,216 Mee Productions inc S 102,216 Mee Productions inc S 102,216 Mee Productions inc S 102,216 Mee Productions inc S 102,216 Mee Productions inc S 102,216 Mee Productions inc S 102,216 Mee Productions inc S 102,216 Mee Productions inc S 102,000 Mee Production	1520523-01	Mighty Engine, Inc.	\$ 327,098		<u> </u>	\$ 327,098	100.00%				
142018-03 Alpha Medical Group, Ltd. \$ 999.999 Alpha Medical Group, Ltd. Wht Fem \$ 999.999 1 1720027 Tenet Health System Halhamann, L.L.C. \$ 200.000	1620144-01	Group 6 Healthcare Consulting & Management, LLC	\$ 110,000				40	Group 6 Healthcare Consulting & Management, LLC	Wht Fem	\$ 110,000	100.00%
1520253-03 Mighty Engine, Inc. \$ 8,726 Mighty Engine, Inc. Asian Fem \$ 8,726 1				MEE Productions Inc	At Amer Male	\$ 102,216	100.00%	Alpha Medical Group, 1 td.	Wht Fem	\$ 999 900	100.00%
Transport Tran					<u> </u>						
1720248 FOHC Reimbursement Advisor, Inc. \$ 25,000	1720022	Tenet Health System Hahnemann, L.L.C.	\$ 200,000								
172039 Better World Advertising Inc \$ 250,000		Urchard Software Corporation FOHC Reimbursement Advisor Inc.		 	+	 			1		
T20242-01 MEE Productions inc \$ 352,782 MEE Productions inc Af Amer Male \$ 352,782 100,00%	1720639	Better World Advertising Inc	\$ 250,000		<u> </u>				İ		
Seleve Media Group \$ 34,500	1720242-01	MEE Productions Inc	\$ 352,782	MEE Productions Inc	Af Amer Male	\$ 352,782	100.00%				
REALTH, DEPARTMENT OF PUBLIC \$ 5,867,263 \$ 932,096 15,62% \$ 2,935,005					-			Mighty Engine, Inc.	Wht Fem	\$ 250,750	100.00%
LESS FEW OR NOISOLE SOURCE \$ 1,523,473		HEALTH, DEPARTMENT OF PUBLIC			†	\$ 932,096	15.62%			\$ 2,935,005	49.19%
HUMAN SERVICES, DEPARTMENT OF		LESS FEW OR NO/SOLE SOURCE									
1320121-03 Precept Technologies \$ 658,944 Precept Technologies \$ 658,944 100,00%		HEALTH, DEPARTMENT OF PUBLIC	\$ 4,443,790		1	\$ 932,096	20.98%		1	\$ 2,935,005	66.05%
1320121-03 Precept Technologies \$ 658,944 Precept Technologies \$ 658,944 100.00%		HUMAN SERVICES, DEPARTMENT OF	+		t				1		
1320103-04 Steven Kaplan \$ 237,000	1320121-03	Precept Technologies		Precept Technologies		\$ 658,944	100.00%				
152025-03 PFM Group Consulting LLC \$ 200,000	1320136-06	Eastern Software Strategies Inc									
1720233-02 VisionQuest National, Ltd					 				1	1	
1420/23-03 Pee Wee Prep \$ 124.416 1520/23-03 Palmetto Pee Dee Behavioral Health \$ 6,570 1720/587 Triple P America \$ 320,700	1720233-02	VisionQuest National, Ltd	\$ 60,621		<u> </u>				1		
1720587 Triple P America \$ 320,700	1420423-03	Pee Wee Prep									
17-000 17-00 3 - 20,00 17-00 3 - 20,00 17-00					-				+		
1020200=01 [INCISITIATE \$ 2,2/19,907]	1620268-01	Netsmart	\$ 320,700		t				+		

Company Comp				PERSONAL AND PROFESSIONAL FISCAL YEAR 20	CONTRACT ACTIVIT	Υ					
Company Comp								was			
Total Tota	CONTRACT#	VENDOR NAME	BID AMOUNT		RACE	s	%		RACE	s	%
Company Comp	1720608	US Facilities	\$ 806,108		Af Amer Male	\$ 806,108					
Company Company Company Company Company Company Company Company Company Company Company Company Company Company Company Company Company Company Company Company Company Company Company Company Company Company Company Company Company Comp				Decilies Catanadas		6 405,000	22.740/				
				Bradley Enterprise		\$ 465,000	33./1%				
Proceedings	1720212	VisionQuest National, Ltd									
			\$ 63,875								
Section Sect				FutureNET, Inc.	At Amer Male	\$ 1,532,854	100.00%		1		
According Advanced to a Security Se								Firely Pediatric Services		\$ 87,600	100.00%
Company Comp	1420615-06	3300 Henry Avenue Operating Company, LP									
1.000000000000000000000000000000000000			\$ 329,475	Performance Plus International, Inc	Af Amer Male	\$ 329,475	100.00%				
1999 1999											
Marchell Marchell	1520280-04	425 Cedarcrest Road Operating Company, LP									
Second Second Column Annual	1520345-02	Blue Chip Technologies-US, Inc. d/b/a Guardian MPS		E			400.000				
March Marc		Ellison Group, The Forensic Mental Health Services TTC		Ellison Group, The		\$ 45,000	100.00%		1		
1,000.00 1,000.00			\$ 100,000	The Ladipo Group: Psychotherapy for Our Community, LLC	Af Amer Male	\$ 100,000	100.00%				
March Marc		The Ladipo Group: Psychotherapy for Our Community, LLC	\$ 100,000		Af Amer Male	\$ 100,000	100.00%				
	1520566-04	National Mentor Healthcare, LLC. D/B/A Pennsylvania Mentor							ļ		
March Process Services 1.5											
1700	1620477-01	Affinity Forensic Services LLC dba Pennsylvania Forensic Ass	\$ 56,911								
1-7500 Decent revers treat from the Company of		First Choice Home and Community Services		Internation Control Inc.	A = i =	e 000.05-	400.00		1		
1997 100 10			\$ 320,000	integrating ractors, inc.	Asian Male	320,000	100.00%		1		
1701171					İ				İ		
177927 Sex York Scholar College Co								Miss Marty's Pre-School	Wht Fem	\$ 214,536	
179000 Mode					1	 		<u> </u>	 		
175000 1750000 175000 175000 175000 175000 175000 175000 17500000 1750000 1750000 1750000 1750000 17500000 17500000 17500000 17500000 175000000000 175000000000000000000000									1		
179200 Content Annual Content Cont	1720276		\$ 30,000								
Triggs Markens Van Brown Copy											
1772020 A Chart Find Step		Cornell Abraxas Group, Inc.									
177906 1779											
177203 State Contents to											
1775019 Review Acquisition from \$ 68											
179211	1720263	Resolute Acquisition Corp.									
1770203 Assignment 1770203 Assignment	1720218	M F R Consultants									
172003			, , , , , , , ,					Resilient Business Solutions, LLC	Wht Fem	\$ 2,369,546	
17,000 Enterly Spheres (Springers for the Control Springers for th				CentillionZ/Zenosys		\$ 283,598					
1,000,000,000,000,000,000,000,000,000,0									1		
SCORE Performance Plus International Inc	1420423-03	Pee Wee Prep Educational Center	\$ 124,416	Pee Wee Prep Educational Center		\$ 124,416					
NAMAN SERVICES, DEPARTMENT OF 3, 24,482,389 1, 25,5164,270 1, 257,5164 1, 25	1620268-01	Netsmart Technologies, Inc.		2.6			400.000				
Company Comp	1520236-02			Performance Plus International, Inc	At Amer Male		100.00%			\$ 3,456,949	
MUMAN SERVICES, DEPARTMENT						\$ 0,104,070	11.0070			\$ 0,400,040	
122084-107 Schrader Harrison, Sepal Lewes, LIP \$ 20000		HUMAN SERVICES, DEPARTMENT OF	\$ 21,487,204			\$ 5,184,876	24.13%			\$ 3,456,949	16.09%
122084-107 Schrader Harrison, Sepal Lewes, LIP \$ 20000		A AND DED A DELICATION									
132094-03 Kotak Root LP			\$ 20,000					Marilyn Kutler - Woman Partner		\$ 20,000	
14/2039-24 Amort Delective Provide Provide Discost Exg \$ 210,000 100,009\$ 12/2039-24 Collectives, Private Investigation in Ex. The S 100,000 ALPHA OFFICE SUPPLIE All Amer Male \$ 3.00 3.00	1320804-03	Kutak Rock LLP	\$ 30,000					Wallyli Rudei - Wollairi artiel		\$ 20,000	
15039402 Detectives Private Investigations Inc., The \$ 10,000 APHA OFFICE SUPPLE All Amer Male \$ 3,000 3.39%, Savatoga Benefit Services, LLC With Fem \$ 3,600 150,000 150,000 20,	1420339-03	Marjorie Stern Jacobs, Esq	\$ 210,000					Marjorie Stern Jacobs, Esq		\$ 210,000	100.00%
1520393-02 Advanced Detective Bureau, Inc. TA D.O. Richardson S. Advanced Detect					Af Amor Molo	\$ -	2 200/	Carataga Banafit Candaga LLC	Wht Form	\$ 3,600	
152039-302 Advanced Detective Bureau, inc. TAA D.O. Richardson \$.	1320394-02	Detectives, Private investigators inc., The	\$ 100,000								
1820420-03 SalamanHenry (A Professional Corporation) S	1520393-02	Advanced Detective Bureau, Inc. T/A D.O. Richardson	\$ -			\$ -					
1620127-01 Center CRy Legal Reproductions, inc. \$ 150,000 Alpha OFFICE SUPPLIE Al Amer Male \$ 3,750 2,50% Target Office Products, inc. Whit Fem \$ 3,750 1620524 2,00mmunity Legal Services \$ 1,700,000 Educide Benefits Group, inc Hisp Amer Male \$ 10,540 0,62%				ALDUA OFFICE CURRUE							
1620523 Kaplan, Kirsch & Rockwell LLP S 75,000 Schndader, Harrison, Segal, Lewis, LLP S 75,000 Stradey Ronor Stevens & S 1,400,000 ALPHA OFFICE SUPPLIE A famer Male S 70,000 Stradey Ronor Stevens & Sound, LLP S 75,000 S 75,00					Af Amer Male	\$ 3.750	2.50%	Target Office Products Inc	Wht Fem	\$ 3.750	
1620523 Kaplan, Krisch & Rockwell LLP \$ 75,000				eXude Benefits Group, inc	Hisp Amer Mal	\$ 78,540	4.62%	g	***************************************	- 0,,00	
1620524 Schnader, Harrison, Sepal, Lewis, LLP \$ 250,000							0.62%				
1720217					1	 		<u> </u>	 		
1720330					†				1		
1720333 Salaman Grayson PC S 1,400,000 ALPHA OFFICE SUPPLIE Al Amer Male S 70,000 5.00% The Type Firm, LLC Al Amer fem S 70,000			\$ 1,400,000						Af Amer Fem		
WhambusGroup, Inc	4700000	Colonia Constant DO	e / 100 0	ALDUA OFFICE CURRUE	A6 A ** *	e 70.00	5.05		A4 A		
Target Office Products, Inc. Whit Fem \$70,000	1/20333	Salarnan Grayson PC	a 1,400,000	ALPHA OFFICE SUPPLIE	At Amer Male	a 70,000	5.00%				
Strainey Roon Stevens & Young, LLP \$ 75,000 Strainey Roon Stevens & Young, LLP \$ 75,000 Strainey Roon Stevens & Young, LLP \$ 75,000 Strainey Roon Stevens & Young, LLP \$ 75,000 Strainey Roon Stevens & Young, LLP \$ 75,000 Strainey Roon Stevens & Young, LLP \$ 75,000 Strainey Roon Stevens & Young, LLP \$ 75,000 Strainey Roon Stevens & Young, LLP \$ 75,000 Strainey Roon Stevens & Young, LLP \$ 75,000 Strainey Roon Stevens & Young, LLP \$ 75,000 Strainey Roon Stevens & Young, LLP \$ 75,000 Strainey Roon Stevens & Young, LLP \$ 75,000 Strainey Roon Stevens & Young, LLP S					İ						
1720440 Stradley Roons Stevens & Young, LLP \$ 75,000								Strehlow & Associates, Inc.			
1720434 Chambertain, Hrdllicka, White, Williams & Aughtry \$ 800,000	1720440	Stradlay Pagan Stayane & Vaying 11 P	¢ 75,000		1			Danielle Banks	Af Amer Fem	\$ 75,000	
1720425 Hangley Aronchick Sequil & Pudlin \$ 800,000 Ken Trujillo Hisp Amer Mal \$ 800,000 100,00%					<u> </u>				 		
152043-02 Marshall Dennehey Wamer Colema & Goggin \$ 20,000 Ahmad Zaffarese LLC Af Amer Male \$ 20,000 10,00%	1720425	Hangley Aronchick Segal & Pudlin	\$ 800,000								
1520203-02 Spector Gadon & Rosen, P.C. \$ 150,000 Dr. Raymond Patterson Af Amer Male \$ 50,000 100,00% Schnader, Harfson, Sepal, Lewis, LLP \$ 25,000 Carton L. Johnson Af Amer Male \$ 100,000 100,00% Schnader, Harfson, Sepal, Lewis, LLP \$ 25,000 Carton L. Johnson Af Amer Male \$ 100,000 100,00% Schnader, Harfson, Sepal, Lewis, LLP Schnader, Harfson, Harf	1520443-02	Marshall Dennehey Warner Coleman & Goggin									
1520014-02 Patterson, Raymond F, MD \$ 50,000 D. Raymond Patterson Af Amer Male \$ 50,000 100,00%		Acumen Group Incorporated Spector Gadon & Rosen, P.C.		Montage Software Systems, Inc.	Hisp Amer Mal	\$ 25,000	10.00%	Jennifer Myers Chalai	Wht Fem	\$ 150,000	
1220461-08 Schnader, Harrison, Segal, Lewis, LLP \$ 25,000 Marilyn Kutler, Esq. Wht Fem \$ 25,000 1120509-08 Archer & Greiner \$ 10,000 Carlton L Johnson Af Amer Male \$ 100,000 100.00% 1620224-01 Ballard Spahr LLP \$ Ahmad Zaffarese LLC \$ \$ \$ \$ 1720459 Eckert Seamans Cherin & Mellott, LLC \$ 30,000 \$ \$ \$ \$				Dr. Raymond Patterson	Af Amer Male	\$ 50,000	100.00%		******	- 100,000	
1620224-01 Ballard Spahr LLP \$ - Ahmad Zaffarese LLC \$ - 1720459 Eckert Seamans Cherin & Mellott, LLC \$ 30,000 \$ -								Marilyn Kutler, Esq.	Wht Fem	\$ 25,000	
1720459 Eckert Seamans Cherin & Mellott, LLC \$ 30,000			\$ 100,000		Af Amer Male	\$ 100,000	100.00%		1		
			\$ 30,000	Milliau Zalialese LLC	<u> </u>	<i>a</i> -			 		
								CCF Valuation Services		\$ 16,250	

			PERSONAL AND PROFESSIONAL (FISCAL YEAR 20	CONTRACT ACTIVIT	Υ					
			MBE				WBE		ļ.	l
CONTRACT#	VENDOR NAME	BID AMOUNT	NAME NAME	RACE	e	%	NAME WBE	RACE		9/_
1720553	Archer & Greiner		Carlton L Johnson	Af Amer Male	\$ 80,000		GRIESING LAW, LLC	ICAGE	\$ 20,000	70
	Bennett, Bricklin & Saltzburg LLC	\$ 100,000			\$ 2,000	2.00%	Strehlow & Associates, Inc.		\$ 11,000	
							ROMAN SENTRY SYSTEMS		\$ 2,000	
	A-1 Appraisers, LLC	\$ 50,000					Arrow Land Solution, LLC		\$ 2,500	
	One Atlantic Valuations LLC	\$ 50,000								
1720599	Sharon Suleta, Esquire, LEED AP	\$ 100,000					Sharon Suleta, Esquire, LEED AP		\$ 100,000	
	Clark Hill PLC Archer & Greiner	\$ 50,000 \$ 300,000	Carlton L Johnson	Af Amer Male	\$ 300,000	100.00%	GRIESING LAW, LLC		\$ 10,000	
	Employers Edge, LLC	\$ 300,000	Canton L Johnson	At Amer Male	\$ 300,000	100.00%	0	1		
	it's DONE! Courier	\$ 44,270						1		
	ANDRE C DASENT P C	\$ 150,000	Andre C. Dasent PC	Af Amer Male	\$ 150,000	100.00%		1		
	Sharon Suleta, Esquire, LEED AP	\$ 150,000	Andro O. Buscinti O	7 ti 7 ti ilor Midio	100,000	100.007	Sharon Suleta, Esquire, LEED AP	Wht Fem	\$ 150,000	
	Detectives, Private Investigators Inc., The		Graphics Solutions	Af Amer Male	\$ 500	0.50%	Saratoga Benefit Services, LLC		\$ 3,600	
			ALPHA OFFICE SUPPLIE	Af Amer Male	\$ 3,300	3.30%	Perfect Image Cartridge Solutions, Inc.		\$ 500	
1520443-03	Marshall Dennehey Warner Coleman & Goggin	\$ 400,000	Ahmad Zaffarese LLC	Af Amer Male	\$ 40,000	100.00%	6			
	Clark Hill PLC	\$ 50,000					Class Act Reporting Agency		\$ 5,000	
	Kaplan, Kirsch & Rockwell LLP	\$ -								
	T2C Ltd d/b/a TimeCycle Inc.	\$ 50,000								
	Morgan, Lewis & Bockius LLP	\$ 350,000		 	-		Jane C. Harrakiii	10/6/	\$ 40,000	
	Ballard Spahr LLP Archer & Greiner	\$ 40,000 \$ 300,000		 	 		Jean C. Hemphill	Wht Fem	\$ 40,000	
	Archer & Greiner B&R Services for Professionals, Inc.	\$ 300,000		 	1		+	1	l	\vdash
	High Swartz, LLP	\$ 150,000		1	1		The Axelrod Firm, PC	Wht Fem	\$ 11,250	
1320798-04	ringer action on a second	,,,,,,		1	1		Marjorie Stern Jacobs, Esq.	Wht Fem	\$ 11,250	
	Stradley Ronon Stevens & Young, LLP	\$ 75,000		1	1		manager and decopy and	*******	11,230	
1520497-02	Cedrone & Mancano, LLC	\$ 3,343					PRECISION REPORTING INC	Wht Fem	\$ 335	
1520497-02	7 -									
	Ballard Spahr LLP	\$ 40,000								
1520545-02	Schnader, Harrison, Segal, Lewis, LLP	\$ 50,000								
1720700	Schnader, Harrison, Segal, Lewis, LLP	\$ 35,000								
	Schnader, Harrison, Segal, Lewis, LLP	\$ 75,000					The Axelrod Firm, PC	Wht Fem	\$ 18,750	25.00%
	Stradley Ronon Stevens & Young, LLP	\$ 75,000					GRIESING LAW, LLC	Wht Fem	\$ 22,500	30.00%
1720744	ANDRE C DASENT P C	\$ 150,000	ANDRE C DASENT P C	Af Amer Fem	\$ 127,500	85.00%	GRIESING LAW, LLC	Wht Fem	\$ 22,500	15.00%
	Dechert LLp	\$ -								
	Acumen Group Incorporeted	\$ 50,000	Montage Software Systems, Inc	Af Amer Fem	\$ 5,000	10.00%				
	Bradford A. Richman Esq	\$ 56,850	-Vida Barella Comision	Liber Arres Mel	\$ 78.540	4.000				
1620182-03	Community Legal Services	\$ 1,700,000	eXude Benefits Group, inc J. Miller & Associates LLC	Hisp Amer Mal Af Amer Fem	\$ 78,540 \$ 10.540	4.62%		<u> </u>		ļ
1720687	Aon Consulting	\$ 175,000	J. Miller & Associates LLC	At Amer Fem	\$ 10,540	0.62%	Benefits Plus Consulting Group Inc	Wht Fem	\$ 35,000	20.00%
	Fox Rothschild LLp	\$ 160,000	Stroz Friedberg, LLC		e		Benefits Plus Consulting Group Inc	wntrem	\$ 35,000	20.00%
1720032	Linebarger Goggan Blair & Sampson, LLP	\$ 750,000	Stroz Friedberg, EEC		• -		Lawton Associates, Inc.	Wht Fem	\$ 24.000	3.20%
1720000	Entobargor Goggan Brain & Gampoon, EE	¥ 700,000					Sharon Humble - Woman Partner	Af Amer Fem	\$ 726,000	96.80%
1720726	Halim Drossner, P.C	\$ 50,000								
	LAW DEPARTMENT	\$ 14,211,319			\$ 1,959,010	13.78%			\$ 2,615,285	18.40%
	LIBRARY, FREE									
1520459-02	Personal Security Services, LLC	\$ 113,004	Personal Security Services, LLC	Af Amer Male	\$ 113,004	100.00%	Ó			
	Verizon	\$ 1,054,700								
1320107-04	Unique Management Services, Inc	\$ 62,500								
1720573	Unique Management Services, Inc	\$ 150,000								
	LIBRARY, FREE	\$ 1,380,204 \$ 1,054,700			\$ 113,004	8.19%			\$ -	0.00%
	LESS FEW OR NO/SOLE SOURCE LIBRARY, FREE	\$ 1,054,700 \$ 325,504			\$ 113,004	34,72%	,		s -	0.00%
_	LIBRART, FREE	\$ 325,504			\$ 113,004	34.72%		<u> </u>	· -	0.00%
\vdash	LICENSES & INSPECTION, DEPARTMENT OF	1	 	 	1		†	 	 	\vdash
1620014-01	Bell Environmental, LLC	\$ 60,000	Bell Environmental, LLC	Af Amer Male	\$ 60,000	100.00%	6	1		
1020014-01	Son Erritoninonal, EEO	\$ 00,000	Don Environmental, EEO	ALCHIOLIVIDE	\$ 00,000	100.007	*	†	l	1
1620013-01	Batta Environmental Associates, Inc.	\$ 60,000	Batta Environmental Associates, Inc.	Asian Male	\$ 60,000	100.00%	6	1	1	
1620012-01	Synertech Incorporated	\$ 60,000								
1620011-01	USA Environmental Management	\$ 60,000								
1620010-01	Westchester Environmental	\$ 60,000	West Chester Envirionmental	Af Amer Male	\$ 60,000	100.00%	6			
1520422-01	Building & Fire Code Academy	\$ 20,000					1			
	Optis Consulting Network Inc	\$ 275,000		.				 	ļ	
1520422-02	Building & Fire Code Academy	\$ 162,775		 	1		1	 	 	
	Leadership Training Zoning Code Training	\$ 104,975 \$ 76,175	Portfolio Associates	Af Amer Male	\$ 76,175	100.00%		 	 	\vdash
1720814	Zoning Code Training Leadership Training	\$ 76,175	i ornono noobbiditto	AI AIIIEI IVIAIE	y /0,1/5	100.00%	The Nyman Group	Wht Fem	\$ 88,000	100.00%
1720829	OSHA Training	\$ 98.090		1			тне тупнан отоф	wiitleili	φ 00,000	100.00%
1.20020	LICENSES & INSPECTION, DEPARTMENT OF	\$ 1,125,015		1	\$ 256,175	22.77%	6	1	\$ 88,000	
		, ,,,,,,,	i	1		,		1	, , , , , , , , , , , , , , , , , , , ,	
	MANAGING DIRECTOR'S OFFICE	1		1				1	1	1
	Jacobs Kivitz & Drake LLC	\$ 25,000						i e	i	
1420294-04	Language Services Associates	\$ 20,000	Language Services Associates	Af Amer Male	\$ 20,000	100.00%				
1420271-05	Fairmount Ventures, Inc.	\$ 10,000	0)						
1620090-01	Practical Energy Solutions, Inc.	\$ 250,000	David Chou and Associates, Inc.	Asian Male	\$ 5,000	2.00%	Streamlight Design,LLC	Wht Fem	\$ 17,500	7.00%
	-		Arora Engineers, Inc	Asian Male	\$ 32,500	13.00%	Spring Associates	Wht Fem	\$ 10,000	4.00%
							CICADA Architecture/Planning	Wht Fem	\$ 10,000	4.00%
1620213-01	Direct Energy Business LLC	\$ 25,000,000						ļ		
<u> </u>	MANAGING DIRECTOR'S OFFICE	\$ 25,305,000			\$ 57,500	0.23%		<u> </u>	\$ 37,500	0.15%
	LESS FEW OR NO/SOLE SOURCE	\$ 25,000,000		<u> </u>	4. <u>.</u> . l			ļ	l	
<u> </u>	MANAGING DIRECTOR'S OFFICE	\$ 305,000			\$ 57,500	18.85%	•	<u> </u>	\$ 37,500	12.30%
\vdash	MAYODIC OFFICE	1		 			1	 	 	\vdash
	MAYOR'S OFFICE	\$ 20,000	Learning Continue Associates	Af Amer Fem	6 00.000	400.000	 	 	 	
	Language Services Associates Fairmount Ventures, Inc.	\$ 20,000	Language Services Associates	AI AITIEF FEM	\$ 20,000	100.00%		 	 	\vdash
17404/1103	r annount voltaros, inc.	10,000								

			PERSONAL AND PROFESSIONAL FISCAL YEAR 2		Υ					
										<u> </u>
CONTRACT #	VENDOR NAME	BID AMOUNT	MBE NAME	RACE		%	WBE NAME	RACE	s	%
	Blais & Associates, Inc.	\$ 25,000	NAME	RACE	•	70	NAME	RACE	•	70
	Borski Associates, LLC	\$ 120,000								†
	Fairmount Ventures, Inc.	\$ 25,000								
	Holland & Knight LLP	\$ 100,000								<u> </u>
	Language Line Services, Inc	\$ 92,000	Language Services Associates	Hisp Amer Mal	\$ 250,000	100.00%				ļ'
1620294-03	Language Services Associates Agency 360 (formerly DesignPD)	\$ 250,000	Language Services Associates	Hisp Amer Mai	\$ 250,000	100.00%		_	 	
		\$ 12.000								
	MAYOR'S OFFICE	\$ 654,000			\$ 270,000	41.28%			\$ -	0.00%
	OFFICE OF ARTS & CULTURE									
1720662	Moorland Studios Inc.	\$ 278,000								
										ļ
1720372	Materials Conservation Collaborative, LLC	\$ 661,925					J&M Preservation Studio, LLC	Wht Fem Wht Fem	\$ 13,190	
		+			1		Zavorski Masonry Restoration, Inc. George Young Mechanical, LLC	Wht Fem	\$ 16,500 \$ 187,339	2.49% 28.30%
	OFFICE OF ARTS & CULTURE	\$ 939,925			s -	0.00%	Ceorge Tourig Meditanical, EEC	WIICTOIL	\$ 217,029	
	OFFICE OF HOUSING & COMMUNITY DEVELOPMENT (OHCD)								1	1
1720202	Robert Lukens	\$ 50,000					Robert Lukens		\$ 50,000	100.00%
	OFFICE OF HOUSING & COMMUNITY DEVELOPMENT (OHCD)	\$ 50,000			s -	0.00%			\$ 50,000	0.00%
				1		2.2070			. 22,000	1.1070
	OFFICE OF INNOVATION & TECHNOLOGY	1			1					
	Equinoxys, Inc.	\$ 342,933	Equinoxys, Inc.	Asian Male	\$ 342,933	100.00%				
1220427-07	MetaSource Holdings, LLC	\$ -								
1320566-05	Engility, LLC	\$ -								↓
1320569-01	West Publishing Corporation d/b/a West Group	\$ -	Page Data Sutama Inc	Af Am 14-1	\$ 46.560	44.000*	Barinharal Systems Inc	\A/I-4 F	\$ 50.010	17.22%
	Information Services Partner, Inc. Computronix, Inc.		Pace Data Sytems, Inc. Pace Data Sytems, Inc.	Af Amer Male Af Amer Male	\$ 46,560 \$ 235,792		Peripheral Systems Inc. VKG Associates	Wht Fem Af Amer Fem	\$ 59,040 \$ 75,665	
	Acclaim Sysems, Inc.		Pace Data Sytems, Inc. Acclaim Systems, Inc.	At Amer Male	\$ 235,792 \$ 58,175	3.64%	VIVO ASSOCIATES	Al Amer Fem	φ /5,665	23.20%
1420291-03	Information Services Partner, Inc.	\$ 289.170	Pace Data Sytems, Inc.	Af Amer Male	\$ 20,241	7.00%				
1420291-04	Information Services Partner, Inc.	\$ 120,488	Pace Data Sytems, Inc.	Af Amer Male	\$ 8,434	7.00%				
	Cellco Partnership	S -								
	EBA Engineering, Inc.	\$ 65,000	EBA Engineering, Inc.	Asian Male	\$ 65,000	100.00%				
	AssetWorks, Inc.	\$ 762,969	Stellar Svcs	Asian Male	\$ 80,742	10.58%				
1420384-04	Information Services Partner, Inc.	\$ 27,200					Peripheral Systems Inc.	Wht Fem	\$ 2,282	8.39%
1520524-02	AskReply, Inc. dba B2Gnow Johnson, Mirmiran & Thomoson	\$ 125,980 \$ 54,113						_		
	Starpoint Solutions, Inc.	\$ 400,000								 '
	Facsimile Commun. Dba Atlantic Tomorrow's Office	\$ 128,600								
	Black & Veatch Corporation	\$ 304,521								
1620093	Sungard Availability Services	\$ 115,252								
	Unisys Corporation		TreCom Systems	Af Amer Male	\$ 107,947		E & E IT Consulting Inc.	Wht Fem	\$ 50,904	2.63%
	Azavea, Inc		Rodriguez Consulting, LLC	Hisp Amer Mal	\$ 49,480	5.50%	Maskar Design Inc	Wht Fem	\$ 74,000	8.22%
	J & B Software	\$ 13,664								<u> </u>
1420261-03	Priority Dispatch Corp	\$ 129,000			1				1	
1420007-04	Plante Moran	\$ 88,536								
	ISG Public Sector	\$ 135,000								†
	Priority Dispatch Corp	\$ 64,500								
	Information Services Partner, Inc.	\$ 250,000					Peripheral Systems Inc.	Wht Fem	\$ 20,950	8.38%
1520325-03	Essential Management Solutions, LLC	\$ 285,500								ļ
1520368-02		\$ 100,000	Onyx Spectrum Technologies	Af Amer Fem	\$ 10,000	10.00%				
	Data-Core Systems, Inc. Johnson, Mirmiran & Thompson	\$ 85,500 \$ 18,134		1	 		 		 	
	Prophecy Americas	\$ 405,000		†	1		 	-	1	
1520494-02	Prophecy Americas Prophecy Americas	\$ 1,000,000		1	1				1	
1520556-02	Blue Heron Consulting	\$ 508,000		<u> </u>						
1620093-01		\$ 45,252								
	Information Consulting Services of Delaware Valley, Inc	\$ 584,000		ļ	ļ					
1620026-02	OnLine Consulting		VKG Associates	1	\$ 15,000	15.00%	lura o			
1620155 1620155-01	Unitary MFR Constultants	\$ 240,730		1	 		MFR Consultants		\$ 240,730	#DIV/0!
1620155-01	Smart Information Management Systems Inc.	\$ 513,000	Smart Information Management Systems Inc.	Af Amer Male	\$ 513,000	100.00%	1			#DIV/U!
1620155-01	Smart Information Management Systems Inc. Smart Information Management Systems Inc.		Smart Information Management Systems Inc. Smart Information Management Systems Inc.	Af Amer Male	\$ 756,471	100.00%	 	1	1	
1620155-01			Elegant Enterprise-Wide Solutions, Inc.	, u, u, loi ividio	\$ 150,000	100.00%			1	\vdash
1620155-01	EBA Engineering, Inc.	\$ 296,529	EBA Engineering, Inc.	Af Amer Male	\$ 296,529	100.00%				<u> </u>
1620155-01	Keystone Computer Associates, Inc.	\$ 120,000	Strategic Staffing		\$ 120,000	100.00%				
1620155-01	M F R Consultants Inc.	\$ 116,000		ļ			M F R Consultants Inc.	Af Amer Fem	\$ 116,000	100.00%
	Starpoint Solutions LLC		Osair Technologies	Asian Male	\$ 40,000	20.00%				
1620155-01	Modis NTT DATA Services, LLC	\$ 361,000	Side Technology	Af Amer Male	\$ 3,224	40.0001	Lior Mgmt PC Network, Inc.	Wht Fem Wht Fem	\$ 76,750 \$ 4,836	21.26% 15.00%
	Iron Mountain Information Management , LLC	\$ 32,239 \$ 80,118	olde recinidiogy	AI AITIEF Male	g 3,224	10.00%	FC NELWOIK, INC.	vvnt Fem	φ 4,836	15.00%
	MetaSource Holdings, LLC	\$ 370,000		†	1		 	-	1	
	Information Services Partner, Inc.		Pace Data Sytems, Inc.	Af Amer Male	\$ 93,120	14.28%	Peripheral Systems Inc.	Wht Fem	\$ 118,080	18.10%
1720645	Mission Critical Partners, Inc.	\$ 1,250,000					PMG Enterprises LLC	Wht Fem	\$ 190,000	15.20%
1320696-04	Acclaim Systems Inc.	\$ 46,540	Acclaim Systems Inc.	Af Amer Male	\$ 46,540	100.00%				
1420393-03	Unisys Corporation	\$ 162,152	TreCom Systems Group, Inc.	ļ	\$ -					oxdot
44004::			EKUBER VENTURES INC	1	\$ -				1	
1420444-03 1520368-03	Michael Anthony Associates, Inc.	\$ 225,000		1	 		On a Constant Taskeslam Inc	Wht Fem	£ 40.000	3.13%
	EMA Inc. Revenue Solutions, Inc.	\$ 320,000 \$ 1,108,317		1	 		Onyx Spectrum Technology, Inc. Momentum, Inc.	Wht Fem Wht Fem	\$ 10,000 \$ 91,864	3.13% 8.29%
1520467 02			1	1	1		momentum, IIIC.	vvnt rem	ψ 91,004	0.29%
1520467-03										1 .
1520467-03 1620423-01		\$ 124,196 \$ 395,040								<u> </u>
1520467-03 1620423-01 1620514	Pictometry International Corp.	\$ 124,196 \$ 395,040	Equinoxys Inc	Asian Male Af Amer Male	\$ 36,000	100.00%				

CONTRACT # 1520397-02 1520427-04 1520467-04		1	MBE						1	
1520397-02 1520427-04	VENDABALANE					•	WBE		L	
1520397-02 1520427-04	VENDOR NAME	BID AMOUNT	NAME	RACE	\$	%	NAME	RACE	\$	%
	CIPPlanner Corporation	\$ 400,000					UAO Enterprises	Wht Fem	\$ 40,000	10.00%
1520467-04	Johnson, Mirmiran & Thompson	\$ 49,949					Envision Consultants, LTD.		\$ -	
1520494-03	Prophecy Americas Inc	\$ 424,800 \$ 200,000					Momentum, Inc.	1	1	
1520495-02	Peripheral Systems Inc.	\$ 67,000					Peripheral Systems Inc.		\$ 67,000	
1520549-02	Cogsdale Corporation	\$ 136,615								
	Starpoint Solutions LLC	\$ 400,000								1
	LockWorks LLC Computerized Facility Integration, LLC	\$ 267,750 \$ 256,715						-	 	1
1720188-01	Azavea Inc		Rodriguez Consulting, LLC	Hisp Amer Mal	\$ 49,480	4.51%	Maskar Design Inc	Asian Fem	\$ 74,000	6.74%
1720267	POWER Engineers, Inc.	\$ 716,332	EBA Engineering, Inc.		\$ 186,157	25.99%				
	CBG Communications, Inc.	\$ 230,000					Telecommunications Research Corporation	Wht Fem	\$ 34,500	15.00%
1720727	Tyler Technologies	\$ 7,016,767					UAO Enterprises		\$ 771,844	11.00%
	OFFICE OF INNOVATION & TECHNOLOGY	\$ 31,251,566			\$ 3,417,225	10.93%			\$ 2,118,444	6.78%
	LESS FEW OR NO/SOLE SOURCE	\$ 10,371,347								
	OFFICE OF INNOVATION & TECHNOLOGY	\$ 20,880,219								1
.										
1720637	OFFICE OF SUSTAINABILITY Langan Engineering & Environmental Services	\$ 100,000	Batta Environmental Associates, Inc.	Af Amer Male	\$ 5,000	E 00%	Enviroscan, Inc.	Wht Fem	\$ 5,000	5.00%
1720037	Langan Engineering & Environmental Services	\$ 100,000	AMERICAN GEOTECH INC	Asian Male	\$ 5,000	5.00%	Enviroscan, mc.	WIIL FeIII	\$ 5,000	3.00%
t	OFFICE OF SUSTAINABILITY	\$ 100,000			\$ 10,000	10.00%		1	\$ 5,000	5.00%
			-							
	OFFICE OF HOMELESS SERVICES	e 440.0								\vdash
1/20207-01	Food Management Services, Inc dba Linton's Managed Services Corecare Food Services Inc.	\$ 140,000 \$ 638,471		-	}			+	1	$\vdash \vdash \vdash$
1720207	Food Management Services, Inc dba Linton's Managed Services	\$ 712,511		1				1	1	$\overline{}$
1420126-06	U.S. Facilities, Inc.	\$ 717,000	U.S. Facilities, Inc.	Af Amer Male	\$ 717,000	100.00%				
	EccoVia, Inc. dba ClientTrack	\$ 428,000						1	_	
	OFFICE OF HOMELESS SERVICES	\$ 2,635,982 \$ 1,350,982			\$ 717,000	27.20%			\$ -	0.00%
	LESS FEW OR NO/SOLE SOURCE OFFICE OF HOMELESS SERVICES	\$ 1,350,982 \$ 1,285,000			\$ 717.000	55.80%		1		0.00%
	OTTICE OF HOMELEGG SERVICES	9 1,203,000			717,000	33.0070				0.0078
	PARKS & RECREATION									
1720774	Big Bloc Entertainment Inc	\$ 40,000								
	Big Bloc Entertainment Inc	\$ 100,000								-
1/20/23	Black Pearl Chamber Orchestra, Inc. LandStudies, Inc.	\$ 40,000 \$ 80,000			l .		LandStudies, Inc.	Wht Fem	\$ 80,000	100.00%
1520518-02	SCOTLANDYARD SECURITY SVC	\$ 50,000	SCOTLANDYARD SECURITY SVC	Af Amer Male	\$ 50,000	100.00%	Editactados, inc.	THICT CIT	Ψ 00,000	100.0070
1520509-02	Quality Penn Products, Inc	\$ 70,000								
1420500-04	First Phila Labor Services IIc/DBA Event Technologies Group	\$ 80,000								
1420499-04	First Phila Labor Services Ilc/DBA Event Technologies Group B. I. Consulting, LLC	\$ 76,548 \$ 55,000								
1420490-03	Clear Sound, Inc.	\$ 125,000								
	Light Action, Inc.	\$ 79,810						1		
1320745-05	Davey Resource Group	\$ 44,174								
	The DIVA Foundation	\$ 30,000 \$ 130,000					Coolin Cooking Inc		\$ 130,000	+
	Gecko Graphics, Inc. PARKS & RECREATION	\$ 1,000,532			\$ 50,000	5.00%	Gecko Graphics, Inc.		\$ 210,000	20.99%
	TARRO & RESILEATION	1,000,002			00,000	0.0070			210,000	20.00 /0
	PENSION AND RETIREMENT, BOARD OF									
	David Knox, M.D.	\$ 10,000								
	Pension Benefit Information	\$ 12,200 \$ 60,000								
1620059-01	Marco Consulting Group Weinerman Pain & Wellness, LLC	\$ 40,000		 	 			†	1	
1720323	CliftonLarsonAllen LLP	\$ 85,000						1		
1720013	Trueballot, Inc.	\$ 75,000						1	1	-
1620059-02	Weinerman Pain & Wellness, LLC	\$ 40,000 \$ 322,200		-	٠.	0.00%		+		0.00%
	PENSION AND RETIREMENT, BOARD OF	φ 322,200		-	• -	0.00%		+	-	0.00%
	PERSONNEL	I			1			1	1	-
1420230-03	Aon Consulting	\$ 250,000	Benefits Plus Consulting Group Inc.	Hisp Amer Mal	\$ 50,000	20.00%				
1720314	United Concordia Life and Health Insurance Company	\$ 3,800,000						1		-
	WageWorks, Inc. ActiveHealth Management, Inc.	\$ 144,950 \$ 450,000		 	-			+	1	\vdash
1720669		\$ 450,000		 	 			†	1	
	PERSONNEL	\$ 4,894,950			\$ 50,000	1.02%			\$ -	0.00%
	POLICE					L				-
1420337-02	Emelle Me, LLC Keystone Intelligence Network, Inc.	\$ 75,000	Emelle Me, LLC A-1 Investigation & Security	Af Amer Male	\$ 75,000 \$ 84,000	100.00% 100.00%		 	 	\vdash
	James J Hall Horseshoeing	\$ 84,000	re-i investigation a decurity	ALAIHEL MAIE	9 04,000	100.00%		†	1	
1520111-03	Drugscan, Inc.	\$ 600,000						1		
1620070-01	Omega Laboratories	\$ 35,000						1	1	\Box
	Sorenson Forensics, LLC	\$ 125,000	Emelle Me, LLC	-	e 75.000	100.000		+	1	⊢——
	Emelle Me, LLC Bode Cellmark Forensics, Inc.	\$ 75,000 \$ 650,000	Emelle Me, LLC	1	\$ 75,000	100.00%		+	1	\vdash
	Strand Diagnostics	\$ 115,000		†	1		Target Office Products	t	\$ 1,150	\vdash
1620348-01	Shaw Towing, Inc	\$ -								
1620372-01	ASPITE	\$ -								$\vdash \vdash$
	Joseph F Parente dba Morton Towing & Recovery Freddie's Auto Parts Inc	\$ -		-				+	1	\vdash
	JAMISON'S PHILADELPHIA TOWING	\$ - \$ -	Quantum Inc		\$ 32,000			+	1	
	POLICE	\$ 1,792,000			\$ 266,000	14.84%		1	\$ 1,150	
	LESS FEW OR NO/SOLE SOURCE	\$ 731,500								
. —	POLICE	\$ 1,060,500			\$ 266,000	25.08%			\$ 1,150	0.11%

			PERSONAL AND PROFESSIONAL FISCAL YEAR 2		гү					
-			MBE				WBE			
CONTRACT#	VENDOR NAME	BID AMOUNT	NAME	RACE	\$	%	NAME	RACE	\$	%
									Ţ	
	PRISONS MHM Correctional Services, Inc.	\$ 614.133	CrownHills Enterprises. Inc.	Af Amer Male	\$ 614.133	100.00%			 	
1320545-07	WITH COTTECTIONAL Services, IIIC.	\$ 014,133	Crownniis Enterprises, inc.	Al Alliel Male	\$ 014,133	100.007			+ +	
1320549-04	Corizon Health Inc	\$ 15,253,814	GLOBAL DIAGNOSTIC SERVICES, INC.	Af Amer Male	\$ 58,041	0.38%		Wht Fem	\$ 6,200	
			Correctional Dental Association	Af Amer Male	\$ 853,016		Morning Start Vending Service, Inc	Wht Fem	\$ 2,246	
-			Quantum, Inc	Asian Male	\$ 3,333	0.02%	Correct Rx Pharmacy Services, Inc. Sergine Y. Desrosiers	Wht Fem	\$ 3,654,224	
							Etris Associates, Inc.	Wht Fem	\$ 17.984	
1520449-02	Community Education Centers	\$ 8,466,290								
1520105-03	U.S. Facilities, Inc.	\$ 12,391,036	U.S. Facilities, Inc.	Af Amer Male	\$ 12,201,734	98.47%	Athena Contracting, Inc.	Wht Fem	\$ 153,247	
1620163-02	O Vill F	e 400.000					Northeast Exterminators	Wht Fem	\$ 36,055	
	One Village Farm Aramark Correctional Services, LLC.	\$ 122,020	MIK Industries Inc.	Asian Female	\$ 200,000	1 /10%	MIL RAY FOOD CO	Af Amer Fem	\$ 2,000,000	
1420101-03	Araman Correctional Services, EEC.	y 15,400,000	JOSE DELGADO	Hisp Amer Mal	\$ 525,000	3.92%	Kegel's Produce, Inc.	Wht Fem	\$ 190,000	
1420101-03							Guy Brown Products, LLC	Hisp Fem	\$ 15,000	
1420101-03							South Jersey Paper Products, Inc.	Wht Fem	\$ 425,000	
1620057-01	Community Education Centers	\$ 999,188	503 CORPORATION	Hisp Amer Mal	\$ 15,858	1.59%	Correct Rx Pharmacy Services, Inc. ISG Office Concepts, Inc.	Wht Fem Wht Fem	\$ 50,000 \$ 8.834	
1720180	AmeriHealth Administrators, Inc.	\$ 3,342,196	Correctional Dental Association	Af Amer Male	\$ 124,624	3.73%	ISG Office Concepts, Inc.	vvnt rem	\$ 0,034	
	Liberty Management Services, Inc.	\$ 2,600,000	Softesional Buntar Association	7 ii 7 ii 101 i Walio	0 124,024	0.707			†	
	MHM Correctional Services, Inc.	\$ 4,320,782							1	
	PRISONS	\$ 61,509,459			\$ 14,595,740	23.73%			\$ 6,558,790	10.66%
	LESS FEW OR NO/SOLE SOURCE	\$ 11,066,290		ļ					٦	
 	PRISONS	\$ 50,443,169		1	\$ 14,595,740	28.94%	6	+	\$ 6,558,790	13.00%
 	PROPERTY ASSESSMENT, OFFICE OF	_		1	1			+	+	
	Linebarger Goggan Blair & Sampson, LLP	\$ 100,000		1				1	+ + +	
	Doyle Real Estate Advisors, LLC	\$ 90,000							1	
1720249	Linebarger Goggan Blair & Sampson, LLP	\$ 228,378					Sharon Humble, Esquire		\$ 228,378	100.00%
1720461	RCDH of Pennsylvania Inc. d/b/a A.R. Hughes & Company PROPERTY ASSESSMENT, OFFICE OF	\$ 350,000								
	PROPERTY ASSESSMENT, OFFICE OF	\$ 768,378			\$ -	0.00%	6	+	\$ 228,378	29.72%
-	PROPERTY, DEPARTMENT OF PUBLIC			-				+	+	
	Buell Kratzer Powell	s -					CGC Consulting, LLC dba CG Consulting, LLC	+	\$ 10,000	$\overline{}$
	Kelly/Maiello, Inc.	\$ 300,000	Kelly/Maiello, Inc.		\$ 270,000	90.00%	Hunt Engineering Co.		\$ 30,000	10.00%
	Atkin Olshin Schade Architects	\$ 4,964								
1620322-02	BFW Group, LLC	\$ -	Blackney Hayes Architects		\$ -			_	4	
	Blackney Hayes Architects J&M Preservation Studio, LLC	\$ 59,785 \$ 38,870	Urban Technology Inc.		\$ 4,000		DGW Electrical Engineering, Inc. A.K. Architecture, I.I.C.	Wht Fem Wht Fem	\$ 4,400 \$ 2,920	7.36% 7.51%
	A K Architecture, LLC	\$ 141.352	Orban Technology Inc.		\$ 4,000		Ann Rothmann Structural Engineering, LLC	Whit Fem	\$ 2,920	9.98%
1720001	A TO THOMAS AND A SECOND AS A	\$ 111,00L					PROMATECH INC	THIC COM	\$ 3,696	0.0070
							A K Architecture, LLC		\$ 82,866	
									4	
	Ramla Benaissa Architects, LLC Gilmore & Associates, Inc.	\$ 98,610	Dadriana Carrillia III C		\$ 46,500		Ramla Benaissa Architects, LLC	Wht Fem	\$ 79,570	80.69%
	Gilmore & Associates, Inc. Gilmore & Associates, Inc.	\$ 215,920	Rodriguez Consulting, LLC		\$ 46,500				+	
	NV5, Inc.	\$ 400,000							†	
	Langan Engineering & Environmental Services	\$ 400,000								
	U.S. Facilities, Inc.		U.S. Facilities, Inc.	Asian Male	\$ 23,232,450	100.00%	6		4	
1620321-02	Ruben David	\$ 100,000	Ruben David	Af Amer Male Af Amer Male	\$ 100,000 \$ 27,000		PROMATECH INC	Wht Fem	\$ 21,600	21.60%
1720303	Remington & Vernick Engineers	\$ 180,000	Shaheed A. Smith Geospatial, LLC Sci-Tek Consultants, Inc.	Af Amer Male	\$ 27,000	17 87%	Shephard Restoration Engineers, Inc.	Wht Fem	\$ 14.960	8.31%
1720303	remington & Vernick Engineers	Ψ 100,000	OCF TOR COTTOURANTS, ITC.	Al Alliel Wale	9 32,100	17.07 /	Ramla Benaissa Architects. LLC	Wht Fem	\$ 121,905	67.73%
1720326	Ramla Benaissa Architects, LLC	\$ 322,940	Sci-Tek Consultants, Inc.	Af Amer Male	\$ 6,432	1.99%	Tara Inglesby Design Group LLC	Wht Fem	\$ 55,280	17.12%
			Olaiya Studio, LLC	Hisp Amer Mal	\$ 39,380	12.19%	Crawford Consulting Services, Inc.	Wht Fem	\$ 12,288	3.81%
1720337	Ewing Cole, Inc.	\$ 434,990	B 15 1 1 1			0.000			40.500	7.040
1720390	Cecil Baker & Partners	\$ 5/7,500	Dawood Engineering, Inc. Urban Technology Inc.	Asian Male Asian Male	\$ 47,953 \$ 72,945	8.30% 12.63%	Ann Rothmann Structural Engineering, LLC Beam, LTD	Wht Fem Wht Fem	\$ 40,500 \$ 11,020	7.01% 1.91%
1			отвал тостногоду пто.	Doid I Wald	y 12,545	12.03%	Ground Reconsidered, Inc	Wht Fem	\$ 31,310	5.42%
	Taheri Architecture, Inc.	\$ 18,513	Sci-Tek Consultants, Inc.	Af Amer Male	\$ 6,414	34.65%	PROMATECH INC	Wht Fem	\$ 944	5.10%
1720534	Urban Engineers, Inc.	\$ 14,750		1						
1720565	Urban Engineers, Inc.	\$ 94,100		1	1		InFocus Planning, LLC	Wht Fem	\$ 8,360	8.88%
1720570	USA Architects. Planners + Interior Designers. P.A.	\$ 75.750	Mark Ulrick Engineers, Inc.	Af Amer Male	\$ 7,350	0.70%	Envision Consultants, LTD. The McKissack Group	Wht Fem Wht Fem	\$ 15,786 \$ 9,500	16.78% 12.54%
1120310	CONTROLLO, FIGURETO - Interior Designers, F.A.	ψ /0,/50	man one Engineers, inc.	ALCHIEL MAIE	7,330	5.10%	The mortiodack Group	AANT LGIII	y 9,500	12.34%
1420571-03	Duffield Associates, Inc.	\$ 200,000	Mid-Atlantic Environmental Laboratories, Inc,	Af Amer Male	\$ 20,000	10.00%	GCC Geoservices, LLC	Wht Fem	\$ 10,000	5.00%
							B T Environmental Health & Safety Consulting	Wht Fem	\$ 50,000	25.00%
1620303-01	Bolender Architects	\$ 24,847		1	ļ		Bolender Architects	Wht Fem	\$ 13,567	54.60%
1620222.04	BFW Group, LLC	\$ 200,000	REW Group LLC	Asian Male	\$ 200,000	100.00%	Ann Rothmann Structural Engineering, LLC	Wht Fem	\$ 6,280	25.27%
	PROPERTY, DEPARTMENT OF PUBLIC	\$ 200,000 \$ 27,535,341	BFW Group, LLC	Asian Male	\$ 200,000 \$ 24.112.584	100.00% 87.57%		+	\$ 650,852	2.36%
		2 21,000,041		1	24,112,004	337/6		1	- 555,552	2.5076
	RECORDS			i e				i	1	
1420004-04	Information Services Partner, Inc.	\$ 42,000								
1420005-05	Azavea, Inc	\$ 30,000							4	
	VIR Archival and Preservation Services	\$ 84,000 \$ 30,000		+	-		VIR Archival and Preservation Services	Wht Fem	\$ 84,000	100.00%
1520104-02	Azavea, Inc Information Services Partner, Inc.	\$ 30,000		+	1		 	+	+	
	Azavea, Inc	\$ 60,000	Steven Ujifusa	Asian Male	\$ 15,000	25.00%	6	1	+ +	
1720000	Information Services Partner, Inc.	\$ 48,500						1		
1720002	LRW Solutions Group, Inc.	\$ 50,000	LRW Solutions Group, Inc.	Af Amer Male	\$ 50,000	100.00%	6			
	Tyler Technologies	\$ 1,555,000	LRW Solutions Group, Inc.	Af Amer Male	\$ 165,000	10.61%	6		<u> </u>	
ļ\!	RECORDS	\$ 2,099,200		1	\$ 230,000	10.96%		1	\$ 84,000	4.00%
 	REVENUE			+	-			+	+	
	ILTLITUL			1			I			

Company Comp				PERSONAL AND PROFESSIONAL Fiscal year 2	CONTRACT ACTIVIT	Υ					
Column C				MRE				WRE			
Appendix Appendix	CONTRACT#	VENDOR NAME	BID AMOUNT		RACE	S	%		RACE	\$	%
Transport Tran	1720458	Vanguard Direct Inc.	\$ 250,000	East West Systems, Inc.	Af Amer Male		7.00%	LetterLogic, Inc.	Wht Fem		0.80%
Process Proc	1620009-03	Philadelphia Writ Service Inc.		PRWT Services Inc.	Asian Male	\$ 200,000	66.67%	The Nyman Group			13.33%
1,000.00	1420509-03	The Nyman Group Progressive Financial Services Inc.						Hatteras Inc.	Wht Fem	\$ 140,000	46.67%
Description Description								Perinheral Systems Inc.	Wht Fem	\$ 20,000	14.29%
Transfer Process Pro	1120010 00	o o o o o o o o o o o o o o o o o o o	140,000								107.14%
Section Sect	1420265-03	AllianceOne Receivables Management, Inc.									
Part	1420267-03	Progressive Financial Services, Inc.				L		Community Marketing Concepts, Inc.	Af Amer Fem	\$ 30,000	3.00%
Applied Mill Control No. Applied Mill Contro	1420268-03	Revenue Collection Bureau, Inc.	\$ 1,500,000								
				Kinnamon Group, The d/b/a Kinnamon Solutions		\$ 22,500					
March Marc	1620000-02	Philadelphia Writ Service Inc	\$ 447,000	Acevedo & Associates	Hisp Amer Mai	\$ 37,500	2.50%				
Part Control											
Comment Comm											
1-1500.00 1-15			\$ 750,000	Smart IT Staffing, Inc			5.00%	Systems Staffing Group, Inc.	Wht Fem	\$ 37,500	5.00%
1799				Community Marketing Concepts, Inc.							
				Ahmad Zaffarese LLC	Af Amer Male	\$ 300,000	70.83%		-		
1795					-	-					
175000 1750000 175000 175000 175000 175000 175000 175000 1750000 175000 175000 175000 175000 175000 175000 1750000 175000 175000 175000 175000 175000 175000 1750000 175000 175000 175000 1750000 1750000 1750000 175000 175000 175000 175000 175000 175000 175000 175				I awton Associates Inc	Af Amer Male	\$ 6,000	0.30%	Granhic Arts Incorporated	Wht Fem	\$ 60,000	3.00%
March Confession Accounts March Confession Accounts			\$ 2,000,000	Smart IT Staffing Inc			0.63%	G2.LTLC d/b/a Proshred Security		\$ 2,500	0.13%
14000140 Progression Franced Streets (Co.) 1500000 150000000000000000000000000				30				Avante Language Service			0.10%
1,0007.00 1,0007.00 1,000.0	1320538-06	Pioneer Credit Recovery, Inc						Systems Staffing Group, Inc.	Wht Fem	\$ 12,500	5.00%
140000 17 Apparent Co. L. L. C. C. C. C. C. C. C. C. C. C. C. C. C.	1420021-04	Progressive Financial Services, Inc.	\$ 100,000		1						2.00%
	4400000 57	1704 110 0 110									12.00%
170000 Country Road & Barbon 1 200000 Serva Deliment LC 1 Annual Road 1 200000 1 10000000 1 100000000	1420238-05	LTS Acquisition Co., LLC						Graphic Arts	Wht Fem	\$ 60,000	15.00%
Section Company Comp				Ahmad Zaffarese II C	Af Amer Molo	\$ 300,000	15 00%	G2 L LL C d/h/a Prochrad Sacurity	Wht For	\$ 2500	0.13%
1700000 17000000 17000000 17000000 17000000 17000000 17000000 170000000 170000000000	1720400	Goerning, Rutter & Boernin	\$ 2,000,000				0.30%	Avante Language Service			0.10%
1,0000 1,00	1720409	Linebarger Goggan Blair & Sampson, LLP	\$ 2.000,000								99.48%
1772061 1772		Pioneer Credit Recovery, Inc	\$ 250,000							\$ 12,500	5.00%
170000 1700000 170000 170000 170000 170000 170000 170000 1700000 170000 170000 170000 170000 170000 170000 1700000 170000 170000 170000 170000 170000 170000 1700000 170000 170000 170000 170000 170000 170000 1700000 170000 170000 170000 170000 170000 170000 1700000 170000 170000 170000 170000 170000 170000 1700000 170000 170000 170000 170000 170000 170000 1700000 170000 170000 170000 170000 170000 170000 1700000 170000 170000 170000 170000 170000 170000 1700000 170000 170000 170000 170000 170000 170000 1700000 170000 170000 170000 170000 170000 170000 1700000 170000 170000 170000 170000 170000 170000 1700000 170000 170000 170000 170000 170000 170000 1700000 170000 170000 170000 170000 170000 170000 1700000 170000 1700000 1700000 1700000 1700000 1700000 1700000 1700000 1700000 1700000 1700000 1700000 1700000 1700000 1700000 17000000 17000000 17000000 17000000 170000000 170000000 1700000000 17000000000 170000000000	1420534-02	eCollect, LLC	\$ 100,000								
1,000 1,00	1720568	Campaign for Working Families									
1,000 1,00	1720563	PathWays PA,Inc.									
MEMPANIE \$ 1,444,515 \$ 1,000 \$ 2,277,800 T 20% T 2				0 11 12 10 1							
STREETS	1620008		\$ 333,900	Scotland Yard Security			47.029/		+	\$ 2577.000	15.48%
177505 Clase Interface Reconnected Secretary (Control of Page 1 Control of Page 2 Control of Page	-	REVENUE	\$ 10,048,313			\$ 2,033,000	17.03%		+	\$ 2,377,000	13.46 /
177505 Clase Interface Reconnected Secretary (Control of Page 1 Control of Page 2 Control of Page		STREETS	+								
Tritical Environment Associate Management (x)	1720552		\$ 200,000					ARF Rental Services, Inc.	Wht Fem	\$ 1.820	0.91%
1775044 Bloro Complemen 3								Trifecta Environmental Associates Management, Inc	Wht Fem	\$ 5,000	2.50%
1507110 2005 Composition 3 100,000 Short To, Inc.		Eforce Compliance	\$ 400,000					JBC ASSOCIATES INC	Wht Fem		62.50%
SAL Consulting National Place SAL Consulting National Plac	1520073-02	Jacobs Project Management Co.									10.00%
15000000000000000000000000000000000000	1520113-02	URS Corporation	\$ 1,000,000	Silver Top, Inc.	Hisp Amer Mal	\$ 461,540					5.00%
SSC0000 SSC0000000000000000000000000											10.00% 0.75%
1800 190 17 The Nyman Group \$ 5,000 MWN Consulting arous Inc.	1520320-03	ReCommunity Holdings II. Inc.	\$ 982,000			1					0.75%
1720010 Alternative Resources Inc. \$ 5,0000 NVAM Consultants Inc. \$ 1,000,000 \$ 1,000,00	1620189-01	The Nyman Group									100.00%
1720015 Mod Albertie Sold Wealer Community LLC S 100,000 American Engineers Group, LLC Asian Male S 100,000 100 Mod Comunity (inc. West Fam. S 200,000 100 Mod Comunity (inc. West Fam. S 200,000 100 Mod Comunity (inc. West Fam. S 200,000 Mod Comunity (inc. W			\$ 50,000	NWAN Consulting group, Inc.	Af Amer Male	\$ 38,400				\$ 10,000	20.00%
1720038 Michael Bater International, Inc. \$ 1,00,000 Animarkan Engineers Group, LC Asian Male \$ 1,00,000 1,000% (FTM Engineering, LC WHY Fem \$ 20,000 2,000% 2,00		Mid Atlantic Solid Waste Consultants, LLC	\$ 160,000					PROMATECH INC			50.00%
Nais Consulting Group, P.C. Asian Male \$ 5,000 5,00% Arrow Land Southon, LLC Wife Figs 7,5866 17,720,000 1											18.75%
SCOOPS	1720308	Michael Baker International, Inc.	\$ 1,000,000		Asian Male	\$ 100,000					2.00% 7.89%
1720350 Berl Lame Arbertriang, Inc. \$ 2,545,000 \$ 2,545,000 \$ 2,000.000 \$				Naik Consulting Group, P.C.	Asian Male	\$ 50,000					7.89% 17.56%
172090 Lord and Advertising Inc. S 2.545000 S Engineers, P C. Asian Male S 200,000 7.85% Community Marketing Concepts, Inc. Af Amer Fem S 000,000 1 1720152 Johnson Mirmian & Thompson S 2.000.000 Dawcod Engineering, Inc. Asian Male S 1,700,000 85.00% HUNT ENGINEERING CO Whit Fem S 6,000 1 1720152 Johnson Mirmian & Thompson S 2.000.000 Dawcod Engineering, Inc. Asian Male S 2,000 1,00% Marketing Concepts, Inc. Whit Fem S 6,000 1 1720152 Johnson Mirmian & Thompson S 2,000 Dawcod Engineering, Inc. S 200,000 Dawcod Engineering, Inc. S 200,000 Dawcod Engineering, Inc. S 200,000 T 6,000			+					000010			38.18%
1720152 3 Johnson, Mirmiran & Thompson \$ 2,000,000 Dawood Engineering, Inc. \$ 2,000,000 Dawood Engineering,	1720290	LevLane Advertising, Inc.	\$ 2,545,000	KS Engineers, P.C.	Asian Male	\$ 200,000	7.86%				11.79%
1720150 Dawcoot Engineering, Inc. S 2,00,000 David Chou and Associates, Inc. Hisp. Amer Mall S 2,00,000 1,0005 5,00%		j.							Wht Fem		11.79%
Hisp Amer Mal \$ 10,000 0.50% Exgeral & Hallday, Inc. Mil Fem \$ 25,000 1.50% Exgeral & Hallday, Inc. Mil Fem \$ 25,000 1.50% Exgeral & Hallday, Inc. Mil Fem \$ 25,000 1.50% Exgeral & Hallday, Inc. Mil Fem \$ 25,000 1.50% Exgeral & Hallday, Inc. Mil Fem \$ 25,000 1.50% Exgeral & Hallday, Inc. Mil Fem \$ 25,000 1.50% Exgeral & Hallday, Inc. Mil Fem \$ 25,000 1.50% Exgeral & Hallday, Inc. Mil Fem \$ 20,000 2.50% Exgeral & Hallday, Inc. Mil Fem \$ 20,000 2.50% Exgeral & Hallday, Inc. Mil Fem \$ 20,000 2.50% Exgeral & Hallday, Inc. Mil Fem \$ 20,000 2.50% Exgeral & Hallday, Inc. Mil Fem \$ 20,000 2.50% Exgeral & Hallday, Inc. Mil Fem \$ 20,000 2.50% Exgeral & Hallday, Inc. Mil Fem \$ 20,000 2.50% Exgeral & Hallday, Inc. Mil Fem \$ 20,000 2.50% Exgeral & Hallday, Inc. Mil Fem \$ 20,000 2.50% Exgeral & Hallday, Inc. Mil Fem \$ 20,000 2.50% Exgeral & Hallday, Inc. Mil Fem \$ 20,000 2.50% Exgeral & Hallday, Inc. Mil Fem \$ 30,000 2.50% Exgeral & Hallday, Inc. Mil Fem \$ 30,000 2.50% Exgeral & Hallday, Inc. Mil Fem \$ 30,000 2.50% Exgeral & Hallday, Inc. Mil Fem \$ 30,000 2.50% Exgeral & Hallday, Inc. Mil Fem \$ 30,000 2.50% Exgeral & Hallday, Inc. Mil Fem \$ 30,000 2.50% Exgeral & Hallday, Inc. Mil Fem \$ 30,000 2.50% Exgeral & Hallday, Inc. Mil Fem \$ 30,000 2.50% Exgeral & Hallday, Inc. Mil Fem \$ 30,000 2.50% Exgeral & Hallday, Inc. Mil Fem \$ 30,000 2.50% Exgeral & Hallday, Inc. Mil Fem \$ 30,000 2.50% Exgeral & Hallday, Inc. Mil Fem \$ 30,000 2.50% Exgeral & Hallday, Inc. Mil Fem \$ 30,000 2.50% Exgeral & Hallday, Inc. Mil Fem \$ 30,000 Exgeral & Hallday, Inc. Mil Fem \$ 30,000 Exgeral & Hallday, Inc. Mil Fem \$ 30,000 Exgeral & Hallday, Inc. Mil Fem \$ 30,000 Exgeral & Hallday, Inc. Mil Fem \$ 30,000 Exgeral & Hallday, Inc. Mil Fem \$ 30,000 Exgeral & Hallday, Inc											
162035-01 Sohler Enjineering, Inc. \$ 20,000 NTCom International, Inc. Asian Female \$ 10,000 5.09k Fitzgerald & Hallday, Inc. Whit Fem \$ 25,000 1.	1720150	Dawood Engineering, Inc.	\$ 2,000,000	David Chou and Associates, Inc.			1.00%	MATRIX New World Engineering, Land Surveying, & Architecture	Wht Fem	\$ 20,000	1.00%
Rodinguez Consuling, LLC	4000000 00	Debles Feelenssies Inc.	e 200	NTC		\$ 10,000		Cites and O Halliday, Inc.	146	e 05.05	40 500
150029-04 ReCommunity Holdings II, Inc. \$ 1,000,000 Development \$ 2,000 \$ 3,000 \$	1620335-01	bonier Engineering, Inc.	\$ 200,000				5.00%	Fitzgeraid & Halliday, Inc.	vvnt Fem	a 25,000	12.50%
Engineering PC	1520320-04	ReCommunity Holdings II. Inc	\$ 1,000,000					Portfolio Associates Inc	Wht Eam	\$ 20,000	2.00%
1620202-01 Urban Engineers, Inc. \$ 25,000 Shiver Top, Inc. \$ 2,000 Shiver Top, Inc. \$ 2,000 Shiver Top, Inc. \$ 3,000 \$ 3,000 \$ 4 A A mer Male \$ 30,000 \$ 4 A MALIK ENGINEERING \$ 4 A A MALIK ENGINEERING \$ 4 A A MALIK ENGINEERING \$ 4 A A MALIK ENGINEERING \$ 4 A A MALIK ENGIN	.520525-04	To Community - I Utulityo II, IIIC.	ψ 1,000,000	SJH Engineering, PC				RIG Consulting, Inc.			3.00%
1720307 Gannet Fleming Inc S 1,000,000 Portfolio Associates, Inc. Af Amer Male S 240,000 JBC ASSOCIATES INC Whit Fem S 40,000 Af Amer Male S 300,000 JBC ASSOCIATES INC Whit Fem S 40,000 Af Amer Male S 30,000 Pilla Create Planning and Design, Inc. S 2,000,000 MPRINTS UNLIMITED, INC Af Amer Male S 30,000 Pilla Create Planning inc. Whit Fem S 30,000 Aff Amer Male S 30,000 Pilla Create Planning inc. Whit Fem S 30,000 Pilla Create Planning inc. Whit Fem S 30,000 S 30,000 Pilla Create Planning inc. Whit Fem S 40,000 S 30,000 Pilla Create Planning inc. Whit Fem S 40,000 S 30,000 Pilla Create Planning inc. Whit Fem S 40,000 S 30,000 Pilla Create Planning inc. Whit Fem S 40,000 S 30,000 Pilla Create Planning inc. Whit Fem S 40,000 Pilla Create Planning inc. Whit Fem S 40,000 Pilla Create Planning inc.	1620220-01	Urban Engineers, Inc.	\$ 250,000	Silver Top, Inc.		\$ -					2.2370
HANS Engineers, PC		Gannett Fleming Inc		Portfolio Associates, Inc.							3.00%
Creative Active Company Company											4.00%
PROMATECHING With Fem \$ 60,000 \$ 120,000 \$ 1	1720564	Traffic Planning and Design, Inc.	\$ 2,000,000	IMPRINTS UNLIMITED, INC	Af Amer Male	\$ 30,000		Pilla Creative Group Inc. dba Eightegrity			1.50%
142049-03 RecycleBank, LLC \$ 1,200,000 Arrow Land Solution, LLC Whi Fem \$ 40,000 \$ 1,200,000					1	1		Creative Characters Inc.			1.50% 3.00%
Envision Consultants, LTD. Whit Fem \$ 40,000 \$ 5 2,000,000 Kellylifalello, Inc. Af Amer Male \$ 40,000 \$ 5 2,000,000 Kellylifalello, Inc. Af Amer Male \$ 40,000 \$ 5 4,000 \$ 5	1420409-03	RecycleBank LLC	\$ 1,200,000		1	1					3.00%
PROMATICH INC PROMATICH INC Whit Fem \$ 60,000 \$ 1520476-03 Gilmore & Associates, inc. \$ 2,000,000 KellyMaiello, inc. Af Amer Male \$ 40,000 KMJ Consulting, inc. \$ 100,000 \$ 1520490-02 Modieski and Masters, inc. \$ 1,000,000 Malck & Scherer, P.C. Af Amer Male \$ 180,000 \$	1-120-100-03	y	ψ 1,200,000		1	1					3.33%
1520476-03 Gilmore & Associates, Inc. \$ 2,000,000 KellyMtaleilo, Inc. Af Amer Male \$ 40,000 KMJ Consulting, Inc. \$ 100,000											5.00%
Malick & Scherr, P.C. Af Amer Male \$ 100,000	1520476-03	Gilmore & Associates, Inc.	\$ 2,000,000					KMJ Consulting, Inc.		\$ 100,000	5.00%
1520490-02 Modieski and Masters, Inc. \$ 1,000,000 Mallack & Scherer, P.C. Af Amer Male \$ 90,000 The Nyman Group Whit Fem \$ 20,000 2 2 2 2 2 2 2 2 2				AMERICAN GEOTECH INC	Asian Male						
MALLIK ENGINEERING AT Amer Male \$ 40,000	L									ļ	
Geo-Explorers, Inc. Asian Male \$ 40,000	1520490-02	Modjeski and Masters, Inc.	\$ 1,000,000				_	The Nyman Group	Wht Fem	\$ 20,000	2.00%
Andropogon Associates, Ltd.							-		+	 	
1620189-02 The Nyman Group \$ 20,000 The Nyman Group Whit Fem \$ 20,000		+		Andronggon Associates 1 td					+	1	——
STREETS \$ 20,012,000 \$ 3,877,440 19,38% \$ 2,474,570 12,274	1620189-02	The Nyman Group	\$ 20,000	, maropogor i socolatea, Etu.	AL ALIIGI WILLIE	40,000		The Nyman Group	Wht Fem	\$ 20,000	
TREASURER, CITY					1	\$ 3.877.440	19.38%				12.37%
1720624 Swap Financial Group, LLC \$ 48,000 MUNICIPAL RESOURCE ADVISORS, LLC Af Amer Male \$ 4,800									1		
		TREASURER, CITY			<u> </u>						
1720643 Ballard Sphar \$ 117,500 Frasca & Associates, LLC Wht Fem \$ 50,000 42.55					Af Amer Male	\$ 4,800		-			
	1720643	Ballard Sphar	\$ 117,500		1	<u> </u>		Frasca & Associates, LLC	Wht Fem	\$ 50,000	42.55%

			FISCAL YEAR 20	CONTRACT ACTIVIT	•					
								I	<u> </u>	I
CONTRACT # VI	/ENDOR NAME	BID AMOUNT	MBE NAME	RACE		9/.	NAME WBE	RACE	_	9/
	Ahmad Zaffarese LLC	\$ 146.500	Ahmad Zaffarese LLC		\$ 146.500	100.00%	NAME	RACE	- *	/0
1620441		*,	Anmad Zallarese EEC	Af Amer Male	\$ 146,500	100.00%				
1720640	Eckert Seasmans Cherin & Mellott, LLC	\$ 180,430						+		
1520338 A	Andre C Dasent PC	\$ 42,785	Andre C Dasent PC	Af Amer Male	\$ 42,785	100.00%				
	Saul Ewing	\$ 24,449		7474HOT Maio				+		†
1620440 Di	Dilworth Paxson LLP	\$ 40,000								T
	Cozen O'Connor	\$ 282,000								
	Greenberg Traurig, LLP Hawkins Delafield & Wood LLP	\$ 150,000 \$ 529,727						4	<u> </u>	
	Ann Lebowitz	\$ 529,727					Ann Lebowitz	Wht Fem	\$ 104,000	100.00%
	Vixon Peabody	\$ 24.461					Aliii Lebowitz	WIIL FEIII	\$ 104,000	100.00%
1620364 pr	PFM Financial Advisors LLC	\$ 505,000						1		1
1420484								+		+
1720201 A	Acacia Financial Group, Inc	\$ 193,750					Acacia Financial Group, Inc	Wht Fem	\$ 193,750	100.00%
	Phoenix Capital Partners	\$ 155,000	Phoenix Capital Partners	Af Amer Male	\$ 155,000	100.00%		1		1
	Frasca & Associates	\$ 20,000	·				Frasca & Associates	Wht Fem	\$ 20,000	100.00%
	Digital Assurance Certification LLC	\$ 17,500					Digital Assurance Certification LLC	Wht Fem	\$ 17,500	100.00%
4220C07	Swap Financial Group	\$ 73,200	Municipal Resource Advisors	Af Amer Male	\$ 1,200	10.00%				
	Econsult Soluntions, Inc	\$ 23,808	MFR Consultants	Af Amer Male	\$ 11,904	50.00%				
1520249-02 Fr	Frasca & Associates, LLC	\$ 50,000 \$ 50,000	ANDRE C DASENT P C	Af Amer Male	\$ 20.000	40.00%	v	+	+	+
1520200-02 Pi	Public Financial Management Inc ANDRE C DASENT P C	\$ 50,000	ANDRE C DASENT P C	At Amer Male	a 20,000	40.00%	70	+	+	+
	Furner Law, P.C.	\$ 20,000			 			+	 	+
1520340-02 Sa		\$ 100,000			1			1		1
1520341-02 Di	Dilworth Paxson LLP	\$ 15,000								
	Kutak Rock LLP	\$ 75,000								
	EConsult Solutions, Inc	\$ 47,615								
	PFM Asset Management, LLC Digital Assurance Certification	\$ 35,000 \$ 16,000								↓
	FREASURER, CITY	\$ 3.106.725			\$ 382,189	12.30%	,	+	\$ 385,250	12.40%
	REASURER, CITT	\$ 3,100,725			\$ 302,109	12.30 /	0	+	\$ 363,230	12.40 /0
v	WATER DEPARTMENT	+						+		+
	Raftelis Financial Consultants, Inc.	\$ 500,000	S O A, LLC	Af Amer Male	\$ 51,500	10.30%	6 SIMON PUBLIC RELATIONS GROUP	Wht Fem	\$ 9,500	1.90%
		1	Intel Business Solutions	Af Amer Male	\$ 26,000	5.20%	6 PEER Consultants, P.C.	Wht Fem	\$ 54,000	10.80%
							Nicole M. Harrell, CPA, LLC	Wht Fem	\$ 35,000	7.00%
							Miitek, Inc.	Wht Fem	\$ 25,000	
1620211-01 Br	Burns Engineering, Inc.	\$ 750,000	Mark Ulrick Engineers, Inc.	Af Amer Male	\$ 30,000	4.00%		Wht Fem	\$ 45,000	
			Malick & Scherer, P.C.	Af Amer Male	\$ 30,000	4.00%	6 T.J. Grace Enterprise	Wht Fem	\$ 45,000	6.00%
			Batta Environmental Associates, Inc. Arora Engineers. Inc	Af Amer Male Asian Male	\$ 30,000 \$ 30,000	4.00%	/6			↓
1620240-01 M	Mott MacDonald, LLC		Rodriguez Consulting, LLC	Hisp Amer Mal	\$ 104,000		6 OLIN Partnership Ltd	Wht Fem	\$ 13,000	1.00%
1020210 01 111	ion Maddonard, EEO	Ψ 1,000,000	Chiru Consulting LLC	Asian Male	\$ 91,000		6 HUNT ENGINEERING CO	Wht Fem	\$ 91,000	
							CGC Consulting, LLC dba CG Consulting, LLC	Wht Fem	\$ 26,000	2.00%
	KS Engineers, P.C.		KS Engineers, P.C.	Asian Male	\$ 250,000	100.00%	6 Skelly & Loy	Wht Fem	\$ 4,500	1.80%
1620286-01 G	Gilmore & Associates, Inc.	\$ 100,000	Rodriguez Consulting, LLC	Hisp Amer Mal	\$ 7,000		6 Salt Design Studio, LLC	Wht Fem	\$ 12,000	
			Malick & Scherer, P.C.	Af Amer Male	\$ 7,000		6 LandStudies, Inc.	Wht Fem	\$ 2,000	
4000000 04	Mott MacDonald, LLC	\$ 1,250,000	Locating Utility Infrastructure Services	Af Amer Male Hisp Amer Mal	\$ 2,000 \$ 75,000	2.00%		Wht Fem Wht Fem	\$ 4,000	
1020200-U1 IM	foll MacDonald, ELC	\$ 1,250,000	Rodriguez Consulting, LLC CH Planning, Inc	Af Amer Male	\$ 50,000	4.00%	6 OLIN Partnership Ltd 6 HUNT ENGINEERING CO	Wht Fem	\$ 75,000 \$ 62,500	6.00%
+			Chiru Consulting LLC	Af Amer Male	\$ 62,500	5.00%		Wht Fem	\$ 50,000	
1620313-01 CI	CDM Smith, Inc.	\$ 750,000	Sci-Tek Consultants, Inc.	Af Amer Male	\$ 45,000	6.00%	6 HUNT ENGINEERING CO	Wht Fem	\$ 75,000	10.00%
			Arora Engineers, Inc	Asian Male	\$ 75,000	10.00%	6	Wht Fem		
1620329-01 D	Duffield Associates, Inc.	\$ 1,250,000	CHILTON ENGINEERING INC	Asian Male	\$ 37,500	3.00%		Wht Fem	\$ 75,000	6.00%
4000001 01	Ground Reconsidered Inc		KO Farinara D.O.	Af Amer Male	\$ 75,000	400.00	CGC Consulting, LLC dba CG Consulting, LLC 6 Ground Reconsidered, Inc.	Wht Fem Wht Fem	\$ 75,000 \$ 675,000	
	Ground Reconsidered, Inc. Hazen and Sawyer		KS Engineers, P.C.	Af Amer Male Hisp Amer Mal	\$ 75,000 \$ 30,000	100.00%		Wht Fem	\$ 675,000 \$ 15,000	
1020332-01 Fi	azon anu Jawyel	φ 130,000	Rodriguez Consulting, LLC KS Engineers, P.C.	Af Amer Male	\$ 30,000	4.00%		Wht Fem	\$ 15,000	3.00%
+			no Engineere, r. c.	AL ALIIOT WILLE	50,000	7.00 /	LOCUS LLC	Wht Fem	\$ 15,000	2.00%
1620355-01 H	Hazen and Sawyer	\$ 150,000	KS Engineers, P.C.	Af Amer Male	\$ 22,500	15.00%	6 Envision Consultants, LTD.	Wht Fem	\$ 12,500	8.33%
							LOCUSILC	Wht Fem	\$ 15,000	
1620400-01 AI	AECOM Technical Services, Inc.	\$ 500,000	TRANS-PACIFIC ENGINEERING	Asian Male	\$ 35,000	7.00%		Wht Fem	\$ 40,000	
400045:-:			CSA Central, Inc.	Hisp Amer Mal	\$ 40,000	8.00%	6 DGW Electrical Engineering, Inc.	Wht Fem	\$ 20,000	4.00%
1620404-01 Jo	Johnson, Mirmiran & Thompson	\$ 250,000	Sci-Tek Consultants, Inc. KS Engineers, P.C.	Af Amer Male Asian Male	\$ 7,500 \$ 5.000	3.00%		Wht Fem	\$ 12,500	5.00%
+			KS Engineers, P.C. CSA Central Inc.	Asian Male Hisp Amer Mal	\$ 5,000 \$ 12,500	2.00%		+	+	+
+			Shah & Associates. Inc.	Asian Male	\$ 12,500	5.00%	6	+		+
1620439-01 CI	CH2M Hill Engineers, Inc.	\$ 750,000	Dawood Engineering, Inc.	Af Amer Male	\$ 36,000	4.80%	NTM Engineering, Inc.	Wht Fem	\$ 78,000	10.40%
	<u> </u>		R2T, Inc.	Af Amer Male	\$ 47,250	6.30%	6			
1620517-01		\$ 150,000	Portfolio Associates, Inc.	Af Amer Male	\$ 15,000		Valerie Keller	Wht Fem	\$ 19,500	13.00%
			Maria Erades	Hisp Amer Fem	\$ 48,000	32.00%				\bot
1720619 N	Nelson Worldwide Inc.	\$ 500,000	M & S Engineering Services, Inc.	Af Amer Male	\$ 55,000		6 AFG GROUP INC	Wht Fem	\$ 40,000	
			Metropolitan Acoustics, LLC	Af Amer Male	\$ 20,000	4.00%	6 Facility Strategies, LLC Metropolitan Acoustics, LLC	Wht Fem Wht Fem	\$ 55,000 \$ 20,000	11.00%
1720638 BI	Black & Veatch Management Consulting,LLC.	\$ 12/2230	Holmes & Company LLC	Af Amer Male	\$ 76.397	6 15%	Metropolitan Acoustics, LLC SIMON PUBLIC RELATIONS GROUP	Wht Fem	\$ 20,000	
2000 BI		Ψ 1,272,230	Retra Studio, LLC	Af Amer Male	\$ 61.739		6 MONDRE ENERGY INC	Wht Fem	\$ 51,677	
			Kash Srinivasan Group, LLC	Af Amer Male	\$ 26,956		6 K Bealer Consulting Inc.	Wht Fem	\$ 70,807	5.70%
1720642 R	Raftelis Financial Consultants, Inc.	\$ 1,592,003	S O A, LLC	Af Amer Male	\$ 117,808	7.40%	6 SIMON PUBLIC RELATIONS GROUP	Wht Fem	\$ 98,704	6.20%
1	<u> </u>		PEER Consultants, P.C.	Af Amer Male	\$ 202,184		% Nicole M. Harrell, CPA, LLC	Wht Fem	\$ 28,656	1.80%
							Miitek, Inc.	Wht Fem	\$ 189,448	70.44%
0520188-14 U.	J.S. Department of the Interior Geologial Survey	\$ 268,945			ļ				 	
	Vieux & Associates, Inc.	\$ 16,980	Locating Utility Infrastructure Services	Hisp Amer Mal	\$ 105.000	04.000	Vieux & Associates, Inc.	Wht Fem Wht Fem	\$ 16,980 \$ 35,000	100.00%
					a 105.000	21.00%	6 Dooley's Landscaping and Tree Care Services, LLC	 vvnt Fem 	La 35.000	7.00%
1320353-05 Al	AKRF, Inc.	\$ 500,000	TRANS DACIEIC ENCINEEDING			10.000	V Kornana Ina dha Nutash Cantral Bradusta			20.000/
1320353-05 AI 1320459-04 Ke		\$ 500,000 \$ 50,000 \$ 100,000	TRANS-PACIFIC ENGINEERING	Native/Hawai	\$ 5,000	10.00%	Karpaco Inc dba Nutech Control Products SIMON PUBLIC RELATIONS GROUP	Wht Fem	\$ 10,000 \$ 12,000	

			PERSONAL AND PROFESSIONAL FISCAL YEAR 2	CONTRACT ACTIVIT	Υ					
			MBE				WRE			
CONTRACT #	VENDOR NAME	BID AMOUNT	NAME	RACE	\$	%	NAME	RACE	\$	%
			Sci-Tek Consultants, Inc.	Af Amer Male	\$ 1,174,905		Lemon Brooke LLC	Wht Fem	\$ 4,700	0.06%
1420227-03	Eurofins Lancaster Laboratories Environmental, LLC	\$ 220,000 \$ 70,000	TRANS-PACIFIC ENGINEERING	Native/Hawai	\$ 1,018,251	13.00%	Sage Services LLC	Wht Fem	\$ 78,327	35.60%
1520002-02	United States Department of Agriculture Tetra Tech. Inc.	\$ 119.996						+		
1520011-02	United States Department of Agriculture	\$ 70,000								
1520015-03	Rodriguez Consulting, LLC	\$ 757,304	Rodriguez Consulting, LLC	Hisp Amer Mal	\$ 574,793	75.90%	Cedarville Engineering Group, LLC	Wht Fem	\$ 182,510	24.10%
1520027-03	Sustainable Choices, LLC	\$ 74.000								
1320021-03	Gustalilable Giloloss, EEG	9 74,000					Sustainable Choices, LLC	Wht Fem	\$ 74,000	4.93%
1520091-02	AECOM Technical Services, Inc.	\$ 1,500,000	TRANS-PACIFIC ENGINEERING	Hisp Amer Mal	\$ 225,000	15.00%	Lemon Brooke LLC	Wht Fem	\$ 30,000	2.00%
							CGC Geoservices, LLC HUNT ENGINEERING CO	Wht Fem Wht Fem	\$ 30,000 \$ 120,000	2.00% 8.00%
							NTCom International, Inc.	Asian Fem	\$ 120,000	0.57%
1520121-02	CorTrol Services, Ltd.	\$ 424,457	CorTrol Services, Ltd.	Af Amer Male	\$ 373,522	88.00%	TV Com mondatorial, mo.	7 total 1 om	ψ 0,100	0.07 70
1520237-02	Corona Environmental Consulting, LLC Zelenkofske Axelrod LLC	\$ 460,000	Innovate!, Inc. Holmes & Company LLC	Hisp Amer Female Af Amer Male	\$ 82,800 \$ 89,861	18.00%	Tangent Resources LLC PEER Consultants, P.C.	Wht Fem Af Amer Fem	\$ 59,908 \$ 81,000	14.11% 13.52%
1320282-04	Zeletikolske Axellod ELC	\$ 399,073	Hollies & Company EEC	Al Alliel Male	\$ 69,001	15.00%	Nicole M. Harrell, CPA, LLC	Af Amer Fem	\$ 52.500	8.76%
1520309-02	Raftelis Financial Consultants, Inc.	\$ 750,000	Intel Business Solutions	Af Amer Male	\$ 39,000	5.20%	Miitek, Inc.	Wht Fem	\$ 37,500	5.00%
			S O A, LLC	Af Amer Male	\$ 77,250	10.30%	SIMON PUBLIC RELATIONS GROUP	Wht Fem	\$ 14,250	
1520270 02	CliftonLarsonAllen LLP	\$ 50,000	Milligan & Company, LLC	Af Amer Male	\$ 10,000	20.00%	Carol A. Schreckengaust, CPA	Wht Fem	\$ 5,000	0.67%
	Weston Solutions, Inc	\$ 30,000	imingan a company, EEC	Al Alliel Wale	9 10,000	20.0070				
1620028-01	CSL Services,Inc.	\$ 1,650,000	Sci-Tek Consultants, Inc.	Af Amer Male	\$ 280,500	17.00%	TFE Resources, Ltd.	Wht Fem	\$ 198,000	12.00%
	Tookany/Tacony-Frankford Watershed Partnership, Inc.	\$ 240,000					CMC Energy Services Inc.	Wht Fem	\$ 450,000	
	Urban Affairs Coalition CMC Energy Services Inc.	\$ 60,000 \$ 450,000		+			Pirolli Printing Company, Inc.	Wht Fem	\$ 12,900	21.50%
	CLOUD GEHSHAN ASSOCIATES, INC.	\$ 100,000		1				1		-
1720004	QC, Inc	\$ 50,000								
	Vieux & Associates, Inc.	\$ 75,000					Vieux & Associates, Inc.		\$ 75,000	100.00%
1720280 1720264	Louis Cook Design Med-Tex Services, Inc.	\$ 95,000 \$ 100,000					Traffic Control Services, LLC		\$ 10,000	10.00%
	EASTERN ENGINEERING		EASTERN ENGINEERING	Asian Male	\$ 260,000	100.00%	Traine Control Services, EEC		Ψ 10,000	10.0070
1620397-01	O'Brien & Gere Engineers Incorporated		AMERICAN GEOTECH INC	Asian Female	\$ 60,000	5.00%	Converse Winkler Architecture	Wht Fem	\$ 24,000	2.00%
			R2T, Inc.	Af Amer Male	\$ 6,000		JERSEY BORING AND DRILLING COMPANY, INC.	Wht Fem	\$ 60,000	5.00%
			HAKS ENGINEERS, ARCHITECTS AND LAND SURVEYORS, P.C.	Asian Male	\$ 120,000	10.00%	Hydro-Marine Construction Company, Inc. HUNT ENGINEERING CO	Wht Fem Wht Fem	\$ 50,400 \$ 24,000	4.20% 2.00%
							Skelly & Lov	Wht Fem	\$ 6,000	0.50%
1620320-01	Whitman, Requardt and Associates, LLP	\$ 1,200,000	CHILTON ENGINEERING INC	Native/Hawai	\$ 12,000	1.00%	HUNT ENGINEERING CO	Wht Fem	\$ 120,000	10.00%
			Shah & Associates, Inc.	Asian Male	\$ 96,000		G & C Environmental Services	Wht Fem	\$ 24,000	2.00%
			SAVIN ENGINEERS P C MARK HANDON DIVING SVC	Asian Male Af Amer Male	\$ 12,000 \$ 12,000	1.00%				
			ADCON CONSULTANTS INC	Af Amer Male	\$ 12,000	1.00%				
			TRANS-PACIFIC ENGINEERING	Native/Hawai	\$ 48,000	4.00%				
1620316-01	Hazen and Sawyer	\$ 500,000	Andropogon Associates, Ltd.	Hisp Amer Mal	\$ 10,000		HUNT ENGINEERING CO	Wht Fem	\$ 50,000	10.00%
			Macon Pace, Inc. Burris Engineers, Inc	Asian Male Af Amer Male	\$ 20,000 \$ 20,000	4.00%				
			KS Engineers, P.C.	Asian Male	\$ 25,000	5.00%				
1620315-01	Arcadis US, Inc.	\$ 1,200,000	Rodriguez Consulting, LLC	Hisp Amer Mal	\$ 48,000		HUNT ENGINEERING CO	Wht Fem	\$ 60,000	5.00%
			D'Huy Engineering, Inc.	Native/Hawai	\$ 84,000		Portfolio Associates, Inc.	Af Amer Fem	\$ 12,000	1.00%
			CSA Central, Inc. Etinoff Consulting	Hisp Amer Mal Af Amer Male	\$ 60,000 \$ 36,000	5.00%	Enviroace LLC	Wht Fem	\$ 24,000	2.00%
1620306-01	Brown and Caldwell	\$ 500,000	R2T, Inc.	Af Amer Male	\$ 75,000	15.00%	HUNT ENGINEERING CO	Wht Fem	\$ 40.000	8.00%
							Converse Winkler Architecture	Wht Fem	\$ 15,000	3.00%
1620294-01	Gannett Fleming Inc	\$ 250,000	CSA Central, Inc.	Hisp Amer Mal	\$ 12,500		HUNT ENGINEERING CO	Wht Fem	\$ 25,000	10.00%
1620200-01	Echologics, LLC	\$ 61.790	C.C. Johnson and Malhotra, P.C.	Asian Male	\$ 17,500	7.00%	Meliora Environmental Design, LLC	Wht Fem	\$ 125,000	50.00%
1620287-01			Rodriguez Consulting, LLC	Hisp Amer Mal	\$ 50,000		CGC Consulting, LLC dba CG Consulting, LLC	Wht Fem	\$ 50,000	4.00%
			American Engineers Group, LLC	Asian Male	\$ 50,000		Phoenix Engineering, Inc.	Wht Fem	\$ 7,500	
1620265-01	Rodriguez Consulting, LLC	\$ 250,000	Rodriguez Consulting, LLC		\$ 225,000	90.00%	PROMATECH INC	Wht Fem	\$ 25,000	10.00%
1620262-01	HUNT ENGINEERING CO	\$ 900,000	Dawood Engineering, Inc.	Asian Male	\$ 135,000	15.00%	Skelly & Loy HUNT ENGINEERING CO	Wht Fem Wht Fem	\$ 25,000 \$ 765,000	10.00% 85.00%
	inContact, Inc.	\$ 800,000		7 total male		10.0070		77111	, ,,,,,,,,	00.0076
1620246-01	Virginia Ingram & Associates	\$ 130,000								
1620221-01	D&B/Guarino Engineers, LLC	\$ 1,300,000	Rodriguez Consulting, LLC	Hisp Amer Mal	\$ 195,000	15.00%	Chiru Consulting LLC	Asian Fem	\$ 130,000	10.00%
1620094-02	WOODS HOLE GROUP, INC.	\$ 899.915		Af Amer Male	\$ 30,000	3 33%	Miltek Inc	Wht Fem	\$ 25,000	2.78%
.020004-02		- 000,010		, u , u ioi ividio	- 30,000	J.JJ /0		***************************************	- 20,000	2.7070
1520371-02	CH2M Hill Engineers, Inc.	\$ 150,000		Af Amer Male	\$ 51,500	34.33%	Nicole M. Harrell, CPA, LLC	Af Amer Fem	\$ 35,000	23.33%
4500000 00	Deficile Circurated Consultants Inc.	£ 500.5	Intel Business Solutions	Af Amer Male	\$ 26,000	17.33%	PEER Consultants, P.C.	146	\$ 54,000	36.00%
1520309-03	Raftelis Financial Consultants, Inc.	a 500,000	Intel Business Solutions S O A, LLC	Af Amer Male Af Amer Male	\$ 26,000 \$ 51,500		SIMON PUBLIC RELATIONS GROUP K Bealer Consulting Inc.	Wht Fem Af Amer Fem	\$ 9,500 \$ 29,524	1.90% 5.90%
		<u> </u>					K Bealer Consulting Inc.	Af Amer Fem	\$ 29,524	5.90%
1520308-03	Black & Veatch Corporation	\$ 398,979	Lamin Darboe	Af Amer Male	\$ 107,884	27.04%	SIMON PUBLIC RELATIONS GROUP		\$ 18,752	4.70%
4500040.00	Thereses Made D Associates	ê 07F 000	Burris Engineers, Inc	Af Amer Male	\$ 15,125	F F001	Metropolitan Acoustics, LLC	Wht Fem	\$ 5,500	2.00%
1520246-02	Thompson Mark B Associates	φ 2/5,000	Burris Engineers, Inc Anchor Consultants, LLC	At Amer Male Asian Male	\$ 15,125 \$ 13,750		Metropolitan Acoustics, LLC Meliora Environmental Design, LLC	Wht Fem Wht Fem	\$ 5,500 \$ 13,750	
		<u> </u>	Brooks & Wright Commissioning, LLC	, total male	\$ 13,750		Ann Rothmann Structural Engineering, LLC	Wht Fem	\$ 13,750	5.00%
			CSA Central, Inc.	Hisp Amer Mal	\$ 5,500	2.00%	Streamlight Design,LLC	Wht Fem	\$ 5,500	2.0070
1520220 02	State of Delaurare	\$ 70.000	Rodriguez Consulting, LLC	Hisp Amer Mala	\$ 6,875	2.50%	Viridian Landscape Studio LLC	Wht Fem	\$ 8,250	3.00%
1520229-02	State of Delaware	φ /0,000	BG Laboratory, Inc Mid-Atlantic Environmental Laboratories, Inc.	Af Amer Male Native/Hawai	\$ 1,400 \$ 1,400	2.00%	Supreme Safety , Inc.	Wht Fem	\$ 2,100	3.00%
1520095-02	Urban Engineers, Inc.	\$ 750,000	Dawood Engineering, Inc.	Asian Male	\$ 159,825		Ground Reconsidered, Inc	Wht Fem	\$ 86,850	11.58%
							NTM Engineering, Inc.	Wht Fem	\$ 109,275	14.57%
1520094-02	HUNT ENGINEERING CO	\$ 500,000	Shaheed A. Smith Geospatial, LLC American Engineers Group, LLC	Af Amer Male Asian Male	\$ 37,500 \$ 37,500	7.50% 7.50%	HUNT ENGINEERING CO	Wht Fem	\$ 425,000	85.00%
1520092-02	Arcadis US, Inc.	\$ 1,000,000	KS Engineers, P.C.	Asian Male Asian Male	\$ 37,500		HUNT ENGINEERING CO	Wht Fem	\$ 120,000	12.00%
	,	,000,000				2.00 /0				.2.0078

			PERSONAL AND PROFESSIONAL FISCAL YEAR 2		ΓY					
			MBE		1		WBE			
CONTRACT #	VENDOR NAME	BID AMOUNT	NAME	RACE	e	%	NAME	RACE	s	%
CONTRACT#	ZENDOR NAME	DID AMOUNT	D'Huy Engineering, Inc.	Native/Hawai	\$ 20,000	2.00%	AMERICAN GEOTECH INC	Asian Fem	\$ 40,000	4.00%
			Andropogon Associates, Ltd.	Asian Male	\$ 40,000	4.00%	7 MILITORIA GEOTEOTIANO	7 toldi i i cili	40,000	4.0070
			Etinoff Consulting	Af Amer Male	\$ 30,000	3.00%				
			Rodriguez Consulting, LLC	Hisp Amer Mal	\$ 60,000	6.00%				
			Portfolio Associates, Inc.	Af Amer Male	\$ 20,000	2.00%				
1520010-02 F	Pennsylvania Horticultural Society	\$ 950,000	GMF Interior Installations, LLC	Af Amer Male	\$ 16,435	1.73%	Tangent Construction Management Corp	Wht Fem	\$ 22,040	2.32%
			Budget Landscape Inc.	Hisp Amer Female	\$ 22,040	2.32%	Arbil Enterprises dba Allegra Print & Imaging	Wht Fem	\$ 11,495	1.21%
			Parker Construction Inc	Af Amer Male	\$ 31,160	3.28%	GreenWeaver Landscapes	Wht Fem	\$ 39,615	4.17%
			Tactile Design Group, LLC	Af Amer Male	\$ 22,990	2.42%	Meliora Environmental Design, LLC	Wht Fem	\$ 20,045	
			Rodriguez Consulting, LLC	Hisp Amer Mal	\$ 7,505	0.79%				
1420137-03 H	HABITHEQUE, INC.	\$ 500,000					HABITHEQUE, INC.	Wht Fem	\$ 215,000	43.00%
							Gecko Graphics, Inc.	Wht Fem	\$ 50,000	10.00%
							Jibe Design Co.	Wht Fem	\$ 25,000	5.00%
							Luce Group LLC	Wht Fem	\$ 25,000	5.00%
1320675-04	AECOM Technical Services, Inc.	\$ 97,500					Viridian Landscape Studio LLC	Wht Fem	\$ 19,500	3.90%
	Partnership for the Delaware Estuary, Inc.	\$ 78,531								
1720248 A	AKRF, Inc.	\$ 2,589,861	Locating Utility Infrastructure Services	Af Amer Male	\$ 466,175	18.00%	Gessler Construction Co Inc.	Wht Fem	\$ 77,696	3.00%
				1	oxdot		GreenWeaver Landscapes	Wht Fem	\$ 155,392	6.00%
							Copertino Earth Materials, LLC	Wht Fem	\$ 25,899	1.00%
1720346 L	Lesley Fuchs dba Lesley Gross Graphics	\$ 385,000		1					1	
	Keystone Engineering Group, Inc.	\$ 350,000					SCHUMAKER AND COMPANY. INC.	Wht Fem	\$ 123,000	35.14%
	Land Health Institute	\$ 75,000		1	ļ		Peripheral Systems Inc.	Wht Fem	\$ 77,000	102.67%
1320682-04	Schultz & Williams Inc	\$ 113,750		1	ļ		Willow Creek Stoneworks and Supply, LLC d/b/a Willow Creek E	Wht Fem	\$ 8,000	7.03%
1420214-03 E	EConsult Solutions, Inc	\$ 100,000		1	1			1		
	SCHUMAKER AND COMPANY. INC.	\$ 200,000	AMERICAN GEOTECH INC	Asian Male	\$ 92,000	46.00%				
1420385-03				1	ļ				ļ	
	AMERICAN GEOTECH INC	\$ 100,000		1	ļ		1	4		
	Healthmark, Inc.	\$ 375,000	CSA Central, Inc.	Af Amer Male	\$ 175,000	46.67%		4	1	
1620118-01 F	Pure Technologies US Inc	\$ 157,500					MARIANNA THOMAS ARCH	Wht Fem	\$ 50,000	31.75%
1620158-01 H	Karen Friedman Enterprises	\$ 75,000					Karen Friedman Enterprises	Wht Fem	\$ 75,000	47.62%
1620210-01	CSA Central, Inc.	\$ 250,000	Sci-Tek Consultants, Inc.	Asian Male	\$ 13,000	5.20%	Skelly & Loy	Wht Fem	\$ 13,000	8.25%
			Rodriguez Consulting, LLC	Hisp Amer Mal	\$ 65,000		Delaware Valley Data Collection, LLC	Wht Fem	\$ 13,000	8.25%
1620219-01 N	Maser Consulting, P.A.	\$ 1,300,000	KS Engineers, P.C.	Asian Male	\$ 26,000		Chiru Consulting LLC	Asian Fem	\$ 78,000	6.00%
			Adam Styles	Af Amer Male	\$ 52,000	4.00%	NTM Engineering, Inc.	Wht Fem	\$ 42,500	3.27%
			Sci-Tek Consultants, Inc.	Asian Male	\$ 42,500	3.27%				
1620266-01	Johnson, Mirmiran & Thompson	\$ 500,000	Rodriguez Consulting, LLC	Hisp Amer Mal	\$ 130,000		HUNT ENGINEERING CO	Wht Fem	\$ 65,000	13.00%
			CHILTON ENGINEERING INC	Af Amer Male	\$ 65,000	13.00%	Skelly & Loy	Wht Fem	\$ 65,000	13.00%
	Pennoni Associates Inc.		KS Engineers, P.C.	Asian Male	\$ 112,500	8.65%				
1620289-01	AKRF, Inc.	\$ 750,000	TRANS-PACIFIC ENGINEERING	Af Amer Male	\$ 50,000		HUNT ENGINEERING CO	Wht Fem	\$ 75,000	10.00%
4000000000			Kelly/Maiello, Inc.	Af Amer Male	\$ 25,000	3.33%	CGC Consulting, LLC dba CG Consulting, LLC	Wht Fem	\$ 37,500	5.00%
1620292-01	Greeley & Hansen	\$ 500,000	HAKS Engineers, PC	Asian Male	\$ 200,000	40.00%	J. C. Estimating, Inc. / JCE Co.	Wht Fem Wht Fem	\$ 10,000	2.00%
			R2T, Inc.	Af Amer Male	\$ 100,000	20.00%	HUNT ENGINEERING CO	Wht Fem	\$ 25,000 \$ 25,000	5.00%
4000044.04	CH2M Hill Engineers, Inc.	\$ 1,000,000	Deviced Facility in the	Af Amer Male	\$ 37,500	3.75%	E&M Engineering, Inc.	vvnt Fem	\$ 25,000	5.00%
1620314-01	JHZM HIII Engineers, Inc.	\$ 1,000,000	Dawood Engineering, Inc.	Af Amer Male Af Amer Male	\$ 37,500 \$ 37,500	3.75%				
4000007.04	OUDITIES :	4 4 6 5 6 6 6 6	R2T, Inc.				LUINT ENONIEEDING OO	140.5	\$ 12,500	1.00%
1620327-01	CH2M Hill Engineers, Inc.	\$ 1,250,000	AMERICAN GEOTECH INC	Asian Male	\$ 30,000	2.40%	HUNT ENGINEERING CO	Wht Fem Wht Fem	\$ 12,500 \$ 37,500	3.00%
					-		Cedarville Engineering Group, LLC	Hisp Fem	\$ 120,000	9.60%
-				-	+		Viridian Landscape Studio LLC Viridian Landscape Studio LLC	Hisp Fem	\$ 120,000	7.00%
-				1	+		Salt Design Studio, LLC	Wht Fem	\$ 37,500	3.00%
1620328-01	AMEC Factor Whooler Evironment & Infrastructure Inc	\$ 1,000,000	AMERICAN CECTECH INC	Asian Male	\$ 20,000	2 000/	Viridian Landscape Studio LLC		\$ 120,000	
	AMEC Foster Wheeler Evironment & Infrastructure, Inc Stantec	\$ 1,000,000	AMERICAN GEOTECH INC GTS Consultants, Inc.	Asian Male Asian Male	\$ 30,000 \$ 93,750	3.00% 7.50%	viridian cariuscape Studio EEG	Hisp Fem	120,000 پ	12.00%
1020330-01	- Manico	ψ 1,250,000	O TO CONSUMENTO, INC.	Asial I Male	ψ 33,13U	1.50%	1	1	—	
1620352-01	Arcadis US, Inc.	\$ 150,000	American Engineers Group, LLC	Af Amer Male	\$ 7,500	5.00%	CGC Consulting, LLC dba CG Consulting, LLC	Wht Fem	\$ 93,750	62.50%
1020002-01		¥ 130,000	Sci-Tek Consultants, Inc.	Asian Male	\$ 7,500	5.00%	Envision Consultants, LTD.	Wht Fem	\$ 3,000	2.00%
		1	LS Engineering Associates Corporation	Af Amer Male	\$ 3,750		Toscano Clements Taylor I, Inc.	Wht Fem	\$ 7.500	5.00%
		1	Etinoff Consulting	Af Amer Male	\$ 1,500	1.00%			7,500	3.0070
		1	Portfolio Associates, Inc.	Af Amer Male	\$ 3,000	2.00%		1	1	
			Rodriguez Consulting, LLC	Hisp Amer Mal	\$ 3,750	2.50%				
1620353-01	CDM Smith, Inc.	\$ 150,000	MARK HANDON DIVING SVC	Af Amer Male	\$ 3,000	2.00%	HUNT ENGINEERING CO	Wht Fem	\$ 7.500	5.00%
		,,	Sci-Tek Consultants, Inc.	Asian Male	\$ 22,500	15.00%	Envision Consultants, LTD.	Wht Fem	\$ 7,500	5.00%
1620356-01 N	Whitman, Requardt and Associates, LLP	\$ 150,000		Asian Male	\$ 12,000	8.00%		Wht Fem	\$ 3,000	2.00%
			MARK HANDON DIVING SVC	Af Amer Male	\$ 3,000	2.00%		Wht Fem	\$ 15,000	10.00%
			SAVIN ENGINEERS P C	Af Amer Male	\$ 3,000	2.00%			1	
1			CHILTON ENGINEERING INC	Asian Male	\$ 3,000	2.00%				
			TRANS-PACIFIC ENGINEERING	Asian Male	\$ 4,500	3.00%				
	Temple University	\$ 100,000								
1520569-02 F	Fairmount Park Conservancy	\$ 300,000								
1620004-01	Villanova University	\$ 300,000								
	Lehigh University Supported Empl/Assessment Svs	\$ 100,000								
1620433-01	JEVS Human Services	\$ 170,100								
1720156 \	Water Research Foundation	\$ 100,000								
	Philadelphia Mural Arts Advocates	\$ 100,000								
1720302 F		\$ 1,000,000								
1720302 F	Phila. Authority for Industrial Development	\$ 1,000,000								
1720302 F	Phila. Authority for Industrial Development									15.79%
1720302 F		\$ 61,710,615			\$ 10,679,302	18.87%			\$ 8,934,946	15./9%
1720302 F 1720341 F	Phila. Authority for Industrial Development				\$ 10,679,302 \$ -	18.87%			\$ 8,934,946 \$ -	15.79%
1720302 F 1720341 F	Phila. Authority for industrial Development WATER DEPARTMENT LESS FEW OR NO	\$ 61,710,615 \$ 5,119,915			\$ -				\$ -	
1720302 F 1720341 F	Phila. Authority for Industrial Development WATER DEPARTMENT	\$ 61,710,615			\$ 10,679,302 \$ - \$ 10,679,302	18.87%			\$ 8,934,946 \$ - \$ 8,934,946	15.79%
1720302 F 1720341 F	Phila. Authority for industrial Development WATER DEPARTMENT LESS FEW OR NO ADJUSTED WATER DEPARTMENT	\$ 61,710,615 \$ 5,119,915 \$ 56,590,700			\$ - \$ 10,679,302	18.87%			\$ - \$ 8,934,946	15.79%
1720302 F 1720341 F	Phila, Authority for industrial Development WATER DEPARTMENT LESS FEW OR NO ADJUSTED WATER DEPARTMENT TOTAL PERSONAL PROFESSIONAL SERVICES	\$ 61,710,615 \$ 5,119,915 \$ 56,590,700 \$ 424,820,234			\$ -				\$ - \$ 8,934,946 \$ 60,466,439	
1720302 F 1720341 F	Phila. Authority for industrial Development WATER DEPARTMENT LESS FEW OR NO ADJUSTED WATER DEPARTMENT	\$ 61,710,615 \$ 5,119,915 \$ 56,590,700			\$ - \$ 10,679,302	18.87% 21.04%			\$ - \$ 8,934,946	15.79% 14.23%

PERSONAL AND PROFESSIONAL CONTRACT ACTIVITY FEW OR NO FISCAL YEAR 2017

Contract #	Description	Vendor Name		Contract \$
	·			
	DISTRICT ATTORNEY			
1720357-01	General Consultant Services	Drugscan, Inc.	\$	140,000
	DISTRICT ATTORNEY		\$	140,000
	HEALTH, DEPARTMENT OF PUBLIC			
1720022	Health Department	Tenet Health System Hahnemann, L.L.C.	\$	200,000
1720039	Computer and Information Svcs	Orchard Software Corporation	\$	462,355
150171	Health Department	Biolytical Laboratories, Inc.	\$	266,298
170096	Health Department	Quest Diagnostics	\$	594,820
	HEALTH, DEPARTMENT OF PUBLIC		\$	1,523,473
	The state of the s		+*-	1,020,410
	HUMAN SERVICES, DEPARTMENT OF		-	
1420604-05	Human Services Department	Firely Pediatric Services	\$	87,600
1420615-06	Human Services Department Human Services Department	3300 Henry Avenue Operating Company, LP	\$	44.183
1520278-04	Human Services Department Human Services Department	90 Cafferty Road Operating Company, LP	\$	265,100
1520279-05	Human Services Department	3938 Glen Drive d/b/a Pediatric Specialty Care at Doylestown	\$	88,367
1520280-04	Human Services Department	425 Cedarcrest Road Operating Company, LP	\$	44,183
1620393-01	Human Services Department	Loftus-Vergari and Associates, Inc.	\$	44,723
1620477-01	Human Services Department	Affinity Forensic Services LLC dba Pennsylvania Forensic Ass	\$	56,911
1720212	Human Services Department Human Services Department	VisionQuest National, Ltd	\$	1,050,032
1720212	Human Services Department Human Services Department	Cornerstone Programs Corporation	\$	63.875
1720231	Human Services Department Human Services Department	VisionQuest National, Ltd	\$	7,225,759
1720233	Human Services Department	ABS LINCS VA, Inc. D/B/A First Home Care	\$	1,999,715
1720233-01	Human Services Department	VisionQuest National. Ltd	\$	115,558
1720237	Human Services Department	Mid-Atlantic Youth Services Corp.	\$	8,299,198
1620307-01	Human Services Department	Menergy, LLC	\$	145,000
1620528-01	Human Services Department	First Choice Home and Community Services	\$	147,036
17200236	Human Services Department Human Services Department	Cornell Abraxas Group, Inc.	\$	666,041
17205256	Human Services Department	South Carolina Mentor	\$	30,979
1520231-03	Human Services Department	Palmetto Pee Dee Behavioral Health	\$	6,570
1720648	Human Services Department	Resolute Acquisition Corp	\$	588
1720234	Human Services Department	JusticeWorks YouthCare, Inc.	\$	219,000
1520566-04	Human Services Department	National Mentor Healthcare, LLC. D/B/A Pennsylvania Mentor	\$	1,330,053
1620393-01	Human Services Department	Loftus-Vergari and Associates, Inc	\$	44,723
1020000 01	HUMAN SERVICES, DEPARTMENT OF	Lottus vergan and 7.0500lates, me	\$	21,975,194
	HOWAR SERVICES, DEL ARTIMENT OF		Ψ	21,373,134
	LIBRARY, FREE		1	
1420002-03	Computer and Information Svcs	Verizon	\$	1,054,700
1 120002 00	LIBRARY, FREE	100000	\$	1,054,700
	I I I I I I I I I I I I I I I I I I I		Ψ	1,004,700
	MANAGING DIRECTOR'S OFFICE		+	
1620213-01	General Consultant Services	Direct Energy Business LLC	\$	25,000,000
1020210 01	MANAGING DIRECTOR'S OFFICE	Direct Energy Business ELO	\$	25,000,000
	THE PROPERTY OF THE		+*-	_0,000,000
]			1	
	4			

PERSONAL AND PROFESSIONAL CONTRACT ACTIVITY FEW OR NO FISCAL YEAR 2017

	FEW OR NO FISCAL			
Contract #	Description	Vendor Name		Contract \$
Gontiage #	OFFICE OF INNOVATION & TECHNOLOGY	Fortuna Halifo		Contract ¢
1620056	Computer and Information Svcs (Sole Maintenance Provider)	Lockworks	\$	267,750
1620093	Computer and Information Svcs	Sungard Availability Services	\$	115,252
1620161	Computer and Information Svcs (Year 1 Maintenance, Software)	Unisys Corporation	\$	380,947
	Computer and Information Svcs (SW Maint & Support)	Power Engineers, Inc.	\$	130,056
1720389	Computer and Information Svcs (In House System)	Iron Mountain Information Management, LLC	\$	80,118
1720439	Computer and Information Svcs (In House System) Computer and Information Svcs (Annual Software Maintenance)	MetaSource Holdings, LLC	\$	187,835
1720439	Computer and Information Svcs (Affidal Software Maintenance) Computer and Information Svcs (Saas Costs)	Tyler Technologies	\$	2,277,112
	Computer and Information Svcs (Saas Costs) Computer and Information Svcs (Hosting, Maintenance, License)	Computronix, Inc.	\$	558,119
	Computer and Information Svcs (Hosting, Maintenance, License) Computer and Information Svcs (Hosting, Maintenance, License)	Computronix, Inc.	\$	974,972
		· · · · · · · · · · · · · · · · · · ·	\$	676,464
	Computer and Information Svcs (No Service Orders)	Unitary		
1420261-03	Computer and Information Svcs (Nat'l Q Svc, Annl Maint) Computer and Information Svcs (Nat'l Q Svc, Annl Maint)	Priority Dispatch Corp Priority Dispatch Corp	\$ \$	111,000
				55,500
	Computer and Information Svcs (Hosting, Maintenance, Lic and Hardware & Svc Fee)	AssetWorks, Inc.	\$	669,074
	Computer and Information (Software and Maintenance)	Unisys Corporation	\$	162,152
	Computer and Information Svcs (Warranty, Maint & Suppt)	Johnson, Mirmiran & Thompson	\$	54,113
	Computer and Information Svcs (Warranty, Maint & Suppt)	Johnson, Mirmiran & Thompson	\$	18,134
	Computer and Information Svcs (Change Order)	Johnson, Mirmiran & Thompson	\$	49,949
	Computer and Information Svcs (Support and Maintenance)	Revenue Solutions, Inc.	\$	1,016,453
	Computer and Information Svcs (In House Design & Implementation - OEO Apprvd)	Revenue Solutions, Inc.	\$	424,800
	Computer and Information Svcs (Basis2 Proprietary Supprt - iWrap Project)	Prophecy Americas	\$	1,000,000
1520494-03	Computer and Information Svcs (Basis2 Proprietary Support)	Prophecy Americas	\$	200,000
	Computer and Information Svcs (Basis2 Proprietary Support)	Prophecy Americas	\$	405,000
	Computer and Information (Software and Maintenance)	AskReply, Inc. dba B2Gnow	\$	125,980
	Computer and Information Svcs	Facsimile Commun. Dba Atlantic Tomorrow's Office	\$	128,600
	Computer and Information Svcs	Sungard Availability Services	\$	45,252
1620341-01	Computer and Information Svcs (Developmnt, config of proprietary SW and dbases)	Computerized Facility Integration	\$	256,715
			_	
	OFFICE OF INNOVATION & TECHNOLOGY		\$	10,371,347
	OFFICE OF SUPPORTIVE HOUSING change name to office of homeless services			
	OESS (OSHA)	Corecare Food Services Inc.	\$	638,471
1720207	OESS (OSHA)	Food Management Services, Inc dba Linton's Managed Services	\$	712,511
	OFFICE OF SUPPORTIVE HOUSING change name to office of homeless services		\$	1,350,982
	B01105			
1500111.60	POLICE	D		200
	General Consultant Services	Drugscan, Inc.	\$	600,000
	General Consultant Services	Omega Laboratories	\$	35,000
1720331	General Consultant Services	Sorenson Forensics	\$	12,500
1520511-02	General Consultant Services	Keystone Intelligence Network, Inc.	\$	84,000
	POLICE		\$	731,500
	PRISONS			
1720281	General Consultant Services	Liberty Management Services, Inc.	\$	2,600,000
1520449-02	Alternative Housing	Community Education Centers	\$	8,466,290
	PRISONS		\$	11,066,290

PERSONAL AND PROFESSIONAL CONTRACT ACTIVITY FEW OR NO FISCAL YEAR 2017

Contract #	Description	Vendor Name		Contract \$
	WATER DEPARTMENT			
1620002-01	General Consultant Services	Weston Solutions, Inc	\$	30,000
1420227-03	General Consultant Services	Eurofins Lancaster Laboratories Environmental, LLC	\$	220,000
1520002-02	General Consultant Services	United States Department of Agriculture	\$	70,000
1620036-01	General Consultant Services	Tookany/Tacony-Frankford Watershed Partnership, Inc.	\$	240,000
1620062-01	General Consultant Services	Urban Affairs Coalition	\$	60,000
1720411	Architect and Engineer Svcs	Keystone Engineering Group, Inc.	\$	350,000
1420089-03	Trcr of Human Wastewater	Temple University	\$	100,000
1520569-02	GSI Planning & Design	Fairmount Park Conservancy	\$	300,000
1620004-01	Green City Clean Water	Villanova University	\$	300,000
1620005-01	Crytosporiduim	Lehigh University Supported Empl/Assessment Svs	\$	100,000
1720156	Water Quality Issue Mgmt	Water Research Foundation	\$	100,000
1720302	Public Education	Philadelphia Mural Arts Advocates	\$	100,000
1720341	GES Green Infrastructure	Phila. Authority for Industrial Development	\$	1,000,000
1720460	General Consultant Services	Land Health Institute	\$	75,000
1620094-02	General Consultant Services	WOODS HOLE GROUP, INC.	\$	899,915
1620117-01	General Consultant Services	Healthmark, Inc.	\$	375,000
1620252-01	General Consultant Services	inContact, Inc.	\$	800,000
	WATER DEPARTMENT		\$	5,119,915
			+	
	TOTAL PPS FEW or NO		\$	78,333,401

			MISCELLANEOUS PURCHASE FISCAL YEAR 20		TIVITY					
			FISCAL TEAN 20	J17						
				BĘ			Wi			
CONTRACT#	COMPANY NAME	BID AMOUNT	NAME	RACE	\$	%	NAME	RACE	\$	%
	AVIATION									
MPXX17000040 MPXX17000056	IMX Medical Management Services	\$ 20,000 \$ 32.000								
	ARW Events Eventive Productions	\$ 32,000			-		Eventive Productions	Wht Fem	\$ 32,000	100.00%
	Norma Michaels Entertainment	\$ 32,000					Eventive Floductions	WIIL FEIII	\$ 32,000	100.00%
MPXX17000059		\$ 32,000								
MPXX17000060	Protocol Partners-Washington Center for Protocol, Inc.	\$ 32,000								
MPXX17000061		\$ 15,000								
	Karen Friedman Enterprises	\$ 32,000					Karen Friedman Enterprises	Wht Fem	\$ 32,000	100.00%
MPXX17000068		\$ 20,000								
MPXX17000069	Kimberly A. Ferguson	\$ 15,000	Kimberly A. Ferguson	Af Amer Fem	\$ 15,000	100.00%				
MPXX17000070	Cornerstone OnDemand, Inc.	\$ 32,000								
MPXX17000083	Broad Run Consultants, Ltd	\$ 25,000								
	Grapevine Visual Concepts, Inc.		Ellison Group, The	Af Amer Male	\$ 32,000.00	100.00%				
	Be Films, LLC d/b/a Five Story Media	\$ 15,000								
MPXX17000123		\$ 29,000					Taheri Architecture, Inc.	Wht Fem	\$ 29,000	100.00%
	Shapiro Commuications, LLC	\$ 32,000				ļ	Shapiro Commuications, LLC	Wht Fem	\$ 32,000	100.00%
		\$ 32,000		-		ļ		+	1	
	Ellison Group, The	\$ 32,000		-	!	 		+	!	1
MPXX17000220 MPXX17000206	All Fitness Events, LLC Zelenkofske Axelrod LLC	\$ 15,000 \$ 10,000		+	 	 		+	 	1
	Centri Business Consulting, LLC	\$ 10,000			-				-	
	Airports Council International (ACI)	\$ 32,000								
MPXX17000234	Global Resource Management, Inc.	\$ 32,000					Global Resource Management, Inc.	Wht Fem	\$ 32,000	100.00%
MPXX17000326	Influence Entertainment Inc.		Influence Entertainment Inc.		\$ 32,000		Global Nesource Management, Inc.	WITE I CITI	Ψ 52,000	100.0070
	American Association of Airport Executives	\$ 10,000	Initiation of Entertainment inc.		ψ 02,000					
	Springhouse Computer School	\$ 28,000								
MPXX17000379	Quantum, Inc	\$ 32,000								
	AVIATION	\$ 632,000			\$ 79,000	12.50%			\$ 157,000	24.84%
	BEHAVIORAL HEALTH/INTELLECTUAL DISABILITY									
MPXX17000053	Zakia E. Moore, Esq.	\$ 30,000								
MPXX17000139	Law Office of Michelle Conner	\$ 30,000					Law Office of Michelle Conner		\$ 30,000	
	BEHAVIORAL HEALTH/INTELLECTUAL DISABILITY	\$ 60,000			\$ -	0.00%			\$ 30,000.00	0.00%
	FINANCE, DIRECTOR OF									
MPXX17000084		\$ 32,000								
	Bradley & Bradley Associates		Bradley & Bradley Associates	Af Amer Male	\$ 4,012.00	100.00%				
	Willis of New York, Inc.	\$ 22,500								
	Gallagher Benefit Services, Inc.	\$ 2,074		-		ļ		+	1	
	The Graham Company	\$ 3,255	5 " 65 " 4	444 444	0 40 000 ==	400.000		+	 	1
	Bradley & Bradley Associates		Bradley & Bradley Associates	Af Amer Male	\$ 10,299.50	100.00%		+	 	
MPXX17000311 MPXX17000392	Haas & Wilkerson Insurance A V International, Inc.	\$ 1,316 \$ 6,400	A V International, Inc.		\$ 6,400.00	100.00%		+	+	
	A V International, Inc. Willis of New York, Inc.	\$ 5,000	A v international, inc.	+	υ,400.00	100.00%		+	 	
	Baer Corwin Insurance Agency, Inc.	\$ 5,000		+	t	 		+	t	
	Campbell Durrant Beatty Palombo & Miller, PC	\$ 32,000		1	I			+	I	1
///1/000329	FINANCE, DIRECTOR OF	\$ 119,330			\$ 20,712	17.36%			\$ -	0.00%
						1		1	<u> </u>	
	FIRE				t			1	1	
MPXX17000182	SB & company, LLC	\$ 23.000	SB & company, LLC	Af Amer Male	\$ 23,000	100.00%			1	
MPXX17000252	Community Marketing Concepts, Inc.	\$ 32,000	Community Marketing Concepts, Inc.	Af Amer Fem	\$ 32,000	100.00%				
	Manns Woodward	\$ 30,600								
	Occupational Health Centers	\$ 5,000								
	FIRE	\$ 90,600			\$ 55,000	61.00%			\$ -	0.00%
	FLEET MANAGEMENT									
	LEA Environmental LLC	\$ 25,000								
MPXX17000215		\$ 15,000								
MPXX17000213	Cascor Incorporated	\$ 30,000								

			MISCELLANEOUS PURCHASE CO		TIVITY					
		1								
CONTRACT #	COMPANY NAME	BID AMOUNT	NAME NAME	RACE	\$	%	NAME WBI	RACE	\$	%
	3E Company Environmental Ecological Eng	\$ 4,620	NAME	RACE	a a	76	NAME	RACE	ð	76
1111 70117000211	FLEET MANAGEMENT	\$ 74,620			\$ -	0.00%			\$ -	34.00%
										1
	HEALTH, DEPARTMENT OF PUBLIC									
MPXX17000021		\$ 2,300								
MPXX17000023	Dental Forensic Services of Indian Valley	\$ 7,000								
	Linda Barbara Edelson-Slocum, DMD	\$ 2,500					Linda Barbara Edelson Slocum	Wht Fem	\$ 2,500.00	100.00%
	Vericord LLC dba Chexout DIGITAL HEALTH DEPARTMENT, INC	\$ 15,000 \$ 24,000								+
MPXX17000089		\$ 24,000		1						+
MPXX17000099		\$ 2,500								+
MPXX17000094		\$ 32,000		İ						+
	Social Solutions Global, Inc.	\$ 9,300								
	Wizard Software Solutions	\$ 11,625								
MPXX17000149		\$ 3,900								
	General Healthcare Resources, Inc.	\$ 20,000		ļ						
	Tenet Health Systems St. CHFC L.L.C.	\$ 25,000					Smart Information Management Systems Inc.	Asian Mal	\$ 31,838.00	127.35%
MPXX17000263		\$ 31,838		-				1		+
	Jarvus Innovations, LLC	\$ 32,000		1						+
MPXX17000308	Maskar Design Inc	\$ 32,000 \$ 19,150								+
	Maskar Design Inc Straight To Tell LLC	\$ 19,150					Maskar Design Inc	Wht Fem	\$ 19,150.00	100.00%
	ZevRoss Spatial Analysis	\$ 27,600					Waskar Design inc	WIILTEIN	ψ 19,130.00	100.00 /6
	Wizard Software Solutions	\$ 10,900								1
MPXX17000343		\$ 10,000								+
	HEALTH, DEPARTMENT OF PUBLIC	\$ 382,023			\$ -	0.00%			\$ 34,338	9.00%
	LESS FEW OR NO/SOLE SOURCE	\$ 25,000								
	HEALTH, DEPARTMENT OF PUBLIC	\$ 357,023			\$ -				\$ 34,338	9.62%
	HUMAN SERVICES, DEPARTMENT OF									
	Felton Satterfield dba Satterfield Consulting		Felton Satterfield dba Satterfield Consulting	Af Amer Male	\$ 29,496.00	100.00%				
MPXX17000048		\$ 5,963								+
MPXX17000134 MPXX17000135	JKM Training, Inc	\$ 12,000 \$ 25,000								+
	IMX Medical Management Services	\$ 25,000								+
MPXX17000100	ITSM SPECIALTIES LLC	\$ 30,000								+
WII 70(11 000220	HUMAN SERVICES, DEPARTMENT OF	\$ 132,459			\$ 29,496.00	22%			\$ -	0.00%
		7 223,122			¥ ==,:====				•	
	LAW DEPARTMENT			İ						+ -
MPXX17000038	Best Best & Krieger LLP	\$ 15,000								
	Gerald Thomas Clark	\$ 32,000					Gerald Thomas Clark		\$ 32,000)
MPXX17000204	Levit & James, Inc	\$ 3,630								
	LAW DEPARTMENT	\$ 50,630			\$ -	0.00%			\$ 32,000.00	0.00%
	LAW DEPARTMENT									4
	Best Best & Krieger LLP	\$ 15,000			<u> </u>			1		4
	Gerald Thomas Clark	\$ 32,000								+
MPXX1/000204	Levit & James, Inc	\$ 3,630 \$ 50,630		 	\$ -	0.00%		1	\$ -	0.00%
<u> </u>	LAW DEFARTMENT	φ 50,030		 	- ب	0.00%	 	1	, -	0.00%
-	LIBRARY, FREE			 	+					++
MPXX17000106	Leasot Academy	\$ 4,550								+
	Crisis Prevention Institute, Inc.	\$ 7,996		1	t					+
	Its Jordan Leah LLC	\$ 20,000		1			Its Jordan Leah LLC	Wht Fem	\$ 20,000	100.00%
MPXX17000245		\$ 10,000					Monique Lewis	Wht Fem	\$ 10,000	
MPXX17000331	Katherine Lauher	\$ 10,000					Katherine Lauher	Wht Fem	\$ 10,000	
	Katheine Rutkowski	\$ 10,000					Katheine Rutkowski	Wht Fem	\$ 10,000	
MPXX17000246		\$ 10,000		ļ			Cheryl Bryant	Af Amer Fem	\$ 10,000	
	Christina Washington	\$ 10,000			<u> </u>		Christina Washington	Af Amer Fem	\$ 10,000	100.00%
MPXX17000248	William Breeman	\$ 10,000			l		l			

SPACE SOUTH COLUMN STATE				MISCELLANEOUS PURCHASE CO		TIVITY					
Commander Comm				I MDI	<u>-</u>			I WD	_		
SECURION Security	CONTRACT #	COMPANY NAME	BID AMOUNT			\$	%			s	%
MISSTER 1 1 1 1 1 1 1 1 1				NAME	RAGE		,,,			, , , , , , , , , , , , , , , , , , ,	100.00%
## MATERIAL PROPRIESS AND PROP	MPXX17000278	Rosales Communications	\$ 1,000	Rosales Communications	Hisp Amer Mal	\$ 1,000	100.00%				
PACKETORISSIS PACKETORIS PACKE											
SPACE TRANSPORT STATE ST											
MACKED 1985											
MACKETONISTIC September											
MENTATIONS 1900 1					1			Pameia Albright	vvnt rem	\$ 5,000	100.00%
MONOTONOME Comment C								Language Services Associates	Wht Fem	\$ 8.000	\leftarrow
MONOTONING MON											100.00%
MANY PART			\$ 10,000						Wht Fem	\$ 10,000	100.00%
MANCHINGTON CARE Flates 1	MPXX17000295	Cintas Corporation	\$ 4,950								
MPXXTXTXD2MI Clarenter & Rathousiste \$ 1,000 \$ 1,0											
MONOTRODIAL Planter & Alpubows \$ 2,200											
MENTATIONAL PRINCE \$ 1,200					ļ				ļ	1	
MPACYTOPICAL MAGING DIRECTIONS, DEPARTMENT OF							1		ļ		
CENSES A INSPECTIONS, DEPARTMENT OF	MPXX17000331				1		40		1		
MEXITY MARCH MAR	<u> </u>	LIBRARY FREE	\$ 179,564		 	\$ 1,000	100.00%	4	ļ	\$ 133,000	74.00%
MEXITY MARCH MAR											+
MPXXTY00005 The Nyman Group \$ 3 25000	MDV0/47000440		A 5.000.00	1860 A		6 5000.00	100.009/				+
MPXXT700007F Inches Radings Septemble Septembl				VKG Associates	At Amer Fem	\$ 5,680.00	100.00%	The Numer Croup	M/ht Form	¢ 33,000	100.00%
MPXXXT00005 Total Amenimentarian S								The Nyman Group	WIIL FEIII	\$ 32,000	100.00%
MEXISTRATION S 32,000 S 5,800									1		+
CEMESTS AMPRECTIONS, DEFATIMENT OF \$ 109,960 \$ 5,800,00 \$ 1,7%											1
MANAGING DIRECTOR'S OFFICE					İ	\$ 5.680.00	5.17%			\$ 32.000	29.00%
MPXX1700028 Consult Solutions, Inc. \$ 2,250.00			,		İ	, .,				, ,,,,,	
MPXXT700028 Units Engineers, Inc.		MANAGING DIRECTOR'S OFFICE									
MPXXT17000287 Claims Shubbins, Inc.	MPXX17000127	Accela, Inc.	\$ 22,500.00								1
MPXXT700021 Claim Shabit-Richards S 20,000	MPXX17000281	Urban Engineers, Inc.	\$ 31,880.00								
MPXX1700021 NSP USA line											
MPXX1700040 MSP USA Inc.											
MPXX17000386											
MPXX17000327 Media LLC \$ 24,000											
MANAGING DIRECTOR'S OFFICE \$ 20,2730 \$. 0.00%							-				+
MANAGING DIRECTOR'S OFFICE \$ 202,730 \$. 0.00%											
MAYOR'S OFFICE OF COMMUNITY EMPOWER AND OPPORT	MPXX17000327					ė .	0.00%			ė .	0.00%
MPXX17000286 Strategy Arts		MANAGING DIRECTOR'S OFFICE	\$ 202,730			, .	0.00%			3 -	0.00%
MPXX17000286 Strategy Arts	<u> </u>	MAYOR'S OFFICE OF COMMUNITY EMPOWER AND OPPORT	+		 	1	+		+	 	+
MPXX1700026 MINestments, LLC	MPXX17000286		\$ 28,800,00				1		†	+	+
MPXX17000264 KM Investments, LLC			,		1		1		1	1	+
MPXX17000125 Sage Communications Sage					1				Ì	1	\vdash
MPXX17000152 Sage Communications Partners Wht Fem \$ 4,875.00 1009 MPXX17000243 OfficePro, Inc. \$ 3,000.00 Image: Communications Partners Wht Fem \$ 9,562.50 Image: Communications Partners Wht Fem \$ 9,562.50 Image: Communications Partners Wht Fem \$ 9,562.50 Image: Communications Partners Wht Fem \$ 9,562.50 Image: Communications Partners Wht Fem \$ 9,562.50 Image: Communications Partners Wht Fem \$ 9,562.50 Image: Communications Partners Wht Fem \$ 9,562.50 Image: Communications Partners Wht Fem \$ 9,562.50 Image: Communications Partners Wht Fem \$ 9,562.50 Image: Communications Partners Wht Fem \$ 9,562.50 Image: Communications Partners Wht Fem \$ 9,562.50 Image: Communications Partners Wht Fem \$ 9,562.50 Image: Communications Partners Wht Fem \$ 9,562.50 Image: Communications Partners Wht Fem \$ 9,562.50 Image: Communications Partners Wht Fem \$ 9,562.50 Image: Communications Partners Wht Fem \$ 9,562.50 Image: Communications Partners Wht Fem \$ 9,562.50 Image: Communications Partners <								Sage Communications	Wht Fem	\$ 10,920.00	100%
MPXX17000203 Tiger Productions \$ 9,562.50 1009 MPXX17000187 Maskar Design Inc \$ 24,440.00 6 20 6 20 Maskar Design Inc Wht Fem \$ 24,440.00 1009 MPXX17000187 MBASKAR Design Inc Wht Fem \$ 24,440.00 1009 MPXX170000187 MBASKAR Design Inc Wht Fem \$ 24,440.00 1009 MPXX170000187 MBASKAR Design Inc Wht Fem \$ 24,440.00 1009 MPXX170000187 MBASKAR Design Inc Wht Fem \$ 24,440.00 1009 MPXX170000187 MBASKAR Design Inc Wht Fem \$ 24,440.00 1009 MPXX170000187 MBASKAR Design Inc Wht Fem \$ 24,440.00 1009 MBASKAR Design Inc Wht Fem \$ 24,440.00 1009	MPXX17000152	Sage Communications Partners									100%
MPXX17000187 Maskar Design Inc \$ 24,440.00 Maskar Design Inc Wh Fem \$ 24,440.00 1009 MPXX1700030 Betty Beckham \$ 2,250.00 Design Inc Wh Fem \$ 24,440.00 1009 MAYOR'S OFFICE OF COMMUNITY EMP & OPPOR \$ 89,390 \$ - 0.00% Company of the company of the	MPXX17000243	OfficePro, Inc.	\$ 3,000.00							_	
MPXX17000380 Betty Beckham \$ 2,250.00 S 9,300 S 0.00% \$ 49,798 \$ 56.00 MAYOR'S OFFICE OF COMMUNITY EMP & OPPOR \$ 89,390 \$ \$ - 0.00% \$ 0.00% \$ 249,798 \$ 56.00 MPXX17000086 Carmine D'Alessandro, C.G.F.M. \$ 30,000.00 \$ 30,000.00 \$ 1											100%
MAYOR'S OFFICE OF COMMUNITY EMP & OPPOR \$ 89,390 \$ \$ - 0.00% \$ 49,798 \$ 56.00					ļ			Maskar Design Inc	Wht Fem	\$ 24,440.00	100%
MAYOR'S OFFICE OF THE CAO	MPXX17000380								ļ		<u> </u>
MPXX17000086 Carmine D'Alessandro, C.G.F.M. \$ 30,000.0		MATUR S OFFICE OF COMMUNITY EMP & OPPOR	\$ 89,390			\$ -	0.00%		ļ	\$ 49,798	\$ 56.00
MPXX17000086 Carmine D'Alessandro, C.G.F.M. \$ 30,000.0			_				1		ļ		
MPXX17000187 A J Fanelli \$ 20,000.00							-		ļ	-	+
MPXX17000118 Robert Del Prado \$ 20,000.00 <t< td=""><td></td><td></td><td></td><td></td><td> </td><td></td><td>1</td><td></td><td> </td><td> </td><td>+</td></t<>					 		1		 	 	+
MPXX17000126 Dominic Cermele \$ 17,000.00 <td></td> <td></td> <td></td> <td></td> <td>_</td> <td></td> <td>1</td> <td></td> <td>}</td> <td> </td> <td>+</td>					_		1		}	 	+
MPXX17000128 Kim-Thao Nguyen \$ 12,000.00 \$ 12,000.00 \$ 32,					 	1	1		1	 	++
MPXX17000205 Day 1 Solutions \$ 32,000.0					 	1	+		†	 	+
MPXX17000131 From Theory to Practice, LLC \$ 32,000.00					+		 		†	†	+
					1		1		1	1	+
Wil ΑΛΤΙ 1000200[0] O 1 Hotography, EEO ψ 0,000.00			\$ 6,800.00		1				i e	1	\vdash

			MISCELLANEOUS PURCHASE CO		TIVITY					
		ı	Mo	_			l wo			
CONTRACT #	COMPANY NAME	BID AMOUNT	NAME NAME	RACE	\$	%	NAME WBE	RACE	s	%
MPXX17000406		\$ 10,000.00							*	,,,
	MAYOR'S OFFICE OF THE CAO	\$ 179,800			\$ -	0.00%			\$ -	0.00%
MPXX17000335	OFFICE OF HOUSING & COMMUNITY DEVELOPMENT	\$ 30,000.00								
MPXX17000339		\$ 4,800.00								
70117000000	OFFICE OF HOUSING & COMMUNITY DEVELOPMENT	\$ 34,800			\$ -	0.00%			\$ -	0.00%
	OFFICE OF INNOVATION & TECHNOLOGY									
	V-COMM, L.L.C.	\$ 3,536								
	Route Smart Technologies Data-Core Systems, Inc.	\$ 13,776 \$ 32.000								
	Bogom Computer Solutions	\$ 3,000								
	V-COMM, L.L.C.	\$ 27,000								
	Catherine Fuller	\$ 4,100								
MPXX17000238		\$ 15,000					Peripheral Systems Inc.	Wht Fem	\$ 15,000.00	100.00%
	Wizard Software Solutions	\$ 9,625 \$ 4 125		1				ļ		——
	Cirrus Cloud Advisors, LLC eClinicalWorks LLC	Ψ 4,120	eClinicalWorks LLC	Af Amer Male	\$ 20,000.00	100.00%		-		\vdash
MPXX17000334		\$ 32,000	eclificativorks EEC	Al Amer Male	\$ 20,000.00	100.00%				
	The Ken Blanchard Companies	\$ 28,185								
MPXX17000395	CycloMedia Technology, Inc.	\$ 5,837								
	OFFICE OF INNOVATION & TECHNOLOGY	\$ 198,184			\$ 20,000.00	10.00%			\$ 15,000.00	8.00%
	OFFICE OF THE CITY REPRESENTATIVE									
MPXX17000370 MPXX17000359	Gross Communications, LLC WURD Radio, LLC fka LEVAS Communications, LLC	\$ 8,250.00 \$ 30,000.00		-						-
MPXX17000359	OFFICE OF THE CITY REPRESENTATIVE	\$ 30,000.00			٠ .	0.00%			\$ -	0.00%
	OTTIGE OF THE OFF REPRESENTATIVE	30,230			7	0.0070			7	0.00%
	OFFICE OF THE INSPECTOR GENERAL									
MPXX17000049		\$ 6,744								
	OFFICE OF THE INSPECTOR GENERAL	\$ 6,744								
	OFFICE OF HOME! FOR OFFICIATO									
MDVV17000071	OFFICE OF HOMELESS SERVICES Martha Marshall	\$ 31,930.96					Martha Marshall	Wht Fem	\$ 31,930.96	100.00%
	Jacqueline Krosnodomskie	\$ 9,480.00					Jacqueline Krosnodomskie	Wht Fem	\$ 9,480.00	100.00%
	Mildred M. McQuade	\$ 5,000.00					Mildred M. McQuade	Wht Fem	\$ 5,000.00	100.00%
MPXX17000117	BackOffice Thinking LLC	\$ 31,000.00								
MPXX17000153	·	\$ 30,000.00								
	Tiger Productions		Joel Avery Public Relations Consultant	Af Amer Male	\$ 30,000	100.00%	Tiger Productions	Wht Fem	\$ 30,000.00	100.00%
	Arnette Hair & Nail Designs, Inc. Rachelle Martinez Consultant	\$ 6,996.00 \$ 25,150.00		 	-		Rachelle Martinez Consultant	Af Amer Fem	\$ 25,125.00	100.00%
MPXX17000351		\$ 25,150.00					Focus Strategies	Wht Fem	\$ 25,125.00	100.00%
	Bijan Etemad, M.D.	\$ 16,000.00							Ţ 02,000.00	100.0070
	Laura Solomon and Associates	\$ 16,750.00								
MPXX17000351	Rachelle Martinez	\$ 25,150.00								
	OFFICE OF HOMELESS SERVICES	\$ 259,457			\$ 30,000	12.00%			\$ 133,536	51.47%
	DARKS & RESPECTION									
MDVV17000227	PARKS & RECREATION Focus on Training USA LLC	\$ 750.00		+				 		\vdash
MPXX17000337		\$ 750.00 \$ 4,500.00		<u> </u>						\vdash
MPXX17000371		\$ 29,201.00					Salt Design Studio, LLC	Wht Fem	\$ 29,201	100.00%
	PARKS & RECREATION	\$ 34,451			\$ -	0.00%			\$ 29,201	84.76%
	PENSIONS & RETIREMENT, BOARD OF									
	Dr. Martin H. Rosenweig	\$ 10,000.00								
	Rittenhouse Eye Associates, PC Katz Bennett Levin Neurology	\$ 5,000.00 \$ 10,000.00		1				-		\vdash
	Reconstructive Orthopedic Associates	\$ 10,000.00		1				+		
70(17000200	PENSIONS & RETIREMENT, BOARD OF	\$ 28,000			\$ -	0.00%			s -	0.00%
		. 20,000		i		3.0070			<u> </u>	5.5576

			FISCAL YEA	R 2017						
	T		1	MBE				WBE		
ONTRACT#	COMPANY NAME	BID AMOUNT	NAME	RACE	\$	%	NAME	RACE	\$	%
	PERSONNEL									
		\$ 32,000.00							+	
	IMX Medical Management Services	\$ 20,000.00							+	
	Paradigm Digital Color Graphics	\$ 29,252.00							+	
	NutriSavings LLC	\$ 29,202.00							+	
	PERSONNEL	\$ 103,952			\$ -	0.00%			· .	0.00
	FERSONNEL	3 103,532			, -	0.00%		-	3	0.00
	POLICE								+	
	Karyn L. Scher, Ph. D.	\$ 32,000.00					Karyn L. Scher, Ph. D.	Wht Fem	\$ 15,000.00	46.88
	Arathi R. Rao. Ph. D.	\$ 5,000.00					,			
	Robert L. Tanenbaum Ph.D.	\$ 10,000.00							+	
	Nancy Rosenberg, Psy.D.	\$ 32,000.00					Nancy Rosenberg, Psy.D.	Wht Fem	\$ 14,000.00	43.75
	Wolanin Consulting and Assessment Inc.	\$ 32,000.00					, ,			
MPXX17000078		\$ 500.00								
	Wolanin Consulting and Assessment Inc.	\$ 25,000.00				1			+	
	Collaborative Testing Services Inc.	\$ 12,125.00				1			+	
	Forensic Assurance Inc	\$ 23,170.00	İ						1	
	POLICE	\$ 171,795	İ		\$ -	0.00%			\$ 29,000.00	17.00
	LESS FEW OR NO/SOLE SOURCE	\$ 35,295								
	POLICE	\$ 136.500			s -				\$ 29,000	21.25
									1	
	PRISONS	i							+	
MPXX17000079	Urban Engineers, Inc.	\$ 24,500							+	
MPXX17000096		\$ 22,397							+	
	Omega Laboratories	\$ 25,000							+	
	Sayed Abdul-Hadi	\$ 10,800							1	
	Christopher Collick	\$ 14,400							1	
MPXX17000166		\$ 7,200							1	
	Joanne M. Taylor	\$ 14,400					Joanne M. Taylor	Wht Fem	\$ 14,400.00	100.009
MPXX17000169	Ronald Muse	\$ 7,200								
MPXX17000171	Edward J. Dymek	\$ 7,200								
MPXX17000172	Jerome Smith	\$ 7,200								
MPXX17000174	Jamel Finch	\$ 7,200								
MPXX17000175	Ronald Nathaniel Bayne	\$ 7,200								
MPXX17000176	Abbe Perry	\$ 10,800								
MPXX17000177	Wanda Morrissette	\$ 7,200								
MPXX17000189	GNCPR	\$ 13,250								
MPXX17000192		\$ 1,920								
MPXX17000165	Carmelo Urena	\$ 10,800								
MPXX17000173	Jaime Ryan Meekins	\$ 10,800								
MPXX17000223		\$ 1								
MPXX17000268	Software Concepts International, LLC	\$ 32,000								
	PRISONS	\$ 241,468			\$ -	0.00%			\$ 14,400.00	100.009
	PROPERTY ASSESSMENT, OFFICE OF									
	Robert J Gloudemans	\$ 24,500								
	PROPERTY ASSESSMENT, OFFICE OF	\$ 24,500			\$ -	0.00%			\$ -	0.00
	CONTROLLER, OFFICE OF									
MPXX17000397	Mitchell & Titus, LLP	\$ 25,000	Mitchell & Titus, LLP	Af Amer Fem	\$ 25,000	100.00%				
MPXX17000352	Becker Professional Development Corporation	\$ 7,500								
	CONTROLLER, OFFICE OF	\$ 32,500			\$ 25,000	76.92%			\$ -	0.00
	RECORDS									
	Pace Consulting LLC	\$ 31,999	_							
	1 Source Safety & Health, Inc.	\$ 10,000								
1011 70 (17 00000 1									_	
MPXX17000006	Urban GIS	\$ 20,000	Urban GIS	Af Amer Male	\$ 20,000	100.00%			l i	
MPXX17000006	Urban GIS U.S. Construction Group, Inc.	\$ 20,000 \$ 5,000	Urban GIS U.S. Construction Group, Inc.	Af Amer Male Af Amer Male	\$ 20,000 \$ 5,000	100.00%			<u> </u>	

			MISCELLANEOUS PURCHASE C		TIVITY					
							1	_		
CONTRACT#	COMPANY NAME	BID AMOUNT	MB NAME	RACE	\$	%	NAME WE	RACE	\$	%
CONTRACT#	Oom Att Name	DID AMIOUNT	Hame	ICAGE	† *	/6	NAME	RAGE	Ť	,,,
	REVENUE									1
	Salaman/Henry (A Professional Corporation)	\$ 4,000								1
MPXX17000319		\$ 15,000								
MPXX17000132	Braille Works Int., Inc.	\$ 32,000								
	REVENUE	\$ 51,000			\$ -	0.00%			\$ -	0.00%
	STREETS									_
MPXX17000155 MPXX17000325	Next Step Associates, LLC ITTI(WELDER TRAININ)	\$ 14,500.00 \$ 15,690.00	Next Step Associates, LLC	Af Amer Male	\$ 14,500.00					
MPXX17000325		\$ 15,690.00								+
WIF XX 17000301	STREETS	\$ 33,560			\$ 14,500.00	43.21%			ś -	0.00%
	OTREETO	33,300			ψ 14,500.00	40.E170		+	Ť	0.00%
	TREASURER, CITY	+						1		+
MPXX17000051	GNP SERVICES, CPA, PA	\$ 5,250.00		1			GNP SERVICES, CPA, PA	Wht Fem	\$ 5,25	0 100.00%
	McElwes and Quinn, LLC	\$ 9,798.00					McElwes and Quinn, LLC	Wht Fem	\$ 9,79	
	Image Master, LLC	\$ 7,522.00		Hisp Amer Mal	\$ 7,522.00	100.00%				
	TREASURER, CITY	\$ 22,570			\$ 7,522.00	33.33%			\$ 15,04	8 66.67%
	COMMUNITY SERVICE									
MPXX17000377		\$ 2,330.00								
MPXX17000376		\$ 24,985.00								
	COMMUNITY SERVICE	\$ 27,315			\$ -	0.00%			\$ -	0.00%
MDVV47000040	WATER DEPARTMENT	* 00.040						-		
	Springhouse Computer School Kimberly A. Ferguson	\$ 30,840 \$ 32,000		Af Amer Male	\$ 32,000	100.00%				+
MPXX17000014		\$ 25,000	Kimberly A. 1 erguson	Al Alliel Male	φ 32,000	100.0076				+
	American Trainco LLC	\$ 25,000			1			+		+
	Total Equipment Training, Inc.	\$ 30,000					Total Equipment Training, Inc.	Wht Fem	\$ 30,00	0 100.00%
	Mike Nelson Consulting, LLC	\$ 31,500					-			1
MPXX17000026	Industrial Trainers of America, Inc.	\$ 25,000								
MPXX17000027	James O'Shaughnessy	\$ 32,000								
MPXX17000029		\$ 20,000								
MPXX17000043		\$ 32,000					Rachel Odoroff	Wht Fem	\$ 32,00	
MPXX17000044		\$ 32,000					Sandy Sorlien	Wht Fem	\$ 32,00	
MPXX17000045 MPXX17000046		\$ 32,000 \$ 32,000					Vivian Williams	Wht Fem	\$ 32,00	100.00%
MPXX17000046		\$ 32,000			1					+
	Tarsha Scovens	\$ 32,000								+
	Teresa R. Vollmer	\$ 32,000			1		Teresa R. Vollmer	Wht Fem	\$ 32,00	100.00%
	Health Advocate, Inc	\$ 32,000							, ,,,,,	1000070
MPXX17000110	TTI Environmental, Inc.	\$ 32,000								1
MPXX17000112		\$ 32,000								
	JASTECH Development Services, Inc	\$ 32,000								
	Amawalk Consulting Group, LLC	\$ 32,000								
	Alex Gilliam, LLC	\$ 32,000		ļ	<u> </u>			-	<u> </u>	+
MPXX17000193		\$ 32,000								_
MPXX17000211	USA Models WithumSmith+Brown	\$ 32,000						-		+
MPXX17000227 MPXX17000237		\$ 10,000 \$ 32,000		1	1	1		-	1	+
	Elly Michael Nemtsov	\$ 32,000						1		+ -
MPXX17000272		\$ 32,000		1				1		+
	EFGrusheski Consulting	\$ 32,000		İ						+
MPXX17000322	Gary K. Paprocki	\$ 32,000						1		1
MPXX17000321		\$ 32,000								
		\$ 32,000					Blake & Barancik Design Group Inc.	Wht Fem	\$ 32,00	0 100.00%
	ARCWEB Technologies, LLC	\$ 32,000			ļ				<u> </u>	
	Know It All Intelligence Group	\$ 32,000		ļ	<u> </u>			-	<u> </u>	+
MPXX17000120	Adam Levine	\$ 32,000	1	<u> </u>	<u> </u>		1		<u> </u>	

			MISCELLANEOUS PURCHASE CO		TIVITY					
			МВІ	E			WBE			
CONTRACT#	COMPANY NAME	BID AMOUNT	NAME	RACE	\$	%	NAME	RACE	\$	%
MPXX17000028	Irvin L. Gemora	\$ 20,000								·
MPXX17000125	Community College of Philadelphia	\$ 32,000								
MPXX17000147	Strategic Maintenance Solutions, Inc.	\$ 32,000								
MPXX17000225		\$ 32,000								
MPXX17000257	University City District	\$ 31,960								<u>' '</u>
MPXX17000283	Engineering & Land Planning Associates Inc	\$ 32,000								
MPXX17000328	University of Pennsylvania, Trustees of the	\$ 32,000								
MPXX17000330	Wachter-Boettcher Consulting	\$ 32,000								<u>' '</u>
	Talson Solutions, LLC	\$ 32,000	Talson Solutions, LLC	Af Amer Male	\$ 32,000	100.00%				
	Clean Water Fund	\$ 32,000								<u> </u>
MPXX17000372	Eastern Pennsylvania & Delaware Chapter of the American Conc	\$ 12,750								<u> </u>
MPXX17000373	Manayunk Development Corporation	\$ 32,000								<u> </u>
	Fifteen Minutes Inc	\$ 32,000								
	Future Media Concepts, Inc.	\$ 14,156								
MPXX17000409	B Fabrication	\$ 15,000								<u> </u>
	WATER DEPARTMENT	\$ 1,475,206			\$ 64,000	4.00%			\$ 190,000	12.88%
	TOTAL MPO	\$ 5,153,856			\$ 376,910	7.31%			\$ 894,320	17.35%
	LESS FEW OR NO	\$ 60,295			\$ -				\$ -	
	MPO GROUND TOTAL	\$ 5,093,561			\$ 376,910	7.31%			\$ 894,320	17.56%

DEPARTMENT BY CONTRACT CATEGORY PARTICIPATION SUMMARY

FISCAL YEAR 2017

Aviation		MBE		WBE		DSBE			
								TOTAL	PERCENTAGE
	PUBLIC WORKS		2,399,065	\$	3,132,275	\$ -	\$	5,531,340	6.87%
	SSE		-	\$	-	\$ -		-	0.00%
	PROFESSIONAL SERVICES-FOR-PROFIT	•	12,515,612	\$	8,306,386	\$ -	Ψ.	20,821,998	25.85%
	MIS ORDER PURCHASE		79,000	\$	157,000	\$ -	\$	236,000	0.29%
	SMALL ORDER PURCHASES		74,812	\$	82,897	\$ -	\$	157,709	0.20%
	TOTAL	\$	15,068,489	\$	11,678,558	\$ -		26,747,047	33.21%
	TOTAL PERCENTAGE		18.71%		14.50%	0.0			
	FY16 ACTUAL		16.18%		8.64%	0.0	0%	24.82%	
	FY17 GOAL					0.0	0%	30.00%	
						M/W/DSBE TOTAL	Ś	26,747,047	
							•		
						DEPARTMENTAL TOTAL	S	80.539.543	
						DEPARTMENTAL TOTAL	\$	80,539,543	
Behavioral Health/Intellectual disAbility		MBE		WBE		DSBE	\$	80,539,543	
Behavioral Health/Intellectual disAbility		MBE		WBE			\$	80,539,543	
Behavioral Health/Intellectual disAbility		МВЕ		WBE			\$	80,539,543 TOTAL	PERCENTAGE
Behavioral Health/Intellectual disAbility	PUBLIC WORKS		-	WBE \$	-				PERCENTAGE 0.00%
Behavioral Health/Intellectual disAbility		\$	<u> </u>			DSBE			
Behavioral Health/Intellectual disAbility	PUBLIC WORKS	\$ \$	- - 1,562,855	\$	- - 16,463,406	DSBE \$ -			0.00%
Behavioral Health/Intellectual disAbility	PUBLIC WORKS SSE	\$ \$ \$	-	\$	- - 16,463,406 30,000	\$ - \$ -	\$	TOTAL	0.00% 0.00%
Behavioral Health/Intellectual disAbility	PUBLIC WORKS SSE PROFESSIONAL SERVICES-FOR-PROFIT	\$ \$ \$ \$	- 1,562,855	\$		\$ - \$ - \$ -	\$	TOTAL 18,026,261	0.00% 0.00% 97.74%
Behavioral Health/Intellectual disAbility	PUBLIC WORKS SSE PROFESSIONAL SERVICES-FOR-PROFIT MIS ORDER PURCHASE	\$ \$ \$ \$	- 1,562,855	\$		\$ - \$ - \$ - \$ -	\$ \$	TOTAL 18,026,261 30,000	0.00% 0.00% 97.74% 0.16%
Behavioral Health/Intellectual disAbility	PUBLIC WORKS SSE PROFESSIONAL SERVICES-FOR-PROFIT MIS ORDER PURCHASE SMALL ORDER PURCHASES	\$ \$ \$ \$ \$	- 1,562,855 - -	\$ \$ \$ \$	30,000	\$ - \$ - \$ \$ - \$ \$ \$ \$ - \$	\$ \$ \$	TOTAL 18,026,261 30,000	0.00% 0.00% 97.74% 0.16% 0.00%
Behavioral Health/Intellectual disAbility	PUBLIC WORKS SSE PROFESSIONAL SERVICES-FOR-PROFIT MIS ORDER PURCHASE SMALL ORDER PURCHASES TOTAL	\$ \$ \$ \$ \$	- 1,562,855 - - - 1,442,855	\$ \$ \$ \$	30,000 - 16,493,406	\$ - \$ - \$ \$ - \$ \$ \$ - \$ \$ \$ - \$ \$ \$ - \$ \$ \$ - \$ \$ \$ - \$ \$ \$ - \$ \$ \$ \$ - \$ \$ \$ \$ - \$ \$ \$ \$ \$ - \$ \$ \$ \$ \$ - \$ \$ \$ \$ \$ - \$ \$ \$ \$ \$ \$ - \$ \$ \$ \$ \$ - \$ \$ \$ \$ \$ - \$ \$ \$ \$ \$ - \$ \$ \$ \$ \$ - \$ \$ \$ \$ \$ \$ - \$ \$ \$ \$ \$ - \$ \$ \$ \$ \$ - \$ \$ \$ \$ \$ \$ - \$ \$ \$ \$ \$ \$ - \$ \$ \$ \$ \$ \$ - \$ \$ \$ \$ \$ \$ - \$ \$ \$ \$ \$ \$ - \$ \$ \$ \$ \$ \$ - \$ \$ \$ \$ \$ \$ - \$ \$ \$ \$ \$ \$ - \$ \$ \$ \$ \$ \$ \$ - \$ \$ \$ \$ \$ \$ \$ - \$ \$ \$ \$ \$ \$ \$ \$ - \$ \$ \$ \$ \$ \$ \$ - \$ \$ \$ \$ \$ \$ \$ - \$ \$ \$ \$ \$ \$ \$ - \$ \$ \$ \$ \$ \$ \$ - \$ \$ \$ \$ \$ \$ \$ - \$ \$ \$ \$ \$ \$ \$ \$ - \$ \$ \$ \$ \$ \$ \$ \$ - \$ \$ \$ \$ \$ \$ \$ \$ \$ - \$	\$ \$ \$ \$	TOTAL 18,026,261 30,000	0.00% 0.00% 97.74% 0.16% 0.00%
Behavioral Health/Intellectual disAbility	PUBLIC WORKS SSE PROFESSIONAL SERVICES-FOR-PROFIT MIS ORDER PURCHASES SMALL ORDER PURCHASES TOTAL TOTAL PERCENTAGE	\$ \$ \$ \$ \$	- 1,562,855 - - - 1,442,855 7.82%	\$ \$ \$ \$	30,000 - 16,493,406 89.43 %	\$ - \$ - \$ \$ - \$ \$ \$ - \$ \$ \$ - \$ \$ \$ - \$ \$ \$ - \$ \$ \$ - \$ \$ \$ - \$ \$ \$ \$ - \$ \$ \$ \$ - \$ \$ \$ \$ \$ - \$ \$ \$ \$ \$ - \$ \$ \$ \$ \$ - \$ \$ \$ \$ \$ \$ - \$ \$ \$ \$ \$ - \$ \$ \$ \$ \$ - \$ \$ \$ \$ \$ - \$ \$ \$ \$ \$ - \$ \$ \$ \$ \$ \$ - \$ \$ \$ \$ \$ - \$ \$ \$ \$ \$ - \$ \$ \$ \$ \$ \$ - \$ \$ \$ \$ \$ \$ - \$ \$ \$ \$ \$ \$ - \$ \$ \$ \$ \$ \$ - \$ \$ \$ \$ \$ \$ - \$ \$ \$ \$ \$ \$ - \$ \$ \$ \$ \$ \$ - \$ \$ \$ \$ \$ \$ - \$ \$ \$ \$ \$ \$ \$ - \$ \$ \$ \$ \$ \$ \$ - \$ \$ \$ \$ \$ \$ \$ \$ - \$ \$ \$ \$ \$ \$ \$ - \$ \$ \$ \$ \$ \$ \$ - \$ \$ \$ \$ \$ \$ \$ - \$ \$ \$ \$ \$ \$ \$ - \$ \$ \$ \$ \$ \$ \$ - \$ \$ \$ \$ \$ \$ \$ \$ - \$ \$ \$ \$ \$ \$ \$ \$ - \$ \$ \$ \$ \$ \$ \$ \$ \$ - \$	\$ \$ \$ \$ 00%	18,026,261 30,000 - 18,056,261	0.00% 0.00% 97.74% 0.16% 0.00%
Behavioral Health/Intellectual disAbility	PUBLIC WORKS SSE PROFESSIONAL SERVICES-FOR-PROFIT MIS ORDER PURCHASES SMALL ORDER PURCHASES TOTAL TOTAL PERCENTAGE FY16 ACTUAL	\$ \$ \$ \$ \$	1,562,855 - - 1,442,855 7.82% 3.84%	\$ \$ \$ \$	30,000 - 16,493,406 89.43% 6.28%	\$ - \$ - \$ \$ - \$ \$ \$ - \$ \$ \$ - \$ \$ \$ - \$ \$ \$ - \$ \$ \$ - \$ \$ \$ \$ \$ - \$ \$ \$ \$ \$ - \$ \$ \$ \$ \$ \$ - \$	\$ \$ \$ \$ 00%	TOTAL 18,026,261 30,000 - 18,056,261 10.12%	0.00% 0.00% 97.74% 0.16% 0.00%

ty Planning Commission		MBE		WBE		DSBE				
									TOTAL	DEDCEMENCE
	PURUS WORKS	ć		¢		¢		,	TOTAL	PERCENTAGE
	PUBLIC WORKS		-	\$	-	\$	-	\$	-	0.00%
	SSE		-	\$	-	\$	-	\$	-	0.00%
	PROFESSIONAL SERVICES-FOR-PROFIT	•	-	\$	-	\$	-	\$	-	0.00%
	MIS ORDER PURCHASE	•	-	\$	-	\$	-	\$	-	0.00%
	SMALL ORDER PURCHASES	•	-	\$	-	\$	-	\$	-	0.00%
	TOTAL	•	-	\$	-	\$	-	Ş	-	0.00%
	TOTAL PERCENTAGE		-	\$	-	\$	-			
	FY16 ACTUAL	1	2.37%		42.31%		0.00%		54.68%	
	FY17 GOAL						0.00%		20.00%	
						M/W/DSBE TOTAL		\$	_	0.00%
										0.0070
						DEPARTMENTAL TOTAL	ΔI	\$	_	
						DEPARTMENTAL TOTA	AL	\$	-	
ty Represantative		MBE		WBE			AL	\$	-	
ty Represantative		МВЕ		WBE		DSBE	AL	\$	-	
ty Represantative		MBE		WBE			AL	\$	TOTAL	PERCENTAGE
y Represantative	PUBLIC WORKS			WBE \$			- 	\$ \$	TOTAL	PERCENTAGE 0.00%
y Represantative		\$	-		<u>-</u>	DSBE	- -		TOTAL	0.00%
y Represantative	PUBLIC WORKS	\$ \$	- - -	\$	- - - -	DSBE \$	- - - -		-	0.00% 0.00%
y Represantative	PUBLIC WORKS SSE	\$ \$ \$	- - - -	\$	- - - -	DSBE \$	- - - - -		-	0.00%
ty Represantative	PUBLIC WORKS SSE PROFESSIONAL SERVICES-FOR-PROFIT	\$ \$ \$ \$		\$	- - - - -	DSBE \$	- - - - -		-	0.00% 0.00% 0.00%
ty Represantative	PUBLIC WORKS SSE PROFESSIONAL SERVICES-FOR-PROFIT MIS ORDER PURCHASE	\$ \$ \$ \$ \$	- - - -	\$	-	DSBE \$	- - - - -		- - -	0.00% 0.00% 0.00% 0.00%
ty Represantative	PUBLIC WORKS SSE PROFESSIONAL SERVICES-FOR-PROFIT MIS ORDER PURCHASE SMALL ORDER PURCHASES	\$ \$ \$ \$ \$ \$	- - - - - - 0.00%	\$ \$ \$ \$	-	\$ \$ \$ \$ \$ \$ \$ \$ \$	- - - - - - - 0.00%		- - -	0.00% 0.00% 0.00% 0.00% 0.00%
y Represantative	PUBLIC WORKS SSE PROFESSIONAL SERVICES-FOR-PROFIT MIS ORDER PURCHASE SMALL ORDER PURCHASES TOTAL	\$ \$ \$ \$ \$ \$	- - - - - 0.00%	\$ \$ \$ \$	- - -	\$ \$ \$ \$ \$ \$ \$ \$	- - - -		- - - - -	0.00% 0.00% 0.00% 0.00% 0.00%
ty Represantative	PUBLIC WORKS SSE PROFESSIONAL SERVICES-FOR-PROFIT MIS ORDER PURCHASE SMALL ORDER PURCHASES TOTAL TOTAL PERCENTAGE FY16 ACTUAL	\$ \$ \$ \$ \$ \$		\$ \$ \$ \$	- - - - 0.00%	\$ \$ \$ \$ \$ \$ \$ \$	- - - - - 0.00%		- - - - - - 0.00%	0.00% 0.00% 0.00% 0.00% 0.00%
ty Represantative	PUBLIC WORKS SSE PROFESSIONAL SERVICES-FOR-PROFIT MIS ORDER PURCHASE SMALL ORDER PURCHASES TOTAL TOTAL PERCENTAGE	\$ \$ \$ \$ \$ \$		\$ \$ \$ \$	- - - - 0.00%	\$ \$ \$ \$ \$ \$ \$ \$	- - - - - - 0.00%		- - - - - - 0.00%	0.00% 0.00% 0.00% 0.00% 0.00%
ry Represantative	PUBLIC WORKS SSE PROFESSIONAL SERVICES-FOR-PROFIT MIS ORDER PURCHASE SMALL ORDER PURCHASES TOTAL TOTAL PERCENTAGE FY16 ACTUAL	\$ \$ \$ \$ \$ \$		\$ \$ \$ \$	- - - - 0.00%	\$ \$ \$ \$ \$ \$ \$ \$	- - - - - 0.00%		- - - - - - 0.00%	0.00% 0.00% 0.00% 0.00% 0.00%

Commerce		МВЕ	WBE	· ·	DSBE			
							TOTAL	PERCENTAGE
	PUBLIC WORKS	ċ	\$		\$ -	\$	TOTAL	0.00%
	SSE		ڊ خ	-	- د	ب خ	- -	0.00%
	PROFESSIONAL SERVICES-FOR-PROFIT		ې د	-	۶ - د	ڊ خ	22,950	30.60%
	MIS ORDER PURCHASE		ې د	-	۶ - د	ڊ خ	22,930	0.00%
	SMALL ORDER PURCHASES	•	ې د	-	۶ - د	ڊ خ	-	0.00%
	TOTAL	•	۶ \$	-	۶ - د	ې خ	22,950	30.60%
	TOTAL PERCENTAGE	30.60%		0.00%	0.00	, ,	22,930	30.00%
	FY16 ACTUAL	65.65%		7.80%	0.00		73.45%	
	FY17 GOAL	03.03%		7.60%	0.00		75.45% 35.00%	
	FY17 GOAL				0.00	/0	33.00%	
					M/W/DSBE TOTAL	\$	22,950	
					DEPARTMENTAL TOTAL	Ś	75,000	
					DEL FIRMENIAL TOTAL	Ą	73,000	
inance, Directore of		MBE	WBE		DSBE	-	73,000	
inance, Directore of		МВЕ	WBE				73,000	
inance, Directore of		MBE	WBE			7	TOTAL	PERCENTAGE
inance, Directore of	PUBLIC WORKS		WBE \$			\$		PERCENTAGE 0.00%
inance, Directore of		\$ -	WBE \$ \$	- - -	DSBE	\$ \$		
inance, Directore of	PUBLIC WORKS	\$ - \$ -	WBE \$ \$ \$	- - 1,205,000	DSBE	\$ \$ \$		0.00%
inance, Directore of	PUBLIC WORKS SSE	\$ - \$ - \$ 4,240,863	\$ \$ \$	- - 1,205,000 -	DSBE \$ - \$ -	\$ \$ \$ \$	TOTAL -	0.00% 0.00%
inance, Directore of	PUBLIC WORKS SSE PROFESSIONAL SERVICES-FOR-PROFIT	\$ - \$ - \$ 4,240,863 \$ 20,712	\$ \$ \$	- - 1,205,000 - -	\$ - \$ - \$ -	\$ \$ \$ \$ \$	TOTAL 5,445,863	0.00% 0.00% 34.21%
inance, Directore of	PUBLIC WORKS SSE PROFESSIONAL SERVICES-FOR-PROFIT MIS ORDER PURCHASE	\$ - \$ - \$ 4,240,863 \$ 20,712 \$ -	\$ \$ \$ \$	- 1,205,000 - - 1,205,000	\$ - \$ - \$ -	\$ \$ \$ \$ \$	TOTAL 5,445,863 20,712	0.00% 0.00% 34.21% 0.13%
inance, Directore of	PUBLIC WORKS SSE PROFESSIONAL SERVICES-FOR-PROFIT MIS ORDER PURCHASE SMALL ORDER PURCHASES	\$ - \$ - \$ 4,240,863 \$ 20,712 \$ -	\$ \$ \$ \$ \$	- -	\$ - \$ - \$ - \$ - \$ - \$ -	\$ \$ \$ \$ \$	TOTAL	0.00% 0.00% 34.21% 0.13% 0.00%
inance, Directore of	PUBLIC WORKS SSE PROFESSIONAL SERVICES-FOR-PROFIT MIS ORDER PURCHASE SMALL ORDER PURCHASES TOTAL	\$ - \$ - \$ 4,240,863 \$ 20,712 \$ - \$ 4,261,575	\$ \$ \$ \$ \$	- 1,205,000	\$ - \$ - \$ \$ - \$ \$ \$ \$ - \$ \$ \$ \$ - \$ \$ \$ \$ - \$ \$ \$ \$ - \$ \$ \$ \$ \$ - \$ \$ \$ \$ - \$ \$ \$ \$ - \$ \$ \$ \$ \$ - \$ \$ \$ \$ \$ - \$ \$ \$ \$ \$ - \$ \$ \$ \$ - \$ \$ \$ \$ - \$ \$ \$ \$ - \$ \$ \$ \$ - \$ \$ \$ \$ \$ - \$ \$ \$ \$ \$ - \$ \$ \$ \$ \$ - \$ \$ \$ \$ \$ - \$ \$ \$ \$ \$ - \$ \$ \$ \$ \$ - \$ \$ \$ \$ \$ - \$ \$ \$ \$ \$ - \$ \$ \$ \$ \$ - \$ \$ \$ \$ \$ \$ - \$ \$ \$ \$ \$ \$ - \$ \$ \$ \$ \$ \$ - \$ \$ \$ \$ \$ \$ - \$ \$ \$ \$ \$ \$ - \$ \$ \$ \$ \$ \$ - \$ \$ \$ \$ \$ \$ - \$ \$ \$ \$ \$ \$ - \$ \$ \$ \$ \$ \$ - \$ \$ \$ \$ \$ \$ - \$ \$ \$ \$ \$ \$ - \$ \$ \$ \$ \$ \$ - \$ \$ \$ \$ \$ \$ - \$ \$ \$ \$ \$ \$ \$ - \$ \$ \$ \$ \$ \$ \$ - \$ \$ \$ \$ \$ \$ \$ - \$ \$ \$ \$ \$ \$ - \$ \$ \$ \$ \$ \$ \$ \$ - \$ \$ \$ \$ \$ \$ \$ \$ - \$	\$ \$ \$ \$ \$	TOTAL	0.00% 0.00% 34.21% 0.13% 0.00%
inance, Directore of	PUBLIC WORKS SSE PROFESSIONAL SERVICES-FOR-PROFIT MIS ORDER PURCHASE SMALL ORDER PURCHASES TOTAL TOTAL PERCENTAGE	\$ - \$ - \$ 4,240,863 \$ 20,712 \$ - \$ 4,261,575	\$ \$ \$ \$ \$	1,205,000 7.57%	\$ - \$ - \$ \$ - \$ \$ - \$ \$ - \$ \$ - \$ \$ - \$ \$ - \$ \$ - \$ \$ - \$ \$ - \$ \$ - \$ \$ - \$ \$ - \$ \$ - \$ \$ \$ \$ - \$ \$ \$ \$ - \$ \$ \$ \$ - \$ \$ \$ \$ - \$ \$ \$ \$ \$ - \$ \$ \$ \$ - \$ \$ \$ \$ - \$ \$ \$ \$ - \$ \$ \$ \$ - \$ \$ \$ \$ - \$ \$ \$ \$ - \$ \$ \$ \$ - \$ \$ \$ \$ - \$ \$ \$ \$ - \$ \$ \$ \$ - \$ \$ \$ \$ - \$ \$ \$ \$ - \$ \$ \$ \$ - \$ \$ \$ \$ - \$ \$ \$ \$ - \$ \$ \$ \$ - \$ \$ \$ \$ - \$ \$ \$ \$ - \$ \$ \$ \$ \$ - \$ \$ \$ \$ - \$ \$ \$ \$ - \$ \$ \$ \$ - \$ \$ \$ \$ - \$ \$ \$ \$ - \$ \$ \$ \$ - \$ \$ \$ \$ - \$ \$ \$ \$ \$ - \$ \$ \$ \$ \$ - \$ \$ \$ \$ \$ - \$ \$ \$ \$ \$ - \$ \$ \$ \$ \$ - \$ \$ \$ \$ \$ - \$ \$ \$ \$ \$ - \$ \$ \$ \$ \$ - \$ \$ \$ \$ \$ - \$ \$ \$ \$ \$ \$ - \$ \$ \$ \$ \$ \$ - \$ \$ \$ \$ \$ \$ - \$ \$ \$ \$ \$ \$ - \$ \$ \$ \$ \$ \$ - \$ \$ \$ \$ \$ \$ - \$ \$ \$ \$ \$ \$ \$ - \$ \$ \$ \$ \$ \$ \$ \$ - \$ \$ \$ \$ \$ \$ \$ \$ - \$ \$ \$ \$ \$ \$ \$ \$ - \$	\$ \$ \$ \$ \$	TOTAL 5,445,863 20,712 - 5,466,575	0.00% 0.00% 34.21% 0.13% 0.00%
inance, Directore of	PUBLIC WORKS SSE PROFESSIONAL SERVICES-FOR-PROFIT MIS ORDER PURCHASE SMALL ORDER PURCHASES TOTAL TOTAL PERCENTAGE FY16 ACTUAL	\$ - \$ - \$ 4,240,863 \$ 20,712 \$ - \$ 4,261,575	\$ \$ \$ \$ \$	1,205,000 7.57%	\$ - \$ - \$ \$ - \$ \$ - \$ \$ - \$ \$ - \$ \$ - \$ \$ - \$ \$ - \$ \$ - \$ \$ - \$ \$ - \$ \$ - \$ \$ - \$ \$ - \$ \$ - \$ \$ \$ \$ - \$ \$ \$ \$ - \$ \$ \$ \$ - \$ \$ \$ \$ - \$ \$ \$ \$ - \$ \$ \$ \$ - \$ \$ \$ \$ - \$ \$ \$ \$ - \$ \$ \$ \$ - \$ \$ \$ \$ - \$ \$ \$ \$ - \$ \$ \$ \$ - \$ \$ \$ \$ - \$ \$ \$ \$ - \$ \$ \$ \$ - \$ \$ \$ \$ - \$ \$ \$ \$ - \$ \$ \$ \$ \$ - \$ \$ \$ \$ - \$ \$ \$ \$ - \$ \$ \$ \$ - \$ \$ \$ \$ \$ - \$ \$ \$ \$ \$ - \$ \$ \$ \$ \$ - \$ \$ \$ \$ \$ - \$ \$ \$ \$ \$ - \$ \$ \$ \$ \$ - \$ \$ \$ \$ \$ - \$ \$ \$ \$ \$ \$ - \$ \$ \$ \$ \$ - \$ \$ \$ \$ \$ \$ - \$ \$ \$ \$ \$ - \$ \$ \$ \$ \$ \$ - \$ \$ \$ \$ \$ \$ - \$ \$ \$ \$ \$ \$ - \$ \$ \$ \$ \$ \$ - \$ \$ \$ \$ \$ \$ - \$ \$ \$ \$ \$ \$ \$ - \$ \$ \$ \$ \$ \$ \$ - \$ \$ \$ \$ \$ \$ \$ \$ - \$	\$ \$ \$ \$ \$	TOTAL 5,445,863 20,712 - 5,466,575 30.27%	0.00% 0.00% 34.21% 0.13% 0.00%

		MBE		WBE		DSBE			
								TOTAL	PERCENTAGE
	PUBLIC WORKS	\$	-	\$	-	\$ -	\$	-	0.00%
	SSE	\$	-	\$	-	\$ -	\$	-	0.00%
	PROFESSIONAL SERVICES-FOR-PROFIT	\$	251,500	\$	718,500	\$ -	\$	970,000	15.03%
	MIS ORDER PURCHASE	\$	55,000	\$	-	\$ -	\$	55,000	0.85%
	SMALL ORDER PURCHASES	\$	61,192	\$	36,975	\$ -	\$	98,167	1.52%
	TOTAL	\$	306,500	\$	718,500	\$ -	\$	1,123,167	17.40%
	TOTAL PERCENTAGE		4.75%		11.13%	0.009	%		
	FY16 ACTUAL		3.03%		14.34%			25.00%	
	FY17 GOAL							15.00%	
						M/W/DSBE TOTAL	\$	1,076,544	
						DEPARTMENTAL TOTAL	\$	6,453,884	
eet Management									
		MBE		WBE		DSBE			
		MRE		WBE		DSBE			
		MBE		WBE		DSBE		TOTAL	PERCENTAGE
	PUBLIC WORKS		_	WBE	-	\$ -	\$	TOTAL -	PERCENTAGE 0.00%
		\$	- 96,757		<u>-</u>		\$		
	PUBLIC WORKS	\$ \$	- 96,757 -	\$	- - -	\$ -	\$ \$ \$	-	0.00%
	PUBLIC WORKS SSE	\$ \$ \$	- 96,757 - -	\$	- - - -	\$ - \$ -	\$ \$ \$ \$	- 96,757	0.00% 1.45%
	PUBLIC WORKS SSE PROFESSIONAL SERVICES-FOR-PROFIT	\$ \$ \$ \$	- 96,757 - - -	\$		\$ - \$ - \$ -	\$ \$ \$ \$	- 96,757 -	0.00% 1.45% 0.00%
	PUBLIC WORKS SSE PROFESSIONAL SERVICES-FOR-PROFIT MIS ORDER PURCHASE	\$ \$ \$ \$	- 96,757 - - - -	\$ \$ \$ \$	-	\$ - \$ - \$ - \$ -	\$ \$ \$ \$ \$ \$	- 96,757 - -	0.00% 1.45% 0.00% 0.00%
	PUBLIC WORKS SSE PROFESSIONAL SERVICES-FOR-PROFIT MIS ORDER PURCHASE SMALL ORDER PURCHASES	\$ \$ \$ \$	- 96,757 - - - - - 0.00%	\$ \$ \$ \$	- 2,788	\$ - \$ - \$ - \$ - \$ -	\$ \$ \$ \$ \$	- 96,757 - - 2,788	0.00% 1.45% 0.00% 0.00% 0.04%
	PUBLIC WORKS SSE PROFESSIONAL SERVICES-FOR-PROFIT MIS ORDER PURCHASE SMALL ORDER PURCHASES TOTAL	\$ \$ \$ \$	- - -	\$ \$ \$ \$	- 2,788 2,788	\$ - \$ - \$ - \$ - \$ - \$ -		- 96,757 - - 2,788	0.00% 1.45% 0.00% 0.00% 0.04%
	PUBLIC WORKS SSE PROFESSIONAL SERVICES-FOR-PROFIT MIS ORDER PURCHASE SMALL ORDER PURCHASES TOTAL TOTAL PERCENTAGE	\$ \$ \$ \$	- - - - 0.00%	\$ \$ \$ \$	2,788 2,788 0.04%	\$ - \$ - \$ - \$ - \$ - \$ - \$ -		96,757 - - 2,788 99,544	0.00% 1.45% 0.00% 0.00% 0.04%
	PUBLIC WORKS SSE PROFESSIONAL SERVICES-FOR-PROFIT MIS ORDER PURCHASE SMALL ORDER PURCHASES TOTAL TOTAL PERCENTAGE FY16 ACTUAL	\$ \$ \$ \$	- - - - 0.00%	\$ \$ \$ \$	2,788 2,788 0.04%	\$ - \$ - \$ - \$ - \$ - \$ - \$ -		96,757 - - 2,788 99,544	0.00% 1.45% 0.00% 0.00% 0.04%

Health, Department of		MBE		WBE		DSBE			
								TOTAL	PERCENTAGE
	PUBLIC WORKS	Ś	-	\$	_	\$ -	\$	-	0.00%
	SSE		-	\$	_	\$ -	\$	_	0.00%
	PROFESSIONAL SERVICES-FOR-PROFIT		932,096	\$	2,935,005	\$ -	Ś	3,867,101	70.82%
	MIS ORDER PURCHASE		-	\$	34,338	\$ -	\$	34,338	0.63%
	SMALL ORDER PURCHASES	\$	20,136	\$	26,618	\$ -	\$	46,754	0.86%
	TOTAL	\$		\$	2,995,961	\$ -	\$	3,948,193	72.30%
	TOTAL PERCENTAGE	•	17.44%		54.87%	0.009	6		
	FY16 ACTUAL		8.88%		21.61%	0.009		30.49%	
	FY17 GOAL					0.009	6	30.00%	
						M/W/DSBE TOTAL	\$	3,944,357	
						DEPARTMENTAL TOTAL	\$	5,460,537	
uman Services, Department of		MBE		WBE		DSBE			
								TOTAL	PERCENTAGE
	PUBLIC WORKS	\$	-	\$	-	\$ -	\$	-	0.00%
	SSE	\$	3,611	\$	-	\$ -	\$	3,611	0.00%
	PROFESSIONAL SERVICES-FOR-PROFIT	\$	5,184,876	\$	3,456,949	\$ -	\$	8,641,825	37.83%
	MIS ORDER PURCHASE	\$	29,496	\$	-	\$ -	\$	29,496	0.13%
	SMALL ORDER PURCHASES	\$	5,960			\$ -	\$	5,960	0.03%
	TOTAL	\$	5,223,943	\$	3,456,949	\$ -	\$	8,680,892	38.00%
	TOTAL PERCENTAGE		22.87%		15.13%	0.009	6		
	FY16 ACTUAL		9.78%		0.70%	0.009	6	30.00%	
	FIIUACIOAL								
	FY17 GOAL							30.00%	
						M/W/DSBE TOTAL	Ś	30.00% 8,680,892	

Law Department		MBE	W	/BE	DSBE			
							TOTAL	PERCENTAGE
	PUBLIC WORKS	\$	\$	-	\$ -	\$	-	0.00%
	SSE	\$	\$	-	\$ -	\$	-	0.00%
	PROFESSIONAL SERVICES-FOR-PROFIT	\$ 1,959,	10 \$	2,615,285	\$ -	\$	4,574,295	32.02%
	MIS ORDER PURCHASE	\$	\$	32,000	\$ -	\$	32,000	0.22%
	SMALL ORDER PURCHASES				\$ -	\$	-	0.00%
	TOTAL	\$ 1,959,	10 \$	2,647,285	\$ -	\$	4,606,295	32.25%
	TOTAL PERCENTAGE	13.	1%	18.53%	0.0	0%		
	FY16 ACTUAL	6.	2%	25.58%	0.00	0%	30.00%	
	FY17 GOAL						30.00%	
					M/W/DSBE TOTAL	Ś	4,606,295	
					DEPARTMENTAL TOTAL	\$	14,284,161	
brary, Free		MBE	14	/BE	DCDF			
		IVIDE	V	/DE	DSBE			
		WIDE	Vi	VDE	D2RE			
# - **				VDE			TOTAL	PERCENTAGE
	PUBLIC WORKS	\$	\$	-	\$ -	\$	TOTAL -	0.00%
. ·	PUBLIC WORKS SSE	\$ \$	\$	- -		\$	TOTAL - -	0.00% 0.00%
ü ··	PUBLIC WORKS SSE PROFESSIONAL SERVICES-FOR-PROFIT	\$ \$ \$ 113,	\$ \$ 04 \$	- - -	\$ - \$ - \$ -	\$ \$ \$	- - -	0.00% 0.00% 0.00%
<i></i>	PUBLIC WORKS SSE PROFESSIONAL SERVICES-FOR-PROFIT MIS ORDER PURCHASE	\$ \$ \$ 113,	\$ \$ 04 \$	- - - 133,000	\$ - \$ - \$ - \$ -	\$ \$ \$	- - - 134,000	0.00% 0.00% 0.00% 12.80%
, and the second	PUBLIC WORKS SSE PROFESSIONAL SERVICES-FOR-PROFIT MIS ORDER PURCHASE SMALL ORDER PURCHASES	\$ \$ \$ 113, \$ 1, \$ 67,	\$ \$ 04 \$ 00 \$ 42 \$	- - 133,000 137,692	\$ - \$ - \$ - \$ - \$ -	\$ \$ \$ \$	- - - 134,000 205,134	0.00% 0.00% 0.00% 12.80% 19.60%
, and the second	PUBLIC WORKS SSE PROFESSIONAL SERVICES-FOR-PROFIT MIS ORDER PURCHASE SMALL ORDER PURCHASES TOTAL	\$ \$ \$ 113, \$ 1, \$ 67, \$ 181,	\$ 04 \$ 00 \$ 42 \$	- - 133,000 137,692 270,692	\$ - \$ - \$ - \$ - \$ - \$ -	\$ \$ \$ \$ \$	- - - 134,000	0.00% 0.00% 0.00% 12.80%
	PUBLIC WORKS SSE PROFESSIONAL SERVICES-FOR-PROFIT MIS ORDER PURCHASE SMALL ORDER PURCHASES TOTAL TOTAL PERCENTAGE	\$ \$ \$ 113, \$ 1, \$ 67, \$ 181,	\$ \$ \$ 04 \$ \$ 00 \$ \$ 42 \$ \$ 46 \$ \$ 3%	- 133,000 137,692 270,692 25.86 %	\$ - \$ - \$ - \$ - \$ - \$ - \$ -		134,000 205,134 452,138	0.00% 0.00% 0.00% 12.80% 19.60%
	PUBLIC WORKS SSE PROFESSIONAL SERVICES-FOR-PROFIT MIS ORDER PURCHASE SMALL ORDER PURCHASES TOTAL TOTAL PERCENTAGE FY16 ACTUAL	\$ \$ \$ 113, \$ 1, \$ 67, \$ 181,	\$ \$ \$ 04 \$ \$ 00 \$ 42 \$ 46 \$ \$ 3%	133,000 137,692 270,692 25.86% 10.00%	\$ - \$ - \$ - \$ - \$ - \$ - \$ 0.00	0%	134,000 205,134 452,138	0.00% 0.00% 0.00% 12.80% 19.60%
	PUBLIC WORKS SSE PROFESSIONAL SERVICES-FOR-PROFIT MIS ORDER PURCHASE SMALL ORDER PURCHASES TOTAL TOTAL PERCENTAGE	\$ \$ \$ 113, \$ 1, \$ 67, \$ 181,	\$ \$ \$ 04 \$ \$ 00 \$ 42 \$ 46 \$ \$ 3%	- 133,000 137,692 270,692 25.86 %	\$ - \$ - \$ - \$ - \$ - \$ - \$ -	0%	134,000 205,134 452,138	0.00% 0.00% 0.00% 12.80% 19.60%
"	PUBLIC WORKS SSE PROFESSIONAL SERVICES-FOR-PROFIT MIS ORDER PURCHASE SMALL ORDER PURCHASES TOTAL TOTAL PERCENTAGE FY16 ACTUAL	\$ \$ \$ 113, \$ 1, \$ 67, \$ 181,	\$ \$ \$ 04 \$ \$ 00 \$ 42 \$ 46 \$ \$ 3%	133,000 137,692 270,692 25.86% 10.00%	\$ - \$ - \$ - \$ - \$ - \$ - \$ 0.00	0%	134,000 205,134 452,138	0.00% 0.00% 0.00% 12.80% 19.60%

icenses and Inspections, Department of		MBE		WBE		DSBE				
									TOTAL	PERCENTAGE
	PUBLIC WORKS	\$	2,098,513	\$	-	\$	-	\$	2,098,513	28.36%
	SSE	\$	-	\$	-	\$	-	\$	-	0.00%
	PROFESSIONAL SERVICES-FOR-PROFIT	\$	256,175	\$	88,000	\$	-	\$	344,175	4.65%
	MIS ORDER PURCHASE	\$	5,680	\$	32,000	\$	-	\$	37,680	0.51%
	SMALL ORDER PURCHASES	\$	45,879	\$	8,998	\$	-	\$	54,877	0.74%
	TOTAL	\$	2,406,247	\$	128,998	\$	-	\$	2,535,245	34.27%
	TOTAL PERCENTAGE		32.52%		1.74%		0.00%			
	FY16 ACTUAL		24.53%		0.08%		0.00%		24.61%	
	FY17 GOAL						0.00%		30.00%	
						M/W/DSBE	TOTAL	\$	2,535,245	
						DEPARTMEN	NTAL TOTAL	\$	7,398,932	
lanaging Director's Office		MBE		WBE		DSBE				
									TOTAL	PERCENTAGE
	PUBLIC WORKS		-	\$	-	\$	-	\$	-	0.00%
	SSE	\$	-	\$	-	\$	- -	\$	-	0.00% 0.00%
	SSE PROFESSIONAL SERVICES-FOR-PROFIT	\$	57,500	\$	- - 37,500	\$	- - -	\$	-	0.00% 0.00% 12.17%
	SSE PROFESSIONAL SERVICES-FOR-PROFIT MIS ORDER PURCHASE	\$ \$ \$	57,500 -	\$ \$ \$	- - 37,500 -	\$	- - -	\$ \$ \$	- - 95,000 -	0.00% 0.00% 12.17% 0.00%
	SSE PROFESSIONAL SERVICES-FOR-PROFIT MIS ORDER PURCHASE SMALL ORDER PURCHASES	\$ \$ \$ \$	57,500 - 3,493	\$ \$ \$ \$	-	\$ \$ \$ \$	- - - -	\$ \$ \$	- - 95,000 - 3,493	0.00% 0.00% 12.17% 0.00% 0.45%
	SSE PROFESSIONAL SERVICES-FOR-PROFIT MIS ORDER PURCHASE SMALL ORDER PURCHASES TOTAL	\$ \$ \$ \$	57,500 - 3,493 60,993	\$ \$ \$	- 37,500	\$	- - - -	\$	- - 95,000 -	0.00% 0.00% 12.17% 0.00%
	SSE PROFESSIONAL SERVICES-FOR-PROFIT MIS ORDER PURCHASE SMALL ORDER PURCHASES TOTAL TOTAL PERCENTAGE	\$ \$ \$ \$	57,500 - 3,493 60,993 7.81 %	\$ \$ \$ \$	37,500 4.80%	\$ \$ \$ \$	- - - - - 0.00%	\$ \$ \$	95,000 - 3,493 98,493	0.00% 0.00% 12.17% 0.00% 0.45%
	SSE PROFESSIONAL SERVICES-FOR-PROFIT MIS ORDER PURCHASE SMALL ORDER PURCHASES TOTAL TOTAL PERCENTAGE FY16 ACTUAL	\$ \$ \$ \$	57,500 - 3,493 60,993	\$ \$ \$ \$	- 37,500	\$ \$ \$ \$	- - - - 0.00%	\$ \$ \$	95,000 - 3,493 98,493	0.00% 0.00% 12.17% 0.00% 0.45%
	SSE PROFESSIONAL SERVICES-FOR-PROFIT MIS ORDER PURCHASE SMALL ORDER PURCHASES TOTAL TOTAL PERCENTAGE	\$ \$ \$ \$	57,500 - 3,493 60,993 7.81 %	\$ \$ \$ \$	37,500 4.80%	\$ \$ \$ \$		\$ \$ \$	95,000 - 3,493 98,493	0.00% 0.00% 12.17% 0.00% 0.45%
	SSE PROFESSIONAL SERVICES-FOR-PROFIT MIS ORDER PURCHASE SMALL ORDER PURCHASES TOTAL TOTAL PERCENTAGE FY16 ACTUAL	\$ \$ \$ \$	57,500 - 3,493 60,993 7.81 %	\$ \$ \$ \$	37,500 4.80%	\$ \$ \$ \$	0.00%	\$ \$ \$	95,000 - 3,493 98,493	0.00% 0.00% 12.17% 0.00% 0.45%

ayor's Office	MBE		WBE		DSBE			
							TOTAL	PERCENTAGE
PUBLIC WORKS	\$	-	\$	-	\$ -	\$	-	0.00%
SSE	\$	-	\$	-	\$ -	\$	-	0.00%
PROFESSIONAL SERVICES-FOR-PROFIT	\$	270,000	\$	-	\$ -	\$	270,000	41.28%
MIS ORDER PURCHASE	\$	-	\$	-	\$ -	\$	-	0.00%
SMALL ORDER PURCHASES	\$	-	\$	-	\$ -	\$	-	0.00%
TOTAL	\$	270,000	\$	-	\$ -	\$	270,000	41.28%
TOTAL PERCENTAGE		41.28%		0.00%	0.00%	,		
FY16 ACTUAL		3.66%		31.99%	0.00%	,	35.65%	
FY17 GOAL					0.00%	, •	40.00%	
					MA/MA/DODE TOTAL		270.000	
					M/W/DSBE TOTAL	\$	270,000	
					DEPARTMENTAL TOTAL	\$	654,000	
ayor's Office of Community Empowerment of Opportunity	МВЕ		WBE		DSBE	\$	654,000	
ayor's Office of Community Empowerment of Opportunity	МВЕ		WBE			\$		DERCENTAGE
					DSBE	\$	654,000 TOTAL	PERCENTAGE
PUBLIC WORKS	\$	<u>-</u>	\$	<u> </u>	DSBE \$ -	\$ \$ \$	TOTAL	0.00%
PUBLIC WORKS SSE	\$ \$	- - -			DSBE -	\$ \$ \$ \$	TOTAL -	0.00% 0.00%
PUBLIC WORKS	\$ \$ \$		\$ \$	- - - 49,798	\$ - \$ - \$ -	\$ \$ \$ \$	TOTAL -	0.00%
PUBLIC WORKS SSE PROFESSIONAL SERVICES-FOR-PROFIT	\$ \$ \$ \$	- - - - -	\$ \$ \$	- - - - 49,798 2,500	\$ - \$ - \$ -	\$ \$ \$ \$ \$	TOTAL	0.00% 0.00% 0.00%
PUBLIC WORKS SSE PROFESSIONAL SERVICES-FOR-PROFIT MIS ORDER PURCHASE	\$ \$ \$ \$	- - - - -	\$ \$ \$ \$	-	\$ - \$ - \$ - \$ 5 -	\$ \$ \$ \$ \$	TOTAL 49,798	0.00% 0.00% 0.00% 51.80%
PUBLIC WORKS SSE PROFESSIONAL SERVICES-FOR-PROFIT MIS ORDER PURCHASE SMALL ORDER PURCHASES	\$ \$ \$ \$	- - -	\$ \$ \$ \$	2,500	\$ - \$ - \$ - \$ - \$ 5 -	\$ \$ \$ \$ \$ \$	TOTAL	0.00% 0.00% 0.00% 51.80% 2.60%
SSE PROFESSIONAL SERVICES-FOR-PROFIT MIS ORDER PURCHASE SMALL ORDER PURCHASES TOTAL	\$ \$ \$ \$	- - -	\$ \$ \$ \$	2,500 52,298	\$ - \$ - \$ - \$ - \$ - \$ 5 - \$ 5 -	\$ \$ \$ \$ \$ \$	TOTAL	0.00% 0.00% 0.00% 51.80% 2.60%
PUBLIC WORKS SSE PROFESSIONAL SERVICES-FOR-PROFIT MIS ORDER PURCHASE SMALL ORDER PURCHASES TOTAL TOTAL PERCENTAGE	\$ \$ \$ \$	- - - - 0.00%	\$ \$ \$ \$	2,500 52,298 54.40 %	\$	\$ \$ \$ \$ \$ \$	TOTAL 49,798 2,500 52,298	0.00% 0.00% 0.00% 51.80% 2.60%
PUBLIC WORKS SSE PROFESSIONAL SERVICES-FOR-PROFIT MIS ORDER PURCHASE SMALL ORDER PURCHASES TOTAL TOTAL PERCENTAGE FY16 ACTUAL	\$ \$ \$ \$	- - - - 0.00%	\$ \$ \$ \$	2,500 52,298 54.40 %	\$	\$ \$ \$ \$ \$ \$	TOTAL 49,798 2,500 52,298	0.00% 0.00% 0.00% 51.80% 2.60%

lajor's Office of Transportation and Utilities		MBE		WBE		DSBE				
								TO	OTAL	PERCENTAGE
	PUBLIC WORKS	\$	-	\$	-	\$	-	\$	-	0.00%
	SSE	\$	-	\$	-	\$	-	\$	-	0.00%
	PROFESSIONAL SERVICES-FOR-PROFIT	\$	-	\$	-	\$	-	\$	-	0.00%
	MIS ORDER PURCHASE	\$	-	\$	-	\$	-	\$	-	0.00%
	SMALL ORDER PURCHASES	\$	-	\$	-	\$	-	\$	-	0.00%
	TOTAL	\$	-	\$	-	\$	-	\$	-	0.00%
	TOTAL PERCENTAGE		0.00%		0.00%		0.00%			
	FY16 ACTUAL		0.00%		0.00%		0.00%		0.00%	
	FY17 GOAL		0.00%		0.00%		0.00%		0.00%	
						M/W/DSBE TOTAL DEPARTMENTAL TOTA		\$	-	
fice of Arts, Culture, and Creative Economy		MBE		WBE		DSBE				
								т	OTAL	PERCENTAGE
	PUBLIC WORKS	Ś	_	\$		\$	_	\$	-	0.00%
	SSE		-	\$	_	, \$	_	, \$	-	0.00%
	PROFESSIONAL SERVICES-FOR-PROFIT	•	_	\$	217,029	\$	_	\$	217,029	23.09%
	MIS ORDER PURCHASE	•	-	, \$	-	\$	-	\$	-	0.00%
	SMALL ORDER PURCHASES	•	-	, \$	-	\$	-	\$	-	0.00%
	TOTAL	•	-	, \$	217,029	\$	-	\$	217,029	23.09%
	TOTAL PERCENTAGE	•	0.00%	-	23.09%	•	0.00%		•	
	FY16 ACTUAL						0.00%			
							5.00%			
	FY17 GOAL					_	3.0070			

Office of Housing and Community Development (OHCD)	MB	E	WBE		DSBE			
							TOTAL	PERCENTAGE
DUDUCU	ODKC ¢		<u>د</u>		ć	۲.	IOIAL -	0.00%
POBLIC W	VORKS \$	-	\$	-	\$ -	\$		
	SSE \$	-	\$	-	\$ -	\$	-	0.00%
PROFESSIONAL SERVICES-FOR-P		-	\$ ^	50,000	\$ -	\$	50,000	58.96%
MIS ORDER PUR		-	\$ ¢	-	\$ -	\$ ¢	-	0.00%
SMALL ORDER PURC		-	\$ *	-	\$ -	\$	-	0.00%
	TOTAL \$	-	\$	50,000	\$ -	, \$	50,000	58.96%
TOTAL PERCEI		0.00%		58.96%	0.00%		27.60%	
FY16 AC		0.00%		37.60%	0.00%		37.60%	
FY17	GOAL				0.00%	ó	40.00%	
					M/W/DSBE TOTAL	Ś	50,000	
					DEPARTMENTAL TOTAL	Ś	84,800	
					DEI AITHIEITIAE IOIAE			
						•	·	
ffice of Innovation & Technology	МВ	E	WBE		DSBE		,	
ffice of Innovation & Technology	МВ	E	WBE		DSBE			DEDCENTAGE
-							TOTAL	PERCENTAGE
	vorks \$	-	\$	-	\$ -	\$	TOTAL -	0.00%
PUBLIC V	VORKS \$ SSE \$	- 32,000	\$ \$		\$ - \$ -	\$	TOTAL - 32,000	0.00% 0.14%
PUBLIC V PROFESSIONAL SERVICES-FOR-F	VORKS \$ SSE \$ PROFIT \$	- 32,000 3,417,225	\$ \$ \$	2,118,444	\$ - \$ - \$ -	\$	TOTAL - 32,000 5,535,669	0.00% 0.14% 24.82%
PUBLIC V PROFESSIONAL SERVICES-FOR-P MIS ORDER PUR	VORKS \$ SSE \$ PROFIT \$ CHASE \$	- 32,000 3,417,225 20,000	\$ \$ \$	15,000	\$ - \$ - \$ - \$ -	\$ \$ \$	TOTAL - 32,000 5,535,669 35,000	0.00% 0.14% 24.82% 0.16%
PUBLIC V PROFESSIONAL SERVICES-FOR-P MIS ORDER PURC SMALL ORDER PURC	VORKS \$ SSE \$ PROFIT \$ CHASE \$	32,000 3,417,225 20,000 19,705	\$ \$ \$ \$	15,000 21,117	\$ - \$ - \$ - \$ - \$ -	\$ \$ \$ \$	TOTAL - 32,000 5,535,669 35,000 40,821	0.00% 0.14% 24.82% 0.16% 0.18%
PUBLIC V PROFESSIONAL SERVICES-FOR-P MIS ORDER PURC SMALL ORDER PURC	VORKS \$ SSE \$ PROFIT \$ CHASE \$ HASES \$ TOTAL \$	32,000 3,417,225 20,000 19,705 3,488,929	\$ \$ \$	15,000 21,117 2,154,561	\$ - \$ - \$ - \$ - \$ - \$ -	\$ \$ \$ \$	TOTAL - 32,000 5,535,669 35,000	0.00% 0.14% 24.82% 0.16%
PUBLIC V PROFESSIONAL SERVICES-FOR-P MIS ORDER PURC SMALL ORDER PURC TOTAL PERCEI	VORKS \$ SSE \$ PROFIT \$ CHASE \$ HASES \$ TOTAL \$	32,000 3,417,225 20,000 19,705 3,488,929 15.64%	\$ \$ \$ \$	15,000 21,117 2,154,561 9.66%	\$ - \$ - \$ - \$ - \$ - \$ - \$ -	\$ \$ \$ \$	TOTAL 32,000 5,535,669 35,000 40,821 5,643,490	0.00% 0.14% 24.82% 0.16% 0.18%
PUBLIC V PROFESSIONAL SERVICES-FOR-P MIS ORDER PURC SMALL ORDER PURC TOTAL PERCEI FY16 AC	VORKS \$ SSE \$ PROFIT \$ CHASE \$ HASES \$ TOTAL \$ NTAGE	32,000 3,417,225 20,000 19,705 3,488,929	\$ \$ \$ \$	15,000 21,117 2,154,561	\$ - \$ - \$ - \$ - \$ - \$ - \$ - \$ 0.00%	\$ \$ \$ \$ \$	TOTAL 32,000 5,535,669 35,000 40,821 5,643,490 20.10%	0.00% 0.14% 24.82% 0.16% 0.18%
PUBLIC V PROFESSIONAL SERVICES-FOR-P MIS ORDER PURC SMALL ORDER PURC TOTAL PERCEI FY16 AC	VORKS \$ SSE \$ PROFIT \$ CHASE \$ HASES \$ TOTAL \$	32,000 3,417,225 20,000 19,705 3,488,929 15.64%	\$ \$ \$ \$	15,000 21,117 2,154,561 9.66%	\$ - \$ - \$ - \$ - \$ - \$ - \$ -	\$ \$ \$ \$ \$	TOTAL 32,000 5,535,669 35,000 40,821 5,643,490	0.00% 0.14% 24.82% 0.16% 0.18%
PROFESSIONAL SERVICES-FOR-F MIS ORDER PUR SMALL ORDER PURC TOTAL PERCEI FY16 AC	VORKS \$ SSE \$ PROFIT \$ CHASE \$ HASES \$ TOTAL \$ NTAGE	32,000 3,417,225 20,000 19,705 3,488,929 15.64%	\$ \$ \$ \$	15,000 21,117 2,154,561 9.66%	\$ - \$ - \$ - \$ - \$ - \$ - \$ - \$ 0.00%	\$ \$ \$ \$ \$	TOTAL 32,000 5,535,669 35,000 40,821 5,643,490 20.10%	0.00% 0.14% 24.82% 0.16% 0.18%

Office of the Inspector General		MBE		WBE		DSBE				
									TOTAL	PERCENTAGE
	PUBLIC WORKS	\$	-	\$	-	\$	-	\$	-	0.00%
	SSE	\$	-	\$	-	\$	-	\$	-	0.00%
	PROFESSIONAL SERVICES-FOR-PROFIT	\$	-	\$	-	\$	-	\$	-	0.00%
	MIS ORDER PURCHASE	\$	-	\$	-	\$	-	\$	-	0.00%
	SMALL ORDER PURCHASES	\$	-	\$	-	\$	-	\$	-	0.00%
	TOTAL	\$	-	\$	-	\$	-	\$	-	0.00%
	TOTAL PERCENTAGE		0.00%		0.00%		0.00%		0.00%	
	FY16 ACTUAL		11.07%		0.00%		0.00%		11.07%	
	FY17 GOAL								30.00%	
						M/W/DSBE TOTAL		\$	-	
						DEPARTMENTAL TO	TAL	\$	6,744	
office of Homeless Services		MBE		WBE		DSBE				
									TOTAL	PERCENTAGE
	PUBLIC WORKS	\$	-	\$	-	\$	-	\$	-	0.00%
	PUBLIC WORKS SSE		-	\$ \$	-	\$ \$	-	\$ \$	- 659,463	0.00% 29.87%
		\$	- - 717,000	\$ \$ \$		\$ \$ \$	- - -	\$ \$ \$		
	SSE	\$	- - 717,000 30,000	\$	- - - 133,536	\$ \$ \$ \$	- - -	\$ \$ \$ \$	659,463	29.87%
	SSE PROFESSIONAL SERVICES-FOR-PROFIT	\$ \$ \$	-	\$	- - - 133,536 7,600	\$ \$	- - - -	\$	659,463 717,000	29.87% 32.47%
	SSE PROFESSIONAL SERVICES-FOR-PROFIT MIS ORDER PURCHASE	\$ \$ \$ \$	30,000	\$ \$ \$		\$ \$ \$	- - - -	\$ \$ \$	659,463 717,000 163,536	29.87% 32.47% 7.41%
	SSE PROFESSIONAL SERVICES-FOR-PROFIT MIS ORDER PURCHASE SMALL ORDER PURCHASES	\$ \$ \$ \$	30,000	\$ \$ \$ \$	7,600	\$ \$ \$ \$	- - - - - - 0.00%	\$ \$ \$	659,463 717,000 163,536 7,600	29.87% 32.47% 7.41% 0.34%
	SSE PROFESSIONAL SERVICES-FOR-PROFIT MIS ORDER PURCHASE SMALL ORDER PURCHASES TOTAL	\$ \$ \$ \$	30,000 - 747,000	\$ \$ \$ \$	7,600 141,136	\$ \$ \$ \$	- - - - - 0.00%	\$ \$ \$	659,463 717,000 163,536 7,600	29.87% 32.47% 7.41% 0.34%
	SSE PROFESSIONAL SERVICES-FOR-PROFIT MIS ORDER PURCHASE SMALL ORDER PURCHASES TOTAL TOTAL PERCENTAGE	\$ \$ \$ \$	30,000 747,000 33.83%	\$ \$ \$ \$	7,600 141,136 6.39 %	\$ \$ \$ \$		\$ \$ \$	659,463 717,000 163,536 7,600 888,136	29.87% 32.47% 7.41% 0.34%
	SSE PROFESSIONAL SERVICES-FOR-PROFIT MIS ORDER PURCHASE SMALL ORDER PURCHASES TOTAL TOTAL PERCENTAGE FY16 ACTUAL	\$ \$ \$ \$	30,000 747,000 33.83%	\$ \$ \$ \$	7,600 141,136 6.39 %	\$ \$ \$ \$	0.00%	\$ \$ \$	659,463 717,000 163,536 7,600 888,136 27.70%	29.87% 32.47% 7.41% 0.34%

arks & Recreation		MBE	WBE		DSBE			
						_	TOTAL	PERCENTAGE
	PUBLIC WORKS		\$	-	\$ -	\$	-	0.00%
	SSE		\$	-	-	\$	-	0.00%
	PROFESSIONAL SERVICES-FOR-PROFIT		\$	210,000	\$ -	\$	260,000	15.75%
	MIS ORDER PURCHASE	•	\$	29,201	\$ -	\$	29,201	1.77%
	SMALL ORDER PURCHASES		\$	24,024	\$ -	\$	28,834	1.75%
	TOTAL	•		263,225	\$ -	\$	318,035	19.26%
	TOTAL PERCENTAGE	3.32%		15.94%	0.009			
	FY16 ACTUAL	3.49%	1	17.51%	0.009		21.00%	
	FY17 GOAL				0.00%	6	25.00%	
					M/W/DSBE TOTAL	Ś	318,035	
					DEPARTMENTAL TOTAL	Ś	1,650,852	
						*	_,000,000_	
nsion & Retirement, Boad of		МВЕ	WBE		DSBE			
nsion & Retirement, Boad of		МВЕ	WBE		DSBE			
nsion & Retirement, Boad of							TOTAL	PERCENTAGE
nsion & Retirement, Boad of	PUBLIC WORKS	\$ -	WBE \$	-	DSBE \$ -	\$	TOTAL -	0.00%
nsion & Retirement, Boad of	PUBLIC WORKS SSE	\$ - \$ -		- -		\$	TOTAL - -	0.00% 0.00%
nsion & Retirement, Boad of	PUBLIC WORKS SSE PROFESSIONAL SERVICES-FOR-PROFIT	\$ - \$ - \$ -		- - -		\$ \$ \$	TOTAL	0.00% 0.00% 0.00%
nsion & Retirement, Boad of	PUBLIC WORKS SSE PROFESSIONAL SERVICES-FOR-PROFIT MIS ORDER PURCHASE	\$ - \$ - \$ - \$ -		- - - -		\$ \$ \$	TOTAL	0.00% 0.00% 0.00% 0.00%
nsion & Retirement, Boad of	PUBLIC WORKS SSE PROFESSIONAL SERVICES-FOR-PROFIT MIS ORDER PURCHASE SMALL ORDER PURCHASES	\$ - \$ - \$ - \$ - \$ -		- - - -		\$ \$ \$ \$	TOTAL	0.00% 0.00% 0.00% 0.00% 0.00%
nsion & Retirement, Boad of	PUBLIC WORKS SSE PROFESSIONAL SERVICES-FOR-PROFIT MIS ORDER PURCHASE SMALL ORDER PURCHASES TOTAL	\$ - \$ - \$ - \$ - \$ - \$ -	\$ \$ \$ \$ \$ \$	- - - - -	\$ - \$ - \$ - \$ - \$ -	\$ \$ \$ \$ \$ \$ \$	- - -	0.00% 0.00% 0.00% 0.00%
nsion & Retirement, Boad of	PUBLIC WORKS SSE PROFESSIONAL SERVICES-FOR-PROFIT MIS ORDER PURCHASE SMALL ORDER PURCHASES	\$ - \$ - \$ - \$ - \$ -	\$ \$ \$ \$ \$ \$	- - - - - - 0.00%		\$ \$ \$ \$ \$ \$ \$	- - - -	0.00% 0.00% 0.00% 0.00% 0.00%
nsion & Retirement, Boad of	PUBLIC WORKS SSE PROFESSIONAL SERVICES-FOR-PROFIT MIS ORDER PURCHASE SMALL ORDER PURCHASES TOTAL	\$ - \$ - \$ - \$ - \$ - \$ -	\$ \$ \$ \$ \$ \$	- - - - - - 0.00%	\$ - \$ - \$ - \$ - \$ -		- - - - - 15.00%	0.00% 0.00% 0.00% 0.00% 0.00%
ension & Retirement, Boad of	PUBLIC WORKS SSE PROFESSIONAL SERVICES-FOR-PROFIT MIS ORDER PURCHASE SMALL ORDER PURCHASES TOTAL TOTAL PERCENTAGE	\$ - \$ - \$ - \$ - \$ - \$ - \$ -	\$ \$ \$ \$ \$ \$		\$ - \$ - \$ - \$ - \$ - \$ - \$ -		- - - -	0.00% 0.00% 0.00% 0.00% 0.00%
nsion & Retirement, Boad of	PUBLIC WORKS SSE PROFESSIONAL SERVICES-FOR-PROFIT MIS ORDER PURCHASE SMALL ORDER PURCHASES TOTAL TOTAL PERCENTAGE FY16 ACTUAL	\$ - \$ - \$ - \$ - \$ - \$ - \$ -	\$ \$ \$ \$ \$ \$		\$ - \$ - \$ - \$ - \$ - \$ - \$ -		- - - - - 15.00%	0.00% 0.00% 0.00% 0.00% 0.00%

Personnel		MBE		WBE		DSBE			
								TOTAL	PERCENTAGE
	PUBLIC WORKS	¢	_	\$	_	\$ -	Ś	TOTAL -	0.00%
	SSE SSE		_	\$		\$ -	¢	-	0.00%
	PROFESSIONAL SERVICES-FOR-PROFIT		50,000	\$		¢ .	¢	50,000	1.00%
	MIS ORDER PURCHASE		-	ς .	_	\$ -	ς ς	30,000	0.00%
	SMALL ORDER PURCHASES		_	ς .	_	\$ -	ς ς	_	0.00%
	TOTAL		50,000	\$	_	¢ .	Ġ	50,000	1.00%
	TOTAL PERCENTAGE	•	1.00%	Ψ	0.00%	0.00	۷ %	30,000	2.0070
	FY16 ACTUAL		7.65%		0.00%	0.00		7.65%	
	FY17 GOAL		0.00%		0.00%	0.00		20.00%	
						3.00			
						M/W/DSBE TOTAL	\$	50,000	
						DEPARTMENTAL TOTAL	\$	4,998,902	
Police		MBE		WBE		DSBE			
olice		MBE		WBE		DSBE			
rolice		MBE		WBE		DSBE		TOTAL	PERCENTAGE
olice	PUBLIC WORKS		_	WBE \$		DSBE \$ -	\$	TOTAL -	PERCENTAGE 0.00%
olice	PUBLIC WORKS SSE	\$	- -		- -		\$ \$		
olice		\$ \$	- - 266,000	\$	- - 1,150	\$ -	\$ \$ \$	-	0.00%
olice	SSE	\$ \$ \$		\$	- - 1,150 29,000	\$ - \$ -	\$ \$ \$	-	0.00% 0.00%
olice	SSE PROFESSIONAL SERVICES-FOR-PROFIT	\$ \$ \$ \$	266,000	\$ \$ \$		\$ - \$ - \$ -	\$ \$ \$ \$	- - 267,150	0.00% 0.00% 9.79%
olice	SSE PROFESSIONAL SERVICES-FOR-PROFIT MIS ORDER PURCHASE	\$ \$ \$ \$	266,000 -	\$ \$ \$ \$	29,000	\$ - \$ - \$ - \$ -	\$ \$ \$ \$ \$ \$	- - 267,150 29,000	0.00% 0.00% 9.79% 1.06%
olice	SSE PROFESSIONAL SERVICES-FOR-PROFIT MIS ORDER PURCHASE SMALL ORDER PURCHASES	\$ \$ \$ \$	266,000 - 42,931	\$ \$ \$ \$	29,000 32,467	\$ - \$ - \$ - \$ - \$ -	\$ \$ \$ \$	- 267,150 29,000 75,397	0.00% 0.00% 9.79% 1.06% 2.76%
olice	SSE PROFESSIONAL SERVICES-FOR-PROFIT MIS ORDER PURCHASE SMALL ORDER PURCHASES TOTAL	\$ \$ \$ \$	266,000 - 42,931 308,931	\$ \$ \$ \$	29,000 32,467 62,617	\$ - \$ - \$ - \$ - \$ - \$ -	\$ \$ \$ \$ \$	- 267,150 29,000 75,397	0.00% 0.00% 9.79% 1.06% 2.76%
Police	SSE PROFESSIONAL SERVICES-FOR-PROFIT MIS ORDER PURCHASE SMALL ORDER PURCHASES TOTAL TOTAL PERCENTAGE	\$ \$ \$ \$	266,000 - 42,931 308,931 11.32 %	\$ \$ \$ \$	29,000 32,467 62,617 2.29 %	\$ - \$ - \$ - \$ - \$ - \$ - \$ -	\$ \$ \$ \$ \$	267,150 29,000 75,397 371,547	0.00% 0.00% 9.79% 1.06% 2.76%
Police	SSE PROFESSIONAL SERVICES-FOR-PROFIT MIS ORDER PURCHASE SMALL ORDER PURCHASES TOTAL TOTAL PERCENTAGE FY16 ACTUAL	\$ \$ \$ \$	266,000 - 42,931 308,931 11.32 %	\$ \$ \$ \$	29,000 32,467 62,617 2.29 %	\$ - \$ - \$ - \$ - \$ - \$ - \$ -	\$ \$ \$ \$ \$	267,150 29,000 75,397 371,547	0.00% 0.00% 9.79% 1.06% 2.76%

Prisons		MBE		WBE		DSBE				
									TOTAL	PERCENTAGE
	PUBLIC WORKS	\$	-	\$	-	\$	_	\$	-	0.00%
	SSE		-	S	_	\$	_	Ś	_	0.00%
	PROFESSIONAL SERVICES-FOR-PROFIT		14,595,740	\$	6,558,789	\$	_	Ś	21,154,530	40.73%
	MIS ORDER PURCHASE		-	S	14,400	\$	_	Ś	14,400	0.03%
	SMALL ORDER PURCHASES		18,567	\$	55,648	\$	_	Ś	74,215	0.14%
	TOTAL		14,614,307	\$	6,628,837	\$	-	Ś	21,243,145	40.90%
	TOTAL PERCENTAGE	•	28.14%	•	12.76%		-	\$	-	
	FY16 ACTUAL		16.53%		12.77%	, \$	-	•	29.30%	
	FY17 GOAL					, \$	-		35%	
						M/W/DSBE TOTAL		\$	21,243,145	
						DEPARTMENTAL TOT	AL	\$	51,937,245	
Procurement		MBE		WBE		DSBE				
Procurement		MBE		WBE		DSBE				
Procurement									TOTAL	PERCENTAGE
Procurement	PUBLIC WORKS	\$	-	\$	-	DSBE \$	-	\$	TOTAL -	0.00%
Procurement		\$	- - -				-	\$ \$	TOTAL -	0.00% 0.00%
Procurement	PUBLIC WORKS	\$ \$		\$	- - -			\$ \$ \$	-	0.00% 0.00% 0.00%
Procurement	PUBLIC WORKS SSE	\$ \$ \$	-	\$	- - - -		-	\$ \$ \$	-	0.00% 0.00%
Procurement	PUBLIC WORKS SSE PROFESSIONAL SERVICES-FOR-PROFIT	\$ \$ \$ \$	- -	\$	- - - -		-	\$ \$ \$ \$	- - -	0.00% 0.00% 0.00%
Procurement	PUBLIC WORKS SSE PROFESSIONAL SERVICES-FOR-PROFIT MIS ORDER PURCHASE	\$ \$ \$ \$	- -	\$	- - - - -		-	\$ \$ \$	- - -	0.00% 0.00% 0.00% 0.00%
Procurement	PUBLIC WORKS SSE PROFESSIONAL SERVICES-FOR-PROFIT MIS ORDER PURCHASE SMALL ORDER PURCHASES	\$ \$ \$ \$	- -	\$	- - - - - 100.00%		-	\$ \$ \$	- - -	0.00% 0.00% 0.00% 0.00% 0.00%
Procurement	PUBLIC WORKS SSE PROFESSIONAL SERVICES-FOR-PROFIT MIS ORDER PURCHASE SMALL ORDER PURCHASES TOTAL PERCENTAGE	\$ \$ \$ \$	- - - -	\$	- - - - - - 100.00%		- - - -	\$ \$ \$	- - - -	0.00% 0.00% 0.00% 0.00% 0.00%
Procurement	PUBLIC WORKS SSE PROFESSIONAL SERVICES-FOR-PROFIT MIS ORDER PURCHASE SMALL ORDER PURCHASES TOTAL PERCENTAGE FY16 ACTUAL	\$ \$ \$ \$	- - - -	\$	- - - - - - 100.00%		- - - - - 0.00%	\$ \$ \$	- - - - - 0.00%	0.00% 0.00% 0.00% 0.00% 0.00%

Property Assessment, Office of		MBE		WBE		DSBE				
									TOTAL	PERCENTAGE
	PUBLIC WORKS		-	\$	-	\$	-	\$	-	0.00%
	SSE		-	\$	-	\$	-	\$	-	0.00%
	PROFESSIONAL SERVICES-FOR-PROFIT		-	\$	228,378	\$	-	\$	228,378	28.80%
	MIS ORDER PURCHASE		-	\$	-	\$	-	\$	-	0.00%
	SMALL ORDER PURCHASES	•	-	\$	-	\$	-	\$	-	0.00%
	TOTAL	\$	-	\$	228,378	\$	-	\$	228,378	28.80%
	TOTAL PERCENTAGE		0.00%		28.80%		0.00%			
	FY16 ACTUAL		0.00%		45.32%	1	0.00%		45.32%	
	FY17 GOAL								65.00%	
						M/W/DSBE TOTAL		Ś	228,378	
						DEPARTMENTAL TOTA	۱L	Ś	792,878	
									, , , , , , , , , , , , , , , , , , , ,	
roperty, Department of		MBE		WBE		DSBE				
roperty, Department of		MBE		WBE		DSBE				
roperty, Department of						DSBE			TOTAL	PERCENTAGE
operty, Department of	PUBLIC WORKS		2,549,029	WBE \$	4,475,570	DSBE \$	-	\$	TOTAL 7,024,599	PERCENTAGE 14.58%
operty, Department of	PUBLIC WORKS SSE	\$ \$	-		4,475,570 -		- -	\$		14.58% 0.00%
operty, Department of	PUBLIC WORKS	\$ \$	2,549,029 - 24,112,584	\$	4,475,570 - 650,852	\$		\$ \$ \$	7,024,599	14.58%
operty, Department of	PUBLIC WORKS SSE	\$ \$ \$	-	\$ \$	-	\$ \$		\$ \$ \$	7,024,599 -	14.58% 0.00%
roperty, Department of	PUBLIC WORKS SSE PROFESSIONAL SERVICES-FOR-PROFIT	\$ \$ \$ \$	-	\$ \$ \$	650,852	\$ \$ \$		\$ \$ \$ \$	7,024,599 - 24,763,436	14.58% 0.00% 51.38%
roperty, Department of	PUBLIC WORKS SSE PROFESSIONAL SERVICES-FOR-PROFIT MIS ORDER PURCHASE	\$ \$ \$ \$	24,112,584 -	\$ \$ \$ \$	- 650,852 -	\$ \$ \$ \$		\$ \$ \$ \$ \$ \$	7,024,599 - 24,763,436 -	14.58% 0.00% 51.38% 0.00%
operty, Department of	PUBLIC WORKS SSE PROFESSIONAL SERVICES-FOR-PROFIT MIS ORDER PURCHASE SMALL ORDER PURCHASES	\$ \$ \$ \$	- 24,112,584 - 5,608	\$ \$ \$ \$	- 650,852 - 3,775	\$ \$ \$ \$ \$ \$ \$		\$ \$ \$ \$ \$	7,024,599 - 24,763,436 - 9,383	14.58% 0.00% 51.38% 0.00% 0.02%
operty, Department of	PUBLIC WORKS SSE PROFESSIONAL SERVICES-FOR-PROFIT MIS ORDER PURCHASE SMALL ORDER PURCHASES TOTAL	\$ \$ \$ \$	24,112,584 - 5,608 26,667,221	\$ \$ \$ \$	650,852 - 3,775 5,130,196	\$ \$ \$ \$ \$ \$ \$	- - -	\$ \$ \$ \$	7,024,599 - 24,763,436 - 9,383	14.58% 0.00% 51.38% 0.00% 0.02%
roperty, Department of	PUBLIC WORKS SSE PROFESSIONAL SERVICES-FOR-PROFIT MIS ORDER PURCHASE SMALL ORDER PURCHASES TOTAL TOTAL PERCENTAGE	\$ \$ \$ \$	24,112,584 - 5,608 26,667,221 55.33 %	\$ \$ \$ \$	650,852 - 3,775 5,130,196 10.64 %	\$ \$ \$ \$ \$ \$ \$	- - - - 0.00%	\$ \$ \$ \$ \$ \$	7,024,599 - 24,763,436 - 9,383 31,797,417	14.58% 0.00% 51.38% 0.00% 0.02%
roperty, Department of	PUBLIC WORKS SSE PROFESSIONAL SERVICES-FOR-PROFIT MIS ORDER PURCHASES SMALL ORDER PURCHASES TOTAL TOTAL PERCENTAGE FY16 ACTUAL	\$ \$ \$ \$	24,112,584 - 5,608 26,667,221 55.33 %	\$ \$ \$ \$	650,852 - 3,775 5,130,196 10.64 %	\$ \$ \$ \$ \$ \$ \$	- - - - 0.00%	\$ \$ \$ \$ \$ \$	7,024,599 - 24,763,436 - 9,383 31,797,417 50.00%	14.58% 0.00% 51.38% 0.00% 0.02%

Records		MBE		WBE		DSBE			
								TOTAL	PERCENTAGE
	PUBLIC WORKS	Ś	-	\$	_	\$ -	Ś	-	0.00%
	SSE		-	\$	-	\$ -	\$	-	0.00%
	PROFESSIONAL SERVICES-FOR-PROFIT	\$	230,000	\$	84,000	\$ -	\$	314,000	14.12%
	MIS ORDER PURCHASE	\$	25,000	\$	-	\$ -	\$	25,000	1.12%
	SMALL ORDER PURCHASES	\$	-	\$	-	\$ -	\$	-	0.00%
	TOTAL	\$	255,000	\$	84,000	\$ -	\$	339,000	15.24%
	TOTAL PERCENTAGE		75.22%		24.78%	0.00%	6		
	FY16 ACTUAL		15.15%		4.16%	0.00%	6	25.00%	
	FY17 GOAL					0.00%	6	25.00%	
						M/W/DSBE TOTAL	Ś	339,000	
						DEPARTMENTAL TOTAL	Ś	2,223,746	
							*	, .,	
evenue		МВЕ		WBE		DSBE		, ,,,,,,,,	
evenue		МВЕ		WBE					DEDCENTAGE
evenue	DIBLIC WORKS					DSBE		TOTAL	PERCENTAGE
evenue	PUBLIC WORKS SSF	\$	- 55 386	\$	- 36 924	DSBE \$ -	\$	TOTAL -	0.00%
evenue	SSE	\$ \$	55,386	\$ \$	- 36,924 2.577.000	\$ - \$ -		TOTAL - 92,310	0.00% 0.54%
evenue	SSE PROFESSIONAL SERVICES-FOR-PROFIT	\$ \$ \$		\$ \$ \$	- 36,924 2,577,000 -	DSBE \$ - \$ -	\$	TOTAL -	0.00% 0.54% 31.40%
evenue	SSE	\$ \$ \$ \$	55,386 2,835,680 -	\$ \$ \$ \$		\$ - \$ - \$ -	\$	TOTAL - 92,310 5,412,680 -	0.00% 0.54% 31.40% 0.00%
evenue	SSE PROFESSIONAL SERVICES-FOR-PROFIT MIS ORDER PURCHASE	\$ \$ \$ \$	55,386 2,835,680 - 25,698	\$ \$ \$	2,577,000 - -	\$ \$ \$ \$ \$ \$ \$ \$ \$	\$	TOTAL - 92,310 5,412,680	0.00% 0.54% 31.40%
Sevenue	SSE PROFESSIONAL SERVICES-FOR-PROFIT MIS ORDER PURCHASE SMALL ORDER PURCHASES	\$ \$ \$ \$	55,386 2,835,680 -	\$ \$ \$ \$		\$	\$ \$ \$ \$ \$ \$	TOTAL - 92,310 5,412,680 - 25,698	0.00% 0.54% 31.40% 0.00% 0.15%
evenue	SSE PROFESSIONAL SERVICES-FOR-PROFIT MIS ORDER PURCHASE SMALL ORDER PURCHASES TOTAL	\$ \$ \$ \$	55,386 2,835,680 - 25,698 2,916,764	\$ \$ \$ \$	2,577,000 - - - 2,613,924	\$	\$ \$ \$ \$ \$ \$ \$ \$	TOTAL - 92,310 5,412,680 - 25,698	0.00% 0.54% 31.40% 0.00% 0.15%
Revenue	SSE PROFESSIONAL SERVICES-FOR-PROFIT MIS ORDER PURCHASE SMALL ORDER PURCHASES TOTAL TOTAL PERCENTAGE	\$ \$ \$ \$	55,386 2,835,680 - 25,698 2,916,764 16.92 %	\$ \$ \$ \$	2,577,000 - - - 2,613,924 15.16%	\$	\$ \$ \$ \$ \$ \$ \$ \$	TOTAL - 92,310 5,412,680 - 25,698 5,530,688	0.00% 0.54% 31.40% 0.00% 0.15%
Revenue	SSE PROFESSIONAL SERVICES-FOR-PROFIT MIS ORDER PURCHASE SMALL ORDER PURCHASES TOTAL TOTAL PERCENTAGE FY16 ACTUAL	\$ \$ \$ \$	55,386 2,835,680 - 25,698 2,916,764 16.92 %	\$ \$ \$ \$	2,577,000 - - - 2,613,924 15.16%	\$	\$ \$ \$ \$ \$ \$ \$ \$	TOTAL - 92,310 5,412,680 - 25,698 5,530,688 25.44%	0.00% 0.54% 31.40% 0.00% 0.15%

Streets	N	ИВЕ	WBE		DSBE				
							TOTAL	PERCENTAGE	
	PUBLIC WORKS \$	•		363,857	\$ -	\$	1,220,014	1.94%	
	SSE \$, ,	\$	13,416,800	\$ -	\$	14,648,800	23.33%	
	PROFESSIONAL SERVICES-FOR-PROFIT \$, ,	\$	2,474,570	\$ -	\$	6,352,010	10.11%	
	MIS ORDER PURCHASE \$	•	\$	-	\$ -	\$	14,500	0.02%	
	SMALL ORDER PURCHASES \$,	\$	1,221	\$ -	\$	3,577	0.01%	
	TOTAL \$		\$	16,256,448	\$ -	\$	22,238,901	35.41%	
	TOTAL PERCENTAGE	9.53%		25.89%	0.009				
	FY16 ACTUAL	5.47%		26.75%	0.009	6	32.22%		
	FY17 GOAL						31.00%		
					M/W/DSBE TOTAL	¢	22,238,901		
					DEPARTMENTAL TOTAL	Ġ	62 801 276		
					DEPARTMENTAL TOTAL	\$	62,801,276		
Treasurer, City	n	ИВЕ	WBE		DSBE	\$	62,801,276		
Treasurer, City	N	ИВЕ	WBE			\$			
Treasurer, City		ИВЕ	WBE		DSBE	\$	62,801,276 TOTAL	PERCENTAGE	
Treasurer, City	PUBLIC WORKS	ИВЕ	WBE			\$ \$	TOTAL -	0.00% \$	-
Treasurer, City	PUBLIC WORKS SSE				\$ - \$ -	\$ \$ \$	TOTAL - -	0.00% \$ 0.00% \$	-
Treasurer, City	PUBLIC WORKS SSE PROFESSIONAL SERVICES-FOR-PROFIT \$	382,189	\$	385,250	\$ - \$ - \$ \$ - \$	- 1	TOTAL 767,439	0.00% \$ 0.00% \$ 24.52%	- -
Treasurer, City	PUBLIC WORKS SSE PROFESSIONAL SERVICES-FOR-PROFIT \$ MIS ORDER PURCHASE \$	382,189 7,522	\$ \$		\$ - \$ - \$ \$ - \$ \$ - \$	\$ \$ \$	TOTAL - -	0.00% \$ 0.00% \$ 24.52% 0.72%	
Treasurer, City	PUBLIC WORKS SSE PROFESSIONAL SERVICES-FOR-PROFIT \$ MIS ORDER PURCHASE \$ SMALL ORDER PURCHASES \$	382,189 7,522 -	\$ \$ \$	385,250 15,048 -	\$ \$ \$ \$ \$ \$ \$ \$ \$ \$ \$	\$ \$ \$ \$	TOTAL	0.00% \$ 0.00% \$ 24.52% 0.72% 0.00%	-
Treasurer, City	PUBLIC WORKS SSE PROFESSIONAL SERVICES-FOR-PROFIT MIS ORDER PURCHASES SMALL ORDER PURCHASES TOTAL \$	382,189 7,522 - 3 89,711	\$ \$	385,250 15,048 - 400,298	\$ - \$ - \$ \$ - \$ \$ \$ - \$ \$ \$ - \$ \$ \$ - \$ \$ \$ - \$ \$ \$ - \$ \$ \$ - \$ \$ \$ - \$ \$ \$ - \$ \$ \$ - \$ \$ \$ \$ - \$ \$ \$ \$ - \$ \$ \$ \$ - \$ \$ \$ \$ - \$ \$ \$ \$ - \$ \$ \$ \$ - \$ \$ \$ \$ - \$ \$ \$ \$ - \$ \$ \$ \$ - \$ \$ \$ \$ - \$ \$ \$ \$ - \$ \$ \$ \$ - \$ \$ \$ \$ - \$ \$ \$ \$ - \$ \$ \$ \$ - \$ \$ \$ \$ - \$ \$ \$ \$ \$ - \$ \$ \$ \$ - \$ \$ \$ \$ - \$ \$ \$ \$ - \$ \$ \$ \$ - \$ \$ \$ \$ - \$ \$ \$ \$ - \$ \$ \$ \$ - \$ \$ \$ \$ - \$ \$ \$ \$ - \$ \$ \$ \$ - \$ \$ \$ \$ - \$ \$ \$ \$ \$ - \$ \$ \$ \$ - \$ \$ \$ \$ \$ - \$ \$ \$ \$ \$ - \$ \$ \$ \$ \$ - \$ \$ \$ \$ \$ - \$ \$ \$ \$ \$ \$ - \$ \$ \$ \$ \$ - \$ \$ \$ \$ \$ \$ - \$ \$ \$ \$ \$ \$ - \$ \$ \$ \$ \$ \$ - \$ \$ \$ \$ \$ - \$ \$ \$ \$ \$ \$ - \$ \$ \$ \$ \$ \$ - \$ \$ \$ \$ \$ \$ - \$ \$ \$ \$ \$ \$ - \$ \$ \$ \$ \$ \$ - \$ \$ \$ \$ \$ \$ - \$ \$ \$ \$ \$ \$ - \$ \$ \$ \$ \$ \$ - \$ \$ \$ \$ \$ \$ - \$ \$ \$ \$ \$ \$ - \$ \$ \$ \$ \$ \$ \$ - \$ \$ \$ \$ \$ \$ \$ - \$ \$ \$ \$ \$ \$ \$ \$ - \$ \$ \$ \$ \$ \$ \$ - \$ \$ \$ \$ \$ \$ \$ - \$ \$ \$ \$ \$ \$ \$ \$ - \$ \$ \$ \$ \$ \$ \$ \$ - \$ \$ \$ \$ \$ \$ \$ \$ - \$	\$ \$ \$ \$ \$	TOTAL	0.00% \$ 0.00% \$ 24.52% 0.72%	
Treasurer, City	PUBLIC WORKS SSE PROFESSIONAL SERVICES-FOR-PROFIT \$ MIS ORDER PURCHASE \$ SMALL ORDER PURCHASES \$ TOTAL \$ TOTAL PERCENTAGE	382,189 7,522 - 3 89,711 12.45%	\$ \$ \$	385,250 15,048 - 400,298 12.79 %	\$ - \$ - \$ \$ - \$ \$ - \$ \$ \$ - \$ \$ \$ - \$ \$ \$ - \$ \$ \$ - \$ \$ \$ - \$ \$ \$ - \$ \$ \$ - \$ \$ \$ - \$ \$ \$ - \$ \$ \$ - \$ \$ \$ \$ - \$ \$ \$ - \$ \$ \$ \$ \$ - \$ \$ \$ \$ - \$ \$ \$ \$ - \$ \$ \$ \$ - \$ \$ \$ \$ - \$ \$ \$ \$ - \$ \$ \$ \$ - \$ \$ \$ \$ - \$ \$ \$ \$ - \$ \$ \$ \$ - \$ \$ \$ \$ - \$ \$ \$ \$ - \$ \$ \$ \$ - \$ \$ \$ \$ - \$ \$ \$ \$ - \$ \$ \$ \$ - \$ \$ \$ \$ - \$ \$ \$ \$ - \$ \$ \$ \$ - \$ \$ \$ \$ \$ - \$ \$ \$ \$ - \$ \$ \$ \$ - \$ \$ \$ \$ - \$ \$ \$ \$ \$ - \$ \$ \$ \$ \$ - \$ \$ \$ \$ \$ - \$ \$ \$ \$ \$ - \$ \$ \$ \$ \$ - \$ \$ \$ \$ \$ - \$ \$ \$ \$ \$ - \$ \$ \$ \$ \$ \$ - \$ \$ \$ \$ \$ - \$ \$ \$ \$ \$ \$ - \$ \$ \$ \$ \$ - \$ \$ \$ \$ \$ \$ - \$ \$ \$ \$ \$ \$ - \$ \$ \$ \$ \$ - \$ \$ \$ \$ \$ \$ - \$ \$ \$ \$ \$ \$ - \$ \$ \$ \$ \$ \$ - \$ \$ \$ \$ \$ - \$ \$ \$ \$ \$ \$ - \$ \$ \$ \$ \$ \$ - \$ \$ \$ \$ \$ \$ - \$ \$ \$ \$ \$ \$ - \$ \$ \$ \$ \$ \$ - \$ \$ \$ \$ \$ \$ \$ - \$ \$ \$ \$ \$ \$ \$ - \$ \$ \$ \$ \$ \$ \$ - \$ \$ \$ \$ \$ \$ - \$ \$ \$ \$ \$ \$ \$ - \$ \$ \$ \$ \$ \$ \$ \$ - \$	\$ \$ \$ \$ \$	TOTAL 767,439 22,570 - 790,009	0.00% \$ 0.00% \$ 24.52% 0.72% 0.00%	-
Treasurer, City	PUBLIC WORKS SSE PROFESSIONAL SERVICES-FOR-PROFIT \$ MIS ORDER PURCHASES \$ SMALL ORDER PURCHASES \$ TOTAL \$ TOTAL PERCENTAGE FY16 ACTUAL	382,189 7,522 - 3 89,711	\$ \$ \$	385,250 15,048 - 400,298	\$ - \$ - \$ \$ - \$ \$ \$ \$ - \$ \$ \$ \$ - \$ \$ \$ \$ - \$ \$ \$ \$ - \$ \$ \$ \$ - \$ \$ \$ \$ - \$ \$ \$ \$ - \$ \$ \$ \$ - \$ \$ \$ \$ \$ - \$ \$ \$ \$ - \$ \$ \$ \$ - \$ \$ \$ \$ - \$ \$ \$ \$ \$ - \$ \$ \$ \$ \$ - \$ \$ \$ \$ \$ - \$ \$ \$ \$ \$ - \$ \$ \$ \$ \$ - \$ \$ \$ \$ \$ - \$ \$ \$ \$ \$ - \$ \$ \$ \$ \$ \$ - \$ \$ \$ \$ \$ - \$ \$ \$ \$ \$ \$ - \$ \$ \$ \$ \$ \$ - \$ \$ \$ \$ \$ \$ - \$ \$ \$ \$ \$ - \$ \$ \$ \$ \$ \$ - \$ \$ \$ \$ \$ \$ - \$ \$ \$ \$ \$ \$ - \$ \$ \$ \$ \$ \$ - \$ \$ \$ \$ \$ - \$ \$ \$ \$ \$ \$ - \$ \$ \$ \$ \$ \$ - \$ \$ \$ \$ \$ \$ - \$ \$ \$ \$ \$ \$ \$ - \$ \$ \$ \$ \$ \$ - \$ \$ \$ \$ \$ \$ - \$ \$ \$ \$ \$ \$ \$ - \$ \$ \$ \$ \$ \$ \$ - \$ \$ \$ \$ \$ \$ \$ - \$ \$ \$ \$ \$ \$ \$ \$ - \$ \$ \$ \$ \$ \$ \$ \$ - \$	\$ \$ \$ \$	TOTAL 767,439 22,570 - 790,009	0.00% \$ 0.00% \$ 24.52% 0.72% 0.00%	
Treasurer, City	PUBLIC WORKS SSE PROFESSIONAL SERVICES-FOR-PROFIT \$ MIS ORDER PURCHASE \$ SMALL ORDER PURCHASES \$ TOTAL \$ TOTAL PERCENTAGE	382,189 7,522 - 3 89,711 12.45%	\$ \$ \$	385,250 15,048 - 400,298 12.79 %	\$ - \$ - \$ \$ - \$ \$ - \$ \$ \$ - \$ \$ \$ - \$ \$ \$ - \$ \$ \$ - \$ \$ \$ - \$ \$ \$ - \$ \$ \$ - \$ \$ \$ - \$ \$ \$ - \$ \$ \$ - \$ \$ \$ \$ - \$ \$ \$ - \$ \$ \$ \$ \$ - \$ \$ \$ \$ - \$ \$ \$ \$ - \$ \$ \$ \$ - \$ \$ \$ \$ - \$ \$ \$ \$ - \$ \$ \$ \$ - \$ \$ \$ \$ - \$ \$ \$ \$ - \$ \$ \$ \$ - \$ \$ \$ \$ - \$ \$ \$ \$ - \$ \$ \$ \$ - \$ \$ \$ \$ - \$ \$ \$ \$ - \$ \$ \$ \$ - \$ \$ \$ \$ - \$ \$ \$ \$ - \$ \$ \$ \$ - \$ \$ \$ \$ \$ - \$ \$ \$ \$ - \$ \$ \$ \$ - \$ \$ \$ \$ - \$ \$ \$ \$ \$ - \$ \$ \$ \$ \$ - \$ \$ \$ \$ \$ - \$ \$ \$ \$ \$ - \$ \$ \$ \$ \$ - \$ \$ \$ \$ \$ - \$ \$ \$ \$ \$ - \$ \$ \$ \$ \$ \$ - \$ \$ \$ \$ \$ - \$ \$ \$ \$ \$ \$ - \$ \$ \$ \$ \$ - \$ \$ \$ \$ \$ \$ - \$ \$ \$ \$ \$ \$ - \$ \$ \$ \$ \$ - \$ \$ \$ \$ \$ \$ - \$ \$ \$ \$ \$ \$ - \$ \$ \$ \$ \$ \$ - \$ \$ \$ \$ \$ - \$ \$ \$ \$ \$ \$ - \$ \$ \$ \$ \$ \$ - \$ \$ \$ \$ \$ \$ - \$ \$ \$ \$ \$ \$ - \$ \$ \$ \$ \$ \$ - \$ \$ \$ \$ \$ \$ \$ - \$ \$ \$ \$ \$ \$ \$ - \$ \$ \$ \$ \$ \$ \$ - \$ \$ \$ \$ \$ \$ - \$ \$ \$ \$ \$ \$ \$ - \$ \$ \$ \$ \$ \$ \$ \$ - \$	\$ \$ \$ \$	TOTAL 767,439 22,570 - 790,009	0.00% \$ 0.00% \$ 24.52% 0.72% 0.00%	
Treasurer, City	PUBLIC WORKS SSE PROFESSIONAL SERVICES-FOR-PROFIT \$ MIS ORDER PURCHASES \$ SMALL ORDER PURCHASES \$ TOTAL \$ TOTAL PERCENTAGE FY16 ACTUAL	382,189 7,522 - 3 89,711 12.45%	\$ \$ \$	385,250 15,048 - 400,298 12.79 %	\$ - \$ - \$ \$ - \$ \$ \$ \$ - \$ \$ \$ \$ - \$ \$ \$ \$ - \$ \$ \$ \$ - \$ \$ \$ \$ - \$ \$ \$ \$ - \$ \$ \$ \$ - \$ \$ \$ \$ - \$ \$ \$ \$ \$ - \$ \$ \$ \$ - \$ \$ \$ \$ - \$ \$ \$ \$ - \$ \$ \$ \$ \$ - \$ \$ \$ \$ \$ - \$ \$ \$ \$ \$ - \$ \$ \$ \$ \$ - \$ \$ \$ \$ \$ - \$ \$ \$ \$ \$ - \$ \$ \$ \$ \$ - \$ \$ \$ \$ \$ \$ - \$ \$ \$ \$ \$ - \$ \$ \$ \$ \$ \$ - \$ \$ \$ \$ \$ \$ - \$ \$ \$ \$ \$ \$ - \$ \$ \$ \$ \$ - \$ \$ \$ \$ \$ \$ - \$ \$ \$ \$ \$ \$ - \$ \$ \$ \$ \$ \$ - \$ \$ \$ \$ \$ \$ - \$ \$ \$ \$ \$ - \$ \$ \$ \$ \$ \$ - \$ \$ \$ \$ \$ \$ - \$ \$ \$ \$ \$ \$ - \$ \$ \$ \$ \$ \$ \$ - \$ \$ \$ \$ \$ \$ - \$ \$ \$ \$ \$ \$ - \$ \$ \$ \$ \$ \$ \$ - \$ \$ \$ \$ \$ \$ \$ - \$ \$ \$ \$ \$ \$ \$ - \$ \$ \$ \$ \$ \$ \$ \$ - \$ \$ \$ \$ \$ \$ \$ \$ - \$	\$ \$ \$ \$	TOTAL 767,439 22,570 - 790,009	0.00% \$ 0.00% \$ 24.52% 0.72% 0.00%	

Water Department	MBE		WBE		DSBE					
								TOTAL	PERCENTAGE	
PUBLIC WORKS	\$	33,832,907	\$	24,261,889	\$	-	\$	58,094,796	19.25% \$	149,477,843
SSE	\$	2,826,750	\$	2,619,950	\$	-	\$	5,446,700	1.81% \$	20,467,523
PROFESSIONAL SERVICES-FOR-PROFIT	\$	10,679,302	\$	8,934,946	\$	-	\$	19,614,248	6.50% \$	149,460,098
MIS ORDER PURCHASE	\$	64,000	\$	190,000	\$	-	\$	254,000	0.08% \$	254,000
SMALL ORDER PURCHASES	\$	5,221	\$	40,540			\$	45,761	0.02% \$	815,657
TOTAL	\$	47,408,181	\$	36,047,325	\$	-	\$	83,455,506	27.66% \$	320,475,122
TOTAL PERCENTAGE		15.71%	·	11.95%		0.00%		·		
FY16 ACTUAL		16.82%		12.43%		0.00%		30.00%		
FY17 GOAL								30.00%		
					M/W/DSBE	TOTAL	Ś	83,455,506		
						NTAL TOTAL	÷	301,721,990		
					DEFARTIVE	NIAL IOIAL	-	301,721,990		


(July 1, 2016 through June 30, 2017)

					CONTRACTS WHERE PID	C/PAID CONTROLS MBE	/WBE/DSBE						
ENTITY	CONTRACTOR	AMOUNT	MBE Vendor / %	MBE AMOUNT	WBE Vendor / %	WBE AMOUNT	DSBE Vendor / %	DSBE AMOUNT	DBE Vendor / %	DBE AMOUNT	NATURE OF PROCUREMENT	Description	Funding Source
PIDC	Business Association of West Parkside	\$16,540	100.00%	\$16,540							Uniquely Qualified	Maintenance of Industrial Park	Landbank
PIDC	Victor C Hackett III, Esq	\$14,400	100.00%	\$14,400							Uniquely Qualified	Staff vacancy & additional underwriting support	Operations
PIDC	Pennoni Associates	\$15,250									Uniquely Qualified	Design & Engineering	Landbank
PIDC/CC	Linda Davenport Associates	\$17,000			100.00%	\$17,000					Uniquely Qualified	Assistance FY2017 CDFI Fund	PIDC Community Capital
PAID	Econsult Solutions	\$28,000									Uniquely Qualified	Economic Impact Study	Navy Yard Tenant Operations
PIDC	A.D. Marble	\$19,405									Amendment	Historic Marker	Landbank-Arsenal
PIDC	Ground Reconsidered Inc	\$15,000	100.00%	\$15,000							Uniquely Qualified	Planning & Design Professional Services	Navy Yard Tenant Operations/Land bank
PIDC	CaVA Architects, LLC	\$47,500	100.00%	\$47,500							Uniquely Qualified	Building assessment	Navy Yard Tenant Operations
PIDC	Tony DePaul & Son	\$605,889	20.00%	\$121,178			#	\$102,395			Public Bid	34th St & Grays Ferry Ave. Streetscape	City Capital
FDC	KS Engineers P.C.	\$31,120	15.00%	\$4,668							Amendment	Geotechnical Data	Food Distribution Center
FDC	KS Engineers P.C.	\$8,425	80.00%	\$6,740	20.00%	\$1,685					Amendment	Stormwater	Food Distribution Center
PIDC	Pennoni Associates	\$33,500									Uniquely Qualified	Schematic Design Services	Landbank
PAID	Gessler Construction Co	\$280,000	12.00%	\$33,600	45.60%	\$127,680					Public Bid	Parking lot revisions and improvements	City Capital
PAID	BrightFields Inc	\$147,314			40.00%	\$58,926					Amendment	Tunnel oil contaminatin removal	Navy Yary Utility al Operations
PIDC	A.D. Marble	\$12,500									Uniquely Qualified	Historic Marker	Landbank-Arsenal
PIDC	Urban Engineers	\$261,174	Rodriguez Consulting 6.66%	\$17,394	Ferrick Construction 16.27%	\$42,493					Uniquely Qualified	PADEP Act 2 Environmental	ISR/EPA
PIDC	Anthony Palimore, AIA	\$36,500	100.00%	\$36,500							Uniquely Qualified	Project Management Services	Operations
PAID	Philadelphia Electrical Equipment Company	\$543,206									RFP Proposal	Metalclad 13kV Switchgear Equipment	Navy Yard Utility Operations
PIDC	BrightFields, Inc	\$40,000			57.00%	\$22,800					Uniquely Qualified	Soil Investigation Parcel	Landbank
PAID	Seravalli, Inc	\$2,559,700	GE.Frisco - Aviman, Recreation Resource, Nico, Tierra, Gessler, DCD, Earth Materials, Gracie, Desilvio 17.75%	\$454,347	GE.Frisco - Aviman, Recreation Resource, Nico, Tierra, Gessler, DCD, Earth Materials, Gracie, Desilvio 11.3%	\$289,246					Public Bld	Construction Services-Smith Playground	City Capital-Phila Water DeptUrban Roots - Make the World Better
PIDC	At Media	\$16,500			100.00%	\$16,500					N/A	Marketing/Branding Material	Navy Yard Tenant Operations
PIDC	Schelter and Associates	\$17,000									N/A	Planning and Design Review	Navy Yard Tenant Operations/ Landbank
PIDC	LevLane	\$35,000	Community Concepts 20%	\$7,000							N/A	Marketing/Branding Material	Navy Yard Tenant Operations
PIDC	Duffield Associates	\$100,000			Gaito Associates 43%	\$43,000					Public Bid	Environmental Engineering & Advisory services	EPA Revolving Loan/Grant Fund
PIDC	KS Engineers	\$22,000	100.00%	\$22,000							N/A	Surveying Services	Landbank
PIDC	Interface Studio	\$18,640									N/A	Market assessment	PIDC
PAID	PHS	\$96,438			Four Seasons Total Landscaping - 100%	\$96,438					N/A	Landscaping Services	TNY Tenant Funds
PAID	Four Seasons Total Landscaping	\$14,658			100.00%	\$14,658						Portering services	TNY Tenant Funds
PAID	Ian Smith Design Group	\$4,705	100.00%	\$4,704.76							N/A	Architect	TNY Tenant Funds
PAID	Colors, Painting & Finishing	\$10,950	100.00%	\$10,950.00							N/A	Painting	TNY Tenant Funds
PAID	Team Clean	\$1,571	-		100.00%	\$1,571					N/A	Cleaning Services	TNY Tenant Funds
PAID	Fine Cleaning Services	\$3,935			100.00%	\$3,935					N/A	Cleaning Services	TNY Tenant Funds
PAID	Allied Universal	\$10,784			Roman Security - 100%	\$10,784					N/A	Security	TNY Tenant Funds

					CONTRACTS WHERE PIDO	C/PAID CONTROLS MBE	WBE/DSBE						
ENTITY	CONTRACTOR	AMOUNT	MBE Vendor / %	MBE AMOUNT	WBE Vendor / %	WBE AMOUNT	DSBE Vendor / %	DSBE AMOUNT	DBE Vendor / %	DBE AMOUNT	NATURE OF PROCUREMENT	Description	Funding Source
PAID	Allied Universal	\$12,000	Greenlee Security - 100%	\$12,000.00							N/A	Security	TNY Tenant Funds
PAID	Mariam Singer	\$5,725			100.00%	\$5,725					N/A	Mural Arts	TNY Tenant Funds
PAID	AKRF	\$15,200	7.00%	\$1,064							N/A	Stormwater Management	TNY Tenant Funds
	PIDC/PAID Controlled Totals	\$5,117,529	16.13%	\$825,585	14.70%	\$752,441	2.00%	\$102,395	0.00%	\$0	PIDC/PAID%	32.84%	
DUD	by the action of the control of the	\$4.000.500	ı		CONTRACTS WHERE MBE/W	BE/DSBE CONTROLLE	BY OTHERS			ı	hi i a mi		505
	Philadelphia Gas Works (PGW) C. Abbonizio Contractors	\$1,326,532 \$11,103,725			Abbonzio Transfer 2.25% AKM Construction 0.89% Cocco Contracting 3.49% Harper & Young Construction 1.61%	\$892,739					Uniquely Qualified Public Bid		ECF Federal/Commonwe alth of PA/City Capital/ Navy Yard Utility Operations
	Others Controlled Totals	\$12,430,257	0.00%	\$0	7.18%	\$892,739	0.00%	\$0	0.00%	\$0	OTHER%	7.18%	
	Grand Total All	\$17,547,786	4.70%	\$825,585	9.38%	\$1,645,180	0.58%	\$102,395	0.00%	\$0	TOTAL ALL%	14.66%	

PAGE 89

	Tot	tal Amount	MB	E Amount	MBE %	WB	E Amount	WBE %	DSBE Amount		OSBE %	Total	Participation	Total %
Public Works	\$	21,213,381	\$	1,670,069	7.87%	\$	1,249,061	5.89%		0	0.00%	\$	2,919,130	13.76%
Grand Total	\$	21,213,381	\$	1,670,069	7.87%	\$	1,249,061	5.89%		0	0.00%	\$	2,919,130	13.76%



#	PROJECT NAME	BUDGET*	EOP STATUS	M/WBE	MBE ACTUAL	WBE ACTUAL	M/WBE	M/WBE
<u> </u>	WILLIAM CRAMP COMODIVARD MEROVEMENT DROJECT	Ć0 45	A CTIVE	GOAL	40.00%	0.000/	ACTUAL	VARIIANCE
1	WILLIAM CRAMP SCHOOLYARD IMPROVEMENT PROJECT	\$0.45	ACTIVE	0.00%	18.00%	9.00%	27.00%	27.00%
2	FOUNDERS 6 ANATOMIC PATHOLOGY	\$6.39	ACTIVE	25.00%	35.50%	3.42%	38.92%	13.92%
3	WILLIAM PENN DEMOLITION & PRACTICE FIELD	\$11.18	ACTIVE	30.00%	23.89%	17.28%	41.17%	11.17%
4	RICHARDS RENOVATIONS	\$6.90	ACTIVE	25.00%	16.16%	20.00%	36.16%	11.16%
5	WILLIAM DICK ELEMENTARY SCHOOL	\$0.67	ACTIVE	25.00%	15.00%	18.00%	33.00%	8.00%
6	SILVERSTEIN/STEMMLER CHILLED WATER UPGRADE	\$14.87	ACTIVE	25.00%	23.82%	8.39%	32.21%	7.21%
7	MODULE 7	\$34.66	ACTIVE	25.00%	23.21%	8.41%	31.62%	6.62%
8	NEUROBEHAVIORAL SCIENCES BUILDING	\$42.45	ACTIVE	25.00%	20.23%	9.76%	29.99%	4.99%
9	LOVE PARK PARKING GARAGE	\$19.70	ACTIVE	32.00%	NO DATA	NO DATA	36.02%	4.02%
10	COMCAST TOWER TWO	\$1,200.00	ACTIVE	32.00%	10.91%	24.47%	35.38%	3.38%
11	SOUTH PAVILION EXPANSION	\$136.89	ACTIVE	25.00%	18.39%	8.83%	27.22%	2.22%
12	WEXFORD SCIENCE AND TECHNOLOGY - UNIVERSITY CITY HIGH SCHOOL	\$1,200.00	ACTIVE	35.00%	27.00%	10.00%	37.00%	2.00%
13	P.H. WEST END SERVICE BUILDING	\$9.72	ACTIVE	25.00%	18.63%	6.62%	25.25%	0.25%
14	THE MUSEUM OF THE AMERICAN REVOLUTION	\$48.59	ACTIVE	25.00%	13.20%	11.96%	25.16%	0.16%
15	PERRY WORLD HOUSE	\$10.00	ACTIVE	25.00%	23.00%	2.00%	25.00%	0.00%
16	PPMC ADVANCED CARE HOSPITAL PAVILION	\$68.63	ACTIVE	25.00%	15.23%	8.36%	23.59%	-1.41%
17	PCAM SOUTH TOWER	\$65.26	ACTIVE	25.00%	13.54%	8.80%	22.34%	-2.66%
18	PPMC SPECIALTY CARE FIT-OUT	\$19.55	ACTIVE	25.00%	15.86%	5.74%	21.60%	-3.40%
19	1601 VINE TOWER AND MEETING HOUSE	\$83.48	ACTIVE	25.00%	12.53%	8.00%	20.53%	-4.47%
20	FMC TOWER	\$372.97	ACTIVE	33.00%	13.52%	14.37%	27.89%	-5.11%
21	ALOFT HOTEL	\$28.67	ACTIVE	30.00%	16.32%	6.65%	22.97%	-7.03%
22	FASHION OUTLETS OF PHILADELPHIA	\$100.00	ACTIVE	30.00%	1.72%	20.18%	21.90%	-8.10%
23	BREWERY TOWN		ACTIVE	35.00%	23.00%	0.00%	23.00%	-12.00%
24	NEW COLLEGE HOUSE	\$85.26	ACTIVE	25.00%	6.07%	5.12%	11.19%	-13.81%
25	NEW LIBRARY PROJECT	\$30.60	ACTIVE	30.00%	3.51%	11.70%	15.21%	-14.79%
26	EAST MARKET ST.	\$120.00	ACTIVE	30.00%	12.00%	3.00%	15.00%	-15.00%
27	LOVE PARK PLAZA	\$2.15	ACTIVE	32.00%	3.26%	11.62%	14.88%	-17.12%
28	THE STUDY AT UNIVERSITY CITY	\$17.01	ACTIVE	30.00%	4.00%	8.00%	12.00%	-18.00%
29	VERIZON	\$672.37	ACTIVE	30.00%	0.01%	5.47%	5.48%	-24.52%
30	W/ELEMENT PHILADELPHIA HOTELS	\$163.01	ACTIVE	35.00%	8.60%	1.40%	10.00%	-25.00%
31	ART MUSEUM CORE PROJECT	\$200.00	ACTIVE	30.00%	0.45%	1.62%	2.07%	-27.93%
32	STUDENT HEALTH AND WELLNESS CENTER	\$17.91	ACTIVE	30.00%	0.01%	0.19%	0.20%	-29.80%
33	MT. SINAI TOWNHOUSES	\$25.00	ACTIVE	30.00%	0.00%	0.00%	0.00%	-30.00%
34	BENJAMIN FRANKLIN PARKWAY IMPROVEMENTS	\$17.00	ACTIVE	20.00%	NO DATA	NO DATA	NO DATA	NO DATA
35	SISTER CITIES	\$1.70	CLOSED	23.00%	26.00%	49.00%	75.00%	52.00%
36	PHILADELPHIA BIOSOLIDS SERVICES	\$21.75	CLOSED	30.20%	50.00%	10.00%	60.00%	29.80%
37	1919 MARKET (NO EOP ON FILE)	\$90.00	CLOSED	0.00%	16.00%	13.00%	29.00%	29.00%
38	CHEM 73	\$5.84	CLOSED	25.00%	29.41%	17.56%	46.97%	21.97%
39	LINCOLN FINANCIAL FIELD	\$49.15	CLOSED	28.00%	25.85%	20.45%	46.30%	18.30%

#	PROJECT NAME	BUDGET*	EOP STATUS	M/WBE GOAL	MBE ACTUAL	WBE ACTUAL	M/WBE ACTUAL	M/WBE VARIIANCE
40	ST. JOSEPH'S UNIVERSITY	\$25.30	CLOSED	35.00%	13.00%	39.00%	52.00%	17.00%
41	STEINBERG HALL/DIETRICH HALL	\$15.90	CLOSED	25.00%	23.56%	18.17%	41.73%	16.73%
42	P.H. LAB RENOVATION	\$5.06	CLOSED	25.00%	11.50%	28.20%	39.70%	14.70%
43	XFINITY LIVE!	\$18.50	CLOSED	35.00%	33.00%	14.00%	47.00%	12.00%
44	PENN ARCH BUILDING RENOVATION	\$13.65	CLOSED	25.00%	8.78%	27.53%	36.31%	11.31%
45	MAYER RESIDENCE HALL	\$6.32	CLOSED	25.00%	12.73%	23.09%	35.82%	10.82%
46	GREGORY COLLEGE HOUSE RENOVATION	\$6.43	CLOSED	25.00%	21.80%	12.75%	34.55%	9.55%
47	CHOP BUERGER CENTER	\$337.80	CLOSED	35.00%	25.79%	18.40%	44.19%	9.19%
48	MORMON TEMPLE	\$84.90	CLOSED	25.00%	16.67%	17.28%	33.95%	8.95%
49	EVO CIRA CENTER SOUTH	\$90.21	CLOSED	33.00%	18.00%	23.00%	41.00%	8.00%
50	BARNES FOUNDATION	\$150.00	CLOSED	30.00%	28.50%	8.30%	36.80%	6.80%
51	HUTCHINSON INFILL PROJECT	\$13.53	CLOSED	25.00%	14.68%	16.70%	31.38%	6.38%
52	MITCHELL & HILARIE MORGAN HALL	\$154.70	CLOSED	35.00%	28.00%	13.00%	41.00%	6.00%
53	TECH FREIRE CHARTER SCHOOL	\$7.29	CLOSED	30.00%	6.60%	28.60%	35.20%	5.20%
54	PENN SINGH NANOTECH CENTER	\$22.27	CLOSED	25.00%	6.33%	23.62%	29.95%	4.95%
55	HEALTH SCIENCE CAMPUS REPLACEMENT PARKING GARAGE	\$12.75	CLOSED	35.00%	12.59%	25.98%	38.57%	3.57%
56	HANK GATHERS RECREATION CENTER (2501 W. DIAMOND ST)	\$0.38	CLOSED	15.00%	0.00%	17.97%	17.97%	2.97%
57	SHOEMAKER GREEN	\$5.49	CLOSED	25.00%	23.32%	3.65%	26.97%	1.97%
58	COLUMBIA FIELD - ST JOSEPH'S PREP	\$2.00	CLOSED	25.00%	13.70%	12.70%	26.40%	1.40%
59	LANCASTER AVE (34TH & LANCASTER)	\$86.70	CLOSED	27.00%	18.00%	10.00%	28.00%	1.00%
60	PHILADELPHIA ZOO INTERMODAL TRANSPORTATION/STREETSCAPE (ZOO CAPITAL PROJECTS)	\$18.90	CLOSED	33.00%	20.00%	13.00%	33.00%	0.00%
61	WASHINGTON SQUARE PROJECT	\$12.79	CLOSED	25.00%	12.85%	11.69%	24.54%	-0.46%
62	P.H. PRESTON	\$6.72	CLOSED	25.00%	0.42%	23.97%	24.39%	-0.61%
63	SILVERSTEIN 4 OPERATING ROOM	\$14.87	CLOSED	25.00%	13.22%	10.89%	24.11%	-0.89%
64	UNVERSITY SCIENCE BUILDING (SERC)	\$91.60	CLOSED	35.00%	19.39%	13.89%	33.28%	-1.72%
	CONVENTION CENTER PARKING FACILITY	\$18.00	CLOSED	28.00%	16.80%	8.40%	25.20%	-2.80%
	DREXEL LEBOW BUSINESS SCHOOL	\$70.30	CLOSED	30.00%	17.00%	10.00%	27.00%	-3.00%
67	SMILOW TRANSLATIONAL CENTER (TRC)	\$243.93	CLOSED	25.00%	17.30%	3.40%	20.70%	-4.30%
68	ART HANDLING	\$32.08	CLOSED	30.00%	17.39%	7.90%	25.29%	-4.71%
	DILWORTH PLAZA	\$46.12	CLOSED	30.00%	21.03%	4.09%	25.12%	-4.88%
_	CHESTNUT STREET HOUSING	\$97.60	CLOSED	30.00%	13.00%	11.00%	24.00%	-6.00%
71	MANN CENTER FOR THE PERFORMING ARTS	\$1.10	CLOSED	39.00%	32.00%	0.00%	32.00%	-7.00%
72	CAMPUS INN (HOMEWOOD SUITES)	\$50.00	CLOSED	37.00%	29.23%	0.19%	29.42%	-7.58%
73	MIXED USE PARKING GARAGE 11TH & MONTGOMERY	\$17.90	CLOSED	35.00%	6.84%	19.93%	26.77%	-8.23%
74	SUGARHOUSE CASINO	\$60.00	CLOSED	35.00%	17.00%	9.00%	26.00%	-9.00%
75	3600 CIVIC CENTER BLVD GARAGE	\$34.80	CLOSED	25.00%	7.65%	8.21%	15.86%	-9.14%
	DIETZ & WATSON	\$50.00	CLOSED	22.00%	3.00%	3.00%	6.00%	-16.00%
77	RODIN SQUARE PROJECT	\$84.94	CLOSED	25.00%	1.00%	3.50%	4.50%	-20.50%
78	PAFA MASTER PLAN PHASE 1	\$2.00	CLOSED	10.00%	0.00%	0.00%	NO DATA	NO DATA

#	PROJECT NAME	BUDGET*	EOP STATUS	M/WBE GOAL	MBE ACTUAL	WBE ACTUAL	M/WBE ACTUAL	M/WBE VARIIANCE
79	PAFA 5TH FLOOR FIT OUT	\$4.00	CLOSED	30.00%	NO DATA	NO DATA	NO DATA	NO DATA
80	UNIVERSITY CROSSINGS ADA RAMP	\$0.75	CLOSED	30.00%	NO DATA	NO DATA	NO DATA	NO DATA
81	MOTOROLA INCORPORATED	\$34.50	CLOSED	NO DATA	NO DATA	NO DATA	NO DATA	NO DATA
82	RAVDIN 3 STEM CELL	\$7.80	CLOSED	25.00%	NO DATA	NO DATA	NO DATA	NO DATA
83	FAMILY HEALTH CENTER	\$42.50	CLOSED	25.00%	NO DATA	NO DATA	NO DATA	NO DATA
84	DELAWARE VALLEY INTELLIGENCE CENTER	\$20.00	CLOSED	35.00%	0.00%	0.00%	NO DATA	NO DATA
	SCHUYLKILL RIVER DEVELOPMENT CORP.	\$5.10	CLOSED	15.00%	NO DATA	NO DATA	NO DATA	NO DATA
86	THE GRANARY PROJECT	\$40.00	CLOSED	30.00%	NO DATA	NO DATA	NO DATA	NO DATA
87	1400 SPRING GARDEN STREET	\$20.00	CLOSED	25.00%	NO DATA	NO DATA	NO DATA	NO DATA
88	CHELTEN PLAZA DEVELOPMENT	\$10.00	CLOSED	30.00%	NO DATA	NO DATA	NO DATA	NO DATA
89	LENFEST PLAZA	\$1.50	CLOSED	NO DATA	NO DATA	NO DATA	NO DATA	NO DATA
90	PARKWEST TOWN CENTER	\$50.00	CLOSED	NO DATA	NO DATA	NO DATA	NO DATA	NO DATA
91	RACE STREET PIER (DRWC)	\$5.60	CLOSED	NO DATA	11.00%	25.40%	36.40%	NO DATA
92	PERELMAN CENTER FOR POLITICAL SCIENCE AND ECONOMICS	\$50.00	CLOSED	30.00%	NO DATA	NO DATA	NO DATA	NO DATA
93	1801 VINE ST FAMILY COURT BUILDING	\$55.00	PLANNING	30.00%	NO DATA	NO DATA	NO DATA	NO DATA
94	PLAZA ALLEGHENY	\$16.00	PLANNING	0.00%	NO DATA	NO DATA	NO DATA	NO DATA
95	537 N. 3RD ST.		PLANNING	30.00%	NO DATA	NO DATA	NO DATA	NO DATA
96	RIVER WALK	\$375.00	PLANNING	25.00%	NO DATA	NO DATA	NO DATA	NO DATA
97	SCIENERGY/BLUE HILL	\$6.60	PLANNING	20.00%	NO DATA	NO DATA	NO DATA	NO DATA
98	CHANCELLOR HOTEL		PLANNING	30.00%	NO DATA	NO DATA	NO DATA	NO DATA
99	40TH STREET TROLLEY PORTAL PROJECT		PLANNING	30.00%	NO DATA	NO DATA	NO DATA	NO DATA
100	THE ROYAL	\$12.60	PLANNING	30.00%	NO DATA	NO DATA	NO DATA	NO DATA
101	TEMPORARY PEDESTRIAN BRIDGE		PLANNING	30.00%	NO DATA	NO DATA	NO DATA	NO DATA
102	UNIFIED CALL CENTER	\$30.00	PLANNING	30.00%	NO DATA	NO DATA	NO DATA	NO DATA
103	THE JOSE MANUEL COLLAZO PARK RENOVATIONS	\$0.79	PLANNING	0.00%	NO DATA	NO DATA	NO DATA	NO DATA
	WEST PHILADELPHIA HIGH SCHOOL	\$42.00	PLANNING	30.00%	NO DATA	NO DATA	NO DATA	NO DATA
	9TH & WASHINGTON	\$50.00	PLANNING	30.00%	NO DATA	NO DATA	NO DATA	NO DATA
	SHARON BAPTIST SENIOR RESIDENCE	\$14.18	PLANNING	30.00%	NO DATA	NO DATA	NO DATA	NO DATA
	STADIUM CASINO PHILADELPHIA	\$265.00	PLANNING	58.00%	NO DATA	NO DATA	NO DATA	NO DATA
	PHILLY CAM	\$0.40	PLANNING	30.00%	NO DATA	NO DATA	NO DATA	NO DATA
	LINCOLN SQUARE	\$125.00	PLANNING	0.00%	0.00%	0.00%	NO DATA	NO DATA
	BELMONT HOSPITAL REDEVELOPMENT		PLANNING	30.00%	NO DATA	NO DATA	NO DATA	NO DATA
	2501 WASHINGTON AVE.	\$18.00	PLANNING	30.00%	NO DATA	NO DATA	NO DATA	NO DATA
	LASALLE RESIDENCE HALL	\$120.00	PLANNING	0.00%	NO DATA	NO DATA	NO DATA	NO DATA
	CCP BIOLOGY LAB	\$4.70	PLANNING	35.00%	NO DATA	NO DATA	NO DATA	NO DATA
	440 N. 15th St.	\$75.00	PLANNING	0.00%	NO DATA	NO DATA	NO DATA	NO DATA
	PENN MEDICINE PAVILION		PLANNING		NO DATA	NO DATA	NO DATA	NO DATA
	1300 FAIRMOUNT		PLANNING	a= aas:	NO DATA	NO DATA	NO DATA	NO DATA
117	SCHUYLKILL YARDS (DREXEL SQUARE	\$9.80	PLANNING	35.00%	NO DATA	NO DATA	NO DATA	NO DATA

#	PROJECT NAME	BUDGET*	EOP STATUS	M/WBE	MRE ACTUAL	WBE ACTUAL	M/WBE	M/WBE
π	T ROJECT NAME	DODGET	LOI STATOS	GOAL	MDL ACTUAL	WDL ACTUAL	ACTUAL	VARIIANCE
118	19th & WALNUT	\$163.50	PLANNING	35.00%	NO DATA	NO DATA	NO DATA	NO DATA
119	1801 LIACOURAS WALK	\$29.20	PLANNING	35.00%	NO DATA	NO DATA	NO DATA	NO DATA
120	BALLPARK SERVICES BUILDING	\$6.65	PLANNING	35.00%	NO DATA	NO DATA	NO DATA	NO DATA
121	8306-10 STATE RD.	\$0.25	PLANNING	35.00%	NO DATA	NO DATA	NO DATA	NO DATA
122	LIBERTY ON THE RIVER	\$1,400.00	PLANNING	35.00%	NO DATA	NO DATA	NO DATA	NO DATA
123	ADCO - MM GIRARD27	\$18.00	CANCELLED	35.00%	NO DATA	NO DATA	NO DATA	NO DATA
124	1200 CHESTNUT STREET	\$3.00	CANCELLED	32.00%	NO DATA	NO DATA	NO DATA	NO DATA
125	BLUE HORIZON	\$20.00	CANCELLED	25.00%	NO DATA	NO DATA	NO DATA	NO DATA
126	BROAD & WASHINGTON		CANCELLED	NO DATA	NO DATA	NO DATA	NO DATA	NO DATA
127	ISLAND AVENUE MARRIOTT	\$20.00	CANCELLED	24.00%	NO DATA	NO DATA	NO DATA	NO DATA
128	ONE FRANKLIN SQUARE 401 RACE STREET	\$40.00	CANCELLED	35.00%	NO DATA	NO DATA	NO DATA	NO DATA
129	TEMPLE UNIVERSITY JEANES HOSPITAL PARKING GARAGE		CANCELLED	25.00%	NO DATA	NO DATA	NO DATA	NO DATA
130	WOMEN AGAINST ABUSE		CANCELLED	25.00%	NO DATA	NO DATA	NO DATA	NO DATA

#	PROJECT NAME	COST (\$ MILLION)	STATUS	M/WBE COMMITTED	M/WBE ACTUAL	M/WBE
1	3000 BLOCK OF STILES & CABOT ST	\$0.90	ACTIVE	25%	62%	37%
2	1122-30 HALL STREET	\$0.59	ACTIVE	0%	31%	31%
3	LIBERTY 13	\$2.70	ACTIVE	0%	27%	27%
4	PEC- 4030 HAVERFORD AVE	\$0.36	ACTIVE	25%	43%	18%
5	WESGOLD LP-5100-22 MERION AVENUE	\$0.93	ACTIVE	30%	46%	16%
6	FAIRMOUNT GARDENS	\$16.00	ACTIVE	25 %	35%	10%
7	WALNUT STREET TOWER	\$34.00	ACTIVE	0%	9 %	9 %
8	WEBSTER INVESTMENTS, -760 & 764 S.16TH ST.	\$0.24	ACTIVE	25 %	28%	3%
9	FLATS AT GIRARD POINTE	\$0.56	ACTIVE	0%	2%	2%
10	1639 TITAN ST	\$0.22	ACTIVE	25 %	25%	0%
11	1800 BLOCK OF NO. 16TH ST./ MAZE GROUP	NO DATA	ACTIVE	0%	0%	0%
12	HAS MIXED USE DEVELOPMENT	NO DATA	ACTIVE	0%	0%	0%
13	MERRICK BUILDING-5301 RIDGE AVENUE	\$4.00	ACTIVE	29 %	27%	-2%
14	LIBERTY RESOURCES-4800 DISSTON ST.	\$1.20	ACTIVE	25 %	22%	-3%
15	WELCH ROAD HCAP CONVERSION	\$0.32	ACTIVE	25 %	19 %	-6%
16	HABITAT FOR HUMANITY/NPCB- GRATZ/WILTS ST.	\$0.50	ACTIVE	25 %	17%	-8%
17	7837 TEMPLE ROAD	\$0.12	ACTIVE	18%	9 %	-9%
18	CARPENTER SQUARE, LP- 17TH & CARPENTER	\$6.38	ACTIVE	25 %	15%	-10%
19	QUEEN AND MCKEAN IN-FILL	\$0.66	ACTIVE	25 %	12%	-13%
20	GERMANTOWN AVENUE MIXED USE PROJECTS	\$0.59	ACTIVE	25 %	7 %	-18%
21	5935 KEMBLE AVENUE	\$0.23	ACTIVE	25 %	5%	-20%
22	CASA FARNESE PHASE II	\$0.55	CLOSED	0%	90%	90%
23	MY PLACE GERMANTOWN	\$1.40	CLOSED	0%	50%	50%
24	3902 SPRING GARDEN	\$0.56	CLOSED	0%	38%	38%
25	1815-19 THOMPSON STREET APARTMENTS	\$1.06	CLOSED	0%	38%	38%
26	LEHIGH PARK II	\$1.25	CLOSED	0%	36%	36%
27	HANCOCK MANOR	\$8.40	CLOSED	0%	35%	35%
28	PATRIOT HOUSE	\$2.40	CLOSED	0%	34%	34%
29	1858 NORTH 16TH STREET	\$0.30	CLOSED	0%	32%	32%
30	ST. JOHN THE EVANGELIST	\$11.58	CLOSED	0%	32%	32%
31	OSUN VILLAGE	\$3.56	CLOSED	0%	32%	32%

#	PROJECT NAME	COST (\$ MILLION)	STATUS	M/WBE COMMITTED	M/WBE ACTUAL	M/WBE
32	WPRE III	\$8.40	CLOSED	0%	30%	30%
33	LAWRENCE COURT I	\$13.26	CLOSED	0%	30%	30%
34	6603 TACKAWANA STREET	\$0.16	CLOSED	17%	45%	28%
35	728 S. HICKS STREET	NO DATA	CLOSED	0%	27%	27%
36	IVY RESIDENCE II SENIOR APARTMENTS	\$8.51	CLOSED	0%	27%	27%
37	DIAMOND STREET III	\$9.30	CLOSED	0%	27%	27%
38	CECIL B. MOORE III	\$8.83	CLOSED	0%	27%	27%
39	728 SOUTH HICKS STREET	\$0.15	CLOSED	0%	27%	27%
40	728 S. HICKS STREET	NO DATA	CLOSED	0%	27%	27%
41	814 SOUTH 12TH ST	\$0.10	CLOSED	0%	26%	26%
42	814 SOUTH 12TH ST	\$0.10	CLOSED	0%	26%	26%
43	NICETOWN COURT I	\$10.32	CLOSED	0%	25%	25%
44	PASEO VERDE- 9TH & BERKS TOD LIHTC	\$30.00	CLOSED	0%	25%	25%
45	NICETOWN COURT I	\$10.32	CLOSED	0%	25%	25%
46	PASEO VERDE- 9TH & BERKS TOD LIHTC	\$30.00	CLOSED	0%	25%	25%
47	JUDSON STREET PARKING	\$0.11	CLOSED	0%	24%	24%
48	TEMPLE INTERNATIONAL APTS.	\$13.45	CLOSED	0%	24%	24%
49	1211 WEBSTER ST	\$0.10	CLOSED	0%	24%	24%
50	JUDSON STREET PARKING	\$0.11	CLOSED	0%	24%	24%
51	TEMPLE INTERNATIONAL APTS.	\$13.45	CLOSED	0%	24%	24%
52	1211 WEBSTER ST	\$0.10	CLOSED	0%	24%	24%
53	2200 LATONA STREET	\$0.23	CLOSED	47%	71%	24%
54	WPRE II	\$5.59	CLOSED	0%	23%	23%
55	1306 WEBSTER ST	\$0.10	CLOSED	0%	23%	23%
56	WPRE II	\$5.59	CLOSED	0%	23%	23%
57	1306 WEBSTER ST	\$0.10	CLOSED	0%	23%	23%
58	3101 GIRARD AVENUE	\$6.00	CLOSED	0%	23%	23%
59	3101 GIRARD AVENUE	\$6.00	CLOSED	0%	23%	23%
60	POINT BREEZE HOMEOWNERSHIP	\$2.90	CLOSED	0%	22%	22%
61	DIAMOND GREEN STUDENT HOUSING	\$15.40	CLOSED	0%	20%	20%
62	STAWBERRRY MANSION	\$9.34	CLOSED	0%	20%	20%

#	PROJECT NAME	COST (\$ MILLION)	STATUS	M/WBE COMMITTED	M/WBE ACTUAL	M/WBE
63	EVELYN SANDERS PHASE 2	\$6.82	CLOSED	0%	20%	20%
64	HOME 2 HILTON 12TH & ARCH	\$33.30	CLOSED	0%	20%	20%
65	DIAMOND GREEN STUDENT HOUSING	\$15.40	CLOSED	0%	20%	20%
66	STAWBERRRY MANSION	\$9.34	CLOSED	0%	20%	20%
67	EVELYN SANDERS PHASE 2	\$6.82	CLOSED	0%	20%	20%
68	HOME 2 HILTON 12TH & ARCH	\$33.30	CLOSED	0%	20%	20%
69	1343 PENNINGTON ROAD	\$0.19	CLOSED	27%	46%	19%
70	5015-19 BEAUMONT AVENUE	\$0.51	CLOSED	25%	44%	19%
71	SHAMROCK DEVELOPERS- 1322 VANKIRK STREET	\$0.12	CLOSED	0%	18%	18%
72	SHAMROCK DEVELOPERS- 1322 VANKIRK STREET	\$0.12	CLOSED	0%	18%	18%
73	MT. VERNON MANOR APARTMENTS	NO DATA	CLOSED	25 %	42%	17%
74	MT. VERNON MANOR APARTMENTS	NO DATA	CLOSED	25 %	42%	17%
75	PRESSER SENIOR APARTMENTS	\$8.17	CLOSED	0%	17%	17%
76	PRESSER SENIOR APARTMENTS	\$8.17	CLOSED	0%	17%	17%
77	1328 E. SHARPNACK	\$0.11	CLOSED	18%	35%	17%
78	4008 HAVERFORD AVE	\$0.23	CLOSED	0%	16%	16%
79	RITES OF PASSAGE	\$2.72	CLOSED	0%	16%	16%
80	4008 HAVERFORD AVE	\$0.23	CLOSED	0%	16%	16%
81	RITES OF PASSAGE	\$2.72	CLOSED	0%	16%	16%
82	7203 GUYER AVENUE	\$0.20	CLOSED	25%	40%	15%
83	FRANCISVILLE EAST	\$9.83	CLOSED	0%	15%	15%
84	FRANCISVILLE EAST	\$9.83	CLOSED	0%	15%	15%
85	CLUB JAGUAR	\$0.12	CLOSED	0%	13%	13%
86	CLUB JAGUAR	\$0.12	CLOSED	0%	13%	13%
87	NICETOWN COURT II- HOUSING PARTNERS, LP	\$10.80	CLOSED	25%	38%	13%
88	7766 WOODBINE AVENUE	\$0.18	CLOSED	24%	34%	10%
89	RENTAL PRESERVATION PROJECT	NO DATA	CLOSED	24%	32%	8%
90	RENTAL PRESERVATION PROJECT	NO DATA	CLOSED	24%	32%	8%
		\$12.20	CLOSED	22%	30%	8%
	3909 HAVERFORD STREET	\$0.87	CLOSED	25%	32%	7 %
93	FATTAH HOMES I	\$1.70	CLOSED	0%	7 %	7 %

#	PROJECT NAME	COST (\$ MILLION)	STATUS	M/WBE COMMITTED	M/WBE ACTUAL	M/WBE
94	FATTAH HOMES I	\$1.70	CLOSED	0%	7%	7%
95	SOUJOURNER HOUSE	\$2.20	CLOSED	25%	31%	6%
	RAISE OF HOPE, INC BELFIELD AVE. HOMES	\$0.12	CLOSED	0%	5%	5%
	RAISE OF HOPE, INC BELFIELD AVE. HOMES	\$0.12	CLOSED	0%	5%	5%
	VILLANUEVA TOWNHOUSE PRESERVATION DEVELOP.	\$14.15	CLOSED	25%	30%	5%
	5236 WEST BERKS SHAMROCK DEVELOPERS	\$0.14	CLOSED	18%	22%	4%
100	2607 SOUTH 73RD STREET	\$0.17	CLOSED	25%	27%	2%
101	HELP PHILADELPHIA HOMES	\$11.30	CLOSED	25%	27%	2%
102	6906 CEDAR PARK	\$0.15	CLOSED	25%	27%	2%
103	CRANE ARTS	\$0.08	CLOSED	0%	2%	2%
104	CRANE ARTS	\$0.08	CLOSED	0%	2%	2%
105	CLIVEDEN STREET APARTMENTS	\$10.75	CLOSED	20%	22%	2%
106	CLIVEDEN STREET APARTMENTS	\$10.75	CLOSED	20%	22%	2%
107	1322 VANKIRK STREET	\$0.19	CLOSED	18%	19%	1%
108	1605 SOUTH 19TH STREET	\$0.22	CLOSED	25%	26%	1%
109	JANNIE'S PLACE	\$6.30	CLOSED	37%	38%	1%
110	1605 SOUTH 19TH STREET	\$0.22	CLOSED	25%	26%	1%
111	JANNIE'S PLACE	\$6.30	CLOSED	37%	38%	1%
112	7815 FORREST AVENUE	\$0.19	CLOSED	27%	28%	1%
113	7815 FORREST AVENUE	\$0.19	CLOSED	27%	28%	1%
114	FATTAH HOMES II	\$1.10	CLOSED	0%	0%	0%
115	POWERHOUSE DEVELOPMENT, INC 4403 MARPLE ST.	\$0.11	CLOSED	0%	0%	0%
116	FATTAH HOMES II	\$1.10	CLOSED	0%	0%	0%
117	ROXBOROUGH REHABILITATION PROJECT	\$1.00	CLOSED	25%	25%	0%
118	ROXBOROUGH REHABILITATION PROJECT	\$1.00	CLOSED	25%	25%	0%
119	4200 STILES STREET II	\$0.10	CLOSED	62%	62%	0%
	4200 STILES STREET II	\$0.10	CLOSED	62%	62%	0%
		\$0.24	CLOSED	25%	25%	0%
	1838 MOORE STREET	\$0.24	CLOSED	25%	25%	0%
	FORGOTTEN BLOCKS III	\$1.00	CLOSED	31%	30%	-1%
124	FORGOTTEN BLOCKS III	\$1.00	CLOSED	31%	30%	-1%

#	PROJECT NAME	COST (\$ MILLION)	STATUS	M/WBE COMMITTED	M/WBE ACTUAL	M/WBE
125	1937 S. BOUVIER STREET	\$0.23	CLOSED	25%	24%	-1%
126	1937 S. BOUVIER STREET	\$0.23	CLOSED	25%	24%	-1%
127	SHAMROCK DEVELOPERS- 5923 CRYSTAL ST.	\$0.17	CLOSED	22%	21%	-1%
128	SHAMROCK DEVELOPERS- 5923 CRYSTAL ST.	\$0.17	CLOSED	22%	21%	-1%
129	WILLIAM WAY SENIOR RESIDENCE	\$19.65	CLOSED	25%	23%	-2%
130	WILLIAM WAY SENIOR RESIDENCE	\$19.65	CLOSED	25 %	23%	-2%
131	1543 SOUTH 20TH ST.	\$0.23	CLOSED	25 %	22%	-3%
132	1543 SOUTH 20TH ST.	\$0.23	CLOSED	25 %	22%	-3%
133	1922 MIFFLIN STREET	\$0.24	CLOSED	25 %	20%	-5%
134	1922 MIFFLIN STREET	\$0.24	CLOSED	25 %	20%	-5%
135	LYNCH ASSOCIATES, LLC- 946 BRIDGE ST.	\$0.16	CLOSED	25 %	20%	-5%
136	LYNCH ASSOCIATES, LLC- 946 BRIDGE ST.	\$0.16	CLOSED	25 %	20%	-5%
137	613 BENNER STREET	\$0.11	CLOSED	18%	13%	-5%
138	613 BENNER STREET	\$0.11	CLOSED	18%	13%	-5%
139	7165 GLENLOCH STREET	\$0.19	CLOSED	18%	12%	-6%
140	NUGENT SENIOR APARTMENT	\$17.00	CLOSED	25 %	19%	-6%
141	NUGENT SENIOR APARTMENT	\$17.00	CLOSED	25 %	19%	-6%
142	7164 JACKSON STREET	\$0.12	CLOSED	18%	12%	-6%
143	7164 JACKSON STREET	\$0.12	CLOSED	18%	12%	-6%
144	CHANDLER SUPPORTED INDEPENDENT LIVING	\$0.76	CLOSED	35%	28%	-7%
145	CHANDLER SUPPORTED INDEPENDENT LIVING	\$0.76	CLOSED	35%	28%	-7%
146	1911 PENFIELD STREET	\$0.19	CLOSED	25 %	18%	-7%
147	1911 PENFIELD STREET	\$0.19	CLOSED	25 %	18%	-7%
148	SHERIDAN STREET GREEN AFFORDABLE HOUSING	\$3.40	CLOSED	32%	25%	-7%
149	SHERIDAN STREET GREEN AFFORDABLE HOUSING	\$3.40	CLOSED	32%	25%	-7%
150	NORTH PHILADELPHIA COMPLETE BLOCKS (PHASE I)	\$0.15	CLOSED	25 %	18%	-7%
151	NORTH PHILADELPHIA COMPLETE BLOCKS (PHASE I)	\$0.15	CLOSED	25%	18%	-7%
152	STRAWBERRY MANSION HOMEOWNERSHIP	\$2.80	CLOSED	29 %	22%	-7%
153	STRAWBERRY MANSION HOMEOWNERSHIP	\$2.80	CLOSED	29 %	22%	-7%
	2110 WANAMAKER STREET	NO DATA	CLOSED	25%	16%	- 9 %
155	2110 WANAMAKER STREET	NO DATA	CLOSED	25%	16%	- 9 %

#	PROJECT NAME	COST (\$ MILLION)	STATUS	M/WBE COMMITTED	M/WBE ACTUAL	M/WBE
156	7813 BAYARD STREET	\$0.25	CLOSED	25%	15%	-10%
157	7813 BAYARD STREET	\$0.25	CLOSED	25%	15%	-10%
158	PILGRIM GARDENS SENIOR HOUSING	\$9.40	CLOSED	26%	16%	-10%
159	PILGRIM GARDENS SENIOR HOUSING	\$9.40	CLOSED	26%	16%	-10%
160	1833 ASHLEY STREET	\$0.20	CLOSED	25 %	12%	-13%
161	ST. MARON'S HALL	\$11.00	CLOSED	25 %	12%	-13%
162	1833 ASHLEY STREET	\$0.20	CLOSED	25 %	12%	-13%
163	ST. MARON'S HALL	\$11.00	CLOSED	25 %	12%	-13%
164	AET ENTERPRISES, LLC- 1828 DALLAS RD.	\$0.19	CLOSED	28%	15%	-13%
165	AET ENTERPRISES, LLC- 1828 DALLAS RD.	\$0.19	CLOSED	28%	15%	-13%
166	6240 NORTH 18TH STREET	\$0.19	CLOSED	24%	9 %	-15%
167	6240 NORTH 18TH STREET	\$0.19	CLOSED	24%	9 %	-15%
168	HABITAT FOR HUMANITY- 1815 N. GRATZ ST.	\$0.17	CLOSED	25%	8%	-17%
169	HABITAT FOR HUMANITY- 1815 N. GRATZ ST.	\$0.17	CLOSED	25%	8 %	-17%
170	7128 GLENLOCH STREET	\$0.20	CLOSED	26%	9 %	-17%
171	7128 GLENLOCH STREET	\$0.20	CLOSED	26%	9 %	-17%
	SARTAIN SCHOOL 3017-45 WEST OXFORD STREET	\$0.60	CLOSED	25%	6%	-19%
173	SARTAIN SCHOOL 3017-45 WEST OXFORD STREET	\$0.60	CLOSED	25%	6 %	-19%
	749 N. UBER ST	\$0.25	CLOSED	25%	6 %	-19%
175	MT. AIRY USA- 6556 N. WOODSTOCK ST.	NO DATA	CLOSED	25%	1%	-24%
176	MT. AIRY USA- 6556 N. WOODSTOCK ST.	NO DATA	CLOSED	25%	1%	-24%
177	OARC- 200-206 E. PENN STREET	\$1.13	CLOSED	24%	0%	-24%
178	OARC- 200-206 E. PENN STREET	\$1.13	CLOSED	24%	0%	-24%
	WALNUT PARK PLAZA	\$3.30	CLOSED	25%	0%	-25%
	ELI COURT APARTMENTS	\$0.57	CLOSED	25%	0%	-25%
_	WALNUT PARK PLAZA	\$3.30	CLOSED	25%	0%	-25%
	4403 MARPLE STREET	\$0.18	CLOSED	25%	0%	-25%
	4040 OGDEN STREET	\$0.90	PLANNING	24%	0%	N/A
	SANSOM STREET DEVELOPMENT LP PHASE I	\$0.56	PLANNING	0%	0%	N/A
	70TH AND NORWITCH DRIVE	\$0.90	PLANNING	25%	0%	N/A
186	427-35 MASTER ST (UMBRELLA FACTORY PARKING)	\$0.15	PLANNING	25 %	0%	N/A

#	PROJECT NAME	COST (\$ MILLION)	STATUS	M/WBE COMMITTED	M/WBE ACTUAL	M/WBE
187	729 N. UBER STREET	\$0.18	PLANNING	25%	0%	N/A
188	1957 73RD STREET	\$0.20	PLANNING	25%	0%	N/A
189	3000 BLOCK OF GIRARD AVE	\$0.85	PLANNING	25%	0%	N/A
190	8301 CHELWYNDE AVE	\$0.27	PLANNING	25%	0%	N/A
191	JOHN LIM KIM DO-1703-05 CECIL B. MOORE	\$0.68	PLANNING	25 %	0%	N/A
192	LOOMSTYN DEVELOPMENT-530 N. 36TH ST.	\$0.18	PLANNING	25 %	0%	N/A
193	PEOPLE'S EMERGENCY CENTER CDC	\$2.20	PLANNING	25 %	0%	N/A
194	POWERHOUSE DEVELOPMENT, INC.	\$0.13	PLANNING	25%	0%	N/A
195	RYDER TRUCK RENTAL	\$0.10	PLANNING	25%	0%	N/A
196	S & I HOLDINGS, LLC- 629 S. 49TH ST.	\$0.36	PLANNING	25%	0%	N/A
197	STEPHEN-SIN DEVELOPMENT- BREWERYTOWNSITES	\$0.80	PLANNING	25%	0%	N/A
198	TEMPLE NEST IV LP 1604 CARLISLE ST.	\$0.53	PLANNING	25%	0%	N/A
199	AQUINAS 2021 CHESTNUT ST, LP- 2021 CHESTNUT (DISTRICTS 2 AND 5)	\$32.77	PLANNING	35%	0%	N/A
200	9TH STREET MARKETPLACE, LLC	NO DATA	PLANNING	40%	0%	N/A
201	SANSOM STREET DEVELOPMENT LP PHASE III	NO DATA	PLANNING	100%	0%	N/A
202	439 BELGRADE STREET	NO DATA	PLANNING	0%	0%	N/A
203	PHA- MANTUA WEST PROJECT	NO DATA	PLANNING	0%	0%	N/A
204	SPRUCE ST. SENIOR RESIDENCE 249-57 S. 13TH ST.	NO DATA	PLANNING	0%	0%	N/A
205	3146 DIAMOND ST.	\$0.55	PLANNING	25%	0%	N/A
206	WYNNE THEATRE SENIOR RESIDENCES	\$16.37	PLANNING	27%	0%	N/A
207	FOURTH STREET LIGHTING IMPROVEMENT	NO DATA	PLANNING	25%	0%	N/A
208	46 SOUTH 44TH ST.	NO DATA	PLANNING	25%	0%	N/A
209	HABITAT FOR HUMANITY-2000 N. 16TH ST.	\$3.36	PLANNING	25%	0%	N/A
210	TASKER VILLAGE ENERGY UPDATES	\$0.41	PLANNING	20%	0%	N/A
211	NEWCOURTLAND APARTMENTS	\$8.45	PLANNING	22%	0%	N/A
212	MT. VERNON MANOR PHASE II	\$8.92	PLANNING	23%	0%	N/A
213	4600 BLOCK SANSOM	\$5.57	PLANNING	25%	0%	N/A
214	SLS INTERNATIONAL HOTEL AND RESIDENCE	\$200.00	PLANNING	27%	0%	N/A
	MLK OLDER ADULT CENTER	NO DATA	PLANNING	25%	0%	N/A
	CENTENNIAL VILLAGE	NO DATA	PLANNING	25%	0%	N/A
217	GERMANTOWN AVENUE YWCA	NO DATA	PLANNING	24%	0%	N/A

#	PROJECT NAME	COST (\$ MILLION)	STATUS	M/WBE COMMITTED	M/WBE ACTUAL	M/WBE
218	701-11 NORTH 34TH ST.	NO DATA	PLANNING	25%	0%	N/A
219	3405 WALLACE ST.	NO DATA	PLANNING	25%	0%	N/A
220	203-205 SUSQUEHANNA	NO DATA	PLANNING	25%	0%	N/A
221	2415 NORTH BROAD	NO DATA	PLANNING	30%	0%	N/A
222	1800 N. 6TH STREET (DISTRICTS 5 AND 7)	\$9.14	CANCELLED	25%	0%	N/A
223	1347-51 NORTH FRONT STREET	\$0.08	CANCELLED	25%	0%	N/A
224	1415 AND 1419 NORTH 4TH STREET	\$0.40	CANCELLED	25%	0%	N/A
225	2451-53 FRANKFORD AVE	\$0.89	CANCELLED	25%	0%	N/A
226	2545 WHARTON STREET (REHAB)	\$0.10	CANCELLED	25%	0%	N/A
227	MANTUA WEST - SCATTERED SITE PROJECT	\$18.20	CANCELLED	30%	0%	N/A
228	PA BALLET PHASE I (DISTRICTS 2 AND 5)	NO DATA	CANCELLED	23%	0%	N/A
229	1709-11 OLIVE STREET	NO DATA	CANCELLED	25%	0%	N/A
230	2150 EAST WESTMORELAND (SMIP)	NO DATA	CANCELLED	25%	0%	N/A
231	332-52 EAST TIOGA ST	NO DATA	CANCELLED	25%	0%	N/A
232	1309-13 & 1319 N. 6TH STREET	NO DATA	CANCELLED	25%	0%	N/A
233	EASTWICK JV_84TH AND LINBERGH	NO DATA	CANCELLED	0%	0%	N/A
234	EPIPHANY FELLOWSHIP	NO DATA	CANCELLED	0%	0%	N/A
235	RPG CATHEDRAL 38TH AND CHESTNUT	NO DATA	CANCELLED	0%	0%	N/A

PIDC PROJECTS

#	PROJECT NAME	COST (MILLION)	STATUS	M/WBE	M/WBE	M/WBE
1	PARKING LOT REVISIONS AND IMPROVEMENTS	\$0.28	ACTIVE	35.00%	100.00%	65.00%
3	CONSTRUCTION SERVICES SMITH PLAYGROUND	\$2.60	ACTIVE	NO DATA	29.05%	29.05%
4	PADEP ACT 2 ENVIRONMENTAL SERVICES	\$0.26	ACTIVE	NO DATA	22.93%	22.93%
5	34TH STREET GRAYS FERRY STREETSCAPE	\$0.61	ACTIVE	35.00%	36.90%	1.90%
6	NEW HADDINGTON HEALTH CENTER 5201 - 15 HAVERFORD AVE.	\$20.00	ACTIVE	35.00%	18.00%	-17.00%
2	CENTER FOR CULINARY ENTERPRISES	\$3.60	CLOSED	35.00%	100.00%	65.00%
7	2001 N. 59TH ST. (W & W REALTY CO., LLC)		CLOSED	20.00%		NO DATA
8	FRANCISVILLE SENIORS LP (1708 RIDGE AVE.)		CLOSED	NO DATA		NO DATA
9	GLOBE DYE WORKS (SMIP GRANT)		CLOSED	NO DATA		NO DATA
10	GREENING LEA (4700 LOCUST ST.)		CLOSED	35.00%		NO DATA
11	NAVY YARD LIFT BRIDGE MAINTENANCE	\$0.79	CLOSED	35.00%		NO DATA
12	PENNSYLVANIA ENVIRONMENTAL COUNCIL STORM WATER MANAGEMENT PROJECT		CLOSED	NO DATA		NO DATA
13	PHILABUNDANCE - PHILADELPHIA STORM WATER (3600 - 46 S. GALLOWAY ST.)	\$0.27	CLOSED	30.00%		NO DATA
14	PHILADELPHIA SHIPYARD BRIDGE MAINTENANCE REPAIRS	\$0.63	CLOSED	30.00%		NO DATA
15	PHILADELPHIA STREET LIGHTING MAINTENANCE		CLOSED	30.00%		NO DATA
16	ROXBOROUGH HIGH SCHOOL/FRIENDS OF GORGAS PARK STORM WATER MANAGEMENT GRANT		CLOSED	NO DATA		NO DATA
17	SDP GREEN INFRASTRUCTURE IMPLEMENTATION PROJECT (SMIP GRANT)		CLOSED	17.00%		NO DATA
18	SEPVIVA & FIRTH STS. (GREEN TREE GROUP CONTRACTING, LLC)		CLOSED	20.00%		NO DATA
19	TRUST FOR PUBLIC LAND - WILLIAM DICK ELEMENTARY SCHOOL (2498 W. DIAMOND)		CLOSED	25.00%		NO DATA
20	FRIENDS HOSPITAL STORMWATER REDUCTION PROJECT	\$0.53	PLANNING	20.00%		NO DATA
21	140 N. COLUMBUS BLVD.	\$3.30	PLANNING	24.00%		NO DATA
22	ASPIRA-ACE/DOUGHERTY SMP	\$0.98	PLANNING	40.00%		NO DATA
23	NEWMAN & COMPANY RAINWATER HARVESTING SYSTEM	\$0.50	PLANNING	32.00%		NO DATA
24	WESTINGHOUSE LIGHTING SMIP	\$0.32	PLANNING	25.00%		NO DATA
25	PIDC/NAVY YARD STREET LIGHTING MAINTENANCE		PLANNING	NO DATA		NO DATA

AVIATION

EISCAL	VEAD	201

							FISCA	L YEAR 2017									
МО	BID NO.	EOP FISCAL YEAR	STATUS	PRIME	CONTRACT VALUE	PAID TO DATE	COMMITTED TO MBE	COMMITTED TO WBE	\$ COMMITTED TO	PAID TO MBE	PAID TO MBE	PAID TO WBE	PAID TO WBE	\$ PAID TO M/WBE	COMMITED %	PAID %	VARIANCE
NU	BID NO.	EUP FISCAL TEAR	STATUS	PRIME	(MILLIONS)	(MILLIONS)	(MILLIONS)	(MILLIONS)	M/WBE (MILLIONS)	(MILLIONS)	(%)	(MILLIONS)	(%)	(MILLIONS)	COMMITED %	PAID %	VARIANCE
1	6402	2016	ACTIVE	WESCOTT ELECTRIC CO.	\$0.80	\$0.56	\$0.12	\$0.08	\$0.20	\$0.01	2.23%	\$0.78	140.24%	\$0.80	25.00%	142.47%	117.47%
2	6979	2015	ACTIVE	EJ ELECTRIC	\$0.86	\$0.13	\$0.09	\$0.05	\$0.14	\$0.08	60.96%	\$0.05	39.04%	\$0.13	15.70%	100.00%	84.30%
3	6981	2015	ACTIVE	FIVE STAR, INC.	\$1.30	\$0.03	\$0.16	\$0.07	\$0.22	\$0.01	47.63%	\$0.01	52.38%	\$0.03	17.00%	100.00%	83.00%
4	6975	2015	ACTIVE	EJ ELECTRIC	\$2.04	\$0.71	\$0.42	\$0.21	\$0.63	\$0.42	59.08%	\$0.29	40.92%	\$0.71	30.70%	100.00%	69.30%
5	6978	2015	ACTIVE	DJ KEATING	\$4.36	\$0.92	\$0.92	\$0.70	\$1.61	\$0.54	59.16%	\$0.38	40.84%	\$0.92	37.00%	100.00%	63.00%
6	6987	2015	ACTIVE	SURETY MECHANICAL SERVICES	\$2.00	\$0.10	\$0.30	\$0.20	\$0.50	\$0.00	0.00%	\$0.04	40.70%	\$0.04	25.00%	40.70%	15.70%
7	6954	2014	ACTIVE	TONY DEPAUL AND SON	\$30.25	\$26.39	\$3.72	\$2.24	\$5.96	\$2.83	10.71%	\$5.88	22.29%	\$8.71	19.70%	32.99%	13.29%
8	6407	2016	ACTIVE	MASON BUILDING GROUP	\$5.80	\$3.48	\$0.30	\$0.20	\$0.50	\$0.16	4.60%	\$0.58	16.68%	\$0.74	8.62%	21.28%	12.66%
9	6991	2016	ACTIVE	AP CONSTRUCTION	\$0.97	\$0.75	\$0.16	\$0.10	\$0.25	\$0.08	11.06%	\$0.20	26.62%	\$0.28	26.00%	37.68%	11.68%
10	6411	2016	ACTIVE	EJ ELECTRIC	\$0.68	\$0.36	\$0.10	\$0.07	\$0.17	\$0.08	22.97%	\$0.04	10.93%	\$0.12	25.00%	33.89%	8.89%
11	6973R	2015	ACTIVE	AP CONSTRUCTION	\$1.05	\$1.03	\$0.10	\$0.08	\$0.19	\$0.15	14.15%	\$0.08	7.52%	\$0.22	18.10%	21.66%	3.56%
12	6977	2016	ACTIVE	EJ ELECTRIC	\$3.99	\$3.92	\$0.48	\$0.40	\$0.88	\$0.54	13.66%	\$0.43	11.03%	\$0.97	22.00%	24.70%	2.70%
13	6413	2016	ACTIVE	ATLANTIC SUBSEA, INC.	\$5.88	\$5.43	\$0.00	\$1.62	\$1.62	\$0.00	0.00%	\$1.62	29.73%	\$1.62	27.57%	29.73%	2.17%
14	6999	2015	ACTIVE	PHILIPS BROTHERS ELECTRICAL CONTRACTORS	\$1.75	\$1.64	\$0.13	\$0.07	\$0.20	\$0.12	7.05%	\$0.10	5.89%	\$0.21	11.30%	12.95%	1.65%
15	6995	2016	ACTIVE	PHILIPS BROTHERS ELECTRICAL CONTRACTORS	\$0.95	\$0.87	\$0.19	\$0.00	\$0.19	\$0.18	20.84%	\$0.00	0.00%	\$0.18	20.20%	20.84%	0.64%
16	6985	2015	ACTIVE	PALMAN ELECTRIC CO.	\$0.25	\$0.16	\$0.02	\$0.02	\$0.04	\$0.02	13.93%	\$0.01	4.35%	\$0.03	18.11%	18.28%	0.18%
17	6401	2016	ACTIVE	TONY DEPAUL AND SON	\$1.08	\$1.07	\$0.17	\$0.12	\$0.29	\$0.22	20.25%	\$0.06	5.96%	\$0.28	26.56%	26.21%	-0.35%
18	6970	2015	ACTIVE	EJ ELECTRIC	\$1.35	\$1.17	\$0.22	\$0.15	\$0.36	\$0.18	15.42%	\$0.12	10.31%	\$0.30	27.00%	25.73%	-1.27%
19	6976	2015	ACTIVE	ARMOUR & SONS ELECTRIC	\$2.95	\$2.61	\$0.44	\$0.29	\$0.73	\$0.39	15.01%	\$0.21	8.05%	\$0.60	24.77%	23.07%	-1.71%
20	6984	2015	ACTIVE	DOLAN MECHANICAL	\$1.55	\$1.50	\$0.19	\$0.16	\$0.34	\$0.14	9.38%	\$0.16	10.63%	\$0.30	21.99%	20.01%	-1.99%
21	6412	2016	ACTIVE	DOLAN MECHANICAL	\$7.42	\$5.61	\$1.11	\$0.74	\$1.86	\$0.61	10.86%	\$0.68	12.09%	\$1.29	25.00%	22.95%	-2.05%
22	6963	2014	ACTIVE	EDWARD J. MELONEY, INC.	\$6.67	\$6.58	\$0.20	\$0.91	\$1.10	\$0.26	3.95%	\$0.66	10.05%	\$0.92	16.52%	14.00%	-2.53%
23	6986	2015	ACTIVE	NORTH STAR CONTRACTING	\$2.24	\$2.18	\$0.26	\$0.29	\$0.54	\$0.34	15.48%	\$0.10	4.63%	\$0.44	24.25%	20.10%	-4.15%
24	6953	2014	ACTIVE	GROUND PENETRATION & RESTORATION	\$1.08	\$0.99	\$0.13	\$0.15	\$0.28	\$0.10	10.37%	\$0.10	10.48%	\$0.21	25.50%	20.85%	-4.65%
25	6993	2015	ACTIVE	AP CONSTRUCTION	\$2.41	\$2.41	\$0.36	\$0.12	\$0.48	\$0.34	14.27%	\$0.01	0.24%	\$0.35	20.10%	14.51%	-5.59%
26	6403	2016	ACTIVE	EDWARD J. MELONEY, INC.	\$7.13	\$4.99	\$1.07	\$0.71	\$1.78	\$0.68	13.63%	\$0.28	5.63%	\$0.96	25.01%	19.26%	-5.75%
27	6983	2015	ACTIVE	MULHERN ELECTRIC CO., INC.	\$1.15	\$1.05	\$0.00	\$0.26	\$0.26	\$0.00	0.00%	\$0.17	16.28%	\$0.17	23.00%	16.28%	-6.72%
28	6409	2016	ACTIVE	SURETY MECHANICAL SERVICES	\$0.15	\$0.10	\$0.01	\$0.00	\$0.01	\$0.00	0.00%	\$0.00	0.00%	\$0.00	7.00%	0.00%	-7.00%
29	6408	2016	ACTIVE	ARMOUR & SONS ELECTRIC	\$0.14	\$0.11	\$0.02	\$0.01	\$0.03	\$0.02	14.14%	\$0.00	3.71%	\$0.02	25.00%	17.85%	-7.15%
30	6406	2016	ACTIVE	AP CONSTRUCTION	\$4.90	\$2.62	\$1.22	\$0.59	\$1.82	\$0.61	23.27%	\$0.16	6.24%	\$0.77	37.10%	29.52%	-7.58%
31	6969	2015	ACTIVE	DJ KEATING	\$1.61	\$1.41	\$0.66	\$0.08	\$0.74	\$0.47	33.34%	\$0.02	1.48%	\$0.49	45.90%	34.83%	-11.07%
32	6997	2016	ACTIVE	MULHERN ELECTRIC CO., INC.	\$1.07	\$1.02	\$0.16	\$0.11	\$0.27	\$0.14	13.69%	\$0.00	0.00%	\$0.14	25.00%	13.69%	-11.31%
33	6974	2015	ACTIVE	PALMAN ELECTRIC CO.	\$1.41	\$1.41	\$0.14	\$0.25	\$0.39	\$0.10	6.89%	\$0.13	9.32%	\$0.23	27.92%	16.21%	-11.71%
34	6982	2016	ACTIVE	AP CONSTRUCTION	\$3.20	\$1.09	\$0.31	\$0.20	\$0.51	\$0.01	0.87%	\$0.03	2.40%	\$0.04	16.06%	3.27%	-12.78%
35	6971	2015	ACTIVE	AP CONSTRUCTION	\$2.00	\$0.10	\$0.30	\$0.20	\$0.50	\$0.00	0.00%	\$0.00	0.00%	\$0.00	25.00%	0.00%	-25.00%
36	6992	2016	ACTIVE	MIKE KOBITHEN ROOFING & INSULATION, INC.	\$3.95	\$2.95	\$0.59	\$0.39	\$0.99	\$0.00	0.00%	\$0.00	0.00%	\$0.00	25.00%	0.00%	-25.00%
37	6416	2016	ACTIVE	JACK COHEN & CO., INC.	\$2.00	\$0.08	\$0.30	\$0.20	\$0.50	\$0.00	0.00%	\$0.00	0.00%	\$0.00	25.00%	0.00%	-25.00%
38	6967	2015	ACTIVE	DJ KEATING	\$14.22	\$12.78	\$0.53	\$10.40	\$10.92	\$0.58	4.55%	\$0.12	0.97%	\$0.71	76.81%	5.52%	-71.29%

AVIATION ARCHIVE

NO.	BID NO.	EOP FISCAL YEAR	STATUS	PRIME	CONTRACT VALUE	PAID TO DATE	COMMITTED TO	COMMITTED TO	\$ COMMITTED TO	PAID TO MBE	PAID TO	PAID TO WBE	PAID TO	\$ PAID TO M/WBE	COMMITED %	PAID %	VARIANCE
NO.	DID NO.	EUP FISCAL TEAR	SIAIUS	PRIME	(MILLIONS)	(MILLIONS)	MBE (MILLIONS)	WBE (MILLIONS)	M/WBE (MILLIONS)	(MILLIONS)	MBE (%)	(MILLIONS)	WBE (%)	(MILLIONS)	COMMITED /6	PAID /6	VARIANCE
39	6957	2013	CLOSED	MCMULLEN ROOFING, INC.	\$0.26	\$0.03	\$0.01	\$0.02	\$0.02	\$0.00	0.00%	\$0.03	100.00%	\$0.03	8.00%	100.00%	92.00%
40	6959ELB	2013	CLOSED	JACK COHEN & CO., INC.	\$0.15	\$0.31	\$0.02	\$0.01	\$0.02	\$0.21	66.90%	\$0.10	33.10%	\$0.31	15.00%	100.00%	85.00%
41	6950ELB	2012	CLOSED	BITTENBENDER CONSTRUCTION, LP	\$0.50	\$0.49	\$0.03	\$0.17	\$0.20	\$0.07	13.80%	\$0.38	77.85%	\$0.45	39.00%	91.65%	52.65%
42	6932	2014	CLOSED	ROAD CON, INC.	\$3.76	\$1.83	\$0.38	\$0.47	\$0.85	\$0.44	23.83%	\$0.48	26.25%	\$0.92	22.71%	50.08%	27.36%
43	6960ELB	2013	CLOSED	EDWARD J. MELONEY, INC.	\$0.15	\$0.15	\$0.02	\$0.02	\$0.03	\$0.05	34.06%	\$0.00	0.39%	\$0.05	20.00%	34.45%	14.45%
44	6930	2012	CLOSED	EJ ELECTRIC	\$0.39	\$0.39	\$0.00	\$0.02	\$0.02	\$0.05	13.81%	\$0.01	3.08%	\$0.07	5.94%	16.89%	10.95%
45	6958	2014	CLOSED	GROUND PENETRATION & RESTORATION, INC.	\$2.30	\$2.04	\$0.12	\$0.08	\$0.20	\$0.03	1.52%	\$0.31	15.11%	\$0.34	8.69%	16.63%	7.94%
46	6942R	2012	CLOSED	SCHNEIDER ELECTRIC	\$2.31	\$2.91	\$0.00	\$0.41	\$0.41	\$0.32	11.14%	\$0.41	14.27%	\$0.74	18.00%	25.41%	7.41%
47	6961	2014	CLOSED	AP CONSTRUCTION	\$0.40	\$0.35	\$0.08	\$0.01	\$0.09	\$0.09	25.98%	\$0.01	3.64%	\$0.10	23.06%	29.62%	6.57%
48	6951	2013	CLOSED	AP CONSTRUCTION	\$2.80	\$2.62	\$0.19	\$0.07	\$0.26	\$0.31	11.71%	\$0.09	3.55%	\$0.40	9.41%	15.26%	5.85%
49	6941	2012	CLOSED	HART ENTERPRISES	\$0.69	\$0.23	\$0.66	\$0.00	\$0.66	\$0.23	100.00%	\$0.00	0.00%	\$0.23	95.10%	100.00%	4.90%
50		2013	CLOSED	GROUND PENETRATION & RESTORATION	\$1.76	\$1.56	\$0.00	\$0.18	\$0.19	\$0.08	5.28%	\$0.14	8.92%	\$0.22	10.60%	14.20%	3.60%
51	6938	2012	CLOSED	DJ KEATING	\$2.67	\$2.66	\$0.33	\$0.31	\$0.64	\$0.42	15.74%	\$0.32	11.84%	\$0.73	24.12%	27.59%	3.47%
52	6972	2015	CLOSED	D.A. NOLT	\$3.48	\$2.97	\$0.35	\$0.17	\$0.51	\$0.32	10.70%	\$0.19	6.54%	\$0.51	14.80%	17.24%	2.44%
53	6962	2015	CLOSED	D.A. NOLT	\$3.48	\$2.97	\$0.35	\$0.17	\$0.51	\$0.32	10.70%	\$0.19	6.54%	\$0.51	14.80%	17.24%	2.44%
54	6998	2016	CLOSED	SERAVALLI, INC.	\$0.85	\$0.77	\$0.14	\$0.08	\$0.22	\$0.14	18.33%	\$0.07	9.48%	\$0.22	25.40%	27.81%	2.41%
55	6964	2014	CLOSED	ROCKPORT CONSTRUCTION GROUP, INC.	\$3.05	\$2.76	\$0.12	\$0.01	\$0.13	\$0.17	6.22%	\$0.00	0.05%	\$0.17	4.26%	6.27%	2.01%
56	6947	2013	CLOSED	AP CONSTRUCTION	\$1.16	\$1.00	\$0.22	\$0.00	\$0.22	\$0.20	19.90%	\$0.00	0.00%	\$0.20	19.00%	19.90%	0.90%
57	6940	2012	CLOSED	EDWARD J. MELONEY, INC.	\$0.71	\$0.71	\$0.10	\$0.01	\$0.11	\$0.09	12.48%	\$0.03	3.74%	\$0.11	16.00%	16.22%	0.22%
58	6893R	2010	CLOSED	MCMULLEN ROOFING, INC.	\$0.61	\$0.56	\$0.00	\$0.14	\$0.14	\$0.00	0.00%	\$0.12	22.40%	\$0.12	22.49%	22.40%	-0.09%
59	6955ELB	2013	CLOSED	EDWARD J. MELONEY, INC.	\$0.37	\$0.36	\$0.00	\$0.01	\$0.01	\$0.00	0.00%	\$0.01	1.74%	\$0.01	2.00%	1.74%	-0.26%
60	6919	2012	CLOSED	USA GENERAL CONTRACTORS	\$1.30	\$1.28	\$0.13	\$0.00	\$0.13	\$0.12	9.73%	\$0.00	0.00%	\$0.12	10.04%	9.73%	-0.31%
61	6906	2011	CLOSED	SURETY MECHANICAL SERVICES	\$0.69	\$0.64	\$0.00	\$0.14	\$0.14	\$0.00	0.00%	\$0.13	20.66%	\$0.13	21.00%	20.66%	-0.34%
62	6898	2010	CLOSED	EAGLE INDUSTRIAL ELECTRIC	\$4.10	\$3.92	\$0.41	\$0.34	\$0.75	\$0.38	9.66%	\$0.32	8.26%	\$0.70	18.36%	17.92%	-0.45%
63	6897	2010	CLOSED	EAGLE INDUSTRIAL ELECTRIC	\$5.70	\$5.57	\$0.57	\$0.57	\$1.14	\$0.55	9.94%	\$0.52	9.30%	\$1.07	20.00%	19.24%	-0.76%
64	6939	2012	CLOSED	MULHERN ELECTRIC CO., INC.	\$0.46	\$0.46	\$0.05	\$0.00	\$0.05	\$0.04	9.08%	\$0.00	0.00%	\$0.04	10.00%	9.08%	-0.92%
65	6933	2013	CLOSED	SCHNEIDER ELECTRIC	\$1.50	\$1.50	\$0.00	\$0.30	\$0.30	\$0.00	0.00%	\$0.28	18.60%	\$0.28	20.00%	18.60%	-1.40%
66		2014	CLOSED	MASON BUILDING GROUP	\$4.37	\$4.37	\$0.67	\$0.20	\$0.87	\$0.59	13.51%	\$0.20	4.57%	\$0.79	19.84%	18.09%	-1.76%
67	6931	2012	CLOSED	FIVE STAR, INC.	\$3.13	\$2.83	\$0.59	\$0.26	\$0.86	\$0.54	19.14%	\$0.13	4.70%	\$0.67	27.40%	23.84%	-3.56%
68	6905	2011	CLOSED	PHILIPS BROTHERS ELECTRICAL CONTRACTORS, INC.	\$2.55	\$1.05	\$1.30	\$0.00	\$1.30	\$0.49	46.98%	\$0.00	0.00%	\$0.49	50.92%	46.98%	-3.94%
69	6965	2014	CLOSED	HUNTER ROBERTS CONSTRUCTION GROUP	\$0.50	\$0.50	\$0.06	\$0.08	\$0.14	\$0.03	6.56%	\$0.03	5.75%	\$0.06	28.17%	12.31%	-15.86%
70	6945	2013	CLOSED	ANTHONY BIDDLE CONTRACTORS, INC.	\$1.70	\$1.65	\$0.43	\$0.11	\$0.54	\$0.20	12.27%	\$0.04	2.27%	\$0.24	31.76%	14.53%	-17.23%
71	6980	2015	PLANNING	EDWARD J. MELONEY, INC.	\$0.91	\$0.00	\$0.11	\$0.05	\$0.15	\$0.00	NO DATA	\$0.00	NO DATA	\$0.00	17.00%	NO DATA	NO DATA

PUBLIC PROPERTY

FISCAL YEAR 2017

				I	CONTRACT VALUE	PAID TO DATE	COMMITTED TO	COMMITTED TO	\$ COMMITTED TO	PAID TO MBE	PAID TO	PAID TO WBE	PAID TO	\$ PAID TO M/WBE			
NO.	BID NO.	EOP FISCAL YEAR	STATUS	PRIME	(MILLIONS)	(MILLIONS)	MBE (MILLIONS)	WBE (MILLIONS)	M/WBE (MILLIONS)	(MILLIONS)	MBE (%)	(MILLIONS)	WBE (%)	(MILLIONS)	COMMITED %	PAID %	VARIANCE
1	4166GCON	2016	ACTIVE	PETRONGOLO CONTRACTORS	\$0.20	\$0.17	\$0.02	\$0.02	\$0.04	\$0.02	13.81%	\$0.18	105.48%	\$0.20	20.00%	119.30%	99.30%
2	4284GCON	2014	ACTIVE	BUILDING RESTORATION, INC.	\$1.50	\$0.54	\$0.00	\$0.00	\$0.00	\$0.41	76.73%	\$0.08	14.74%	\$0.49	0.00%	91.46%	91.46%
3	4509ELEC	2015	ACTIVE ACTIVE	MULHERN ELECTRIC CO., INC. DOLAN MECHANICAL	\$0.45 \$0.30	\$0.04	\$0.04	\$0.02	\$0.06 \$0.04	\$0.00	0.00%	\$0.04 \$0.01	100.00%	\$0.04	13.04%	100.00%	86.96%
5	4509PLUM 4750ELB	2015 2011	ACTIVE	UNITED STATES ROOFING CORP.	\$0.30 \$0.45	\$0.03 \$0.08	\$0.03 \$0.04	\$0.01 \$0.03	\$0.04 \$0.08	\$0.03 \$0.05	75.40% 63.26%	\$0.01	24.60% 36.74%	\$0.03 \$0.08	13.63% 17.00%	100.00% 100.00%	86.37% 83.00%
6	4064GCON	2013	ACTIVE	PANNULLA CONSTRUCTION CO., INC.	\$1.50	\$0.59	\$0.04	\$0.51	\$0.52	\$0.02	4.09%	\$0.56	95.91%	\$0.59	34,40%	100.00%	65.60%
7	4118ELEC	2013	ACTIVE	MULHERN ELECTRIC CO., INC.	\$0.80	\$0.41	\$0.04	\$0.24	\$0.28	\$0.09	22.38%	\$0.25	59.98%	\$0.34	34.73%	82.36%	47.64%
8	4158GCON	2011	ACTIVE	A. CAROTENUTO & SONS	\$0.31	\$0.14	\$0.05	\$0.06	\$0.11	\$0.05	35.20%	\$0.06	44.00%	\$0.11	36.00%	79.20%	43.20%
9	4241ELEC	2014	ACTIVE	HYDE ELECTRIC GROUP	\$0.83	\$0.69	\$0.09	\$0.06	\$0.15	\$0.18	25.78%	\$0.17	23.97%	\$0.34	18.17%	49.75%	31.58%
10	6932R	2015	ACTIVE	AP CONSTRUCTION	\$3.76	\$1.83	\$0.38	\$0.47	\$0.86	\$0.42	23.16%	\$0.48	26.17%	\$0.90	22.83%	49.33%	26.49%
11	4220GCON 4271ELEC	2014 2016	ACTIVE ACTIVE	PRESTIGE BUILDING CO., L.L.C. FAGLE I ELECTRIC	\$5.00 \$0.29	\$0.55 \$0.10	\$0.06 \$0.00	\$0.01 \$0.02	\$0.07 \$0.02	\$0.12 \$0.00	21.10% 0.00%	\$0.01 \$0.03	1.64% 26.40%	\$0.12 \$0.03	1.33% 7.69%	22.74% 26.40%	21.41% 18.70%
12 13	42/1ELEC 4129SITE	2016 2015	ACTIVE	JPC GROUP	\$0.29 \$0.66	\$0.10 \$0.41	\$0.00 \$0.06	\$0.02 \$0.04	\$0.02 \$0.10	\$0.00	22.47%	\$0.03 \$0.04	26.40% 9.41%	\$0.03 \$0.13	7.69% 15.00%	26.40% 31.88%	18.70% 16.88%
14	4131PLUM	2015	ACTIVE	DOLAN MECHANICAL	\$0.06	\$0.41	\$0.00	\$0.00	\$0.00	\$0.00	0.00%	\$0.04	19.42%	\$0.13	4.59%	19.42%	14.83%
15	4157ELEC	2011	ACTIVE	CARR & DUFF, INC.	\$0.51	\$0.29	\$0.00	\$0.08	\$0.08	\$0.08	27.83%	\$0.00	0.00%	\$0.08	15.56%	27.83%	12.26%
16	4209ELEC	2014	ACTIVE	FIDELITY BURGLAR & ALARM CO., INC.	\$0.52	\$0.42	\$0.00	\$0.04	\$0.04	\$0.00	0.00%	\$0.08	19.91%	\$0.08	7.84%	19.91%	12.08%
17	4222MECH	2014	ACTIVE	GENERAL ASPHALT PAVING CO.	\$1.00	\$0.23	\$0.00	\$0.00	\$0.00	\$0.00	0.00%	\$0.03	11.49%	\$0.03	0.00%	11.49%	11.49%
18	4934ELB	2017	ACTIVE	BRIGHTLINE CONSTRUCTION, INC.	\$0.85	\$0.68	\$0.00	\$0.00	\$0.00	\$0.03	3.88%	\$0.05	7.27%	\$0.08	0.00%	11.15%	11.15%
19 20	4417GCON 4136ELEC	2010 2016	ACTIVE ACTIVE	AP CONSTRUCTION EAGLE ELECTRIC	\$0.87 \$1.36	\$0.75 \$0.93	\$0.16 \$0.12	\$0.13 \$0.13	\$0.29 \$0.25	\$0.19 \$0.09	25.28% 9.21%	\$0.13 \$0.18	17.79% 19.08%	\$0.32 \$0.26	33.00% 18.76%	43.07% 28.29%	10.07% 9.53%
21	4136ELEC 4245ELEC	2016	ACTIVE	FIDELITY BURGLAR & ALARM CO., INC.	\$0.39	\$0.93	\$0.12	\$0.13 \$0.01	\$0.25 \$0.01	\$0.09	0.00%	\$0.18	9.30%	\$0.26	1.51%	9.30%	7.79%
22	4149ROOF	2014	ACTIVE	MCMULLEN ROOFING, INC.	\$0.39 \$0.46	\$0.25	\$0.05	\$0.02	\$0.07	\$0.00	14.86%	\$0.03	7.43%	\$0.06	15.00%	22.29%	7.79%
23	4112GCON	2017	ACTIVE	SCHNEIDER RESTORATIONS	\$0.68	\$0.37	\$0.13	\$0.51	\$0.64	\$0.05	14.04%	\$0.32	85.96%	\$0.37	92.82%	100.00%	7.18%
24	4380GCON	2014	ACTIVE	ROCKPORT CONSTRUCTION GROUP, INC.	\$0.92	\$0.72	\$0.08	\$0.11	\$0.20	\$0.08	11.65%	\$0.12	16.67%	\$0.21	21.29%	28.32%	7.03%
25	4149ELEC	2015	ACTIVE	MULHERN ELECTRIC CO., INC.	\$0.36	\$0.34	\$0.04	\$0.00	\$0.04	\$0.06	17.65%	\$0.00	0.00%	\$0.06	10.62%	17.65%	7.03%
26	4222GCON - CITYWIDE	2015	ACTIVE	PRESTIGE BUILDING CO., L.L.C.	\$5.00	\$1.06	\$0.00	\$0.09	\$0.09	\$0.00	0.00%	\$0.09	8.74%	\$0.09	1.86%	8.74%	6.88%
27	4401MECH	2016	ACTIVE	HERMAN GOLDNER CO., INC.	\$0.53	\$0.46	\$0.12	\$0.12	\$0.24	\$0.16	34.43%	\$0.08	17.22%	\$0.24	45.00%	51.65%	6.65%
28 29	4364ELEC 4222ELEC	2011 2014	ACTIVE ACTIVE	HYDE ELECTRIC CO. SCHLEIG ELECTRIC, INC.	\$0.56 \$1.00	\$0.36 \$0.43	\$0.08 \$0.00	\$0.03 \$0.00	\$0.11 \$0.00	\$0.06 \$0.03	17.67% 6.06%	\$0.03 \$0.00	8.95% 0.00%	\$0.10 \$0.03	20.00%	26.62% 6.06%	6.62%
30	4356GCON	2014	ACTIVE	HUNTER ROBERTS CONSTRUCTION GROUP	\$6.51	\$6.51	\$1.18	\$0.64	\$0.00	\$1.20	18.37%	\$1.01	15.53%	\$2.21	27.86%	33.90%	6.04%
31	4405ROOF	2015	ACTIVE	UNION ROOFING CONTRACTORS, INC.	\$0.25	\$0.20	\$0.00	\$0.05	\$0.05	\$0.00	0.00%	\$0.05	26.49%	\$0.05	21.00%	26.49%	5.48%
32	4915GCON	2016	ACTIVE	BENCARDINO EXCAVATING, INC.	\$1.11	\$1.09	\$0.12	\$0.05	\$0.17	\$0.13	12.43%	\$0.09	8.39%	\$0.23	15.49%	20.81%	5.32%
33	4541GCON	2015	ACTIVE	BRIGHTLINE CONSTRUCTION, INC.	\$0.35	\$0.27	\$0.04	\$0.03	\$0.07	\$0.04	15.00%	\$0.03	10.00%	\$0.07	19.68%	25.00%	5.32%
34	4171TANK	2013	ACTIVE	MINISCALCO CONSTRUCTION	\$1.50	\$0.23	\$0.01	\$0.00	\$0.01	\$0.01	6.18%	\$0.00	0.00%	\$0.01	0.96%	6.18%	5.21%
35 36	4882ASBT 4142GCON	2013 2015	ACTIVE ACTIVE	ASSOCIATED SPECIALTY CONTRACTING GESSLER CONSTRUCTION CO., INC.	\$1.00 \$0.67	\$1.39 \$0.58	\$0.00 \$0.06	\$0.02 \$0.58	\$0.02 \$0.64	\$0.00 \$0.04	0.00% 7.27%	\$0.10 \$0.54	6.90% 92.73%	\$0.10 \$0.58	1.86% 95.44%	6.90% 99.99%	5.04% 4.56%
37	4127GCON 4127GCON	2015	ACTIVE	BRIGHTLINE CONSTRUCTION, INC.	\$0.63	\$0.58	\$0.06	\$0.05	\$0.64 \$0.11	\$0.04	11.37%	\$0.06	10.10%	\$0.13	17.27%	21.47%	4.19%
38	4296ELEC	2013	ACTIVE	CARR & DUFF, INC.	\$0.83	\$0.83	\$0.10	\$0.07	\$0.17	\$0.15	18.47%	\$0.05	5.49%	\$0.20	20.00%	23.96%	3.96%
39	4155GCON	2014	ACTIVE	PANNULA CONSTRUCTION CO., INC.	\$0.26	\$0.22	\$0.04	\$0.01	\$0.05	\$0.04	17.87%	\$0.01	6.33%	\$0.05	20.48%	24.19%	3.71%
40	4685GCON	2011	ACTIVE	MINISCALCO CONSTRUCTION, L.L.C.	\$1.07	\$1.14	\$0.00	\$0.05	\$0.05	\$0.10	8.37%	\$0.00	0.00%	\$0.10	5.00%	8.37%	3.37%
41	4218MECH	2013	ACTIVE	SURETY MECHANICAL SERVICES, INC.	\$2.36	\$1.89	\$0.18	\$0.13	\$0.31	\$0.18	9.57%	\$0.13	6.72%	\$0.31	13.03%	16.29%	3.26%
42	4356PLUM	2014	ACTIVE	DOLAN MECHANICAL	\$0.69	\$0.71	\$0.09	\$0.00	\$0.09	\$0.12	16.77%	\$0.00	0.00%	\$0.12	13.64%	16.77%	3.13%
43 44	4356MECH 4221MECH - CITYWIDE	2014 2015	ACTIVE ACTIVE	DEVINE BROTHERS, INC. GENERAL ASPHALT PAVING CO.	\$2.14 \$1.00	\$2.14 \$0.35	\$0.50 \$0.00	\$0.16 \$0.01	\$0.66 \$0.01	\$0.56 \$0.00	26.30% 0.00%	\$0.16 \$0.01	7.35% 4.08%	\$0.72 \$0.01	30.75% 1.27%	33.65% 4.08%	2.90% 2.81%
45	4247ROOF	2015	ACTIVE	UNION ROOFING CONTRACTORS, INC.	\$1.41	\$1.41	\$0.08	\$0.20	\$0.28	\$0.00	5.88%	\$0.01	16.58%	\$0.32	19.67%	22.45%	2.79%
46	4822FLB	2016	ACTIVE	FIDELITY BURGLAR & FIRE ALARM CO., INC.	\$0.45	\$0.29	\$0.00	\$0.03	\$0.03	\$0.00	0.00%	\$0.03	9.74%	\$0.03	7.00%	9.74%	2.74%
47	4235GCON	2014	ACTIVE	PANNULLA CONSTRUCTION CO.	\$0.35	\$0.31	\$0.05	\$0.05	\$0.09	\$0.05	14.71%	\$0.05	14.91%	\$0.09	26.93%	29.62%	2.69%
48	4149MECH	2015	ACTIVE	SURETY MECHANICAL SERVICES	\$1.37	\$1.25	\$0.17	\$0.14	\$0.31	\$0.20	15.75%	\$0.12	9.39%	\$0.31	22.76%	25.14%	2.38%
49	4052GCON	2011	ACTIVE	PANNULLA CONSTRUCTION CO., INC.	\$0.80	\$0.73	\$0.08	\$0.08	\$0.17	\$0.07	9.78%	\$0.10	13.78%	\$0.17	21.25%	23.56%	2.31%
50	4196GCON	2013	ACTIVE	MILESTONE CONSTRUCTION MANAGEMENT, INC.	\$1.00	\$1.00	\$0.11	\$0.12	\$0.23	\$0.13	13.30%	\$0.12	12.00%	\$0.25	23.00%	25.30%	2.30%
51 52	4227ROOF 4898ROOF	2015 2011	ACTIVE ACTIVE	MCMULLEN ROOFING, INC. MCMULLEN ROOFING, INC.	\$0.97 \$0.81	\$0.84 \$0.85	\$0.17 \$0.19	\$0.13 \$0.06	\$0.29 \$0.26	\$0.15 \$0.07	18.34% 7.89%	\$0.12 \$0.22	13.96% 26.18%	\$0.27 \$0.29	30.00% 32.00%	32.30% 34.07%	2.30% 2.07%
53	4898KUUF 4292FLBF	2011	ACTIVE	HYDE ELECTRIC GROUP	\$0.81	\$0.85	\$0.19 \$0.05	\$0.06	\$0.26 \$0.05	\$0.07	13.96%	\$0.22	0.00%	\$0.29 \$0.04	12.00%	13.96%	1.96%
54	4060GCON	2016	ACTIVE	MURPHY QUIGLEY CO., INC.	\$1.69	\$0.66	\$0.20	\$0.14	\$0.34	\$0.14	21.09%	\$0.00	0.51%	\$0.14	20.00%	21.60%	1.60%
55	4799GCON	2013	ACTIVE	MURPHY QUIGLEY CO., INC.	\$1.05	\$1.04	\$0.18	\$0.08	\$0.26	\$0.18	17.43%	\$0.09	8.85%	\$0.27	24.75%	26.28%	1.53%
56	4123ELEC	2014	ACTIVE	SCHLEIG ELECTRIC, INC.	\$0.11	\$0.10	\$0.01	\$0.00	\$0.01	\$0.01	8.27%	\$0.00	0.00%	\$0.01	7.00%	8.27%	1.27%
57 58	4501GCONR	2011	ACTIVE	LITTLE BUILDERS, INC.	\$3.39	\$3.22	\$0.64	\$0.09	\$0.73	\$0.65	20.20%	\$0.08	2.63%	\$0.73	21.56%	22.82%	1.26%
58 59	4141ELEC 4090ELEC	2016 2015	ACTIVE ACTIVE	HYDE ELECTRIC GROUP CARR & DUFF, INC.	\$0.28 \$0.92	\$0.17 \$0.92	\$0.00 \$0.11	\$0.03 \$0.04	\$0.03 \$0.15	\$0.00 \$0.11	0.00% 11.56%	\$0.02 \$0.05	11.25% 5.86%	\$0.02 \$0.16	10.00% 16.37%	11.25% 17.43%	1.25% 1.06%
60	4090ELEC 4501MECH	2015	ACTIVE	GENERAL ASPHALT PAVING CO.	\$0.92 \$0.69	\$0.92	\$0.11 \$0.14	\$0.04 \$0.06	\$0.15 \$0.21	\$0.11	19.77%	\$0.05	11.27%	\$0.16	30.00%	31.04%	1.06%
61	4052MECH	2013	ACTIVE	ALL STATES MECHANICAL, LTD.	\$0.42	\$0.41	\$0.00	\$0.07	\$0.07	\$0.00	0.00%	\$0.07	17.24%	\$0.07	16.35%	17.24%	0.89%
62	4556GCON	2012	ACTIVE	LAND TECH ENTERPRISES, INC.	\$0.38	\$0.38	\$0.06	\$0.03	\$0.09	\$0.06	15.59%	\$0.03	9.10%	\$0.09	24.00%	24.69%	0.69%
63	4220ELEC	2015	ACTIVE	PALMAN ELECTRIC CO.	\$1.00	\$0.29	\$0.00	\$0.00	\$0.00	\$0.00	0.68%	\$0.00	0.00%	\$0.00	0.00%	0.68%	0.68%
64	4017GCON	2016	ACTIVE	PANNULLA CONSTRUCTION CO., INC.	\$0.58	\$0.42	\$0.00	\$0.03	\$0.03	\$0.00	0.00%	\$0.03	6.48%	\$0.03	5.81%	6.48%	0.68%
65	4243ELEC	2014	ACTIVE	FIDELITY BURGLAR & FIRE ALARM CO., INC.	\$0.30	\$0.21	\$0.00	\$0.00	\$0.00	\$0.00	0.00%	\$0.00	1.93%	\$0.00	1.35%	1.93%	0.58%
66 67	4218GCON 4126ELEC	2013 2014	ACTIVE ACTIVE	MILESTONE CONSTRUCTION MANAGEMENT, INC. CARR & DUFF, INC.	\$0.49 \$0.47	\$0.39 \$0.44	\$0.01 \$0.00	\$0.01 \$0.07	\$0.02 \$0.07	\$0.01 \$0.00	1.45% 0.00%	\$0.01 \$0.07	2.18% 15.43%	\$0.01 \$0.07	3.14% 15.00%	3.63% 15.43%	0.49% 0.43%
68	4126ELEC 4110MECH	2015	ACTIVE	ALL STATES MECHANICAL, LTD.	\$0.47 \$0.47	\$0.44 \$0.47	\$0.00 \$0.05	\$0.07	\$0.07 \$0.10	\$0.00	10.35%	\$0.07	10.43%	\$0.07	20.36%	20.78%	0.43%
69	4821MECH	2013	ACTIVE	GENERAL ASPHALT PAVING CO.	\$1.00	\$0.83	\$0.00	\$0.03	\$0.01	\$0.00	0.00%	\$0.01	1.68%	\$0.01	1.39%	1.68%	0.29%
70	4306MECH	2012	ACTIVE	ALL STATES MECHANICAL, LTD.	\$0.39	\$0.38	\$0.08	\$0.00	\$0.08	\$0.08	20.19%	\$0.00	0.00%	\$0.08	20.00%	20.19%	0.19%
71	4244ELEC	2014	ACTIVE	FIDELITY BURGLAR & ALARM CO., INC.	\$0.33	\$0.24	\$0.00	\$0.01	\$0.01	\$0.00	0.00%	\$0.01	2.14%	\$0.01	1.96%	2.14%	0.18%
72	4306ELEC	2012	ACTIVE	CARR & DUFF, INC.	\$0.21	\$0.21	\$0.00	\$0.16	\$0.16	\$0.00	0.00%	\$0.16	77.86%	\$0.16	77.79%	77.86%	0.07%
73	4654ELEC	2015	ACTIVE	CARR & DUFF INC.	\$0.49	\$0.49	\$0.04	\$0.03	\$0.07	\$0.00	0.00%	\$0.07	13.79%	\$0.07	13.73%	13.79%	0.05%
74 75	4384ELEC 4110ELEC	2013 2015	ACTIVE ACTIVE	HYDE ELECTRIC GROUP PALMAN ELECTRIC, INC.	\$0.31 \$0.03	\$0.31 \$0.03	\$0.00 \$0.00	\$0.02 \$0.00	\$0.02 \$0.00	\$0.00 \$0.00	0.00% 9.78%	\$0.02 \$0.00	7.05% 0.00%	\$0.02 \$0.00	7.00% 9.77%	7.05% 9.78%	0.05%
76	4242MECH	2014	ACTIVE	ALL STATES MECHANICAL, LTD.	\$0.03	\$0.03	\$0.08	\$0.04	\$0.00 \$0.12	\$0.00	14.95%	\$0.00	8.28%	\$0.12	23.23%	23.23%	0.02%
77	4520ELBG	2015	ACTIVE	PANNULLA CONSTRUCTION CO., INC.	\$0.32	\$0.32	\$0.00	\$0.04	\$0.04	\$0.00	0.00%	\$0.04	12.42%	\$0.04	12.42%	12.42%	0.00%
78	4286GCON	2012		BUILDING RESTORATION	\$1.50	\$1.79	\$0.00	\$1.50	\$1.50	\$0.00	0.00%	\$1.79	100.00%	\$1.79	100.00%	100.00%	0.00%

PUBLIC PROPERTY

FISCAL YEAR 2017

				1	CONTRACT VALUE	PAID TO DATE	COMMITTED TO	COMMITTED TO	\$ COMMITTED TO	PAID TO MBE	PAID TO	PAID TO WBE	PAID TO	\$ PAID TO M/WBE			
NO.	BID NO.	EOP FISCAL YEAR	STATUS	PRIME	(MILLIONS)	(MILLIONS)	MBE (MILLIONS)	WBE (MILLIONS)	M/WBE (MILLIONS)	(MILLIONS)	MBE (%)	(MILLIONS)	WBE (%)	(MILLIONS)	COMMITED %	PAID %	VARIANCE
79	4608ECMS	2014	ACTIVE	TONY DEPAUL & SON	\$3.32	\$2.95	\$0.00	\$0.00	\$0.00	\$0.00	0.00%	\$0.00	0.00%	\$0.00	0.00%	0.00%	0.00%
80	4047ECMS	2014	ACTIVE	BUCKLEY & CO., INC.	\$6.47	\$6.10	\$0.00	\$0.00	\$0.00	\$0.00	0.00%	\$0.00	0.00%	\$0.00	0.00%	0.00%	0.00%
81	4773ELB	2017	ACTIVE	TORRADO CONSTRUCTION	\$0.43	\$0.43	\$0.43	\$0.00	\$0.43	\$0.43	100.00%	\$0.00	0.00%	\$0.43	100.00%	100.00%	0.00%
82	4300GCON	2014	ACTIVE	GESSLER CONSTRUCTION CO., INC.	\$0.79	\$0.63	\$0.04	\$0.75	\$0.79	\$0.00	0.00%	\$0.63	100.00%	\$0.63	100.00%	100.00%	0.00%
83	4108ELEC-D	2014	ACTIVE	EAGLE INDUSTRIAL ELECTRIC	\$1.20	\$1.13	\$0.00	\$0.00	\$0.00	\$0.00	0.00%	\$0.00	0.00%	\$0.00	0.00%	0.00%	0.00%
84	4222ELEC	2014	ACTIVE	SCHLEIG ELECTRIC, INC.	\$1.00	\$0.27	\$0.00	\$0.00	\$0.00	\$0.00	0.00%	\$0.00	0.00%	\$0.00	0.00%	0.00%	0.00%
85	4131GCON	2015	ACTIVE	MUNN ROOFING CORP.	\$0.88	\$0.88	\$0.00	\$0.88	\$0.88	\$0.00	0.00%	\$0.88	100.00%	\$0.88	100.00%	100.00%	0.00%
86	4181GCONR	2013	ACTIVE	GESSLER CONSTRUCTION CO.	\$0.30	\$0.28	\$0.00	\$0.30	\$0.30	\$0.00	0.00%	\$0.28	100.00%	\$0.28	100.00%	100.00%	0.00%
87 88	4400GCON	2013	ACTIVE	DONATO SPAVENTA & SONS, INC.	\$0.88	\$0.88	\$0.19	\$0.00	\$0.19	\$0.19	22.00%	\$0.00	0.00%	\$0.19	22.00% 100.00%	22.00%	0.00%
89	4892GCON 4975GCON	2013 2013	ACTIVE ACTIVE	GESSLER CONSTRUCTION CO., INC.	\$0.19 \$0.86	\$0.19 \$0.85	\$0.02 \$0.86	\$0.17 \$0.00	\$0.19 \$0.86	\$0.00 \$0.85	0.00%	\$0.19 \$0.00	100.00%	\$0.19	100.00%	100.00%	0.00%
90			ACTIVE	SMITH CONSTRUCTION CO., INC.										\$0.85	0.00%		0.00%
90	4804GCON 4264ROOFELB	2016 2015	ACTIVE	ASSOCIATED SPECIALTY CONTRACTING MUNN ROOFING GROUP	\$0.75 \$0.26	\$0.00 \$0.21	\$0.00 \$0.00	\$0.00 \$0.26	\$0.00 \$0.26	\$0.00 \$0.00	0.00%	\$0.00 \$0.21	0.00% 100.00%	\$0.00 \$0.21	100.00%	0.00% 100.00%	0.00%
91	4840ELB	2015	ACTIVE	UNITED STATES ROOFING CORP.	\$0.26	\$0.21	\$0.00	\$0.26	\$0.26	\$0.00	0.00%	\$0.21	0.00%	\$0.21	0.00%	0.00%	0.00%
92	4557ELBG	2015	ACTIVE	MURPHY QUIGLEY CO., INC.	\$1.63	\$1.62	\$0.00	\$0.00	\$0.00	\$0.00	0.00%	\$0.00	0.00%	\$0.00	0.00%	0.00%	0.00%
94	4608GCON	2014	ACTIVE	TONY DEPAUL & SON	\$3.32	\$1.42	\$0.00	\$0.00	\$0.00	\$0.00	0.00%	\$0.00	0.00%	\$0.00	0.00%	0.00%	0.00%
95	4446ECMS	2015	ACTIVE	A. P. CONSTRUCTION, INC.	\$1.32	\$1.32	\$0.00	\$0.00	\$0.00	\$0.00	0.00%	\$0.00	0.00%	\$0.00	0.00%	0.00%	0.00%
96	4522ELEV	2013	ACTIVE	UNITED TECHNOLOGIES CORPORATION	\$1.63	\$1.63	\$0.00	\$0.00	\$0.00	\$0.00	0.00%	\$0.00	0.00%	\$0.00	0.00%	0.00%	0.00%
97	4697MECH	2010	ACTIVE	GENERAL ASPHAULT PVAING CO.	\$1.25	\$0.25	\$0.00	\$0.00	\$0.00	\$0.00	0.00%	\$0.00	0.00%	\$0.00	0.00%	0.00%	0.00%
98	4799PLUM	2013	ACTIVE	DOMENIC DIDONATO PLUMBING & HEATING, INC.	\$0.07	\$0.06	\$0.00	\$0.00	\$0.00	\$0.00	0.00%	\$0.00	0.00%	\$0.00	0.00%	0.00%	0.00%
99	4131ELEC	2015	ACTIVE	SCHLEIG ELECTRIC. INC.	\$0.04	\$0.04	\$0.00	\$0.00	\$0.00	\$0.00	0.00%	\$0.00	0.00%	\$0.00	0.00%	0.00%	0.00%
100	4131MECH	2015	ACTIVE	EDWARD J. MELONEY, INC.	\$0.14	\$0.06	\$0.00	\$0.00	\$0.00	\$0.00	0.00%	\$0.00	0.00%	\$0.00	0.00%	0.00%	0.00%
101	4075ECMS	2014	ACTIVE	BUCKLEY & CO., INC.	\$5.33	\$4.84	\$0.00	\$0.00	\$0.00	\$0.00	0.00%	\$0.00	0.00%	\$0.00	0.00%	0.00%	0.00%
102	4025ELEC	2013	ACTIVE	MCGOLDRICK ELECTRIC, INC.	\$0.08	\$0.08	\$0.00	\$0.00	\$0.00	\$0.00	0.00%	\$0.00	0.00%	\$0.00	0.00%	0.00%	0.00%
103	4824GCON	2016	ACTIVE	DONATO SPAVENTA & SONS, INC.	\$2.00	\$0.01	\$0.00	\$0.00	\$0.00	\$0.00	0.00%	\$0.00	0.00%	\$0.00	0.00%	0.00%	0.00%
104	4220MECH	2015	ACTIVE	GENERAL ASPHALT PAVING CO.	\$1.00	\$0.12	\$0.00	\$0.00	\$0.00	\$0.00	0.00%	\$0.00	0.00%	\$0.00	0.00%	0.00%	0.00%
105	4223PLUM	2014	ACTIVE	GENERAL ASPHALT PAVING CO.	\$1.00	\$0.43	\$0.00	\$0.00	\$0.00	\$0.00	0.00%	\$0.00	0.00%	\$0.00	0.00%	0.00%	0.00%
106	4436	2016	ACTIVE	KURTZ CONSTRUCTION COMPANY	\$0.34	\$0.34	\$0.00	\$0.00	\$0.00	\$0.00	0.00%	\$0.00	0.00%	\$0.00	0.00%	0.00%	0.00%
107	4123ROOF	2015	ACTIVE	ROBERT GANTER CONTRACTORS, INC.	\$1.95	\$2.05	\$1.86	\$0.09	\$1.95	\$2.05	100.00%	\$0.00	0.00%	\$2.05	100.00%	100.00%	0.00%
108	4127ELEC	2015	ACTIVE	HYDE ELECTRIC CORPORATION	\$0.38	\$0.38	\$0.04	\$0.00	\$0.04	\$0.04	11.42%	\$0.00	0.00%	\$0.04	11.44%	11.42%	-0.02%
109	4951ELEC	2015	ACTIVE	CARR AND DUFF, INC.	\$0.19	\$0.17	\$0.00	\$0.02	\$0.02	\$0.00	0.00%	\$0.02	11.88%	\$0.02	12.00%	11.88%	-0.12%
110	4658GCON	2013	ACTIVE	J.P.C. GROUP, INC.	\$0.76	\$0.75	\$0.08	\$0.08	\$0.17	\$0.02	3.21%	\$0.14	18.46%	\$0.16	21.81%	21.67%	-0.13%
111	4025GCON	2013	ACTIVE	PANNULLA CONSTRUCTION CO., INC.	\$0.27	\$0.27	\$0.01	\$0.12	\$0.12	\$0.01	2.06%	\$0.12	43.13%	\$0.12	45.33%	45.19%	-0.15%
112	4916GCON	2012	ACTIVE	MCMULLEN ROOFING, INC.	\$0.19	\$0.20	\$0.02	\$0.00	\$0.02	\$0.02	9.64%	\$0.00	0.00%	\$0.02	10.00%	9.64%	-0.36%
113	4545GCON	2014	ACTIVE	MURPHY QUIGLEY CO., INC.	\$1.39	\$1.10	\$0.07	\$0.05	\$0.12	\$0.06	5.66%	\$0.03	2.28%	\$0.09	8.53%	7.93%	-0.59%
114	4015GCON	2016	ACTIVE	MILESTONE CONSTRUCTION MANAGEMENT, INC.	\$0.34	\$0.35	\$0.06	\$0.01	\$0.06	\$0.06	16.60%	\$0.00	0.63%	\$0.06	18.18%	17.23%	-0.95%
115	4356ELEC	2014	ACTIVE	EAGLE INDUSTRIAL ELECTRIC	\$2.40	\$2.30	\$0.22	\$0.11	\$0.33	\$0.28	12.09%	\$0.00	0.00%	\$0.28	13.64%	12.09%	-1.55%
116	4688GCON	2015	ACTIVE	MURPHY QUIGLEY COMPANY	\$1.71	\$1.71	\$0.38	\$0.00	\$0.38	\$0.35	20.35%	\$0.00	0.15%	\$0.35	22.27%	20.50%	-1.77%
117 118	4401GCON 4401ELEC	2016 2016	ACTIVE ACTIVE	PANNULLA CONSTRUCTION CO. EAGLE INDUSTRIAL ELECTRIC	\$0.18 \$0.15	\$0.17 \$0.11	\$0.02 \$0.02	\$0.01 \$0.02	\$0.03 \$0.03	\$0.02 \$0.00	9.63%	\$0.01 \$0.02	4.58% 19.97%	\$0.02 \$0.02	16.00% 21.82%	14.21% 19.97%	-1.79% -1.84%
119	4283ELEC		ACTIVE		\$0.15			\$0.02	\$0.03	\$0.00	0.00%	\$0.02	7.35%	\$0.02	9.63%	7.35%	-2.28%
120	4283ELEC 4694GCON	2015 2014	ACTIVE	FIDELITY BURGLAR & ALARM CO., INC. PANNULLA CONSTRUCTION CO., INC.	\$0.41	\$0.41 \$0.70	\$0.00 \$0.03	\$0.04 \$0.02	\$0.04	\$0.00	4.79%	\$0.03	2.27%	\$0.03 \$0.05	9.63%	7.35%	-2.28%
120	4055GCON	2014	ACTIVE	A.P. CONSTRUCTION, INC.	\$1.37	\$1.34	\$0.03	\$0.02	\$0.05	\$0.03	18.25%	\$0.02	19.35%	\$0.50	40.41%	37.60%	-2.81%
122	4056ELB	2014	ACTIVE	MURPHY OUIGLEY CO., INC.	\$0.88	\$1.04	\$0.24	\$0.04	\$0.12	\$0.08	7.20%	\$0.20	3.79%	\$0.11	13.94%	11.00%	-2.94%
123	4221ELEC - CITYWIDE	2015	ACTIVE	PALMAN ELECTRIC CO.	\$1.00	\$0.73	\$0.00	\$0.10	\$0.12	\$0.00	0.00%	\$0.04	6.14%	\$0.04	10.00%	6.14%	-3.86%
124	4509GCON	2015	ACTIVE	MURPHY QUIGLEY	\$4.00	\$3.75	\$0.06	\$0.65	\$0.71	\$0.40	10.64%	\$0.06	1.64%	\$0.46	17.79%	12.28%	-5.51%
125	4935GCON	2015	ACTIVE	LOFTUS CONSTRUCTION, INC.	\$1.76	\$1.43	\$0.27	\$0.12	\$0.39	\$0.14	10.02%	\$0.06	4.46%	\$0.21	22.12%	14.48%	-7.64%
126	4255ELEC	2012	ACTIVE	FIDELITY BURGLAR & ALARM CO., INC.	\$0.13	\$0.19	\$0.00	\$0.03	\$0.03	\$0.00	0.78%	\$0.03	15.13%	\$0.03	23.56%	15.91%	-7.64%
127	4330	2016	ACTIVE	MULHERN ELECTRIC CO., INC.	\$0.28	\$0.02	\$0.00	\$0.02	\$0.02	\$0.00	0.00%	\$0.00	0.00%	\$0.00	8.00%	0.00%	-8.00%
128	4522ELEC	2012	ACTIVE	HYDE ELECTRIC GROUP	\$0.31	\$0.31	\$0.00	\$0.07	\$0.07	\$0.00	0.00%	\$0.04	12.89%	\$0.04	22.00%	12.89%	-9.11%
129	4052ELEC	2012	ACTIVE	MULHERN ELECTRIC CO., INC.	\$0.12	\$0.12	\$0.00	\$0.04	\$0.04	\$0.00	2.79%	\$0.03	23.54%	\$0.03	36.13%	26.33%	-9.80%
130	4537GCON	2011	ACTIVE	J.S. CORNELL & SON, INC.	\$1.55	\$1.63	\$0.20	\$0.15	\$0.35	\$0.06	3.48%	\$0.14	8.37%	\$0.19	22.87%	11.86%	-11.01%
131	4081MECH	2011	ACTIVE	DOLAN MECHANICAL	\$0.43	\$0.35	\$0.11	\$0.07	\$0.17	\$0.00	0.00%	\$0.09	26.33%	\$0.09	40.00%	26.33%	-13.67%
132	4136MECH	2016	ACTIVE	ALL STATES MECHANICAL, LTD.	\$0.63	\$0.09	\$0.07	\$0.06	\$0.13	\$0.00	0.00%	\$0.00	0.00%	\$0.00	20.00%	0.00%	-20.00%
133	4425GCON	2009	ACTIVE	ASSOCIATED SPECIALTY CONTRACTING	\$0.90	\$2.33	\$0.27	\$0.03	\$0.30	\$0.27	11.52%	\$0.03	1.49%	\$0.30	33.72%	13.01%	-20.71%
134	4363ROOF	2015	ACTIVE	MILESTONE CONSTRUCTION MANAGEMENT, INC.	\$0.56	\$0.01	\$0.06	\$0.07	\$0.12	\$0.00	0.00%	\$0.00	0.00%	\$0.00	22.00%	0.00%	-22.00%
135	4258SPRR	2017	ACTIVE	AFFORDABLE FIRE PROTECTION, INC.	\$0.31	\$0.26	\$0.04	\$0.02	\$0.07	\$0.00	0.00%	\$0.00	0.00%	\$0.00	22.00%	0.00%	-22.00%
136	4839ROOF	2017	ACTIVE	BELCHER ROOFING CORP.	\$0.59	\$0.43	\$0.07	\$0.07	\$0.13	\$0.00	0.00%	\$0.00	0.00%	\$0.00	22.78%	0.00%	-22.78%
137	4108GCON	2014	ACTIVE	U.S.A. ENVIRONMENTAL MANAGEMENT, INC.	\$12.63	\$10.17	\$1.39	\$4.67	\$6.06	\$0.00	0.00%	\$0.00	0.00%	\$0.00	48.00%	0.00%	-48.00%
138	4062GCON	2014	ACTIVE	PANNULLA CONSTRUCTION CO., INC.	\$0.36	\$1.42	\$0.04	\$0.34	\$0.38	\$0.02	1.69%	\$0.34	23.90%	\$0.36	103.82%	25.60%	-78.23%

PUBLIC PROPERTY ARCHIVE

		1		1	CONTRACT VALUE	PAID TO DATE	COMMITTED TO	COMMITTED TO	S COMMITTED TO	PAID TO MBE	PAID TO	PAID TO WBE	PAID TO	\$ PAID TO M/WBE			l l
NO.	BID NO.	EOP FISCAL YEAR	STATUS	PRIME	(MILLIONS)	(MILLIONS)	MBE (MILLIONS)	WBE (MILLIONS)	M/WBE (MILLIONS)	(MILLIONS)	MBE (%)	(MILLIONS)	WBE (%)	(MILLIONS)	COMMITED %	PAID %	VARIANCE
139	4085ELBE	2011	CLOSED	EDWARD J. MELONEY, INC.	\$0.45	\$0.00	\$0.06	\$0.05	\$0.12	\$0.12	0.00%	\$0.11	0.00%	\$0.22	25.65%	0.00%	0.00%
140	4447ELBR	2012	CLOSED	MCMULLEN ROOFING, INC.	\$0.32	\$0.32	\$0.05	\$0.05	\$0.09	\$0.06	17.57%	\$0.20	64.76%	\$0.26	30.05%	82.34%	52.28%
141 142	4411ELEC 4135ELEC	2012 2008	CLOSED CLOSED	JACK COHEN & CO., INC. HYDE ELECTRIC GROUP	\$0.45 \$0.24	\$0.46 \$0.29	\$0.00 \$0.02	\$0.02 \$0.01	\$0.03 \$0.04	\$0.09 \$0.06	19.27% 21.42%	\$0.02 \$0.03	4.91% 9.72%	\$0.11 \$0.09	6.00% 15.00%	24.19% 31.14%	18.19% 16.14%
143	4082ELEC	2011	CLOSED	MULHERN ELECTRIC GO., INC.	\$0.24	\$0.29	\$0.02	\$0.01	\$0.04	\$0.05	12.58%	\$0.03	7.15%	\$0.09	8.00%	19.73%	11.73%
144	4089ROOF	2011	CLOSED	MUNN ROOFING GROUP	\$0.69	\$0.70	\$0.01	\$0.60	\$0.61	\$0.04	5.94%	\$0.65	94.06%	\$0.70	88.35%	100.00%	11.65%
145	4057ELB	2012	CLOSED	SCHLEIG ELECTRIC	\$0.53	\$0.58	\$0.01	\$0.00	\$0.01	\$0.06	11.09%	\$0.00	0.00%	\$0.06	1.00%	11.09%	10.09%
146	4083MECH	2012	CLOSED	JOHN BEE, INC.	\$0.51	\$0.50	\$0.09	\$0.05	\$0.14	\$0.11	21.52%	\$0.08	15.40%	\$0.19	27.00%	36.92%	9.92%
147	4063MECH	2012	CLOSED	DEVINE BROTHERS, INC.	\$0.29	\$0.29	\$0.06	\$0.00	\$0.06	\$0.06	22.40%	\$0.02	7.74%	\$0.09	22.00%	30.14%	8.14%
148 149	4519SITE 4633GCON	2010 2012	CLOSED CLOSED	AP CONSTRUCTION ROCKPORT CONSTRUCTION GROUP, INC.	\$5.71 \$0.35	\$5.71 \$0.36	\$0.32 \$0.00	\$0.66 \$0.05	\$0.98 \$0.05	\$0.77 \$0.02	13.46% 6.63%	\$0.54 \$0.05	9.47% 13.67%	\$1.31 \$0.07	17.24% 15.00%	22.93% 20.30%	5.69% 5.30%
150	4080ELEC	2012	CLOSED	MULHERN ELECTRIC CO., INC.	\$0.35	\$0.66	\$0.00	\$0.05	\$0.20	\$0.02	0.00%	\$0.03	28.28%	\$0.19	25.00%	28.28%	3.28%
151	4657ROOF	2012	CLOSED	D. A. NOLT	\$0.23	\$0.23	\$0.04	\$0.02	\$0.06	\$0.05	21.05%	\$0.02	10.00%	\$0.07	28.00%	31.05%	3.05%
152	4532GCON	2011	CLOSED	PANNULLA CONSTRUCTION CO.	\$0.27	\$0.32	\$0.05	\$0.04	\$0.08	\$0.05	15.39%	\$0.06	18.52%	\$0.11	31.00%	33.92%	2.92%
153	4281ELBE	2014	CLOSED	SCHLEIG ELECTRIC, INC.	\$0.04	\$0.04	\$0.00	\$0.00	\$0.00	\$0.00	10.30%	\$0.00	0.00%	\$0.00	8.00%	10.30%	2.30%
154 155	4178ELEC	2011	CLOSED	HYDE ELECTRIC GROUP	\$0.32	\$0.29	\$0.06	\$0.00	\$0.06	\$0.06	22.11%	\$0.00	0.00%	\$0.06	20.00%	22.11%	2.11%
156	4083ELEC 4995GCON	2012 2013	CLOSED	PALMAN ELECTRIC CO. GESSLER CONSTRUCTION	\$0.52 \$0.35	\$0.49 \$0.35	\$0.09 \$0.00	\$0.03 \$0.35	\$0.12 \$0.35	\$0.09 \$0.00	19.02% 0.00%	\$0.03 \$0.35	5.26% 100.55%	\$0.12 \$0.35	23.00% 100.00%	100.55%	1.28% 0.55%
157	4972ELEC	2012	CLOSED	PALMAN ELECTRIC. INC.	\$0.25	\$0.24	\$0.00	\$0.04	\$0.04	\$0.00	0.00%	\$0.04	14.47%	\$0.04	14.18%	14.47%	0.29%
158	4504ROOF	2011	CLOSED	PLATO CONSTRUCTION	\$0.71	\$0.70	\$0.12	\$0.04	\$0.16	\$0.12	17.18%	\$0.04	5.05%	\$0.16	22.00%	22.24%	0.24%
159	4519MECH	2010	CLOSED	HERMAN GOLDNER CO., INC.	\$9.65	\$9.65	\$1.75	\$0.12	\$1.88	\$1.77	18.39%	\$0.12	1.28%	\$1.90	19.47%	19.67%	0.20%
160	4066GCON	2010	CLOSED	ROCKPORT CONSTRUCTION GROUP, INC.	\$0.66	\$0.70	\$0.01	\$0.11	\$0.12	\$0.02	2.65%	\$0.11	15.95%	\$0.13	18.55%	18.59%	0.04%
161 162	4972GCON 4190GCON	2012 2012	CLOSED CLOSED	DONATO SPAVENTA & SONS, INC. GESSLER CONSTRUCTION	\$1.72 \$0.62	\$1.72 \$0.69	\$0.96 \$0.10	\$0.00 \$0.51	\$0.96 \$0.62	\$0.96 \$0.08	55.66% 11.39%	\$0.00 \$0.62	0.00% 88.61%	\$0.96 \$0.69	55.66% 100.00%	55.66% 100.00%	0.00%
163	4071GCON	2012 2011	CLOSED	GESSLER CONSTRUCTION GESSLER CONSTRUCTION	\$0.62 \$0.36	\$0.69 \$0.36	\$0.10 \$0.00	\$0.51 \$0.36	\$0.62 \$0.36	\$0.08	0.00%	\$0.62 \$0.36	100.00%	\$0.69 \$0.36	100.00%	100.00%	0.00%
164	4387ELB	2014	CLOSED	MUNN ROOFING GROUP	\$0.41	\$0.36	\$0.00	\$0.41	\$0.41	\$0.00	0.00%	\$0.36	100.00%	\$0.36	100.00%	100.00%	0.00%
165	4312GCON	2011	CLOSED	GESSLER CONSTRUCTION	\$0.53	\$0.53	\$0.06	\$0.47	\$0.53	\$0.00	0.00%	\$0.53	100.00%	\$0.53	100.00%	100.00%	0.00%
166	4179GCON	2012	CLOSED	GESSLER CONSTRUCTION	\$0.42	\$0.47	\$0.08	\$0.33	\$0.42	\$0.00	0.00%	\$0.47	100.00%	\$0.47	100.00%	100.00%	0.00%
167	4073GCON	2010	CLOSED	GESSLER CONSTRUCTION	\$0.46	\$0.52	\$0.00	\$0.46	\$0.46	\$0.00	0.00%	\$0.52	100.00%	\$0.52	100.00%	100.00%	0.00%
168 169	4662GCON 4303GCON	2012 2010	CLOSED	GESSLER CONSTRUCTION BUILDING RESTORATION	\$0.50 \$0.28	\$0.64 \$0.35	\$0.10 \$0.24	\$0.40 \$0.04	\$0.50 \$0.28	\$0.00 \$0.04	0.00% 11.85%	\$0.64 \$0.31	100.00% 88.15%	\$0.64 \$0.35	100.00% 100.00%	100.00%	0.00%
170	4306GCON	2010	CLOSED	SMITH CONSTRUCTION CO.	\$2.37	\$2.37	\$2.35	\$0.04	\$2.37	\$2.35	99.11%	\$0.31	0.89%	\$2.37	100.00%	100.00%	0.00%
171	4196PLUM	2012	CLOSED	JOHN J. BEE, INC.	\$0.09	\$0.09	\$0.01	\$0.02	\$0.02	\$0.01	7.76%	\$0.02	18.66%	\$0.02	26.43%	26.43%	0.00%
172	4338SPRK	2012	CLOSED	FIRE PROTECTION INDUSTRIES	\$0.99	\$0.84	\$0.00	\$0.08	\$0.08	\$0.00	0.00%	\$0.07	8.01%	\$0.07	8.12%	8.01%	-0.10%
173	4519ELEC	2010	CLOSED	MULHERN ELECTRIC CO., INC.	\$10.20	\$10.20	\$1.23	\$0.76	\$2.00	\$1.21	11.92%	\$0.76	7.50%	\$1.98	19.60%	19.41%	-0.19%
174	4088ROOF	2011	CLOSED	MCMULLEN ROOFING, INC.	\$0.58	\$0.61	\$0.09	\$0.06	\$0.14	\$0.09	14.82%	\$0.06	10.06%	\$0.15	25.08%	24.88%	-0.20%
175 176	4178MECH 4084ELBE	2011 2012	CLOSED	EDWARD J. MELONEY, INC. HYDE ELECTRIC GROUP	\$0.87 \$0.47	\$0.89 \$0.48	\$0.12 \$0.06	\$0.11 \$0.04	\$0.22 \$0.09	\$0.12 \$0.06	12.97% 11.43%	\$0.11 \$0.04	12.21% 8.02%	\$0.22 \$0.09	25.65% 20.00%	25.17% 19.45%	-0.48% -0.55%
177	4623PLUM	2012	CLOSED	DOLAN MECHANICAL	\$0.47	\$0.65	\$0.03	\$0.04	\$0.04	\$0.06	15.51%	\$0.04	3.56%	\$0.12	20.00%	19.43%	-0.93%
178	4539GCON	2011	CLOSED	J.S. CORNELL & SON, INC.	\$0.74	\$0.74	\$0.20	\$0.00	\$0.20	\$0.18	24.77%	\$0.01	1.22%	\$0.19	27.00%	25.99%	-1.01%
179	4519PLUM	2010	CLOSED	AT CHADWICK CO., INC.	\$4.25	\$4.25	\$0.55	\$0.37	\$0.92	\$0.52	12.17%	\$0.36	8.43%	\$0.88	21.66%	20.60%	-1.06%
180	4170GCONR	2011	CLOSED	PANNULLA CONSTRUCTION CO.	\$0.36	\$0.45	\$0.03	\$0.07	\$0.09	\$0.03	6.53%	\$0.08	18.14%	\$0.11	26.00%	24.68%	-1.32%
181	4519ELGB	2010	CLOSED	DJ KEATING	\$24.50	\$24.50	\$4.42	\$3.65	\$8.07	\$4.18	17.06%	\$3.56	14.54%	\$7.74	32.96%	31.59%	-1.37%
182 183	4084ELBG 4529MECH	2012 2010	CLOSED CLOSED	ROCKPORT CONSTRUCTION GROUP, INC. EDWARD J. MELONEY, INC.	\$0.29 \$1.08	\$0.30 \$1.07	\$0.04 \$0.15	\$0.00 \$0.14	\$0.04 \$0.29	\$0.03 \$0.14	11.81% 13.10%	\$0.00 \$0.13	0.00% 12.33%	\$0.03 \$0.27	13.21% 26.86%	11.81% 25.43%	-1.40% -1.43%
184	4281ELBG	2014	CLOSED	J.P.C. GROUP. INC.	\$0.25	\$0.25	\$0.04	\$0.01	\$0.05	\$0.04	15.10%	\$0.13	4.08%	\$0.27	20.74%	19.12%	-1.62%
185	4357ELEC	2011	CLOSED	JACK COHEN & CO., INC.	\$0.58	\$0.63	\$0.12	\$0.00	\$0.12	\$0.12	18.28%	\$0.00	0.00%	\$0.12	20.00%	18.28%	-1.72%
186	4081ELEC	2011	CLOSED	JACK COHEN & CO., INC.	\$0.50	\$0.52	\$0.10	\$0.02	\$0.12	\$0.09	18.30%	\$0.02	4.82%	\$0.12	25.00%	23.13%	-1.87%
187	4525GCON	2011	CLOSED	DONATO SPAVENTA & SONS, INC.	\$0.28	\$0.31	\$0.06	\$0.00	\$0.06	\$0.06	18.07%	\$0.00	0.00%	\$0.06	20.00%	18.07%	-1.93%
188 189	4085ELBG	2011 2014	CLOSED	PANNULLA CONSTRUCTION CO.	\$0.56 \$0.88	\$0.56	\$0.00 \$0.08	\$0.12	\$0.12	\$0.00 \$0.08	0.00% 7.20%	\$0.11	19.29%	\$0.11	21.98% 13.94%	19.29% 11.00%	-2.69% -2.94%
189	4065GCON 4669GCON	2014 2012	CLOSED	MURPHY QUIGLEY CO., INC. MURPHY QUIGLEY CO., INC.	\$0.88 \$0.21	\$1.04 \$0.35	\$0.08 \$0.05	\$0.04 \$0.01	\$0.12 \$0.05	\$0.08 \$0.07	19.73%	\$0.04 \$0.01	3.79% 3.29%	\$0.11 \$0.08	13.94% 26.00%	11.00% 23.02%	-2.94% -2.98%
191	4437GCON	2012	CLOSED	AP CONSTRUCTION	\$0.21	\$0.87	\$0.06	\$0.22	\$0.28	\$0.05	5.94%	\$0.01	22.82%	\$0.25	31.96%	28.76%	-3.20%
192	4568GCON	2011	CLOSED	AP CONSTRUCTION	\$3.90	\$4.60	\$1.08	\$0.26	\$1.33	\$1.12	24.42%	\$0.29	6.29%	\$1.41	34.16%	30.71%	-3.44%
193	4728ELEC	2012	CLOSED	C.A.D. ELECTRIC	\$0.74	\$0.81	\$0.31	\$0.04	\$0.35	\$0.34	41.79%	\$0.01	1.60%	\$0.35	47.00%	43.40%	-3.60%
194	4037GCON	2011	CLOSED	DONATO SPAVENTA & SONS, INC.	\$0.49	\$0.41	\$0.07	\$0.03	\$0.10	\$0.06	13.68%	\$0.01	3.25%	\$0.07	21.00%	16.93%	-4.07%
195 196	4623MECH 4059GCON	2012 2011	CLOSED	DOLAN MECHANICAL DONATO SPAVENTA & SONS, INC.	\$0.40 \$0.75	\$1.74 \$0.94	\$0.06 \$0.15	\$0.01 \$0.08	\$0.07 \$0.23	\$0.20 \$0.16	11.20% 16.84%	\$0.04 \$0.08	2.13% 8.43%	\$0.23 \$0.24	18.00% 30.00%	13.33% 25.27%	-4.67% -4.73%
197	4519ELBSITE	2011	CLOSED	AP CONSTRUCTION	\$2.86	\$2.86	\$0.15	\$0.08	\$1.24	\$1.01	35.34%	\$0.08	2.50%	\$1.08	43.40%	37.84%	-5.57%
198	4474GCON	2011	CLOSED	SERAVALLI, INC.	\$0.29	\$0.33	\$0.01	\$0.06	\$0.07	\$0.01	3.78%	\$0.05	14.63%	\$0.06	24.00%	18.42%	-5.58%
199	4159GCON	2010	CLOSED	PANNULLA CONSTRUCTION CO.	\$0.39	\$0.50	\$0.06	\$0.04	\$0.10	\$0.06	11.50%	\$0.04	8.66%	\$0.10	26.00%	20.16%	-5.84%
200	4495GCON	2012	CLOSED	AP CONSTRUCTION	\$0.49	\$0.52	\$0.09	\$0.23	\$0.32	\$0.06	11.99%	\$0.24	46.17%	\$0.30	64.19%	58.16%	-6.03%
201	4501ELEC	2011	CLOSED	PALMAN ELECTRIC CO.	\$0.56	\$0.61	\$0.18	\$0.00	\$0.18	\$0.15	25.03%	\$0.00	0.00%	\$0.15	32.00%	25.03%	-6.97%
202 203	4191GCON 4022MECH	2010 2012	CLOSED CLOSED	DJ KEATING HERMAN GOLDNER CO., INC.	\$15.46 \$1.38	\$13.09 \$1.43	\$3.09 \$0.41	\$1.08 \$0.02	\$4.17 \$0.43	\$1.84 \$0.27	14.05% 18.97%	\$0.51 \$0.02	3.93% 1.51%	\$2.35 \$0.29	27.00% 31.04%	17.98% 20.48%	-9.02% -10.56%
203	4568PLUM	2012	CLOSED	AP CONSTRUCTION	\$0.25	\$0.27	\$0.05	\$0.02 \$0.01	\$0.43	\$0.27	9.94%	\$0.02	5.16%	\$0.29 \$0.04	26.17%	15.10%	-11.07%
205	4636GCON	2011	CLOSED	BRIGHTLINE CONSTRUCTION, INC.	\$0.34	\$0.44	\$0.06	\$0.06	\$0.12	\$0.07	16.45%	\$0.03	7.40%	\$0.10	35.00%	23.85%	-11.15%
206	4033MECH	2011	CLOSED	FIVE STAR, INC.	\$0.35	\$0.39	\$0.07	\$0.02	\$0.09	\$0.03	8.06%	\$0.02	5.92%	\$0.05	27.00%	13.98%	-13.02%
207	4315GCON	2012	CLOSED	BRIGHTLINE CONSTRUCTION, INC.	\$0.58	\$0.58	\$0.10	\$0.08	\$0.18	\$0.08	13.04%	\$0.03	4.81%	\$0.10	31.00%	17.84%	-13.15%
208 209	4508 4082MECH	2012 2012	CLOSED	BRIGHTLINE CONSTRUCTION, INC. SANTAPAUL CORP. T/A LIMA OC.	\$0.38 \$0.66	\$0.46	\$0.06 \$0.25	\$0.07	\$0.13 \$0.29	\$0.05	11.00% 23.67%	\$0.05	9.79% 7.21%	\$0.10 \$0.19	34.00% 44.19%	20.79% 30.88%	-13.21%
210	4082MECH 4501PLUM	2012 2011	CLOSED	SANTAPAUL CORP. 1/A LIMA OC SANTAPAUL CORP. T/A LIMA OC	\$0.66 \$0.45	\$0.62 \$0.49	\$0.25 \$0.21	\$0.04 \$0.00	\$0.29 \$0.21	\$0.15 \$0.15	23.67%	\$0.04 \$0.00	7.21% 0.00%	\$0.19 \$0.15	44.19% 47.55%	30.88% 29.82%	-13.31% -17.73%
211	4527GCON	2012	CLOSED	BRIGHTLINE CONSTRUCTION, INC.	\$0.51	\$0.51	\$0.06	\$0.26	\$0.33	\$0.00	0.00%	\$0.17	32.88%	\$0.17	64.00%	32.88%	-31.12%
212	4623GCON	2012	CLOSED	HUNTER ROBERTS CONSTRUCTION GROUP	\$1.90	\$7.99	\$0.83	\$0.74	\$1.57	\$1.56	19.51%	\$0.73	9.15%	\$2.29	82.45%	28.66%	-53.79%
213	4623ELEC	2012	CLOSED	MULHERN ELECTRIC CO., INC.	\$0.43	\$2.04	\$0.25	\$0.10	\$0.35	\$0.25	12.35%	\$0.10	4.89%	\$0.35	82.60%	17.24%	-65.36%
214	4136GCON	2016	PLANNING	JPC GROUP	\$0.50	\$0.00	\$0.02	\$0.02	\$0.05	\$0.00	NO DATA	\$0.00	NO DATA	\$0.00	10.00%	NO DATA	NO DATA

PUBLIC PROPERTY ARCHIVE

NO.	BID NO.	EOP FISCAL YEAR	STATUS	PRIME	CONTRACT VALUE (MILLIONS)		COMMITTED TO MBE (MILLIONS)	COMMITTED TO WBE (MILLIONS)	\$ COMMITTED TO M/WBE (MILLIONS)	PAID TO MBE (MILLIONS)	PAID TO MBE (%)	PAID TO WBE (MILLIONS)	PAID TO WBE (%)	\$ PAID TO M/WBE (MILLIONS)	COMMITED %	PAID %	VARIANCE
215	4320GCON	2014	PLANNING	DONATO SPAVENTA & SONS, INC.	\$0.48	\$0.00	\$0.05	\$0.04	\$0.09	\$0.00	NO DATA	\$0.00	NO DATA	\$0.00	18.00%	NO DATA	NO DATA
216	4162PLUM	2013	PLANNING	DEVINE BROTHERS, INC.	\$0.83	\$0.00	\$0.21	\$0.00	\$0.21	\$0.00	NO DATA	\$0.00	NO DATA	\$0.00	25.00%	NO DATA	NO DATA
217	4221GCON - CITYWIDE	2015	PLANNING	PRESTIGE BUILDING CO.	\$5.00	\$0.00	\$0.00	\$0.00	\$0.00	\$0.00	NO DATA	\$0.00	NO DATA	\$0.00	0.00%	NO DATA	NO DATA
218	4108ELB	2016	PLANNING	JOHN BEE, INC.	\$0.59	\$0.00	\$0.09	\$0.06	\$0.15	\$0.00	NO DATA	\$0.00	NO DATA	\$0.00	25.99%	NO DATA	NO DATA
219	4108GCOE	2016	PLANNING	D.A. NOLT, INC.	\$14.82	\$0.00	\$2.67	\$2.22	\$4.89	\$0.00	NO DATA	\$0.00	NO DATA	\$0.00	33.00%	NO DATA	NO DATA
220	4903GCON	2017	PLANNING	J.P.C. GROUP, INC.	\$0.63	\$0.00	\$0.09	\$0.03	\$0.13	\$0.00	NO DATA	\$0.00	NO DATA	\$0.00	20.00%	NO DATA	NO DATA
221	4911ABST	2017	PLANNING	ASSOCIATED SPECIALTY CONTRACTING	\$1.50	\$0.00	\$0.00	\$0.00	\$0.00	\$0.00	NO DATA	\$0.00	NO DATA	\$0.00	0.00%	NO DATA	NO DATA
222	4429ROOF	2017	PLANNING	KURTZ CONSTRUCTION COMPANY	\$0.11	\$0.00	\$0.00	\$0.02	\$0.02	\$0.00	NO DATA	\$0.00	NO DATA	\$0.00	17.00%	NO DATA	NO DATA

STREETS

FISCAL YEAR 2017

NO	BID NO.	EOP FISCAL YEAR	STATUS	PRIME	CONTRACT VALUE	PAID TO DATE	COMMITTED TO	COMMITTED TO	\$ COMMITTED TO	PAID TO MBE	PAID TO MBE (%)	PAID TO WBE	PAID TO WBE (%)	\$ PAID TO M/WBE	COMMITED %	PAID %	VARIANCE
					(MILLIONS)	(MILLIONS)	MBE (MILLIONS)	WBE (MILLIONS)	M/WBE (MILLIONS)	(MILLIONS)		(MILLIONS)		(MILLIONS)			
1	3779	2015	ACTIVE	JAMES J. ANDERSON CONSTRUCTION CO., INC.	\$0.37	\$0.05	\$0.00	\$0.04	\$0.04	\$0.00	0.00%	\$0.05	100.00%	\$0.05	10.44%	100.00%	89.56%
2	3768	2015	ACTIVE	SERAVALLI, INC.	\$5.65	\$4.86	\$0.28	\$0.57	\$0.85	\$0.34	7.02%	\$1.12	23.11%	\$1.47	15.05%	30.13%	15.08%
3	3797	2015	ACTIVE	JAMES J. ANDERSON CONSTRUCTION CO., INC.	\$0.41	\$0.24	\$0.00	\$0.04	\$0.04	\$0.00	0.00%	\$0.05	23.16%	\$0.05	10.59%	23.16%	12.57%
4	3806	2016	ACTIVE	JAMES J. ANDERSON CONSTRUCTION CO.	\$0.50	\$0.44	\$0.00	\$0.05	\$0.05	\$0.00	0.00%	\$0.10	21.89%	\$0.10	10.00%	21.89%	11.89%
5	3802	2016	ACTIVE	TONY DEPAUL & SON	\$1.90	\$1.18	\$0.10	\$0.48	\$0.58	\$0.17	14.55%	\$0.25	21.07%	\$0.42	30.67%	35.62%	4.95%
6	3757R	2014	ACTIVE	CARR & DUFF, INC.	\$0.35	\$0.10	\$0.00	\$0.02	\$0.02	\$0.00	0.00%	\$0.01	9.19%	\$0.01	5.00%	9.19%	4.19%
7	3801	2015	ACTIVE	JAMES J. ANDERSON CONSTRUCTION CO., INC.	\$2.54	\$2.67	\$0.13	\$0.05	\$0.18	\$0.14	5.08%	\$0.12	4.41%	\$0.25	7.08%	9.49%	2.41%
8	3816	2016	ACTIVE	SOUTH STATE, INC.	\$2.78	\$1.77	\$0.22	\$0.58	\$0.79	\$0.15	8.31%	\$0.40	22.46%	\$0.54	28.52%	30.78%	2.26%
9	3813	2016	ACTIVE	BULK STORAGE, INC.	\$0.21	\$0.19	\$0.02	\$0.01	\$0.03	\$0.02	13.01%	\$0.01	4.71%	\$0.03	16.00%	17.72%	1.72%
10	3735	2013	ACTIVE	JAMES J. ANDERSON CONSTRUCTION CO., INC.	\$15.35	\$11.82	\$0.00	\$4.14	\$4.14	\$0.00	0.00%	\$3.38	28.58%	\$3.38	27.00%	28.58%	1.58%
11	3738	2013	ACTIVE	TONY DEPAUL & SON	\$2.28	\$2.14	\$0.05	\$0.08	\$0.13	\$0.03	1.35%	\$0.13	6.06%	\$0.16	5.85%	7.40%	1.55%
12	3750	2013	ACTIVE	TONY DEPAUL & SON	\$1.91	\$2.40	\$0.04	\$0.12	\$0.16	\$0.06	2.36%	\$0.16	6.87%	\$0.22	8.35%	9.23%	0.88%
13	3803	2016	ACTIVE	ROCKPORT CONSTRUCTION GROUP, INC.	\$0.48	\$0.43	\$0.05	\$0.00	\$0.05	\$0.05	11.00%	\$0.00	0.00%	\$0.05	10.44%	11.00%	0.56%
14	3774	2014	ACTIVE	JAMES J. ANDERSON CONSTRUCTION CO., INC.	\$2.69	\$2.16	\$0.10	\$0.08	\$0.18	\$0.07	3.14%	\$0.08	3.72%	\$0.15	6.53%	6.86%	0.33%
15	3766	2014	ACTIVE	RAMOS & ASSOCIATES, INC.	\$0.55	\$0.55	\$0.55	\$0.00	\$0.55	\$0.55	100.00%	\$0.00	0.00%	\$0.55	100.00%	100.00%	0.00%
16	3775	2015	ACTIVE	RAMOS & ASSOCIATES, INC.	\$0.15	\$0.87	\$0.14	\$0.00	\$0.15	\$0.87	100.00%	\$0.00	0.00%	\$0.87	100.00%	100.00%	0.00%
17	3819	2016	ACTIVE	JAMES J. ANDERSON CONSTRUCTION CO.	\$3.53	\$3.27	\$0.10	\$0.43	\$0.53	\$0.05	1.58%	\$0.30	9.09%	\$0.35	15.07%	10.67%	-4.40%
18	3818ELB	2016	ACTIVE	BUCKLEY & CO., INC.	\$0.46	\$0.45	\$0.00	\$0.03	\$0.03	\$0.00	0.00%	\$0.00	0.33%	\$0.00	7.14%	0.33%	-6.81%
19	3795	2016	ACTIVE	DOLAN MECHANICAL	\$0.47	\$0.40	\$0.07	\$0.03	\$0.09	\$0.04	9.15%	\$0.00	0.00%	\$0.04	20.00%	9.15%	-10.85%
20	3767	2014	ACTIVE	MILESTONE CONSTRUCTION MANAGEMENT, INC.	\$1.28	\$1.84	\$0.19	\$0.18	\$0.37	\$0.18	9.94%	\$0.09	4.92%	\$0.27	29.14%	14.87%	-14.27%
21	3792	2016	ACTIVE	MILESTONE CONSTRUCTION MANAGEMENT, INC.	\$1.76	\$1.72	\$0.53	\$0.06	\$0.58	\$0.31	17.98%	\$0.00	0.00%	\$0.31	33.21%	17.98%	-15.23%

STREETS ARCHIVE

					CONTRACT VALUE	PAID TO DATE	COMMITTED TO	COMMITTED TO	S COMMITTED TO	PAID TO MBE	PAID TO	PAID TO WBE	PAID TO	S PAID TO M/WBE			
NO.	BID NO.	EOP FISCAL YEAR	STATUS	PRIME	(MILLIONS)	(MILLIONS)	MBE (MILLIONS)	WBE (MILLIONS)	M/WBE (MILLIONS)	(MILLIONS)	MBE (%)	(MILLIONS)	WBE (%)	(MILLIONS)	COMMITED %	PAID %	VARIANCE
22	3756	2014	CLOSED	TONY DEPAUL & SON	\$0.00	\$0.00	\$0.00	\$0.00	\$0.00	\$0.00	NO DATA	\$0.00	NO DATA	\$0.00	NO DATA	NO DATA	NO DATA
23	3763	2014	CLOSED	GESSLER CONSTRUCTION	\$0.38	\$0.00	\$0.00	\$0.38	\$0.38	\$0.00	NO DATA	\$0.00	NO DATA	\$0.00	100.00%	NO DATA	NO DATA
24	3743	2013	CLOSED	ZONE STRIPING, INC.	\$0.60	\$0.00	\$0.00	\$0.02	\$0.02	\$0.00	NO DATA	\$0.00	NO DATA	\$0.00	3.40%	NO DATA	NO DATA
25	3736	2012	CLOSED	CARR & DUFF, INC.	\$0.56	\$0.43	\$0.00	\$0.03	\$0.03	\$0.19	45.70%	\$0.05	12.27%	\$0.25	5.11%	57.97%	52.86%
26	3753	2014	CLOSED	JAMES J. ANDERSON CONSTRUCTION CO.	\$0.30	\$0.23	\$0.00	\$0.01	\$0.01	\$0.00	0.00%	\$0.10	42.36%	\$0.10	2.04%	42.36%	40.32%
27	3563	2009	CLOSED	FIVE STAR, INC.	\$0.37	\$0.38	\$0.00	\$0.10	\$0.10	\$0.00	0.00%	\$0.21	54.79%	\$0.21	27.00%	54.79%	27.79%
28	3702	2011	CLOSED	SERAVALLI, INC.	\$15.84	\$16.42	\$0.70	\$2.52	\$3.22	\$0.63	3.85%	\$4.97	30.29%	\$5.60	20.35%	34.14%	13.79%
29	3672	2009	CLOSED	JAMES J. ANDERSON CONSTRUCTION CO.	\$0.73	\$0.71	\$0.04	\$0.02	\$0.06	\$0.04	5.81%	\$0.09	13.00%	\$0.13	8.10%	18.81%	10.71%
30	3701	2010	CLOSED	JAMES J. ANDERSON CONSTRUCTION CO.	\$0.79	\$0.65	\$0.04	\$0.02	\$0.06	\$0.04	5.74%	\$0.08	12.29%	\$0.12	7.40%	18.03%	10.63%
31	3778	2015	CLOSED	CARUSONE CONSTRUCTION, INC.	\$2.75	\$2.06	\$0.22	\$0.30	\$0.51	\$0.33	15.95%	\$0.25	12.09%	\$0.58	18.71%	28.04%	9.34%
32	3666	2009	CLOSED	GESSLER CONSTRUCTION	\$0.25	\$0.28	\$0.03	\$0.01	\$0.04	\$0.01	3.91%	\$0.05	17.95%	\$0.06	15.00%	21.87%	6.87%
33	3751	2013	CLOSED	BUCKLEY & CO., INC.	\$1.29	\$1.38	\$0.07	\$0.07	\$0.14	\$0.13	9.26%	\$0.08	5.81%	\$0.21	10.70%	15.07%	4.37%
34	3727	2011	CLOSED	JAMES J. ANDERSON CONSTRUCTION CO.	\$1.42	\$1.42	\$0.06	\$0.05	\$0.11	\$0.07	4.68%	\$0.10	7.31%	\$0.17	7.95%	11.99%	4.04%
35	3726	2011	CLOSED	TONY DEPAUL & SON	\$0.97	\$0.97	\$0.02	\$0.03	\$0.05	\$0.02	1.56%	\$0.07	7.24%	\$0.09	5.56%	8.80%	3.24%
36	3728	2012	CLOSED	JAMES J. ANDERSON CONSTRUCTION CO.	\$1.79	\$1.62	\$0.06	\$0.05	\$0.12	\$0.05	2.86%	\$0.10	5.88%	\$0.14	6.50%	8.73%	2.23%
37	3741	2012	CLOSED	JAMES J. ANDERSON CONSTRUCTION CO.	\$0.33	\$0.33	\$0.00	\$0.01	\$0.01	\$0.00	0.00%	\$0.01	3.87%	\$0.01	1.82%	3.87%	2.05%
38	3746	2013	CLOSED	ANTHONY BIDDLE CONTRACTORS, INC.	\$0.23	\$0.19	\$0.01	\$0.01	\$0.02	\$0.01	7.20%	\$0.01	4.13%	\$0.02	10.12%	11.33%	1.21%
39	3729	2011	CLOSED	JAMES J. ANDERSON CONSTRUCTION CO.	\$0.25	\$0.27	\$0.00	\$0.01	\$0.01	\$0.00	0.00%	\$0.01	2.96%	\$0.01	2.00%	2.96%	0.96%
40	3739ELB	2012	CLOSED	J.P.C. GROUP, INC.	\$1.16	\$1.19	\$0.01	\$0.00	\$0.01	\$0.02	1.83%	\$0.00	0.10%	\$0.02	1.16%	1.93%	0.77%
41	3700	2010	CLOSED	JAMES J. ANDERSON CONSTRUCTION CO.	\$0.83	\$0.72	\$0.04	\$0.07	\$0.11	\$0.03	4.10%	\$0.07	9.81%	\$0.10	13.29%	13.92%	0.63%
42	3670	0	CLOSED	TONY DEPAUL & SON	\$0.71	\$0.78	\$0.03	\$0.01	\$0.04	\$0.03	4.23%	\$0.01	1.37%	\$0.04	5.10%	5.59%	0.49%
43	3711	2012	CLOSED	DONATO SPAVENTA & SONS, INC.	\$0.38	\$0.44	\$0.02	\$0.02	\$0.04	\$0.02	5.06%	\$0.02	5.23%	\$0.05	10.00%	10.29%	0.29%
44	3752	2013	CLOSED	GESSLER CONSTRUCTION	\$0.38	\$0.30	\$0.38	\$0.00	\$0.38	\$0.30	100.00%	\$0.00	0.00%	\$0.30	100.00%	100.00%	0.00%
45	3758	2014	CLOSED	CARR & DUFF, INC.	\$0.25	\$0.25	\$0.00	\$0.14	\$0.14	\$0.00	0.00%	\$0.14	54.16%	\$0.14	54.16%	54.16%	0.00%
46	3674	2010	CLOSED	JAMES J. ANDERSON CONSTRUCTION CO.	\$0.45	\$0.39	\$0.01	\$0.01	\$0.03	\$0.01	3.44%	\$0.01	1.99%	\$0.02	5.60%	5.42%	-0.18%
47	3772	2014	CLOSED	SERAVALLI, INC.	\$0.60	\$0.57	\$0.06	\$0.09	\$0.15	\$0.06	10.36%	\$0.08	13.86%	\$0.14	25.03%	24.22%	-0.81%
48	3675	2010	CLOSED	TONY DEPAUL & SON	\$0.92	\$0.78	\$0.05	\$0.01	\$0.06	\$0.02	3.04%	\$0.01	0.79%	\$0.03	6.73%	3.83%	-2.90%
49	3695	2014	CLOSED	THOMAS P. CARNEY, INC	\$2.04	\$2.01	\$1.04	\$0.06	\$1.11	\$0.97	48.03%	\$0.06	3.17%	\$1.03	54.13%	51.20%	-2.93%
50	3737	2012	CLOSED	ASPHALT PAVING SYSTEMS, INC.	\$1.45	\$1.21	\$0.02	\$0.06	\$0.08	\$0.02	1.97%	\$0.00	0.38%	\$0.03	5.39%	2.35%	-3.04%
51	3678	2009	CLOSED	MARCOR REMEDIATION, INC.	\$0.48	\$0.61	\$0.08	\$0.00	\$0.08	\$0.05	8.74%	\$0.00	0.00%	\$0.05	15.92%	8.74%	-7.18%
52	3673	2010	CLOSED	JAMES J. ANDERSON CONSTRUCTION CO.	\$0.75	\$0.89	\$0.09	\$0.07	\$0.16	\$0.05	5.87%	\$0.07	7.99%	\$0.12	21.49%	13.87%	-7.63%
53	3733	2012	CLOSED	BRIGHTLINE CONSTRUCTION, INC.	\$1.47	\$1.45	\$0.00	\$0.29	\$0.29	\$0.00	0.00%	\$0.17	11.43%	\$0.17	19.64%	11.43%	-8.21%
54	3769	2014	CLOSED	TONY DEPAUL & SON	\$0.82	\$0.42	\$0.11	\$0.00	\$0.11	\$0.02	5.14%	\$0.00	0.44%	\$0.02	13.81%	5.57%	-8.24%
55	3717	2012	CLOSED	MILESTONE CONSTRUCTION MANAGEMENT, INC.	\$1.40	\$1.50	\$0.00	\$0.27	\$0.27	\$0.00	0.00%	\$0.15	9.92%	\$0.15	19.57%	9.92%	-9.65%
56	3683	2009	CLOSED	TALLEY BROTHERS, INC.	\$0.25	\$0.21	\$0.05	\$0.02	\$0.07	\$0.01	5.44%	\$0.01	5.03%	\$0.02	27.05%	10.47%	-16.58%
57	3691	2011	CLOSED	MILESTONE CONSTRUCTION MANAGEMENT, INC.	\$0.55	\$0.00	\$0.02	\$0.11	\$0.13	\$0.00	0.00%	\$0.00	0.00%	\$0.00	22.94%	0.00%	-22.94%
58	3745	2013	PLANNING	ZONE STRIPING, INC.	\$0.75	\$0.00	\$0.00	\$0.11	\$0.11	\$0.00	NO DATA	\$0.00	NO DATA	\$0.00	14.06%	NO DATA	NO DATA
59	3744	2013	PLANNING	ZONE STRIPING, INC.	\$0.80	\$0.00	\$0.00	\$0.15	\$0.15	\$0.00	NO DATA	\$0.00	NO DATA	\$0.00	19.00%	NO DATA	NO DATA
60	3798	2017		TONY DEPAUL & SON	\$0.00	\$0.00	\$0.00	\$0.00	\$0.00	\$0.00	NO DATA	\$0.00	NO DATA	\$0.00	NO DATA	NO DATA	NO DATA
61	3798	2017		TONY DEPAUL & SON	\$0.00	\$0.00	\$0.00	\$0.00	\$0.00	\$0.00	NO DATA	\$0.00	NO DATA	\$0.00	NO DATA	NO DATA	NO DATA
62	3820	2017	PLANNING	JAMES J. ANDERSON CONSTRUCTION CO.	\$0.94	\$0.00	\$0.00	\$0.10	\$0.10	\$0.00	NO DATA	\$0.00	NO DATA	\$0.00	10.30%	NO DATA	NO DATA

WATER FISCAL YEAR 2017

NO.	BID NO.	EOP FISCAL YEAR	STATUS	PRIME	CONTRACT VALUE	PAID TO DATE	COMMITTED TO	COMMITTED TO WBF (MILLIONS)	\$ COMMITTED TO M/WBI	E PAID TO MBE	PAID TO MBE	PAID TO WBE	PAID TO WBE	\$ PAID TO M/WBE	COMMITED %	PAID %	VARIANCE
1	2888	2017	ACTIVE	AP CONSTRUCTION	\$4.93	\$0.59	\$0.74	\$0.49	\$1.24	\$0.20	33.26%	\$0.48	81.08%	\$0.67	25.10%	114.34%	89.24%
2	2037	2015	ACTIVE	WEST ROOFING SYSTEMS, INC.	\$0.72	\$0.00	\$0.14	\$0.00	\$0.15	\$0.00	0.00%	\$0.00	100.00%	\$0.00	20.07%	100.00%	79.93%
3	2536	2013	ACTIVE	MINISCALCO CONSTRUCTION	\$1.06	\$1.40	\$0.23	\$0.02	\$0.25	\$1.36	96.84%	\$0.04	3.16%	\$1.40	23.30%	100.00%	76.70%
4	2051	2016	ACTIVE	KAISER MECHANICAL	\$0.16	\$0.01	\$0.02	\$0.03	\$0.06	\$0.00	0.00%	\$0.01	100.00%	\$0.01	35.00%	100.00%	65.00%
5	2761 2846	2016 2016	ACTIVE ACTIVE	TOWNSCAPES, INC. JPC GROUP	\$0.43 \$2.27	\$0.06 \$1.26	\$0.06 \$0.00	\$0.00 \$0.53	\$0.06 \$0.53	\$0.03 \$0.00	48.91% 0.00%	\$0.00 \$0.72	0.00% 56.99%	\$0.03 \$0.72	13.00% 23.13%	48.91% 56.99%	35.91% 33.86%
7	2040	2016	ACTIVE	SERAVALLI, INC.	\$5.31	\$1.26	\$0.80	\$0.53	\$0.53 \$1.33	\$0.52	32.03%	\$0.72 \$0.36	22.30%	\$0.72 \$0.88	25.13%	54.33%	29.23%
8	2059	2016	ACTIVE	EJ ELECTRIC	\$4.56	\$2.58	\$0.70	\$0.46	\$1.16	\$0.67	26.08%	\$0.72	28.05%	\$1.40	25.50%	54.13%	28.63%
9	2315	2013	ACTIVE	ALL STATE POWER-VAC, INC.	\$1.06	\$0.68	\$0.01	\$0.01	\$0.02	\$0.08	12.40%	\$0.09	13.65%	\$0.18	2.00%	26.05%	24.05%
10	2740	2016	ACTIVE	NELLO CONSTRUCTION	\$4.12	\$0.77	\$0.62	\$0.41	\$1.03	\$0.25	32.06%	\$0.12	15.69%	\$0.37	25.00%	47.75%	22.75%
11	2312	2013	ACTIVE	ALL STATE POWER-VAC, INC.	\$1.25	\$0.70	\$0.13	\$0.13	\$0.25	\$0.14	20.64%	\$0.14	20.57%	\$0.29	20.00%	41.20%	21.20%
12	2861	2014 2015	ACTIVE ACTIVE	C&T ASSOCIATES, INC. PAI MAN FLECTRIC CO.	\$0.94	\$0.93 \$2.28	\$0.11 \$0.89	\$0.06 \$0.59	\$0.16	\$0.10	11.04% 18.99%	\$0.23	25.09% 19.94%	\$0.34	17.44% 20.78%	36.12% 38.93%	18.68% 18.16%
13	2041 2896	2015	ACTIVE	MINISCALCO CONSTRUCTION	\$7.12 \$3.01	\$2.28 \$2.84	\$0.89 \$0.54	\$0.59	\$1.48 \$0.84	\$0.43 \$1.08	18.99% 38.23%	\$0.46 \$0.20	19.94% 7.04%	\$0.89 \$1.28	27.80%	38.93% 45.28%	17.48%
15	2387	2013	ACTIVE	PETRONGOLO CONSTRUCTION	\$0.87	\$0.75	\$0.08	\$0.07	\$0.14	\$0.15	20.02%	\$0.20	11.86%	\$0.24	16.50%	31.87%	15.37%
16	2773	2017	ACTIVE	SERAVALLI, INC.	\$2.13	\$1.32	\$0.32	\$0.21	\$0.54	\$0.32	24.14%	\$0.21	15.61%	\$0.52	25.10%	39.75%	14.65%
17	2760	2016	ACTIVE	J.P.C. GROUP, INC.	\$1.06	\$1.22	\$0.18	\$0.09	\$0.28	\$0.40	33.18%	\$0.08	6.85%	\$0.49	25.98%	40.03%	14.06%
18	2027	2017	ACTIVE	AP CONSTRUCTION	\$14.26	\$4.09	\$2.14	\$1.44	\$3.58	\$1.14	27.85%	\$0.39	9.64%	\$1.53	25.10%	37.49%	12.39%
19	2057	2015	ACTIVE	AP CONSTRUCTION	\$1.07	\$0.76	\$0.16	\$0.13	\$0.29	\$0.07	8.91%	\$0.22	29.25%	\$0.29	27.33%	38.16%	10.83%
20	2310 2769	2013 2017	ACTIVE ACTIVE	CARUSONE CONSTRUCTION, INC. SERAVALLI, INC.	\$1.98 \$3.94	\$1.83 \$2.79	\$0.21 \$0.59	\$0.11 \$0.39	\$0.31 \$0.99	\$0.35 \$0.53	18.99% 19.06%	\$0.13 \$0.43	6.87% 15.48%	\$0.47 \$0.96	15.81% 25.10%	25.87% 34.53%	10.06% 9.43%
21	2781	2017	ACTIVE	PHILIP PIO CONSTRUCTION CO.	\$1.94	\$1.83	\$0.29	\$0.19	\$0.48	\$0.33	17.67%	\$0.43	16.70%	\$0.63	25.00%	34.37%	9.37%
23	2744	2016	ACTIVE	J.P.C. GROUP, INC.	\$4.44	\$1.75	\$0.67	\$0.66	\$1.33	\$0.35	19.89%	\$0.33	19.07%	\$0.68	29.89%	38.96%	9.07%
24	2792ELB	2017	ACTIVE	PHILIP PIO CONSTRUCTION CO.	\$0.17	\$0.15	\$0.02	\$0.01	\$0.03	\$0.02	14.32%	\$0.02	14.23%	\$0.04	20.00%	28.55%	8.55%
25	2580	2014	ACTIVE	AP CONSTRUCTION	\$20.34	\$20.34	\$3.61	\$2.74	\$6.35	\$2.95	14.48%	\$4.86	23.92%	\$7.81	31.24%	38.40%	7.16%
26	2039	2015	ACTIVE	AP CONSTRUCTION	\$3.22	\$3.06	\$0.33	\$0.18	\$0.51	\$0.68	22.28%	\$0.02	0.59%	\$0.70	15.76%	22.87%	7.11%
27	2711	2014	ACTIVE ACTIVE	AP CONSTRUCTION	\$2.83	\$2.59	\$0.44	\$0.25	\$0.69	\$0.65	25.04% 6.99%	\$0.17	6.52%	\$0.82	24.48%	31.56%	7.09%
28	2392 2393	2013 2014	ACTIVE ACTIVE	CARUSONE CONSTRUCTION, INC.	\$2.91 \$2.62	\$2.85 \$2.19	\$0.03 \$0.27	\$0.14 \$0.16	\$0.16 \$0.43	\$0.20 \$0.32	6.99% 14.64%	\$0.14 \$0.17	4.84% 7.72%	\$0.34 \$0.49	5.56% 16.48%	11.84% 22.36%	6.28% 5.87%
30	2393 2712ELB	2014	ACTIVE	NELLO CONSTRUCTION CO., INC. J.P.C. GROUP, INC.	\$2.62 \$1.87	\$1.96	\$0.27	\$0.16	\$0.43 \$0.39	\$0.32 \$0.29	14.62%	\$0.17	11.78%	\$0.49 \$0.52	20.79%	26.40%	5.61%
31	2581	2014	ACTIVE	PETRONGOLO CONTRACTORS, INC.	\$0.96	\$0.75	\$0.09	\$0.05	\$0.14	\$0.09	11.66%	\$0.05	6.88%	\$0.14	14.37%	18.54%	4.17%
32	2594	2014	ACTIVE	SERAVALLI, INC.	\$2.36	\$2.33	\$0.24	\$0.12	\$0.35	\$0.22	9.48%	\$0.22	9.44%	\$0.44	15.01%	18.92%	3.91%
33	2374	2013	ACTIVE	PETRONGOLO CONSTRUCTION	\$1.29	\$1.26	\$0.14	\$0.08	\$0.22	\$0.18	14.26%	\$0.08	6.37%	\$0.26	17.00%	20.62%	3.62%
34	2506	2013	ACTIVE	PETRONGOLO CONTRACTORS, INC.	\$2.01	\$1.79	\$0.22	\$0.10	\$0.33	\$0.25	13.96%	\$0.10	5.76%	\$0.35	16.20%	19.73%	3.53%
35	2394 2597	2011 2014	ACTIVE ACTIVE	PETRONGOLO CONTRACTORS, INC. PETRONGOLO CONTRACTORS, INC.	\$2.01 \$1.12	\$1.93 \$0.96	\$0.16 \$0.11	\$0.14 \$0.06	\$0.30 \$0.17	\$0.22 \$0.12	11.33% 12.18%	\$0.13 \$0.05	6.85% 5.26%	\$0.35 \$0.17	14.91% 14.69%	18.18% 17.44%	3.27% 2.75%
37	2785ELB	2017	ACTIVE	ALL STATE POWER-VAC, INC.	\$0.87	\$0.69	\$0.00	\$0.10	\$0.10	\$0.00	0.00%	\$0.09	13.60%	\$0.09	10.91%	13.60%	2.69%
38	2047	2015	ACTIVE	MULHERN ELECTRIC CO., INC.	\$3.36	\$2.91	\$0.50	\$0.34	\$0.84	\$0.48	16.52%	\$0.32	11.05%	\$0.80	25.00%	27.57%	2.57%
39	2592	2014	ACTIVE	PETRONGOLO CONTRACTORS, INC.	\$2.04	\$1.82	\$0.20	\$0.14	\$0.34	\$0.20	10.86%	\$0.14	7.93%	\$0.34	16.45%	18.79%	2.34%
40	2340	2013	ACTIVE	NELLO CONSTRUCTION	\$1.59	\$1.55	\$0.14	\$0.06	\$0.21	\$0.15	9.91%	\$0.08	5.33%	\$0.24	13.08%	15.24%	2.16%
41	2733	2016	ACTIVE	SERAVALLI, INC.	\$2.13	\$2.15	\$0.28	\$0.25	\$0.53	\$0.32	15.02%	\$0.25	11.41%	\$0.57	24.67%	26.43%	1.76%
42	2346	2015	ACTIVE	PHILIP PIO CONSTRUCTION CO.	\$0.58	\$0.54	\$0.07	\$0.05	\$0.12	\$0.07	13.31%	\$0.04	8.24%	\$0.12	20.00%	21.55%	1.55%
43	2738 2574	2016 2015	ACTIVE ACTIVE	SERAVALLI, INC. BRIGHTLINE CONSTRUCTION, INC.	\$0.80 \$0.54	\$0.75 \$0.54	\$0.12 \$0.08	\$0.08 \$0.04	\$0.20 \$0.12	\$0.10 \$0.09	13.80% 15.86%	\$0.10 \$0.05	12.91% 8.48%	\$0.20 \$0.13	25.20% 23.00%	26.70% 24.34%	1.50% 1.34%
45	2777ELB	2016	ACTIVE	PHILIP PIO CONSTRUCTION CO.	\$0.33	\$0.35	\$0.06	\$0.02	\$0.08	\$0.05	14.20%	\$0.03	11.28%	\$0.13	24.20%	25.48%	1.28%
46	2708	2016	ACTIVE	SERAVALLI, INC.	\$1.84	\$1.84	\$0.26	\$0.02	\$0.44	\$0.26	13.88%	\$0.21	11.27%	\$0.46	23.91%	25.14%	1.24%
47	2381	2013	ACTIVE	RAMOS & ASSOCIATES	\$3.16	\$2.82	\$3.06	\$0.10	\$3.16	\$2.71	95.95%	\$0.15	5.28%	\$2.85	100.00%	101.23%	1.23%
48	2579	2013	ACTIVE	CARUSONE CONSTRUCTION, INC.	\$1.78	\$1.54	\$0.00	\$0.19	\$0.19	\$0.00	0.00%	\$0.18	11.56%	\$0.18	10.44%	11.56%	1.12%
49	2762	2016	ACTIVE	SERAVALLI, INC.	\$1.77	\$1.77	\$0.27	\$0.18	\$0.44	\$0.25	14.30%	\$0.21	11.88%	\$0.46	25.10%	26.18%	1.08%
50	2545 2013	2013 2014	ACTIVE ACTIVE	PHILIP PIO CONSTRUCTION CO. CARUSONE CONSTRUCTION, INC.	\$1.84 \$15.89	\$1.74 \$12.88	\$0.09 \$1.47	\$0.11 \$1.04	\$0.20 \$2.52	\$0.10 \$1.35	5.89% 10.51%	\$0.11 \$0.80	6.10% 6.21%	\$0.21 \$2.15	11.00% 15.83%	11.99% 16.72%	0.99% 0.88%
51	2013 2510	2014	ACTIVE	CARUSONE CONSTRUCTION, INC.	\$15.89 \$1.42	\$12.88 \$1.42	\$1.47 \$0.16	\$1.04 \$0.07	\$2.52 \$0.23	\$1.35 \$0.16	10.51%	\$0.80 \$0.08	6.21% 5.94%	\$2.15 \$0.25	15.83%	16.72%	0.88%
53	2020	2014	ACTIVE	SPECTRASERV, INC.	\$2.09	\$1.92	\$0.07	\$0.21	\$0.27	\$0.06	3.29%	\$0.20	10.66%	\$0.27	13.15%	13.95%	0.80%
54	2505	2012	ACTIVE	PETRONGOLO CONTRACTORS, INC.	\$0.51	\$0.50	\$0.06	\$0.03	\$0.09	\$0.07	13.94%	\$0.02	4.71%	\$0.09	18.20%	18.64%	0.44%
55	2872	2016	ACTIVE	WEEKS MARINE	\$0.89	\$0.76	\$0.00	\$0.01	\$0.01	\$0.00	0.44%	\$0.01	1.30%	\$0.01	1.60%	1.74%	0.14%
56	2758	2016	ACTIVE	J.P.C. GROUP, INC.	\$0.74	\$0.66	\$0.00	\$0.01	\$0.01	\$0.00	0.00%	\$0.01	0.89%	\$0.01	0.75%	0.89%	0.14%
57	2732 2707ELB	2016 2014	ACTIVE ACTIVE	SERAVALLI, INC. CARUSONE CONSTRUCTION, INC.	\$1.13 \$1.31	\$1.10 \$1.27	\$0.17 \$0.13	\$0.11 \$0.09	\$0.28 \$0.22	\$0.16 \$0.10	14.66% 8.20%	\$0.11 \$0.11	10.31% 8.62%	\$0.27 \$0.21	25.03% 17.01%	24.97% 16.81%	-0.06% -0.20%
58 59	2707ELB 2558	2014 2015	ACTIVE	NELLO CONSTRUCTION CO., INC.	\$1.31 \$1.56	\$1.27 \$1.50	\$0.13 \$0.23	\$0.09 \$0.16	\$0.22 \$0.39	\$0.10 \$0.25	8.20% 16.90%	\$0.11 \$0.12	8.62% 7.72%	\$0.21 \$0.37	17.01% 25.00%	16.81% 24.62%	-0.20% -0.38%
60	2747	2016	ACTIVE	SERAVALLI, INC.	\$3.70	\$3.53	\$0.61	\$0.10	\$0.98	\$0.55	15.44%	\$0.37	10.58%	\$0.92	26.50%	26.01%	-0.49%
61	2752	2016	ACTIVE	SERAVALLI, INC.	\$0.38	\$0.37	\$0.06	\$0.02	\$0.08	\$0.05	14.14%	\$0.02	5.07%	\$0.07	20.00%	19.21%	-0.79%
62	2061	2016	ACTIVE	AP CONSTRUCTION	\$0.13	\$0.10	\$0.01	\$0.01	\$0.02	\$0.01	12.32%	\$0.00	4.82%	\$0.02	18.00%	17.14%	-0.86%
63	2508	2015	ACTIVE	PETRONGOLO CONTRACTORS, INC.	\$3.15	\$2.95	\$0.47	\$0.32	\$0.79	\$0.46	15.47%	\$0.25	8.58%	\$0.71	25.00%	24.05%	-0.95%
64	2584	2015	ACTIVE	PETRONGOLO CONTRACTORS, INC.	\$1.20	\$1.05	\$0.16	\$0.15	\$0.30	\$0.12	11.77%	\$0.13	12.64%	\$0.26	25.40%	24.42%	-0.98%
65	2706	2015	ACTIVE	NELLO CONSTRUCTION CO., INC.	\$1.07	\$0.97	\$0.16	\$0.11	\$0.27	\$0.14	14.09%	\$0.10	9.92%	\$0.23	25.00%	24.01%	-0.99%
67	2731 2737	2015 2015	ACTIVE ACTIVE	DONATO SPAVENTA NELLO CONSTRUCTION	\$1.22 \$1.62	\$0.76 \$1.50	\$0.15 \$0.24	\$0.12 \$0.16	\$0.27 \$0.41	\$0.14 \$0.19	18.22% 12.79%	\$0.02 \$0.16	2.61% 10.45%	\$0.16 \$0.35	22.00% 25.00%	20.83% 23.25%	-1.17% -1.75%
68	2757	2016	ACTIVE	SERAVALLI, INC.	\$2.76	\$1.50	\$0.24	\$0.16	\$0.41	\$0.19	14.43%	\$0.16 \$0.24	8.73%	\$0.35 \$0.64	25.00%	23.25%	-1.75%
69	PP PARTNER	2012	ACTIVE	AMERESCO/AP CONSTRUCTION	\$27.05	\$25.97	\$9.90	\$1.58	\$11.48	\$9.16	35.28%	\$1.18	4.56%	\$10.35	42.43%	39.84%	-2.58%
70	2897	2014	ACTIVE	STONE HILL CONTRACTING CO., INC.	\$6.02	\$5.31	\$0.93	\$0.31	\$1.24	\$0.92	17.25%	\$0.02	0.44%	\$0.94	20.57%	17.69%	-2.88%
71	2031	2015	ACTIVE	FIVE STAR, INC.	\$2.22	\$1.84	\$0.37	\$0.26	\$0.63	\$0.00	0.00%	\$0.47	25.31%	\$0.47	28.22%	25.31%	-2.91%
72	2358	2014	ACTIVE	NELLO CONSTRUCTION CO., INC.	\$3.22	\$3.22	\$0.48	\$0.39	\$0.87	\$0.38	11.72%	\$0.38	11.71%	\$0.76	27.00%	23.43%	-3.57%
73	2894 2050	2012 2016	ACTIVE ACTIVE	C&H INDUSTRIAL SERVICES, INC. FAGI F INDUSTRIAL FLECTRIC	\$2.10 \$2.09	\$2.08 \$1.00	\$0.26 \$0.49	\$0.02 \$0.21	\$0.28 \$0.70	\$0.19 \$0.17	9.03% 17.02%	\$0.02 \$0.13	0.74% 12.55%	\$0.20 \$0.30	13.54% 33.50%	9.77% 29.57%	-3.77% -3.93%
75	2750	2016	ACTIVE	PETRONGOLO CONSTRUCTION	\$2.09 \$1.16	\$1.00	\$0.49 \$0.17	\$0.21 \$0.12	\$0.70 \$0.29	\$0.17 \$0.02	17.02%	\$0.13 \$0.19	12.55%	\$0.30 \$0.21	25.00%	29.57%	-3.93%
76	2748	2016	ACTIVE	DONATO SPAVENTA	\$1.03	\$1.00	\$0.14	\$0.09	\$0.23	\$0.02	5.91%	\$0.19 \$0.12	12.22%	\$0.21 \$0.18	22.55%	18.13%	-4.42%
77	2363	2015	ACTIVE	CARUSONE CONSTRUCTION, INC.	\$1.57	\$1.38	\$0.20	\$0.17	\$0.37	\$0.10	6.98%	\$0.16	11.71%	\$0.26	23.51%	18.70%	-4.81%
78	2726	2016	ACTIVE	AP CONSTRUCTION	\$3.12	\$1.80	\$0.47	\$0.31	\$0.78	\$0.36	20.03%	\$0.00	0.13%	\$0.36	25.00%	20.15%	-4.85%
79	2054	2015	ACTIVE	J.P.C. GROUP, INC.	\$1.16	\$0.92	\$0.14	\$0.09	\$0.23	\$0.09	9.84%	\$0.04	4.69%	\$0.13	19.70%	14.53%	-5.17%
80	2719	2015	ACTIVE	NELLO CONSTRUCTION CO., INC.	\$2.24	\$1.50	\$0.32	\$0.16	\$0.48	\$0.20	13.49%	\$0.04	2.70%	\$0.24	21.49%	16.18%	-5.31%
81	2012	2014	ACTIVE	CEH INDUSTRIAL SERVICES, INC.	\$2.38	\$1.87	\$0.24	\$0.15	\$0.39	\$0.14	7.49%	\$0.07	3.48%	\$0.20	16.31%	10.98%	-5.33%
82	2043 2636	2015 2009	ACTIVE ACTIVE	SURETY MECHANICAL SERVICES C&T ASSOCIATES, INC.	\$0.65 \$5.11	\$0.28 \$4.28	\$0.07 \$0.02	\$0.03 \$0.27	\$0.10 \$0.29	\$0.00 \$0.00	0.00%	\$0.03 \$0.01	9.52% 0.21%	\$0.03 \$0.01	15.00% 5.76%	9.52% 0.21%	-5.48% -5.55%
84	2636 2840	2009	ACTIVE	L.P.C. GROUP, INC.	\$5.11 \$19.48	\$4.28 \$18.88	\$0.02 \$1.99	\$0.27	\$0.29 \$3.28	\$0.00 \$0.88	4.64%	\$0.01 \$1.21	6.41%	\$0.01 \$2.09	16.86%	11.05%	-5.55%
85	2735	2015	ACTIVE	AP CONSTRUCTION	\$3.78	\$2.99	\$0.64	\$0.38	\$1.02	\$0.23	7.79%	\$0.40	13.40%	\$0.63	27.00%	21.19%	-5.81%
86	2517	2014	ACTIVE	PETRONGOLO CONTRACTORS, INC.	\$1.52	\$1.38	\$0.22	\$0.14	\$0.36	\$0.10	7.23%	\$0.14	10.22%	\$0.24	23.49%	17.45%	-6.04%
87	2375	2013	ACTIVE	NELLO CONSTRUCTION CO., INC.	\$1.56	\$1.51	\$0.06	\$0.16	\$0.22	\$0.03	2.16%	\$0.09	5.63%	\$0.12	14.00%	7.79%	-6.21%

WATER FISCAL YEAR 2017

No. Color	NO.	BID NO.	EOP FISCAL YEAR	STATUS	PRIME	CONTRACT VALUE	PAID TO DATE	COMMITTED TO	COMMITTED TO	\$ COMMITTED TO M/WBE	PAID TO MBE	PAID TO MBE	PAID TO WBE	PAID TO WBE	\$ PAID TO M/WBE	COMMITED %	PAID %	VARIANCE
20	NO.																	
20.00 20.0	88																	
20																		
20.00 20.0																		
24																		
15																		
50 200																		
59 156 156 156 157																		
20	96																	
50 2012 2014 ACTIVE OPETATION, REC. 2014 2013 2013 2014 2015 2015 201	97																	
Total Property P	98																	
200 2016 2016 2016 2016 2016 2017 2016 2017 2	99	2562	2015	ACTIVE	PETRONGOLO CONTRACTORS, INC.	\$1.42	\$1.19	\$0.21	\$0.14	\$0.35	\$0.10	8.43%	\$0.10	8.09%	\$0.20	25.00%	16.53%	-8.47%
100 2017 2			2016			\$0.29						14.47%						
100 2015 2																		
160 2772 2075 ACTIVE SHEPP CONSTRUCTION CO. \$1.21 \$2.31 \$5.34 \$5.34 \$5.35 \$5.36																		
150 2015 2																		
100 2377 2016																		
100 2014 2014 ACTIVE																		
150 2765 2016																		
199 2019																		
150 2514 2015																		
191 2796 2015 ACTIVE 2																		
119 2780 2017 ACTIVE PETRONOGOLOGYPTACTOS; INC. 110 2014 ACTIVE PLILLO COMPRILATIONS, INC. 1110 2014 ACTIVE PLILLO COMPRILATIONS, INC. 1110 2015 ACTIVE PLILLO COMPRILATIONS, INC. 1110 2015 ACTIVE CARRONOGOLOGYPTACTOS; INC. 1110 2015 ACTIVE CARRONOGOLOGYPTACTOS; INC. 1110 2015 ACTIVE CARRONOGOLOGYPTACTOS; INC. 1110 2015 ACTIVE CARRONOGOLOGYPTACTOS; INC. 1110 2015 ACTIVE CARRONOGOLOGYPTACTOS; INC. 1110 2015 ACTIVE CARRONOGOLOGYPTACTOS; INC. 1110 2015 ACTIVE CARRONOGOLOGYPTACTOS; INC. 1110 2015 ACTIVE CARRONOGOLOGYPTACTOS; INC. 1110 2015 ACTIVE CARRONOGOLOGYPTACTOS; INC. 1110 2015 ACTIVE CARRONOGOLOGYPTACTOS; INC. 1111 2015 ACTIVE C			2015	ACTIVE	PETRONGOLO CONTRACTORS, INC.	\$1.44	\$1.37	\$0.22	\$0.17					9.90%			16.90%	-10.20%
114 2500 2014																		
195 2065 2016																		
119 2922 2015 ACTIVE GENERAL SERVICES, INC. 53.96 53.99 59.00 59.52 59.12 59.44 12.288 59.17 4.415 59.61 6.900 11.446. 119 2710 2016 ACTIVE GENERAL SERVICES, INC. 54.4 52.66 59.10 59.44 59.15 59.10																		
119 2298 2016 ACTIVE CHINIQUETRIAL SERVICES, INC. 59.43 52.66 59.10 59.04 59.74 59.00 0.008 59.00 11.468 0.000 11.468 1.3418 1.34																		
19 279 2016 ACTIVE CARUSONE CONSTRUCTION, INC. 5.2 kg 52 52 52 52 52 52 52 5																		
19 2519 2015 ACTIVE PETRORICAL CONTRACTORS, INC. \$3.42 \$3.35 \$5.044 \$5.05 \$0.16 \$5.00 \$5.027 \$5.585 \$5.016 \$1.450 \$5.145 \$1.450 \$																		
2294 2294 ACTIVE SERVALLI, INC. 51.48 51.35 50.44 51.35 50.44 51.20 50.45 50.20 50.45 50.16 50.20 50.45 50.17 73.88 50.16 50.20 50.45 50.17 73.88 50.16 50.20 50.45 50.17 73.88 50.1																		
121 2200 2015 ACTIVE CARRONE CONTRUCTION, INC. 51.93 51.63 50.26 50.20 50.46 50.17 7.38 50.06 3.98 32.398 11.358 11.228 12.201																		
122 2507 2015 ACTIVE CARRONE CONTRUCTION, INC. \$2.66 \$2.23 \$50.39 \$50.57 \$50.85 \$50.11 \$50.00 \$50.22 \$14.200 \$92.00 \$1.72.700 \$1.7																		
127 2775 2017 ACTIVE NELLO CONSTRUCTION CO., NC. 51.73 51.60 50.26 50.17 50.43 50.10 6.22% 50.09 5.77 50.10 12.200% 8.75% 13.22% 12.25% 2015 ACTIVE PETRONGOLO CONTRACTIONS, NC. 50.13 50.02 50.12 50.03 50.02 50.05 50.00 0.00% 50.01 52.00% 8.75% 50.01 12.200% 8.75% 13.22% 12.25% 2015 ACTIVE PETRONGOLO CONTRACTIONS, NC. 51.65 50.12 50.03 50.02 50.01 50.21 50.05 6.95% 50.04 5.77% 50.09 25.80% 12.52% 13.28% 13.22% 12.20% 12	122	2507	2015	ACTIVE	CARUSONE CONSTRUCTION, INC.	\$2.66	\$2.23	\$0.29	\$0.57	\$0.85	\$0.11	5.00%	\$0.32	14.20%	\$0.43	32.10%	19.20%	-12.90%
125 2891 2016 ACTIVE DEVINE BROTHERS, INC. \$0.21 \$0.72 \$0.03 \$0.02 \$0.05 \$0.00 \$0.05 \$0.00 \$0.75 \$0.01 \$2.50 \$0.72 \$1.12.52 \$1.												10.24%						
126 2556 2015 ACTIVE ACTIVE CARISONE CONSTRUCTION, INC. \$1,65 \$1,60 \$0,25 \$0,17 \$0,42 \$0,10 \$6,22X \$0,00 \$5,57X \$5,00 \$25,80X \$12,52X \$13,28X \$13,47X \$128 \$2021 \$2014 ACTIVE \$1,00																		
127 2775ELB 2016																		
128 2021 2014 ACTIVE STONE HILL CONTRACTING CO., INC. \$3.3,74 \$5.0.40 \$5.0.56 \$5.0.40 \$5.0.56 \$5.0.00 \$0.05% \$5.0.03 \$1.4,32% \$0.85% \$1.3,47% \$1.30% \$1.32%																		
129 2598 2017																		
130 2599 2015 ACTIVE CARLSONE CONSTRUCTION, INC. 53.37 \$2.84 \$50.50 \$50.43 \$50.93 \$50.18 \$6.46% \$50.95 \$0.05 \$2.50% \$50.50% \$9.28 \$1.328% \$1.43.78% \$1.18 \$1.274 \$2.10 \$2.20 \$																		
131 2746 2016 ACTIVE PHILIP PIO CONSTRUCTION C). 50.57 50.55 50.09 50.06 50.14 50.00 0.64% 50.05 9.28% 50.05 25.00% 9.22% 15.08% 13.24% 13.24% 2015 ACTIVE FURTHER, INC. 51.81 51.65 50.31 50.22 50.52 50.99 50.42 50.21 50.42 50.02 6.48% 50.07 3.49% 50.09 20.04% 4.33% 15.71% 15.71% 15.23% 2015 ACTIVE FURTHER, INC. 51.94 51.81 50.23 50.23 50.47 50.01 50.00%																		
132 2364 2015 ACTIVE CARUSONE CONSTRUCTION, INC. 51.81 51.65 50.31 50.22 50.09 5.55% 50.00 3.49% 50.03 29.03% 13.74% -15.30% 50.21 32.47% 50.21 50.21 50.21 50.21 50.21 50.21 50.21 50.21 50.21 50.22 50.00 50.33 10.61% 50.25 8.07% 50.58 34.43% 18.68% -17.67% 50.81 50.23 50.22 50.00																		
133 2877HWAC 2010 ACTIVE FIVE STAR, INC. \$2.00 \$2.09 \$0.21 \$0.42 \$0.02 \$0.84% \$0.07 \$3.49% \$0.00 \$2.044 \$4.33% \$1.571% \$1.571% \$1.573 \$2.384 \$2.015 ACTIVE RELID CONSTRUCTION, INC. \$5.16 \$5.11 \$0.47 \$5.061 \$5.023 \$0.23 \$0.47 \$5.000 \$0.00% \$5.011 \$6.35% \$5.011 \$2.404 \$6.35% \$1.71.69% \$1.22 \$0.21 \$0.14 \$0.35 \$5.004 \$0.00%																		
134 2534 2015 ACTIVE NELLO CONSTRUCTION CO., INC. 135 2384 2015 ACTIVE CAUSDONE CONSTRUCTION, INC. 136 252 2015 ACTIVE CAUSDONE CONSTRUCTION, INC. 137 2714 2016 ACTIVE PETRONGOLO CONTRACTORS, INC. 138 2586 2014 ACTIVE PETRONGOLO CONTRACTORS, INC. 138 2586 2014 ACTIVE PETRONGOLO CONTRACTORS, INC. 139 2771 2016 ACTIVE PETRONGOLO CONTRACTORS, INC. 130 2586 2014 ACTIVE PETRONGOLO CONTRACTORS, INC. 131 271 2016 ACTIVE CAUSDONE CONSTRUCTION, INC. 132 2586 2014 ACTIVE PETRONGOLO CONTRACTORS, INC. 134 251 251 28 50.21 50.41 50.14 50.35 50.04 3.01% 50.06 4.20% 50.09 25.00% 7.31% 176.9% 50.11 50.00% 50.00 2.20% 50.05 25.00% 50.09 25.00% 50.05 25.00% 50.00% 50.00 5	133																	
136 2652 2015 ACTIVE PETRONGOLO CONTRACTORS, INC. 51.42 51.28 50.21 50.14 50.35 50.04 3.01% 50.06 4.00% 50.09 25.00% 7.31% 17.09%																		
137 2714 2016 ACTIVE PETRONGOLO CONTRUCTION CO., INC. 50.81 50.73 50.12 50.08 50.20 50.03 3.56% 50.02 2.90% 50.05 25.00% 6.46% 18.54% 139 2771 2016 ACTIVE PETRONGOLO CONTRUCTONS, INC. 50.60 50.20 50.09 50.08 50.18 50.01 5.28% 50.01 3.61% 50.02 29.90% 8.89% -21.01% 50.00 50.																		
188 2586 2014 ACTIVE PETRONGOLO CONTRACTORS, INC. 54.50 54.03 50.79 50.28 51.06 50.16 4.07% 50.04 0.99% 50.20 23.65% 50.06% -18.59% 140 2030 2016 ACTIVE EDWARD J. MELONEY 51.12 50.03 50.13 50.11 50.25 50.00 0.00% 50.00 0.00% 50.00 22.00% 0.00% -22.00% 141 2790 2017 ACTIVE																		
199 2771 2016 ACTIVE CARUSONE CONSTRUCTION, INC. \$0.60 \$0.20 \$0.09 \$0.08 \$0.18 \$0.01 \$3.41% \$0.02 \$2.90% \$8.89% \$2.101% \$0.00 \$0.00 \$1.40% \$0.00 \$2.00% \$0.00 \$0																		
140 2030 2016 ACTIVE EDWARD J. NELONEY \$1.12 \$0.03 \$0.13 \$0.15 \$0.25 \$0.00 0.00% \$0.00 \$0.00 \$0.0000 \$0.000 \$0.000 \$0.000 \$0.000 \$0.000 \$0.000 \$0.0000 \$0.000 \$0.000 \$0.000 \$0.000 \$0.000 \$0.000 \$0.0000 \$0.000 \$0.000 \$0.000 \$0.000 \$0.000 \$0.000 \$0.0000 \$0.000 \$0.000 \$0.000 \$0.000 \$0.000 \$0.000 \$0.0000 \$0.000 \$0.000 \$0.000 \$0.000 \$0.000 \$0.000 \$0.0000 \$0.000 \$0.000 \$0.000 \$0.000 \$0.000 \$0.000 \$0.0000 \$0.000 \$0.000 \$0.000 \$0.000 \$0.000 \$0.000 \$0.0000 \$0.000 \$0.000 \$0.000 \$0.000 \$0.000 \$0.000 \$0.0000 \$0.000 \$0.000 \$0.000 \$0.000 \$0.000 \$0.000 \$0.0000 \$0.000 \$0.000 \$0.000 \$0.000 \$0.000 \$0.000 \$0.0000 \$0.000 \$0.000 \$0.000 \$0.000 \$0.000 \$0.000 \$0.0000 \$0.000 \$0.000 \$0.000 \$0.000 \$0.000 \$0.000 \$0.0000 \$0.000 \$0.000 \$0.000 \$0.000 \$0.000 \$0.000 \$0.0000 \$0.000 \$0.000 \$0.000 \$0.000 \$0.000 \$0.000 \$0.0000 \$0.000 \$0.000 \$0.000 \$0.000 \$0.000 \$0.000 \$0.0000 \$0.000 \$0.00																		
141 2790 2017 ACTIVE MINISCALCO CONSTRUCTION 50.51 50.31 50.08 50.05 50.13 50.00 1.40% 50.00 0.00% 50.00 25.00% 1.40% 2-23.60% 1.40																		
142 2543 2013 ACTIVE AP CONSTRUCTION \$1.88 \$1.72 \$0.41 \$0.05 \$0.04 \$0.00 \$0.00 \$0.00 \$0.01 \$0.79 \$0.01 \$24.38 \$0.79 \$23.60 \$0.79 \$23.60 \$0.79 \$23.60 \$0.00 \$																		
143 2723 2015 ACTIVE PETRONGOLO CONTRACTORS, INC. 51.49 51.40 50.24 50.16 50.40 50.00 0.09% 50.03 2.46% 50.04 26.50% 2.55% 23.95%																		
144 2751 2017 ACTIVE PETRONGOLO CONTRACTORS, INC. \$2.31 \$0.55 \$0.35 \$0.23 \$0.58 \$0.00 0.00% \$0.00 \$25.00% 0.00% \$2.00% \$0.00 \$25.00% 0.00% \$25.00% \$0.00 \$25.00% 0.00% \$25.00% \$0.00 \$25.00% \$0.00 \$25.00% \$0.00 \$25.00% \$0.00 \$25.00% \$0.00 \$25.00% \$0.00 \$25.00% \$0.00 \$25.00% \$0.00 \$25.00% \$0.00 \$25.00% \$0.00 \$25.00% \$0.00 \$25.00% \$0.00 \$25.00% \$0.00 \$25.00% \$0.00 \$25.00% \$0.00 \$25.00% \$0.00 \$25.00% \$0.00 \$25.00% \$0.00 \$0.																		
146 2585 2015 ACTIVE JPC GROUP \$2.86 \$2.46 \$0.51 \$0.38 \$0.09 \$0.05 \$0.08 \$0.05 \$0.08 \$0.00 <t< td=""><td></td><td></td><td></td><td></td><td></td><td></td><td></td><td></td><td></td><td></td><td></td><td></td><td></td><td></td><td></td><td></td><td></td><td></td></t<>																		
147 2570 2015 ACTIVE AP CONSTRUCTION \$2.43 \$2.14 \$0.36 \$0.25 \$0.00 0.00% \$0.00 25.09% 0.00% -25.09% 148 2036 2015 ACTIVE J.P.C. GROUP, INC. \$5.08 \$1.08 \$1.94 \$0.66 \$2.60 \$0.23 20.89% \$0.00 \$0.00% \$0.00 \$2.60% \$0.28 \$1.24% \$0.60 \$1.5% \$0.28 \$1.24% \$0.60 \$0.20 \$0.00 \$0.00% \$0.00% \$0.00 \$																		
448 2036 2015 ACTIVE J.P.C. GROUP, INC. \$5.08 \$1.08 \$1.94 \$0.66 \$2.60 \$0.23 20.89% \$0.06 \$1.5% \$0.28 \$1.24% 26.04% -25.20% 149 2070 2015 ACTIVE BRIGHTLINE CONSTRUCTION, INC. \$0.27 \$0.14 \$0.08 \$0.00 0.00% \$0.00 \$0.00 \$0.00 \$0.00 \$0.00 \$0.00 \$0.00 \$0.00 \$0.00 \$0.00 \$0.00 \$0.00 \$0.00 \$0.00 \$0.00 \$0.00																		
149 2070 2017 ACTIVE BRIGHTLINE CONSTRUCTION, INC. \$0.27 \$0.14 \$0.03 \$0.04 \$0.08 \$0.00 \$0.00% \$0.00 \$0.00% <t< td=""><td></td><td></td><td></td><td></td><td></td><td></td><td></td><td></td><td></td><td></td><td></td><td></td><td></td><td></td><td></td><td></td><td></td><td></td></t<>																		
150 2701 2015 ACTIVE PETRONGOLO CONSTRUCTION \$0.84 \$0.73 \$0.10 \$0.22 \$0.32 \$0.06 7.83% \$0.01 1.28% \$0.07 38.50% 9.11% -29.39% 151 2734 2015 ACTIVE C. ABBONIZIO CONTRACTORS, INC. \$3.98 \$3.50 \$1.73 \$0.25 \$1.98 \$0.43 12.33% \$0.23 6.65% \$0.66 49.67% 18.98% -30.69% 152 2914ELB 2017 ACTIVE SERAVALI, INC. \$0.53.73 \$0.66 \$0.22 \$0.15 \$0.27 \$0.05 7.07% \$0.05 8.11% \$0.10 49.94% 18.98% -30.69% 153 2754 2016 ACTIVE GESSLER CONSTRUCTION \$0.85 \$0.62 \$0.13 \$0.72 \$0.85 \$0.09 14.81% \$0.00 0.00% \$0.09 100.00% 14.81% -85.19%																		
151 2734 2015 ACTIVE C. ABBONIZIO CONTRACTORS, INC. \$3.98 \$3.50 \$1.73 \$0.25 \$1.98 \$0.43 12.33% \$0.23 6.65% \$0.66 49.67% 18.98% -30.69% 152 2914ELB 2017 ACTIVE SERAVALLI, INC. \$0.73 \$0.66 \$0.22 \$0.15 \$0.37 \$0.05 7.07% \$0.05 8.11% \$0.10 49.94% 15.18% -34.76% 153 2754 2016 ACTIVE GESSLER CONSTRUCTION \$0.85 \$0.62 \$0.13 \$0.72 \$0.65 \$0.09 14.81% \$0.00 0.00% \$0.00 \$10.00% \$14.81% -85.19%																		
152 2914ELB 2017 ACTIVE SERAVALLI, INC. 50.73 \$0.66 \$0.22 \$0.15 \$0.37 \$0.05 7.07% \$0.05 8.11% \$0.10 49.94% 15.18% -34.76% 153 2754 2016 ACTIVE GESSLER CONSTRUCTION \$0.85 \$0.62 \$0.13 \$0.72 \$0.85 \$0.09 14.81% \$0.00 0.00% \$0.09 100.00% 14.81% -85.19%																		
153 2754 2016 ACTIVE GESSLER CONSTRUCTION \$0.85 \$0.62 \$0.13 \$0.72 \$0.85 \$0.09 14.81% \$0.00 0.00% \$0.09 100.00% 14.81% 85.19%																		
	154	2005	2015	ACTIVE	THOMAS P. CARNEY, INC.	\$28.44	\$17.83	\$7.30	\$28.08	\$35.38	\$3.31	18.56%	\$2.41	13.50%	\$5.72	124.41%	32.06%	-92.35%

	WATER FISCAL YEAR 2017	
NO. BID NO. EOP FISCAL YEAR STATUS PRIME	CONTRACT VALUE PAID TO DATE COMMITTED TO COMMITTED TO (MILLIONS) WBE (MILLIONS) W	VARIANCE

	WATER FISCAL YEAR 2017	
NO. BID NO. EOP FISCAL YEAR STATUS PRIME	CONTRACT VALUE PAID TO DATE COMMITTED TO COMMITTED TO (MILLIONS) WBE (MILLIONS) W	VARIANCE

WATER ARCHIVE

NO.	BID NO.	EOP FISCAL YEAR	STATUS	PRIME	CONTRACT VALUE	PAID TO DATE	COMMITTED TO	COMMITTED TO	\$ COMMITTED TO	PAID TO MBE	PAID TO	PAID TO WBE	PAID TO	\$ PAID TO M/WBE	COMMITED %	PAID %	VARIANCE
155	2533	2013	CLOSED	MINISCALCO CONSTRUCTION	(MILLIONS) \$1.06	(MILLIONS) \$1.25	MBE (MILLIONS) \$0.17	WBE (MILLIONS) \$0.00	M/WBE (MILLIONS) \$0.17	(MILLIONS) \$1.25	MBE (%) 100.00%	(MILLIONS) \$0.00	WBE (%) 0.00%	(MILLIONS) \$1.25	16.00%	100.00%	84.00%
156	2528	2013	CLOSED	MINISCALCO CONSTRUCTION	\$1.75	\$3.03	\$0.17	\$0.11	\$0.28	\$1.16	38.17%	\$1.88	61.83%	\$3.03	16.20%	100.00%	83.80%
157	2351	2012	CLOSED	MINISCALCO CONSTRUCTION	\$1.58	\$2.16	\$0.16	\$0.11	\$0.27	\$0.76	35.35%	\$1.39	64.65%	\$2.16	16.90%	100.00%	83.10%
158 159	2591 2690R2	2014 2014	CLOSED	PHILIP PIO CONSTRUCTION CO.	\$2.49 \$0.49	\$1.90 \$0.22	\$0.37 \$0.00	\$0.29 \$0.02	\$0.66 \$0.02	\$1.21 \$0.00	63.83% 0.00%	\$0.34 \$0.10	18.03% 45.06%	\$1.56 \$0.10	26.53% 3.20%	81.86% 45.06%	55.33% 41.86%
160	2690RZ 2851	2014	CLOSED	AP CONSTRUCTION	\$6.16	\$0.22 \$4.14	\$0.00	\$0.02 \$0.31	\$1.23	\$0.00	52.96%	\$0.10	7.19%	\$0.10	20.00%	45.06%	40.15%
161	2378	2015	CLOSED	SERAVALLI, INC.	\$1.32	\$0.64	\$0.16	\$0.10	\$0.26	\$0.16	24.75%	\$0.30	17.72%	\$0.27	19.67%	42.48%	22.81%
162	2388	2012	CLOSED	MINISCALCO CONSTRUCTION	\$0.37	\$0.26	\$0.00	\$0.02	\$0.02	\$0.02	7.07%	\$0.05	18.08%	\$0.07	5.00%	25.15%	20.15%
163	2318	2010	CLOSED	ALL STATE POWER-VAC, INC.	\$2.45	\$1.64	\$0.12	\$0.12	\$0.23	\$0.24	14.87%	\$0.19	11.51%	\$0.43	9.60%	26.38%	16.78%
164	2551	2013	CLOSED	CARUSONE CONSTRUCTION, INC.	\$1.04	\$0.61	\$0.12	\$0.18	\$0.29	\$0.03	4.20%	\$0.25	40.54%	\$0.27	28.02%	44.74%	16.72%
165 166	2369 2368	2012 2012	CLOSED	PHILIP PIO CONSTRUCTION CO. PETRONGOLO CONTRACTORS, INC.	\$0.96 \$1.09	\$0.54 \$0.68	\$0.10 \$0.05	\$0.05 \$0.06	\$0.14 \$0.11	\$0.10 \$0.12	18.49% 17.18%	\$0.06 \$0.05	11.34% 7.58%	\$0.16 \$0.17	15.00% 10.50%	29.84% 24.76%	14.84% 14.26%
167	2538	2012	CLOSED	CARUSONE CONSTRUCTION, INC.	\$0.48	\$0.44	\$0.03	\$0.00	\$0.05	\$0.12	14.95%	\$0.03	6.69%	\$0.17	10.68%	21.64%	10.96%
168	2341	2012	CLOSED	PHILIP PIO CONSTRUCTION CO.	\$0.50	\$0.45	\$0.04	\$0.03	\$0.06	\$0.07	14.78%	\$0.03	7.49%	\$0.10	12.00%	22.27%	10.27%
169	2370	2013	CLOSED	PETRONGOLO CONTRACTORS, INC.	\$1.23	\$1.14	\$0.14	\$0.07	\$0.21	\$0.24	21.33%	\$0.06	5.55%	\$0.31	16.70%	26.87%	10.17%
170	2343	2012	CLOSED	PHILIP PIO CONSTRUCTION CO.	\$0.63	\$0.60	\$0.04	\$0.02	\$0.06	\$0.05	8.59%	\$0.07	11.20%	\$0.12	10.00%	19.78%	9.78%
171	2038 2373	2015 2012	CLOSED CLOSED	DONATO SPAVENTA & SONS, INC. PETRONGOLO CONTRACTORS, INC.	\$0.60 \$1.28	\$0.36 \$1.10	\$0.06 \$0.15	\$0.03 \$0.07	\$0.09 \$0.23	\$0.05 \$0.20	14.84% 17.95%	\$0.03 \$0.09	9.33% 8.05%	\$0.09 \$0.29	15.00% 17.60%	24.17% 26.00%	9.17% 8.40%
173	2875FLFC	2012	CLOSED	RIGGS DISTLER & CO.	\$4.51	\$4.49	\$0.74	\$0.07	\$0.76	\$0.79	17.50%	\$0.31	7.01%	\$1.10	16.78%	24.51%	7.73%
174	2015	2013	CLOSED	PHILIPS BROTHERS ELECTRICAL CONTRACTORS, INC.	\$1.28	\$1.00	\$0.22	\$0.00	\$0.22	\$0.24	24.53%	\$0.00	0.00%	\$0.24	17.30%	24.53%	7.23%
175	2813	2012	CLOSED	NUCERO ELECTRICAL CONSTRUCTION CO.	\$0.62	\$0.34	\$0.00	\$0.05	\$0.05	\$0.00	0.00%	\$0.05	14.87%	\$0.05	8.18%	14.87%	6.69%
176	2333	2014	CLOSED	PHILIP PIO CONSTRUCTION CO.	\$1.10	\$1.10	\$0.11	\$0.07	\$0.18	\$0.14	13.02%	\$0.11	9.62%	\$0.25	16.00%	22.64%	6.64%
177 178	2366 2525	2011 2012	CLOSED CLOSED	PETRONGOLO CONTRACTORS, INC. PHILIP PIO CONSTRUCTION CO.	\$0.79 \$0.67	\$0.81 \$0.74	\$0.09 \$0.08	\$0.05 \$0.08	\$0.14 \$0.16	\$0.14 \$0.15	17.00% 20.02%	\$0.06 \$0.08	7.01% 10.48%	\$0.20 \$0.23	17.75% 24.37%	24.01% 30.50%	6.26% 6.13%
178	2525	2012 2011	CLOSED	PETRONGOLO CONTRACTORS, INC.	\$0.67 \$1.79	\$0.74 \$1.94	\$0.08 \$0.24	\$0.08 \$0.15	\$0.16 \$0.39	\$0.15 \$0.37	19.01%	\$0.08 \$0.16	10.48% 8.50%	\$0.23 \$0.53	24.37%	30.50% 27.51%	6.13% 5.91%
180	2702	2014	CLOSED	NELLO CONSTRUCTION CO., INC.	\$0.69	\$0.63	\$0.08	\$0.04	\$0.11	\$0.06	9.12%	\$0.08	12.81%	\$0.14	16.36%	21.93%	5.57%
181	2320	2011	CLOSED	SPINIELLO COMPANIES	\$5.43	\$5.03	\$0.57	\$0.29	\$0.86	\$0.52	10.39%	\$0.54	10.66%	\$1.06	15.87%	21.05%	5.18%
182	2376	2012	CLOSED	PETRONGOLO CONTRACTORS, INC.	\$2.22	\$1.91	\$0.35	\$0.23	\$0.58	\$0.37	19.27%	\$0.23	12.11%	\$0.60	26.30%	31.38%	5.08%
183 184	2596	2014	CLOSED	NELLO CONSTRUCTION CO., INC.	\$1.87	\$1.76	\$0.19	\$0.09	\$0.28	\$0.17	9.60%	\$0.18	10.45%	\$0.35	15.00%	20.06%	5.06%
184	2856 2371	2012 2012	CLOSED	HORIZON BROTHERS PAINTING CORP, INC. PETRONGOLO CONTRACTORS, INC.	\$2.92 \$2.03	\$2.75 \$1.94	\$0.00 \$0.32	\$0.15 \$0.12	\$0.15 \$0.44	\$0.00 \$0.38	0.00% 19.76%	\$0.25 \$0.11	8.94% 5.87%	\$0.25 \$0.50	5.00% 21.80%	8.94% 25.63%	3.94% 3.83%
186	2842	2012	CLOSED	ELIFICATION	\$2.03	\$1.85	\$0.32 \$0.32	\$0.12	\$0.44	\$0.38	17.62%	\$0.11	0.00%	\$0.33	13.80%	17.62%	3.82%
187	2724	2015	CLOSED	PHILIP PIO CONSTRUCTION CO.	\$1.22	\$1.27	\$0.21	\$0.13	\$0.34	\$0.22	17.05%	\$0.17	13.79%	\$0.39	27.59%	30.85%	3.26%
188	2867	2010	CLOSED	QUAD CONSTRUCTION	\$1.09	\$0.87	\$0.16	\$0.05	\$0.22	\$0.15	17.33%	\$0.05	5.85%	\$0.20	20.00%	23.18%	3.18%
189	2181	2011	CLOSED	PETRONGOLO CONTRACTORS, INC.	\$1.82	\$1.66	\$0.28	\$0.09	\$0.37	\$0.27	16.41%	\$0.12	7.00%	\$0.39	20.39%	23.41%	3.02%
190	2532	2013 2011	CLOSED	SERAVALLI, INC.	\$3.48 \$3.26	\$3.48 \$3.26	\$0.35 \$0.49	\$0.22	\$0.56 \$0.75	\$0.32	9.13% 15.85%	\$0.35	10.09%	\$0.67 \$0.84	16.20% 22.99%	19.22% 25.79%	3.02% 2.80%
191	2339 2032ELB	2011 2014	CLOSED	CARUSONE CONSTRUCTION, INC. OUAD CONSTRUCTION	\$3.26 \$1.49	\$3.26 \$1.34	\$0.49 \$0.77	\$0.25 \$0.00	\$0.75 \$0.77	\$0.52 \$0.73	15.85% 54.35%	\$0.32 \$0.00	9.94% 0.04%	\$0.84 \$0.73	22.99% 51.61%	25.79% 54.39%	2.80%
193	2501	2014	CLOSED	PHILIP PIO CONSTRUCTION CO.	\$1.37	\$1.36	\$0.14	\$0.08	\$0.21	\$0.73	9.78%	\$0.12	8.45%	\$0.25	15.50%	18.23%	2.73%
194	2520	2012	CLOSED	SERAVALLI, INC.	\$0.52	\$0.47	\$0.06	\$0.04	\$0.11	\$0.06	12.90%	\$0.05	10.38%	\$0.11	20.60%	23.28%	2.68%
195	2303	2011	CLOSED	CARUSONE CONSTRUCTION, INC.	\$2.39	\$1.76	\$0.54	\$0.00	\$0.54	\$0.44	24.95%	\$0.00	0.00%	\$0.44	22.52%	24.95%	2.43%
196 197	2367	2013	CLOSED	PETRONGOLO CONSTRUCTION	\$1.05	\$0.98	\$0.07	\$0.10	\$0.17	\$0.09	9.12%	\$0.09	9.31%	\$0.18	16.10%	18.43%	2.33%
197	2511 2040	2014 2015	CLOSED	SERAVALLI, INC. PHILIPS BROTHERS ELECTRICAL CONTRACTORS, INC.	\$1.49 \$1.90	\$1.40 \$1.71	\$0.15 \$0.17	\$0.08 \$0.21	\$0.23 \$0.38	\$0.17 \$0.16	11.93% 9.34%	\$0.08 \$0.22	5.88% 12.64%	\$0.25 \$0.38	15.49% 19.80%	17.81% 21.98%	2.32% 2.18%
199	2539	2015	CLOSED	PHILIP PIO CONSTRUCTION CO.	\$0.73	\$0.66	\$0.07	\$0.06	\$0.13	\$0.10	10.44%	\$0.22	9.61%	\$0.38 \$0.13	18.00%	20.06%	2.06%
200	2338	2012	CLOSED	J.P.C. GROUP, INC.	\$1.08	\$1.03	\$0.11	\$0.06	\$0.17	\$0.09	9.16%	\$0.09	8.90%	\$0.19	16.00%	18.05%	2.05%
201	2555	2014	CLOSED	PETRONGOLO CONTRACTORS, INC.	\$1.60	\$1.42	\$0.19	\$0.09	\$0.28	\$0.19	13.44%	\$0.09	6.12%	\$0.28	17.60%	19.56%	1.96%
202	2322	2011	CLOSED	PETRONGOLO CONTRACTORS, INC.	\$3.83	\$2.52	\$0.59	\$0.21	\$0.80	\$0.36	14.41%	\$0.22	8.54%	\$0.58	21.00%	22.95%	1.95%
203 204	2876PLUM 2353	2010 2013	CLOSED CLOSED	FIVE STAR, INC. PHILIP PIO CONSTRUCTION CO.	\$0.30 \$2.44	\$0.30 \$2.44	\$0.03 \$0.24	\$0.03 \$0.12	\$0.06 \$0.37	\$0.03 \$0.24	10.26% 9.99%	\$0.04 \$0.17	11.65% 6.81%	\$0.07 \$0.41	20.10% 15.00%	21.91% 16.80%	1.81% 1.80%
205	2882	2013	CLOSED	PHILIPS BROTHERS ELECTRICAL CONTRACTORS, INC.	\$1.10	\$0.96	\$0.24	\$0.12	\$0.37	\$0.24	13.19%	\$0.06	6.60%	\$0.41	18.00%	19.78%	1.78%
206	2317	2011	CLOSED	PHILIP PIO CONSTRUCTION CO.	\$1.39	\$1.40	\$0.13	\$0.07	\$0.28	\$0.27	19.10%	\$0.04	2.63%	\$0.30	20.00%	21.74%	1.74%
207	2854	2012	CLOSED	PHILIPS BROTHERS ELECTRICAL CONTRACTORS, INC.	\$0.85	\$0.71	\$0.10	\$0.00	\$0.10	\$0.10	13.65%	\$0.00	0.00%	\$0.10	12.00%	13.65%	1.65%
208	2527	2012	CLOSED	SERAVALLI, INC.	\$0.46	\$0.42	\$0.05	\$0.04	\$0.09	\$0.05	12.05%	\$0.03	8.38%	\$0.09	18.80%	20.42%	1.62%
209 210	2577 2632	2015 2010	CLOSED	SERAVALLI, INC. C&T ASSOCIATES, INC.	\$0.95 \$1.99	\$0.87 \$1.64	\$0.14 \$0.28	\$0.10 \$0.00	\$0.24 \$0.28	\$0.14 \$0.25	15.57% 15.47%	\$0.10 \$0.00	10.96% 0.00%	\$0.23 \$0.25	25.00% 13.96%	26.52% 15.47%	1.52% 1.51%
210	2395	2010	CLOSED	PHILIP PIO CONSTRUCTION CO.	\$1.99 \$1.07	\$1.64	\$0.28 \$0.11	\$0.00 \$0.05	\$0.28 \$0.16	\$0.25	10.07%	\$0.00	5.93%	\$0.25 \$0.15	13.96%	15.47%	1.51%
212	2377	2011	CLOSED	PHILIP PIO CONSTRUCTION CO.	\$0.38	\$0.39	\$0.03	\$0.03	\$0.06	\$0.04	10.04%	\$0.02	6.39%	\$0.06	15.00%	16.43%	1.43%
213	2547	2013	CLOSED	SERAVALLI, INC.	\$0.58	\$0.58	\$0.00	\$0.06	\$0.06	\$0.00	0.00%	\$0.06	11.11%	\$0.06	9.70%	11.11%	1.41%
214	2540	2014	CLOSED	SERAVALLI, INC.	\$1.45	\$1.42	\$0.15	\$0.08	\$0.23	\$0.16	11.56%	\$0.07	5.26%	\$0.24	15.65%	16.82%	1.17%
215	2705	2015	CLOSED	SERAVALLI, INC.	\$0.64	\$0.63	\$0.08	\$0.06	\$0.14	\$0.09	13.75%	\$0.06	9.51%	\$0.15	22.10%	23.25%	1.15%
216 217	2004 2399	2012 2013	CLOSED CLOSED	C&T ASSOCIATES, INC. PETRONGOLO CONSTRUCTION	\$5.23 \$3.11	\$4.57 \$2.88	\$1.54 \$0.29	\$0.05 \$0.21	\$1.59 \$0.51	\$1.36 \$0.31	29.66% 10.79%	\$0.09 \$0.19	1.89% 6.63%	\$1.44 \$0.50	30.43% 16.30%	31.55% 17.42%	1.12% 1.12%
218	2349	2013	CLOSED	CARUSONE CONSTRUCTION, INC.	\$1.97	\$1.91	\$0.23	\$0.18	\$0.41	\$0.23	12.18%	\$0.19	9.87%	\$0.42	20.94%	22.04%	1.10%
219	2834	2010	CLOSED	QUAD CONSTRUCTION	\$2.43	\$2.42	\$0.36	\$0.24	\$0.61	\$0.38	15.71%	\$0.25	10.15%	\$0.63	25.00%	25.85%	0.85%
220	2835	2010	CLOSED	EJ ELECTRIC	\$2.21	\$2.06	\$0.34	\$0.00	\$0.34	\$0.33	16.16%	\$0.00	0.00%	\$0.33	15.40%	16.16%	0.76%
221	2321	2012	CLOSED	NELLO CONSTRUCTION CO., INC.	\$1.38	\$1.37	\$0.14	\$0.07	\$0.21	\$0.15	11.19%	\$0.06	4.44%	\$0.21	15.00%	15.63%	0.63%
222 223	2022 2843	2014 2014	CLOSED CLOSED	AP CONSTRUCTION TONY DEPAUL & SON	\$5.58 \$0.89	\$3.85 \$0.83	\$0.56 \$0.00	\$0.28 \$0.07	\$0.84 \$0.07	\$0.42 \$0.01	10.80% 0.97%	\$0.18 \$0.06	4.72% 7.45%	\$0.60 \$0.07	15.10% 8.02%	15.51% 8.41%	0.41% 0.39%
223	2843 2573	2014 2013	CLOSED	J.P.C. GROUP, INC.	\$0.89 \$0.47	\$0.83 \$0.43	\$0.00	\$0.07 \$0.04	\$0.07 \$0.07	\$0.01 \$0.02	5.50%	\$0.06 \$0.04	7.45% 8.95%	\$0.07 \$0.06	8.02% 14.11%	8.41% 14.46%	0.39%
225	2523	2013	CLOSED	SERAVALLI, INC.	\$0.57	\$0.54	\$0.03	\$0.06	\$0.13	\$0.02	12.95%	\$0.05	9.63%	\$0.12	22.30%	22.58%	0.33%
226	2335	2012	CLOSED	SERAVALLI, INC.	\$0.84	\$0.76	\$0.08	\$0.04	\$0.13	\$0.08	10.37%	\$0.04	4.86%	\$0.12	15.00%	15.24%	0.24%
227	2812	2012	CLOSED	C&T ASSOCIATES, INC.	\$0.87	\$0.86	\$0.06	\$0.01	\$0.07	\$0.07	7.56%	\$0.01	0.94%	\$0.07	8.27%	8.50%	0.23%
228	2345	2012	CLOSED	SERAVALLI, INC.	\$0.87	\$0.85	\$0.09	\$0.04	\$0.13	\$0.09	10.43%	\$0.04	4.78%	\$0.13	15.00%	15.22%	0.22%
229 230	2352 2537	2014 2013	CLOSED	CARUSONE CONSTRUCTION, INC. PETRONGOLO CONTRACTORS, INC.	\$2.92 \$2.58	\$2.79 \$2.58	\$0.35 \$0.21	\$0.11 \$0.15	\$0.46 \$0.36	\$0.32 \$0.21	11.45% 8.29%	\$0.12 \$0.15	4.41% 5.88%	\$0.44 \$0.37	15.68% 14.11%	15.86% 14.17%	0.18% 0.06%
230	2537 2549	2013	CLOSED	RAMOS & ASSOCIATES	\$2.58 \$0.64	\$2.58 \$0.58	\$0.21	\$0.15 \$0.06	\$0.64	\$0.21	93.52%	\$0.15 \$0.04	6.48%	\$0.37 \$0.58	14.11%	100.00%	0.00%
232	2713ELB	2014	CLOSED	SERAVALLI, INC.	\$0.38	\$0.38	\$0.00	\$0.00	\$0.00	\$0.00	0.00%	\$0.00	0.00%	\$0.00	0.00%	0.00%	0.00%
				•	-	•	•	•	•	•	•	•	•	•	•		•

WATER ARCHIVE

NO.	BID NO.	EOP FISCAL YEAR	STATUS	PRIME	CONTRACT VALUE	PAID TO DATE	COMMITTED TO	COMMITTED TO	\$ COMMITTED TO	PAID TO MBE	PAID TO	PAID TO WBE	PAID TO	\$ PAID TO M/WBE	COMMITED %	PAID %	VARIANCE
NO.	2865	2012	CLOSED	PHILIPS BROTHERS ELECTRICAL CONTRACTORS, INC.	(MILLIONS) \$5.54	(MILLIONS) \$5.33	MBE (MILLIONS) \$0.35	WBE (MILLIONS) \$0.00	M/WBE (MILLIONS) \$0.35	(MILLIONS) \$0.34	MBE (%) 6,31%	(MILLIONS) \$0.00	WBE (%)	(MILLIONS) \$0.34	6.40%	6.31%	-0.09%
233	2382	2012	CLOSED	CARUSONE CONSTRUCTION, INC.	\$3.54	\$2.24	\$0.35	\$0.00	\$0.33	\$0.34	11.43%	\$0.00 \$0.14	6.08%	\$0.34	17.60%	17.51%	-0.09%
235	2848	2010	CLOSED	QUAD CONSTRUCTION	\$4.13	\$4.06	\$1.00	\$0.41	\$1.42	\$0.99	24.29%	\$0.40	9.85%	\$1.39	34.27%	34.15%	-0.13%
236	2820	2010	CLOSED	QUAD CONSTRUCTION	\$5.32	\$5.15	\$0.83	\$0.32	\$1.14	\$0.79	15.38%	\$0.31	5.94%	\$1.10	21.50%	21.32%	-0.18%
237 238	2590 2025	2015 2014	CLOSED	SERAVALLI, INC. AP CONSTRUCTION	\$1.02 \$0.43	\$0.97 \$0.36	\$0.15 \$0.05	\$0.10 \$0.03	\$0.25 \$0.07	\$0.14 \$0.04	14.52% 11.55%	\$0.10 \$0.02	10.32% 4.86%	\$0.24 \$0.06	25.02% 16.61%	24.84% 16.40%	-0.18% -0.21%
238	2575	2014	CLOSED	PHILIP PIO CONSTRUCTION CO.	\$0.43 \$1.20	\$0.36 \$1.16	\$0.05	\$0.03	\$0.07	\$0.04	13.50%	\$0.02	4.86% 8.24%	\$0.06	22.00%	21.74%	-0.21%
240	2588	2014	CLOSED	SERAVALLI, INC.	\$0.85	\$0.85	\$0.08	\$0.04	\$0.13	\$0.09	10.09%	\$0.04	4.52%	\$0.12	15.03%	14.61%	-0.42%
241	2329	2011	CLOSED	SERAVALLI, INC.	\$1.23	\$1.20	\$0.12	\$0.06	\$0.18	\$0.12	9.60%	\$0.06	4.96%	\$0.17	15.00%	14.57%	-0.43%
242	2553	2015	CLOSED	PHILIP PIO CONSTRUCTION CO.	\$0.90	\$0.78	\$0.11	\$0.07	\$0.18	\$0.10	13.16%	\$0.05	6.38%	\$0.15	20.00%	19.54%	-0.46%
243	2307	2011	CLOSED	EN-TECH CORP.	\$4.28	\$2.40	\$0.64	\$3.65	\$4.29	\$0.29	12.24%	\$2.10	87.76%	\$2.40	100.46%	100.00%	-0.46%
244 245	2503 2814	2014 2012	CLOSED	J.P.C. GROUP, INC. OUAD CONSTRUCTION	\$2.55 \$2.49	\$2.55 \$2.49	\$0.24 \$0.05	\$0.14 \$0.14	\$0.39 \$0.18	\$0.26 \$0.04	10.13%	\$0.11 \$0.13	4.48% 5.38%	\$0.37 \$0.17	15.09% 7.41%	14.61% 6.88%	-0.48% -0.53%
246	2817	2009	CLOSED	STONE HILL CONTRACTING CO., INC.	\$3.75	\$3.75	\$0.56	\$0.04	\$0.60	\$0.54	14.30%	\$0.13	1.18%	\$0.58	16.08%	15.48%	-0.60%
247	2883	2010	CLOSED	LOR-MAR	\$0.53	\$0.50	\$0.00	\$0.12	\$0.12	\$0.00	0.00%	\$0.11	21.19%	\$0.11	21.87%	21.19%	-0.68%
248	2565	2013	CLOSED	CARUSONE CONSTRUCTION, INC.	\$1.04	\$0.98	\$0.18	\$0.06	\$0.24	\$0.16	16.72%	\$0.05	5.17%	\$0.21	22.82%	21.90%	-0.92%
249	2355	2011	CLOSED	SERAVALLI, INC.	\$0.53	\$0.52	\$0.05	\$0.03	\$0.08	\$0.05	8.96%	\$0.03	4.78%	\$0.07	15.10%	13.74%	-1.36%
250 251	2372 2389	2012 2012	CLOSED	NELLO CONSTRUCTION CO., INC. MINISCALCO CONSTRUCTION	\$3.03 \$0.40	\$2.87 \$0.26	\$0.30 \$0.02	\$0.15 \$0.01	\$0.45 \$0.03	\$0.06 \$0.00	2.26% 0.00%	\$0.32 \$0.02	11.13% 6.16%	\$0.38 \$0.02	14.98% 8.00%	13.40% 6.16%	-1.58% -1.84%
252	2504	2012	CLOSED	NELLO CONSTRUCTION CO., INC.	\$2.78	\$2.78	\$0.28	\$0.14	\$0.42	\$0.24	8.54%	\$0.02	4.57%	\$0.36	14.98%	13.12%	-1.86%
253	2567	2013	CLOSED	PHILIP PIO CONSTRUCTION CO.	\$0.45	\$0.43	\$0.03	\$0.02	\$0.05	\$0.02	3.91%	\$0.02	5.04%	\$0.04	11.00%	8.94%	-2.06%
254	2306	2014	CLOSED	SERAVALLI, INC.	\$0.74	\$0.67	\$0.18	\$0.01	\$0.19	\$0.09	13.69%	\$0.07	10.24%	\$0.16	26.03%	23.92%	-2.11%
255	2184	2014	CLOSED	CARUSONE CONSTRUCTION, INC.	\$1.49	\$1.45	\$0.23	\$0.12	\$0.35	\$0.12	8.31%	\$0.18	12.75%	\$0.31	23.18%	21.06%	-2.12%
256 257	2564 2582	2013 2014	CLOSED	J.P.C. GROUP, INC.	\$0.39 \$0.68	\$0.37	\$0.01 \$0.07	\$0.02 \$0.05	\$0.02 \$0.12	\$0.01 \$0.02	3.60% 3.77%	\$0.00 \$0.07	0.00%	\$0.01 \$0.09	5.75% 17.44%	3.60%	-2.15%
258	2382	2014	CLOSED	NELLO CONSTRUCTION	\$0.68	\$0.63 \$1.26	\$0.07	\$0.05	\$0.12	\$0.02	6.21%	\$0.07	3.68%	\$0.09 \$0.12	17.44%	14.75% 9.89%	-2.69% -3.05%
259	2718	2015	CLOSED	AP CONSTRUCTION	\$0.63	\$0.50	\$0.09	\$0.05	\$0.17	\$0.06	11.16%	\$0.04	7.44%	\$0.09	21.92%	18.60%	-3.31%
260	2593	2014	CLOSED	AP CONSTRUCTION	\$2.70	\$2.52	\$0.35	\$0.16	\$0.51	\$0.35	13.74%	\$0.04	1.75%	\$0.39	18.90%	15.50%	-3.40%
261	2350	2011	CLOSED	SERAVALLI, INC.	\$0.74	\$0.85	\$0.11	\$0.04	\$0.15	\$0.10	12.32%	\$0.04	4.19%	\$0.14	20.10%	16.51%	-3.59%
262	2868	2014	CLOSED	FIVE STAR, INC.	\$0.83	\$0.76	\$0.02	\$0.08	\$0.11	\$0.00	0.00%	\$0.07	9.01%	\$0.07	13.00%	9.01%	-3.99%
263 264	2316 2874GCON	2011 2010	CLOSED	SERAVALLI, INC. D.I KEATING	\$1.03 \$39.97	\$0.99 \$36.79	\$0.15 \$5.62	\$0.16 \$8.84	\$0.31 \$14.46	\$0.15 \$4.11	14.78% 11.18%	\$0.11 \$7.58	11.13% 20.61%	\$0.26 \$11.70	30.30% 36.19%	25.91% 31.79%	-4.39% -4.39%
265	2357	2010	CLOSED	NELLO CONSTRUCTION CO., INC.	\$2.05	\$1.93	\$0.20	\$0.10	\$0.30	\$4.11	6.25%	\$0.08	4.05%	\$0.20	14.77%	10.30%	-4.39%
266	2385	2012	CLOSED	C&T ASSOCIATES, INC.	\$1.09	\$0.99	\$0.12	\$0.00	\$0.12	\$0.06	6.32%	\$0.00	0.00%	\$0.06	11.16%	6.32%	-4.84%
267	2319	2012	CLOSED	NELLO CONSTRUCTION CO., INC.	\$1.31	\$1.26	\$0.13	\$0.07	\$0.20	\$0.10	7.92%	\$0.02	1.76%	\$0.12	15.00%	9.67%	-5.33%
268	2328	2010	CLOSED	AP CONSTRUCTION	\$3.43	\$4.60	\$0.48	\$0.79	\$1.27	\$0.35	7.63%	\$1.11	24.06%	\$1.46	37.08%	31.69%	-5.39%
269 270	2873 2515	2012 2015	CLOSED	C&T ASSOCIATES, INC. NELLO CONSTRUCTION CO., INC.	\$3.14 \$2.12	\$2.76 \$2.05	\$0.40 \$0.32	\$0.12 \$0.27	\$0.52 \$0.59	\$0.26 \$0.20	9.50% 9.64%	\$0.05 \$0.25	1.80%	\$0.31 \$0.45	16.70% 27.84%	11.29% 22.05%	-5.41% -5.79%
270	2313	2015	CLOSED	PHILIP PIO CONSTRUCTION CO.	\$2.12 \$0.58	\$2.05	\$0.32	\$0.27	\$0.59	\$0.20 \$0.06	6.25%	\$0.25	2.56%	\$0.45 \$0.08	14.91%	8.81%	-5.79% -6.10%
272	2342	2013	CLOSED	J.P.C. GROUP, INC.	\$1.06	\$1.04	\$0.00	\$0.03	\$0.21	\$0.04	3.94%	\$0.02	9.65%	\$0.08 \$0.14	20.08%	13.59%	-6.49%
273	2552	2014	CLOSED	J.P.C. GROUP, INC.	\$2.95	\$2.95	\$0.75	\$0.18	\$0.93	\$0.58	19.61%	\$0.15	5.24%	\$0.73	31.41%	24.85%	-6.56%
274	2841	2014	CLOSED	QUAD CONSTRUCTION	\$1.12	\$1.11	\$0.07	\$0.15	\$0.22	\$0.07	6.35%	\$0.07	6.17%	\$0.14	19.36%	12.52%	-6.84%
275	2559	2015	CLOSED	SERAVALLI, INC.	\$1.21	\$1.20	\$0.24	\$0.12	\$0.36	\$0.15	12.63%	\$0.12	9.91%	\$0.27	29.90%	22.55%	-7.35%
276 277	2348 2583	2011 2015	CLOSED	NELLO CONSTRUCTION CO., INC. CARUSONE CONSTRUCTION, INC.	\$0.44 \$0.33	\$0.44 \$0.31	\$0.04 \$0.04	\$0.03 \$0.03	\$0.07 \$0.07	\$0.01 \$0.03	3.26% 10.83%	\$0.02 \$0.00	4.12% 0.00%	\$0.03 \$0.03	16.00% 19.55%	7.38% 10.83%	-8.62% -8.72%
278	2704	2015	CLOSED	SERAVALLI, INC.	\$1.08	\$1.08	\$0.25	\$0.03	\$0.38	\$0.13	12.35%	\$0.12	10.96%	\$0.25	34.64%	23.31%	-11.33%
279	2509	2012	CLOSED	AP CONSTRUCTION	\$1.18	\$1.18	\$0.19	\$0.09	\$0.28	\$0.10	8.49%	\$0.04	3.64%	\$0.14	24.08%	12.13%	-11.95%
280	2513	2012	CLOSED	J.P.C. GROUP, INC.	\$0.51	\$0.46	\$0.05	\$0.01	\$0.06	\$0.00	0.07%	\$0.00	0.15%	\$0.00	12.70%	0.22%	-12.48%
281	2847	2013	CLOSED	AP CONSTRUCTION	\$0.97	\$0.95	\$0.10	\$0.08	\$0.18	\$0.00	0.49%	\$0.00	0.00%	\$0.00	18.44%	0.49%	-17.95%
282 283	2391 2334	2013 2012	CLOSED	SPINIELLO COMPANIES AP CONSTRUCTION	\$2.56 \$0.47	\$2.36 \$0.43	\$0.00 \$0.05	\$0.52 \$0.13	\$0.52 \$0.17	\$0.00 \$0.04	0.00% 10.36%	\$0.03	0.00% 5.89%	\$0.00 \$0.07	20.35% 37.30%	0.00% 16.26%	-20.35% -21.04%
284	2396	2012	CLOSED	SERAVALLI, INC.	\$1.22	\$1.20	\$0.15	\$0.13	\$0.17	\$0.00	0.00%	\$0.00	0.00%	\$0.00	22.07%	0.00%	-21.04%
285	2010	2012	CLOSED	J.P.C. GROUP, INC.	\$0.83	\$0.68	\$0.12	\$0.36	\$0.49	\$0.02	3.60%	\$0.02	2.65%	\$0.04	58.63%	6.25%	-52.38%
286	2055	2015	CLOSED	SMITH CONSTRUCTION CO.	\$0.65	\$0.53	\$0.23	\$0.42	\$0.65	\$0.07	12.18%	\$0.00	0.00%	\$0.07	99.70%	12.18%	-87.52%
287	2548	2014	PLANNING	SERAVALLI, INC.	\$1.54	\$0.00	\$0.22	\$0.15	\$0.37	\$0.00	NO DATA	\$0.00	NO DATA	\$0.00	23.83%	NO DATA	NO DATA
288 289	2569 2709	0	PLANNING PLANNING	0	\$0.00 \$0.00	\$0.00 \$0.00	\$0.00 \$0.00	\$0.00 \$0.00	\$0.00 \$0.00	\$0.00 \$0.00	NO DATA NO DATA	\$0.00 \$0.00	NO DATA NO DATA	\$0.00 \$0.00	NO DATA NO DATA	NO DATA NO DATA	NO DATA NO DATA
290	2042	2015	PLANNING	AT CHADWICK CO., INC.	\$0.28	\$0.00	\$0.10	\$0.00	\$0.00	\$0.00	NO DATA	\$0.00	NO DATA	\$0.00	47.00%	NO DATA	NO DATA
291	2478	2016	PLANNING		\$0.94	\$0.00	\$0.14	\$0.09	\$0.23	\$0.00	NO DATA	\$0.00	NO DATA	\$0.00	24.80%	NO DATA	NO DATA
292	2720	2016	PLANNING		\$2.14	\$0.00	\$0.31	\$0.20	\$0.51	\$0.00	NO DATA	\$0.00	NO DATA	\$0.00	23.81%	NO DATA	NO DATA
293	2766ELB	2016	PLANNING	INSITUFORM TECHNOLOGIES	\$0.46	\$0.00	\$0.00	\$0.00	\$0.00	\$0.00	NO DATA	\$0.00	NO DATA	\$0.00	0.00%	NO DATA	NO DATA
294 295	2674 2741	2016	PLANNING PLANNING	CARLISONIE CONSTRUCTION INC	\$0.00	\$0.00	\$0.00	\$0.00 \$0.27	\$0.00	\$0.00	NO DATA	\$0.00	NO DATA	\$0.00	NO DATA 24.18%	NO DATA	NO DATA NO DATA
295	2/41	2016 2017	PLANNING	CARUSONE CONSTRUCTION, INC. LEX ELECTRIC CO., INC.	\$2.80 \$1.70	\$0.00 \$0.00	\$0.41 \$0.26	\$0.27 \$0.17	\$0.68 \$0.43	\$0.00 \$0.00	NO DATA NO DATA	\$0.00 \$0.00	NO DATA NO DATA	\$0.00 \$0.00	24.18% 25.00%	NO DATA NO DATA	NO DATA
297	2728	2017	PLANNING		\$13.44	\$0.00	\$1.51	\$1.28	\$2.80	\$0.00	NO DATA	\$0.00	NO DATA	\$0.00	20.82%	NO DATA	NO DATA
298	2029	2017	PLANNING	DOLAN MECHANICAL	\$0.67	\$0.00	\$0.08	\$0.07	\$0.15	\$0.00	NO DATA	\$0.00	NO DATA	\$0.00	22.00%	NO DATA	NO DATA
299	2060	2017	PLANNING		\$1.07	\$0.00	\$0.16	\$0.09	\$0.25	\$0.00	NO DATA	\$0.00	NO DATA	\$0.00	23.00%	NO DATA	NO DATA
300	2017	2017	PLANNING	QUAD CONSTRUCTION	\$5.36	\$0.00	\$0.80	\$0.53	\$1.34	\$0.00	NO DATA	\$0.00	NO DATA	\$0.00	24.96%	NO DATA	NO DATA
301 302	2008 2069	2017 2017	PLANNING PLANNING	PHILIPS BROTHERS ELECTRICAL CONTRACTORS, INC. DJ KEATING	\$1.03 \$46.67	\$0.00 \$0.00	\$0.16 \$7.98	\$0.10 \$5.56	\$0.26 \$13.54	\$0.00 \$0.00	NO DATA NO DATA	\$0.00 \$0.00	NO DATA NO DATA	\$0.00 \$0.00	25.00% 29.02%	NO DATA NO DATA	NO DATA NO DATA
302	2903	2017	PLANNING	CARUSONE CONSTRUCTION, INC.	\$1.25	\$0.00	\$0.20	\$0.13	\$0.33	\$0.00	NO DATA	\$0.00	NO DATA	\$0.00	26.52%	NO DATA	NO DATA
304	2767	2017	PLANNING		\$2.00	\$0.00	\$0.30	\$0.44	\$0.74	\$0.00	NO DATA	\$0.00	NO DATA	\$0.00	37.11%	NO DATA	NO DATA
305	2776	2017	PLANNING	CARUSONE CONSTRUCTION, INC.	\$1.33	\$0.00	\$0.19	\$0.15	\$0.34	\$0.00	NO DATA	\$0.00	NO DATA	\$0.00	25.35%	NO DATA	NO DATA
306	2759	2017	PLANNING	NELLO CONSTRUCTION CO., INC.	\$4.03	\$0.00	\$0.60	\$0.40	\$1.01	\$0.00	NO DATA	\$0.00	NO DATA	\$0.00	25.00%	NO DATA	NO DATA
307	2074	2017	PLANNING	J.P.C. GROUP, INC.	\$50.94	\$0.00	\$7.64	\$5.15	\$12.79	\$0.00	NO DATA	\$0.00	NO DATA	\$0.00	25.12%	NO DATA	NO DATA
308 309	2075 2072	2017 2017	PLANNING PLANNING	CARR & DUFF, INC.	\$4.78 \$2.96	\$0.00 \$0.00	\$0.72 \$0.00	\$0.31 \$0.30	\$1.03 \$0.30	\$0.00 \$0.00	NO DATA NO DATA	\$0.00 \$0.00	NO DATA NO DATA	\$0.00 \$0.00	21.50% 10.00%	NO DATA NO DATA	NO DATA NO DATA
310	2717	2017		ALL STATE POWER-VAC, INC.	\$5.33	\$0.00	\$0.00	\$0.59	\$0.59	\$0.00	NO DATA	\$0.00	NO DATA	\$0.00	11.00%	NO DATA	NO DATA

NON PUBLIC WORKS ARCHIVE

NO.	BID NO.	EOP FISCAL YEAR	CONTRACT #	STATUS	PRIME	CONTRACT VALUE (MILLIONS)		COMMITTED TO MBE (MILLIONS)	COMMITTED TO WBE (MILLIONS)	\$ COMMITTED TO M/WBE (MILLIONS)	PAID TO MBE (MILLIONS)	PAID TO MBE (%)	PAID TO WBE (MILLIONS)	PAID TO WBE (%)	\$ PAID TO M/WBE (MILLIONS)	COMMITED %	PAID %	VARIANCE
1	AIRPORT CAPITAL EXPANSION PROGRAM PROGRAM MANAGEMENT	2014	1220573	ACTIVE	GLOBAL PROGRAM PARTNERS	\$54.58	\$39.65	\$20.46	\$3.15	\$23.62	\$12.02	30.31%	\$1.96	4.94%	\$13.11	43.27%	33.07%	-10.20%
2	SECURITY GUARD SERVICE	2013		ACTIVE	SCOTLAND YARD	\$2.87	\$2.35	\$2.87	\$0.00	\$2.87	\$2.35	100.00%	\$0.00	0.00%	\$2.35	100.00%	100.00%	0.00%
3	SECURITY GUARD SERVICE	2014		ACTIVE	SCOTLAND YARD	\$7.69	\$6.90	\$7.69	\$0.00	\$7.69	\$6.90	99.99%	\$0.00	0.00%	\$6.90	100.00%	99.99%	-0.01%
4	QUADPLEX GAURUNTEED ENERGY SAVINGS PROJECT	2013-2015		ACTIVE	NORESCO	\$12.28	\$10.52	\$2.82	\$0.00	\$2.82	\$2.71	25.76%	\$0.13	1.20%	\$2.84	22.98%	26.96%	3.98%
5	SUMMER LUNCH & AFTER SCHOOL SNACK PROGRAM	2008	80381	CLOSED	MARAMOUNT CORP.	\$20.89	\$22.93	\$0.84	\$0.00	\$0.84	\$23.00	100.32%	\$0.00	0.00%	\$23.00	4.00%	100.32%	96.32%
6	SUMMER LUNCH & AFTER SCHOOL SNACK PROGRAM, SCH 579	2012	120337	ACTIVE	MARAMOUNT CORP.	\$15.62	\$21.20	\$1.56	\$0.00	\$1.56	\$3.43	16.18%	\$0.00	0.00%	\$3.43	10.00%	16.18%	6.18%
7	TRANSFER & DISPOSAL SERVICES	2012		ACTIVE	COVANTA 4 RECOVERY	\$7.10	\$35.48	\$0.89	\$0.89	\$1.78	\$3.02	8.51%	\$2.51	7.08%	\$5.53	25.00%	15.59%	-9.41%
8	TRANSFER & DISPOSAL SERVICES	2012		ACTIVE	WASTE MANAGEMENT	\$60.55	\$82.15	\$7.57	\$7.57	\$15.14	\$0.00	0.00%	\$25.54	31.09%	\$25.54	25.00%	31.09%	6.09%
9	TRANSFER & DISPOSAL SERVICES	2012	l	ACTIVE	REPUBLIC/BFI	\$10.50	\$7.27	\$5.25	\$0.00	\$5.25	\$0.00	0.00%	\$0.00	0.00%	\$0.00	50.00%	0.00%	-50.00%
10	BIKESHARE	2015	l	ACTIVE	BIKE TRANSIT SYSTEMS	\$4.83	\$4.83	\$0.08	\$0.13	\$0.21	\$0.08	1.59%	\$0.13	2.72%	\$0.21	4.32%	4.32%	0.00%